

BRITISH COLUMBIA

Residential Care Facilities Quick Facts Directory

2017

Now includes results of the Office of the Seniors Advocate Residential Care Survey



About this Directory

The Residential Care Quick Facts Directory lists information for 292 publicly subsidized facilities in British Columbia that offer residential care services to seniors. It is designed to be a starting point for seniors and their care givers to find reliable data on residential care facilities in the province.

To ensure personal privacy of residents is protected, the Directory has suppressed some data for facilities with small (usually less than 5) residents. This is the same standard used by the Canadian Institute for Health Information.

The information in the Directory will be refreshed at least each year. It will also be refreshed if a facility reports a material change in their information. If readers have a question about the data sources, they can contact the Office of the Seniors Advocate directly at 1.877.952.3181. If there is a question specific to a particular facility, readers are encouraged to contact the facility directly.

About our Data Sources

Data included in this report were gathered primarily from residential care facilities, health authorities, the Ministry of Health, and the Canadian Institute of Health Information (CIHI).

Information regarding licensing incidents and complaints reflects the 2015-16 fiscal year, while licensing inspection data was a snapshot taken on December 7, 2016. Each health authority makes inspection reports publicly available on its licensing webpage, which is updated regularly. To see the most recent inspection information, please visit:

Interior Health:

http://www.interiorhealth.ca/YourEnvironment/InspectionReports/Pages/default.aspx

Fraser Health:

http://www.healthspace.ca/fha/rescare

Vancouver Coastal Health:

http://inspections.vcha.ca/

Vancouver Island Health:

http://www.healthspace.ca/Clients/VIHA/VIHA_Website.nsf/CCFL-Frameset

Northern Health:

http://www.healthspace.ca/nha

Data in the Care Services & Quality section are from CIHI. All information in this section capture data reported to CIHI between October 2015 and September 2016, the last full year for which data were available.

Navigating this Directory

The Directory can be searched alphabetically, by community and by health authority. Please click on page numbers to go directly to pages you are looking for. Pages can be printed for comparison purposes.

| Facilities by Alphabet | |
|---|---|
| A Aberdeen Hospital 1 Acacia Ty Mawr 3 |) |
| Acropolis Manor 5 Adanac Park Lodge 7 Arbutus Care Centre 9 | |
| Arrow Lakes Hospital – Minto | |

| Facilities by Community | |
|---|--|
| 100 Mile House Fischer Place/Mill Site Lodge | |
| Bevan Lodge Residential | |
| Menno Home 301 Menno Hospital 303 | |

| Facilities by Health Authority | M |
|--------------------------------|------|
| Fraser Health Baillie House | 17 |
| Belvedere Care Centre | . 29 |
| Bevan Lodge Residential | |
| Brookside Lodge | |
| Buchanan Lodge | . 53 |

Glossary

When looking at the information and comparing facilities it is important to understand terms that may not be familiar to you as well as the data that an indicator represents. The following glossary provides information on key indicators displayed in the directory.


Accreditation – Some care facilities are voluntarily accredited. Accreditation is an ongoing audit process to identify where facilities do well, and where they can make improvements. Peer reviewers visit the organization every four years to evaluate the extent to which it is meeting standards and assigns a rating.

Councils – A facility may have a family and/or resident council. The council is a group of individuals who either live in the facility or are the representative or relative of residents. They meet to discuss issues of importance to residents.

Food – Food may be provided by either the operator of the facility or a contractor and could be prepared either offsite and re-heated on-site, or cooked on-site.

Beds – Private beds are not subsidized and may or may not be available at the facility (call facility to find out); publicly funded beds may be short-term (respite, palliative, rehabilitation) or long-term (intended for permanent residents that require 24 hour complex care).

Source: * Ministry of Health; ** Facility



Multi-person rooms

Rooms – Semi-private rooms are shared by two residents;

multi-person rooms are shared by three or more residents.

Legislation – Residential care facilities are governed by either the *Community Care and Assisted Living Act* (CCALA) or the *Hospital Act* and their respective regulations.

Personal spending account (comfort fund) –

Residents and their families can deposit up to \$500 to this account from which the resident can make cash-free purchases of items not covered in their monthly client rate, such as a haircut or group outing.

Direct care hours – This statistic reflects the number of hours of care services that Health Authorities fund each facility per resident, per day. It does not include hospitality services such as meals, laundry, or housekeeping. Nursing hours include Registered Nurses, Licensed Practical Nurses and Residential Care Aides. Allied Health includes physical, occupational, recreation, speech and language therapies, social work services and dieticians. The care hours reported represent an average number for the entire facility, not how many hours of care each resident receives. The decision to fund care hours is made by the health authority and not by the individual facility.

Licensing Inspection – Licensing Officers inspect facilities to verify that they are complying with the standards and requirements outlined in the Community Care and Assisted Living Act.

There are several licensing inspection types and purposes, including routine inspections conducted on a semi-regular basis, an inspection following a complaint, a non-visit follow-up that could be conducted by phone to ensure a required change has been made, or to monitor compliance with licensing standards.

Licensing Complaint – A formal complaint to the facility's health authority regarding a perceived violation of the licensing regulation. Licensing Officers inspect the facility to determine if the complaint is substantiated – that is, if the facility was not in compliance with the licensing regulation.

Physical, recreational and occupational therapy – Facilities are required to report, through regular health assessments of individuals, whether a resident received various types of therapies from a qualified therapist, or their supervised therapy assistant, for at least 15 minutes, in the last 7 days prior to the assessment date. Assessments are done using the InterRAI Resident Assessment Instrument 2.0. Occupational and physiotherapy may not be required for every resident in a facility but the calculation is based on the total number of residents regardless of who needs these therapies. Reported recreation therapy must be beyond the usual activities programming provided by a facility and be provided by a qualified therapist (or an assistant under their supervision) and include measureable objectives and progress evaluations.

Depression and depression medication – Percent of all residents diagnosed with depression and the percent of residents taking antidepressants.

Taken antipsychotics without a diagnosis of psychosis – Indicates that a resident was given an antipsychotic medication for a purpose other than for its approved use to manage psychosis. These drugs are sometimes used to manage behaviours in residents, for example dementia, anxiety or agitation.

Daily physical restraints – Indicates the daily use of physical restraint, which includes limb and trunk restraints and use of a reclining chair from which a resident cannot rise. CIHI states that, "Restraints are sometimes used to manage behaviours or to prevent falls. There are many potential physical and psychological risks associated with applying physical restraints to older adults, and such use raises concerns about safety and quality of care."

Incident – Licensed facilities governed by the *Community Care and Assisted Living Act (CCALA)* are required to report incidents as defined under the Residential Care Regulation. This Directory includes incident types which have been reported to health authority licensing offices for the 2015/16 fiscal year. All health authorities, except Island Health are now reporting on the same incidents for *Hospital Act* facilities.

Serious Adverse Event – Facilities governed by the *Hospital Act* also define incidents in one broad category: "serious adverse events". A serious adverse event is an incident which was not expected or intended to occur, was not caused by or related to an underlying medical condition of a patient or was the likely cause of, or likely contributed to, severe harm to or the death of a patient. As Island Health does not require *Hospital Act* facilities to report on the same incidents as CCALA sites, serious adverse events are used for facilities within Island Health in the directory.

Acacia Ty Mawr QUICK FACTS continued

| Licensing (as of Dec 7, 2016) | | | | | | | |
|-----------------------------------|-----------------|-----------------|----------------------|-------------------------------------|-----------------|-----------------|----------------------|
| Date of last licensing inspection | | 01 Apı | r 2016 | Reason for licensing inspection | | Follo | w-up |
| Complaints 2 | 015-16 | Quai | ntity | Complaints 2 | 015-16 | Qua | ntity |
| Number of licensing complaints | | 2 | 2 | Number substantiated licensing comp | olaints | (|) |
| Incidents 2015-16 | Total Number | Per 100 beds | BC Avg / 100 beds | | Total Number | Per 100 beds | BC Avg / 100 beds |
| Disease outbreak or occurrence | 0 | 0.0 | 0.7 | Medication error with adverse event | 0 | 0.0 | 0.2 |
| Abuse/neglect | 0 | 0.0 | 1.0 | Missing or wandering person | 0 | 0.0 | 1.6 |
| Fall with injury/Adverse event | 6 | 17.1 | 11.9 | Other injury | 0 | 0.0 | 1.6 |
| Food or other poisoning | 0 | 0.0 | 0.1 | Aggression between persons in care | 0 | 0.0 | 1.5 |
| Source: Health Authority | | | | | | | |

Facility BC Avg Care Services & Quality (Oct 1, 2015-Sept 30, 2016) % of residents receiving physical therapy 0.0%* 13.2% % of residents receiving recreation therapy 0.0%* 27.9% 0.0%* 7.6% % of residents receiving occupational therapy % of residents diagnosed with depression 10.5% 23.9% % of residents receiving depression medication 65.5% 47.8% Taken antipsychotics without a diagnosis of psychosis 19.9% 26.9% Daily physical restraints 0.9% 9.1%

ource: Canadian Institute for Health Information; * Zero indicates service is either not provided, or facility is not reporting data.

| Facility Fees for Extra Services | | | | |
|---------------------------------------|----------|-----------------------------------|--------------------|--|
| Service | Included | Service | Included | |
| Personal cable monthly service | No | Personal internet monthly service | Info not available | |
| Personal telephone monthly service | No | Other fees | Hygiene items | |
| Source: Facility | | | | |

Link to web page

http://www.viha.ca/hcc/residential/locations/acacia_ty_mawr.htm

Facility Fees – The Directory highlights where additional costs are charged by facilities. Provincial policy indicates the cost of receiving subsidized residential care services in B.C. is calculated at 80% of an individual's after tax income, subject to a minimum and maximum amount. Temporary rate reductions are available for people in financial need.

Other Fees – Preferred personal hygiene and grooming supplies not included in the monthly client rate, such as special denture cleaner, soap or facial tissues that are different from what the facility provides. General hygiene supplies such as shampoo, incontinence supplies and toilet paper are included in the client rate.

Facilities by Alphabet

| A | Crescent Gardens | |
|---|--|--|
| Aberdeen Hospital 1 | Crest View Village | |
| Acacia Ty Mawr 3 | Cumberland Lodge | |
| Acropolis Manor | Czorny Alzheimer Centre | 109 |
| Adanac Park Lodge 7 | | |
| Arbutus Care Centre | D | |
| Arrow Lakes Hospital – Minto | Dania Home | 111 |
| Arrowsmith Lodge | David Lloyd Jones | 113 |
| Ayre Manor | Delta View Life Enrichment | |
| Ayre Marior | Delta View Habilitation Centre | |
| В | Deni House | |
| | Dogwood Lodge | |
| Baillie House | Dr. Andrew Pavilion – Summerland Health Centre | |
| Banfield | Dr. F. W. Green Memorial Home | |
| Bastion Place | Dufferin Care Centre | |
| Beacon Hill Villa | Dufferin Place | |
| Beckley Farm Lodge | Dunrovin Park Lodge | |
| Bella Coola General Hospital | Dulliovill Faik Louge | 13 |
| Belvedere Care Centre | E | |
| Bevan Lodge Residential | - | 1 2 2 |
| Birchview Residence | Eagle Park Health Care Facility | |
| Blenheim Lodge | Eagle Ridge Manor | |
| Braddan Private Hospital | Eagle Ridge Manor (ECU) | |
| Bradley Center | Echo Village | |
| Brandt's Creek Mews | Eden Care Centre | |
| Brentwood House | Elim Village, The Harrison/Harrison West | |
| Broadway Pentecostal Lodge | Evergreen Baptist Home | |
| Brocklehurst Gemstone Care Centre 47 | Evergreen House EC (Lions Gate Hospital) | |
| Brookhaven Care Centre | Evergreen Seniors Home | 149 |
| | | |
| Brookside Lodge 51 | F | |
| Brookside Lodge | F_ | |
| | Fellburn Care Centre | |
| Buchanan Lodge 53 | Fellburn Care Centre Finnish Home | 153 |
| Buchanan Lodge 53 | Fellburn Care Centre Finnish Home Finnish Manor | 153 155 |
| Buchanan Lodge | Fellburn Care Centre Finnish Home Finnish Manor Fir Park Village | 153 155 157 |
| Buchanan Lodge 53 Bulkley Lodge 55 C Cairnsmore Place 57 | Fellburn Care Centre Finnish Home Finnish Manor Fir Park Village Fischer Place/Mill Site Lodge | 153 155 157 159 |
| Buchanan Lodge 53 Bulkley Lodge 55 Cairnsmore Place 57 Capilano Care Centre 59 | Fellburn Care Centre Finnish Home Finnish Manor Fir Park Village | 153 155 157 159 |
| Buchanan Lodge 53 Bulkley Lodge 55 C Cairnsmore Place 57 Capilano Care Centre 59 CareLife Fleetwood 61 | Fellburn Care Centre Finnish Home Finnish Manor Fir Park Village Fischer Place/Mill Site Lodge Fleetwood Place Forest View Place | 153 155 157 159 161 163 |
| Buchanan Lodge 53 Bulkley Lodge 55 C Cairnsmore Place 57 Capilano Care Centre 59 CareLife Fleetwood 61 Carlton Gardens Care Centre 63 | Fellburn Care Centre Finnish Home Finnish Manor Fir Park Village Fischer Place/Mill Site Lodge Fleetwood Place | 153 155 157 159 161 163 |
| Buchanan Lodge 53 Bulkley Lodge 55 C Cairnsmore Place 57 Capilano Care Centre 59 CareLife Fleetwood 61 Carlton Gardens Care Centre 63 Cartier House 65 | Fellburn Care Centre Finnish Home Finnish Manor Fir Park Village Fischer Place/Mill Site Lodge Fleetwood Place Forest View Place | 153 155 157 159 161 163 |
| Buchanan Lodge 53 Bulkley Lodge 55 Cairnsmore Place 57 Capilano Care Centre 59 CareLife Fleetwood 61 Carlton Gardens Care Centre 63 Cartier House 65 Cascade Lodge 67 | Fellburn Care Centre Finnish Home Finnish Manor Fir Park Village Fischer Place/Mill Site Lodge Fleetwood Place Forest View Place Fort Langley Seniors Community | 153 153 153 163 163 163 |
| Buchanan Lodge 53 Bulkley Lodge 55 Cairnsmore Place 57 Capilano Care Centre 59 CareLife Fleetwood 61 Carlton Gardens Care Centre 63 Cartier House 65 Cascade Lodge 67 Castleview Care Centre 69 | Fellburn Care Centre Finnish Home Finnish Manor Fir Park Village Fischer Place/Mill Site Lodge Fleetwood Place Forest View Place Fort Langley Seniors Community Fort Nelson Multi Level Unit Foyer Maillard Fraser Hope Lodge | 153 153 153 163 163 163 163 163 |
| Buchanan Lodge 53 Bulkley Lodge 55 Cairnsmore Place 57 Capilano Care Centre 59 CareLife Fleetwood 61 Carlton Gardens Care Centre 63 Cartier House 65 Cascade Lodge 67 Castleview Care Centre 69 Cedarview Lodge 71 | Fellburn Care Centre Finnish Home Finnish Manor Fir Park Village Fischer Place/Mill Site Lodge Fleetwood Place Forest View Place Fort Langley Seniors Community Fort Nelson Multi Level Unit Foyer Maillard | 153 153 153 163 163 163 163 163 |
| Buchanan Lodge 53 Bulkley Lodge 55 C 55 Cairnsmore Place 57 Capilano Care Centre 59 CareLife Fleetwood 61 Carlton Gardens Care Centre 63 Cartier House 65 Cascade Lodge 67 Castleview Care Centre 69 Cedarview Lodge 71 Central City Lodge 73 | Fellburn Care Centre Finnish Home Finnish Manor Fir Park Village Fischer Place/Mill Site Lodge Fleetwood Place Forest View Place Fort Langley Seniors Community Fort Nelson Multi Level Unit Foyer Maillard Fraser Hope Lodge | 153 153 153 163 163 163 163 163 |
| Buchanan Lodge 53 Bulkley Lodge 55 C 55 Cairnsmore Place 57 Capilano Care Centre 59 CareLife Fleetwood 61 Carlton Gardens Care Centre 63 Cartier House 65 Cascade Lodge 67 Castleview Care Centre 69 Cedarview Lodge 71 Central City Lodge 73 Cerwydden Care Home 75 | Fellburn Care Centre Finnish Home Finnish Manor Fir Park Village Fischer Place/Mill Site Lodge Fleetwood Place Forest View Place Fort Langley Seniors Community Fort Nelson Multi Level Unit Foyer Maillard Fraser Hope Lodge | 153 153 153 163 163 163 163 163 |
| Buchanan Lodge 53 Bulkley Lodge 55 C 55 Cairnsmore Place 57 Capilano Care Centre 59 CareLife Fleetwood 61 Carlton Gardens Care Centre 63 Cartier House 65 Cascade Lodge 67 Castleview Care Centre 69 Cedarview Lodge 71 Central City Lodge 73 Cerwydden Care Home 75 Cheam Village 77 | Fellburn Care Centre Finnish Home Finnish Manor Fir Park Village Fischer Place/Mill Site Lodge Fleetwood Place Forest View Place Fort Langley Seniors Community Fort Nelson Multi Level Unit Foyer Maillard Fraser Hope Lodge Fraserview Retirement Community | 153 155 157 159 163 163 167 171 |
| Buchanan Lodge 53 Bulkley Lodge 55 C 55 Cairnsmore Place 57 Capilano Care Centre 59 CareLife Fleetwood 61 Carlton Gardens Care Centre 63 Cartier House 65 Cascade Lodge 67 Castleview Care Centre 69 Cedarview Lodge 71 Central City Lodge 73 Cerwydden Care Home 75 Cheam Village 77 Chemainus Health Care Centre 79 | Fellburn Care Centre Finnish Home Finnish Manor Fir Park Village Fischer Place/Mill Site Lodge Fleetwood Place Forest View Place Fort Langley Seniors Community Fort Nelson Multi Level Unit Foyer Maillard Fraser Hope Lodge Fraserview Retirement Community G Gateway Lodge Complex Care | 153 155 157 159 163 163 167 171 173 |
| Buchanan Lodge 53 Bulkley Lodge 55 C 55 Cairnsmore Place 57 Capilano Care Centre 59 CareLife Fleetwood 61 Carlton Gardens Care Centre 63 Cartier House 65 Cascade Lodge 67 Castleview Care Centre 69 Cedarview Lodge 71 Central City Lodge 73 Cerwydden Care Home 75 Cheam Village 77 Chemainus Health Care Centre 79 Cherington Place 81 | Fellburn Care Centre Finnish Home Finnish Manor Fir Park Village Fischer Place/Mill Site Lodge Fleetwood Place Forest View Place Fort Langley Seniors Community Fort Nelson Multi Level Unit Foyer Maillard Fraser Hope Lodge Fraserview Retirement Community G Gateway Lodge Complex Care George Derby Centre | 153 155 157 157 163 165 167 173 173 |
| Buchanan Lodge 53 Bulkley Lodge 55 C C Cairnsmore Place 57 Capilano Care Centre 59 CareLife Fleetwood 61 Carlton Gardens Care Centre 63 Cartier House 65 Cascade Lodge 67 Castleview Care Centre 69 Cedarview Lodge 71 Central City Lodge 73 Cerwydden Care Home 75 Cheam Village 77 Chemainus Health Care Centre 79 Cherington Place 81 Chetwynd Hospital 83 | Fellburn Care Centre Finnish Home Finnish Manor Fir Park Village Fischer Place/Mill Site Lodge Fleetwood Place Forest View Place Fort Langley Seniors Community Fort Nelson Multi Level Unit Foyer Maillard Fraser Hope Lodge Fraserview Retirement Community G Gateway Lodge Complex Care George Derby Centre George Pearson | 153 155 157 157 163 163 163 167 173 173 |
| Buchanan Lodge 53 Bulkley Lodge 55 C C Cairnsmore Place 57 Capilano Care Centre 59 CareLife Fleetwood 61 Carlton Gardens Care Centre 63 Cartier House 65 Cascade Lodge 67 Castleview Care Centre 69 Cedarview Lodge 71 Central City Lodge 73 Cerwydden Care Home 75 Cheam Village 77 Cherington Place 81 Chetwynd Hospital 83 Christenson Village 85 | Fellburn Care Centre Finnish Home Finnish Manor Fir Park Village Fischer Place/Mill Site Lodge Fleetwood Place Forest View Place Fort Langley Seniors Community Fort Nelson Multi Level Unit Foyer Maillard Fraser Hope Lodge Fraserview Retirement Community G Gateway Lodge Complex Care George Derby Centre George Pearson German Canadian Care Home | 153 155 157 161 163 163 165 171 173 173 175 177 |
| Buchanan Lodge 53 Bulkley Lodge 55 Cairnsmore Place 57 Capilano Care Centre 59 CareLife Fleetwood 61 Carlton Gardens Care Centre 63 Cartier House 65 Cascade Lodge 67 Castleview Care Centre 69 Cedarview Lodge 71 Central City Lodge 73 Cerwydden Care Home 75 Cheam Village 77 Chemainus Health Care Centre 79 Cherington Place 81 Chetwynd Hospital 83 Christenson Village 85 Columbia Garden Village 87 | Fellburn Care Centre Finnish Home Finnish Manor Fir Park Village Fischer Place/Mill Site Lodge Fleetwood Place Forest View Place Fort Langley Seniors Community Fort Nelson Multi Level Unit Foyer Maillard Fraser Hope Lodge Fraserview Retirement Community G Gateway Lodge Complex Care George Derby Centre George Pearson German Canadian Care Home Gillis House | 153 155 157 161 163 163 163 171 173 173 173 181 |
| Buchanan Lodge 53 Bulkley Lodge 55 Cairnsmore Place 57 Capilano Care Centre 59 CareLife Fleetwood 61 Carlton Gardens Care Centre 63 Cartier House 65 Cascade Lodge 67 Castleview Care Centre 69 Cedarview Lodge 71 Central City Lodge 73 Cerwydden Care Home 75 Cheam Village 77 Chemainus Health Care Centre 79 Chetwynd Hospital 83 Christenson Village 85 Columbia Garden Village 87 Columbia House – Invermere District Hospital 89 | Fellburn Care Centre Finnish Home Finnish Manor Fir Park Village Fischer Place/Mill Site Lodge Fleetwood Place Forest View Place Fort Langley Seniors Community Fort Nelson Multi Level Unit Foyer Maillard Fraser Hope Lodge Fraserview Retirement Community G Gateway Lodge Complex Care George Derby Centre George Pearson German Canadian Care Home Gillis House Glacier View Lodge | 153 155 157 161 163 165 167 173 173 173 173 173 |
| Buchanan Lodge 53 Bulkley Lodge 55 Cairnsmore Place 57 Capilano Care Centre 59 CareLife Fleetwood 61 Carlton Gardens Care Centre 63 Cartier House 65 Cascade Lodge 67 Castleview Care Centre 69 Cedarview Lodge 71 Central City Lodge 73 Cerwydden Care Home 75 Cheam Village 77 Chemainus Health Care Centre 79 Chetwynd Hospital 83 Christenson Village 85 Columbia Garden Village 87 Columbia House – Invermere District Hospital 89 Columbia View Lodge 91 | Fellburn Care Centre Finnish Home Finnish Manor Fir Park Village Fischer Place/Mill Site Lodge Fleetwood Place Forest View Place Fort Langley Seniors Community Fort Nelson Multi Level Unit Foyer Maillard Fraser Hope Lodge Fraserview Retirement Community G Gateway Lodge Complex Care George Derby Centre George Pearson German Canadian Care Home Gillis House Glacier View Lodge Glengarry Hospital | 153 155 157 161 163 167 171 173 173 173 173 173 173 173 173 17 |
| Buchanan Lodge 53 Bulkley Lodge 55 Cairnsmore Place 57 Capilano Care Centre 59 CareLife Fleetwood 61 Carlton Gardens Care Centre 63 Cartier House 65 Cascade Lodge 67 Castleview Care Centre 69 Cedarview Lodge 71 Central City Lodge 73 Cerwydden Care Home 75 Cheam Village 77 Chemainus Health Care Centre 79 Chetwynd Hospital 83 Christenson Village 85 Columbia Garden Village 87 Columbia Garden Village 87 Columbia House – Invermere District Hospital 89 Columbia View Lodge 91 Columbus Residence 93 | Fellburn Care Centre Finnish Home Finnish Manor Fir Park Village Fischer Place/Mill Site Lodge Fleetwood Place Forest View Place Fort Langley Seniors Community Fort Nelson Multi Level Unit Foyer Maillard Fraser Hope Lodge Fraserview Retirement Community G Gateway Lodge Complex Care George Derby Centre George Pearson German Canadian Care Home Gillis House Glacier View Lodge Glengarry Hospital Glenwarren Private Hospital | 153 153 153 153 163 163 163 163 173 173 173 173 173 173 173 173 173 17 |
| Buchanan Lodge | Fellburn Care Centre Finnish Home Finnish Manor Fir Park Village Fischer Place/Mill Site Lodge Fleetwood Place Forest View Place Fort Langley Seniors Community Fort Nelson Multi Level Unit Foyer Maillard Fraser Hope Lodge Fraserview Retirement Community G Gateway Lodge Complex Care George Derby Centre George Pearson German Canadian Care Home Gillis House Glacier View Lodge Glengarry Hospital Glenwarren Private Hospital Glenwood Care Centre | 153 153 153 153 163 163 163 163 163 173 173 173 173 173 173 173 173 173 17 |
| Buchanan Lodge | Fellburn Care Centre Finnish Home Finnish Manor Fir Park Village Fischer Place/Mill Site Lodge Fleetwood Place Forest View Place Fort Langley Seniors Community Fort Nelson Multi Level Unit Foyer Maillard Fraser Hope Lodge Fraserview Retirement Community G Gateway Lodge Complex Care George Derby Centre George Pearson German Canadian Care Home Gillis House Glacier View Lodge Glengarry Hospital Glenwood Care Centre Gorge Road Hospital | 153 153 153 153 163 163 163 163 163 173 173 173 173 173 173 173 173 173 17 |
| Buchanan Lodge | Fellburn Care Centre Finnish Home Finnish Manor Fir Park Village Fischer Place/Mill Site Lodge Fleetwood Place Forest View Place Fort Langley Seniors Community Fort Nelson Multi Level Unit Foyer Maillard Fraser Hope Lodge Fraserview Retirement Community G Gateway Lodge Complex Care George Derby Centre George Pearson German Canadian Care Home Gillis House Glacier View Lodge Glengarry Hospital Glenwarren Private Hospital Glenwood Care Centre | 153 155 157 157 161 163 165 167 177 177 177 177 178 1183 1183 1183 118 |

| H | | Mariposa Gardens | |
|--|-------------|--|------|
| Hardy View Lodge | 199 | McBride & District Hospital | |
| Harmony Court Care Centre | | McKinney Place – South Okanagan General Hospital | |
| Haro Park Centre | | Menno Home | |
| Haven Hill | | Menno Hospital | |
| Hawthorne Seniors Care Community | 207 | Minoru Residence | |
| Henry Durand Manor | | Monashee Mews | |
| Heritage Square | | Morgan Place | 307 |
| Heritage Village | | Mount Cartier Court (Queen Victoria Hospital) | |
| Heron Grove | | Mount Ida Mews | |
| Hillside Village | | Mount St Joseph Hospital | |
| Hilltop House | | Mount St. Mary Hospital | |
| Hilton Villa | | Mountain Lake Seniors' Community Ltd | |
| Holy Family Hospital | | Mountain View Lodge (Lillooet Hosp HCtr) | 319 |
| Holyrood Manor | | Mountain View Manor at Delta Hospital | 321 |
| Houston Health Centre | | Mountainview Lodge – Kitimat General Hospital | |
| Trouston Treater Centre | 227 | Mountainview Village | 325 |
| I and the second se | | MSA Manor | 327 |
| Inglewood Care Centre | 220 | Mt Tolmie Hospital | 329 |
| inglewood care centre | 229 | · | |
| I and the second | | N | |
| Jackman Manay | 221 | Nanaimo Seniors Village | 331 |
| Jackman Manor | | Nanaimo Traveller's Lodge | |
| Jackson House Long Term Care | | Nelson Jubilee Manor | |
| James Bay Care Centre | | New Horizons Community of Care | |
| Joseph Creek Village | | New Vista Care Home | |
| Jubilee Lodge | 239 | Noric House | |
| V | | Normanna | |
| K . | | Normanna | |
| Kamloops Seniors Village | | Northcrest Care Centre | |
| Kimberley Special Care Home | | Northern Haida Gwaii Hospital & Health Centre | |
| Kinsmen Lodge | | Worthern Flanda Gwaii Flospitar & Fleathr Centre | 5 17 |
| KinVillage West Court | | 0 | |
| Kiwanis Care Centre (North Vancouver) | | Oak Bay Lodge | 240 |
| Kiwanis Care Centre (New Westminster) | 251 | | |
| Kiwanis Village Lodge | 253 | Orchard Haven (South Similkameen Health Centre) . | |
| Kopernik Lodge | 255 | Overlander | 353 |
| | | D | |
| L | | • | 255 |
| Lady Minto Hospital | 257 | Parkside | |
| Laké Country Lodge | | Parkview Place | |
| Lake View Care Centre | | Peace Arch ECU-Hogg & Weatherby Pavilions | |
| Lakeshore Care Centre | | Peace Portal Lodge | |
| Lakeview Lodge | | Peace Villa | |
| Langley Gardens | | Picadilly Care Centre | |
| Langley Lodge | | Pine Acres Home | |
| Langley Memorial Hospital ECU | | Pine Grove Lodge | |
| Laurel Place | | Pinegrove Place | |
| Little Mountain Place | | Pleasant Valley Manor | |
| Louis Brier Home and Hospital | | Point Grey Private Hospital | |
| Luther Court | | Polson Place (Vernon Jubilee Hospital) | |
| Lynn Valley Care Centre | | Ponderosa Lodge | |
| _, railey care certific | _5. | Poplar Ridge Pavilion (Kootenay Boundary Hospital) | |
| M | | Powell River General Hospital – Evergreen ECU | |
| Mackenzie & District Hospital and Health Centre | 283 | Purdy Pavilion | 385 |
| Madison Care Centre | | | |
| Malaspina Gardens | | Q | |
| • | | Qualicum Manor | 387 |
| Maple Ridge Seniors Village | | Queen Charlotte Islands General Hospital | 389 |
| Maplewood House | ∠ フΙ | Queen's Park | |
| | | | |

| R | The Hamlets at Westsyde 49 | |
|---|---|----|
| R.W. Large Memorial Hospital | The Heights at Mount View | |
| Rainbow Care | The Kiwanis Pavilion | |
| Renfrew Care Centre | The Lodge on 4th | |
| Rest Haven Lodge | The Mayfair 50 | |
| Richmond Lions Manor Bridgeport | The Pines 50 | |
| Ridgeview Lodge | The Priory – Heritage Woods 50 | |
| Ridgewood Lodge (Princeton General Hospital) 405 | The Priory – Hiscock |)7 |
| Rocky Mountain Village | The Residence at Clayton Heights 50 |)9 |
| Rose Wood Village | The Residence at Morgan Heights 51 | 1 |
| Rosemary Heights Seniors Village | The Residence in Mission | 3 |
| Rosewood Manor | The Views – St. Joseph's General Hospital 51 | 5 |
| Rotary Manor | Three Links Care Centre 51 | 7 |
| Royal Arch Masonic Homes Society | Three Links Manor 51 | 9 |
| Royal Ascot Care Centre | Trillium Lodge 52 | 1 |
| Royal City Manor | Trinity Care Centre | 23 |
| Noyal City Marior421 | Tsawaayuus – Rainbow Gardens | |
| S | · | |
| S.U.C.C.E.S.S. Simon K.Y. Lee Seniors Care Home 423 | V | |
| Saanich Peninsula Hospital | Valhaven Rest Home | 27 |
| Selkirk Place | Valleyhaven 52 | 29 |
| Sherwood Crescent Manor Ltd. 429 | Veterans Memorial Lodge at Broadmead 53 | |
| Shorncliffe | Victoria Chinatown Care Centre | |
| Sidney Care Home | Victoria Sunset Lodge | 35 |
| Silver Kettle Village | Victorian Community Health Centre of Kaslo 53 | |
| Simon Fraser Lodge | Villa Carital | |
| | Villa Cathay Care Home | |
| Sluggett House | Village at Mill Creek | |
| Sluggett House | Village at Smith Creek | |
| Spring Valley Care Centre Ltd | Village by the Station | |
| St. Judes Anglican Home | . 3 , | |
| St. Michael's Centre | W | |
| St. Vincent's Hospital-Brock Fahrni Pavilion | Waverly-Grosvenor House Ventures 54 | 19 |
| St. Vincent's Langara | West Shore Laylum | |
| Stanford Place | West Vancouver Care Centre | |
| Stuart Lake Hospital | Westhaven | |
| Stuart Nechako Manor | Westview Extended Care – | _ |
| Summerland Seniors Village | Penticton Regional Hospital | 57 |
| Sun Pointe Village | Wexford Creek | |
| Suncreek Village | White Rock Seniors Village 56 | |
| Sunnybank Retirement Home | William Rudd | |
| Sunridge Place – The Arbours | Williams Lake Seniors Village | |
| Sutherland Hills | Willingdon Care Centre | |
| Swan Valley Lodge | Willingdon Creek Village | |
| Swall valley Louge 473 | Windermere Care Centre 57 | |
| Т | Woodgrove Manor 57 | |
| Tabor Home | Wrinch Memorial Hospital 57 | |
| Talarico Place – Castlegar District | · | |
| Community Health Centre | Y | |
| Terrace View Lodge | Yaletown House Society 57 | 7 |
| The Cottage – Worthington Pavilion | Youville Residence | |
| The Cottage – Worthington Pavillon | Yucalta Lodge | |
| The Fair Haven United Church Home (Vancouver) 485 | | • |
| The Gardens at Qualicum Beach | Z | |
| The Gateby | Zion Park Manor 58 | }3 |
| The Gateby | 2.3 dik manor | ر. |
| me namiets at remitition 491 | | |

Facilities by Community (click on page number to go to page)

| 100 Mile House | Chetwynd |
|---|---|
| Fischer Place/Mill Site Lodge 159 | Chetwynd Hospital 83 |
| Abbotsford | Chilliwack |
| Bevan Lodge Residential 31 | Bradley Center 39 |
| Maplewood House | Cascade Lodge 67 |
| Menno Home | Eden Care Centre |
| Menno Hospital 301 | Heritage Village 213 |
| MSA Manor 327 | Valleyhaven |
| Sherwood Crescent Manor Ltd 429 | Waverly-Grosvenor House Ventures 549 |
| Tabor Home | Clearwater |
| The Cottage – Worthington Pavilion 481 | Forest View Place |
| The Mayfair 501 | Comox |
| Valhaven Rest Home | The Views – St. Joseph's General Hospital 515 |
| Agassiz | Coquitlam |
| Cheam Village 77 | Belvedere Care Centre |
| Glenwood Care Centre | Cartier House |
| Aldergrove | Dufferin Care Centre |
| Jackman Manor | |
| | Foyer Maillard |
| Alert Bay | Lakeshore Care Centre |
| Cormorant Island Health Centre 97 | Madison Care Centre |
| Armstrong | Courtenay |
| Pleasant Valley Manor 373 | Comox Valley Seniors Village |
| Ashcroft | Glacier View Lodge 185 |
| Jackson House Long Term Care | Cranbrook |
| Bella Bella | Dr. F. W. Green Memorial Home 125 |
| R.W. Large Memorial Hospital | Joseph Creek Village |
| Bella Coola | Creston |
| Bella Coola General Hospital 27 | Crest View Village |
| Brentwood Bay | Swan Valley Lodge 473 |
| Brentwood House | Cumberland |
| Sluggett House 441 | Cumberland Lodge 107 |
| Burnaby | Dawson Creek |
| Carlton Gardens Care Centre 63 | Rotary Manor 415 |
| Dania Home 111 | Delta |
| Fellburn Care Centre 151 | Delta View Habilitation Centre 117 |
| Finnish Manor 155 | Delta View Life Enrichment 115 |
| George Derby Centre 177 | KinVillage West Court 247 |
| Harmony Court Care Centre | Mountain View Manor at Delta Hospital 321 |
| New Vista Care Home | Northcrest Care Centre |
| Normanna 343 | West Shore Laylum 551 |
| St. Michael's Centre | Duncan |
| The Fair Haven United Church Home 483 | Cairnsmore Place |
| Willingdon Care Centre 567 | Cerwydden Care Home 75 |
| Burns Lake | Sunridge Place – The Arbours |
| The Pines 503 | Enderby |
| Campbell River | Parkview Place |
| Evergreen Seniors Home | Esquimalt |
| New Horizons Community of Care | · · · |
| · · · · · · · · · · · · · · · · · · · | Victoria Sunset Lodge 535 |
| Yucalta Lodge | Fernie Podry Mountain Village 407 |
| Castleyiou Care Centre | Rocky Mountain Village |
| Castleview Care Centre | Fort Nelson |
| Talarico Place – Castlegar District Community | Fort Nelson Multi Level Unit 167 |
| Health Centre | Fort St. James |
| Chemainus | Stuart Lake Hospital 457 |
| Chemainus Health Care Centre 79 | |

| Fort St. John | Mackenzie |
|---|---|
| Peace Villa 363 | Mackenzie & District Hospital and Health Centre 283 |
| Gibsons | Maple Ridge |
| Christenson Village 85 | Baillie House |
| Golden | Holyrood Manor |
| Henry Durand Manor | Maple Ridge Seniors Village |
| Grand Forks | Masset |
| Hardy View Lodge | Northern Haida Gwaii Hospital & Health Centre . 347 |
| Silver Kettle Village | McBride |
| Hazelton 433 | |
| | McBride & District Hospital |
| Wrinch Memorial Hospital 575 | Merritt |
| Hope | Gillis House |
| Fraser Hope Lodge | Mission |
| Houston | The Residence in Mission 513 |
| Houston Health Centre 227 | Nakusp |
| Invermere | Arrow Lakes Hospital – Minto |
| Columbia Garden Village 87 | Nanaimo |
| Columbia House – Invermere District Hospital 89 | Dufferin Place |
| Kamloops | Kiwanis Village Lodge 253 |
| Brocklehurst Gemstone Care Centre 47 | Malaspina Gardens 287 |
| Kamloops Seniors Village 241 | Nanaimo Seniors Village 331 |
| Overlander 353 | Nanaimo Traveller's Lodge |
| Pine Grove Lodge 369 | Wexford Creek 559 |
| Ponderosa Lodge 379 | Woodgrove Manor 573 |
| Ridgeview Lodge 403 | Nelson |
| The Hamlets at Westsyde 493 | Mountain Lake Seniors' Community Ltd 317 |
| Kaslo | Nelson Jubilee Manor |
| Victorian Community Health Centre of Kaslo 537 | New Denver |
| Kelowna | Slocan Community Health Centre 439 |
| Brandt's Creek Mews | New Westminster |
| Cottonwoods Care Centre | Buchanan Lodge 53 |
| David Lloyd Jones | Kiwanis Care Centre |
| Mountainview Village | Queen's Park |
| Spring Valley Care Centre Ltd | Royal City Manor |
| Sun Pointe Village | William Rudd |
| Sutherland Hills | North Vancouver |
| Three Links Manor | |
| | Cedarview Lodge |
| Village at Mill Creek | Evergreen House EC (Lions Gate Hospital) 147 |
| Keremeos | Kiwanis Care Centre (North Vancouver) 249 |
| Orchard Haven (South Similkameen Health | Lynn Valley Care Centre |
| Centre) 351 | Oliver |
| Kimberley | McKinney Place – South Okanagan |
| Kimberley Special Care Home | General Hospital |
| Kitimat | Sunnybank Retirement Home 467 |
| Mountainview Lodge – Kitimat General Hospital 323 | Osoyoos |
| Ladysmith | Mariposa Gardens |
| The Lodge on 4th | Parksville |
| Langford | Arrowsmith Lodge 13 |
| The Priory – Heritage Woods 505 | Stanford Place 455 |
| The Priory – Hiscock | Trillium Lodge 521 |
| Langley | Penticton |
| Fort Langley Seniors Community 165 | Haven Hill |
| Langley Gardens 267 | The Hamlets at Penticton 491 |
| Langley Lodge | Trinity Care Centre 523 |
| Langley Memorial Hospital ECU | Village by the Station |
| Lillooet | Westview Extended Care – |
| Mountain View Lodge (Lillooet Hosp HCtr) 319 | Penticton Regional Hospital 557 |
| Lumby | . ccg.onarriospital |
| Monashee Mews | |
| | |

| Port Alberni | Sidney |
|--|--|
| Echo Village | Rest Haven Lodge 399 |
| Fir Park Village 157 | Sidney Care Home 433 |
| Tsawaayuus – Rainbow Gardens 525 | Smithers |
| Westhaven | Bulkley Lodge 55 |
| Port Coquitlam | Sooke |
| Hawthorne Seniors Care Community 207 | Ayre Manor 15 |
| Port Hardy | Squamish |
| Eagle Ridge Manor | Hilltop House |
| Port Moody | Summerland |
| Eagle Ridge Manor (ECU) | Dr. Andrew Pavilion – |
| Powell River | Summerland Health Centre 123 |
| Powell River General Hospital – Evergreen ECU 383 | Summerland Seniors Village 461 |
| Willingdon Creek Village 569 | Surrey |
| Prince George | Brookside Lodge 51 |
| Birchview Residence | CareLife Fleetwood 61 |
| Gateway Lodge Complex Care 175 | Cherington Place 81 |
| Jubilee Lodge 239 | Crescent Gardens 103 |
| Parkside 355 | Czorny Alzheimer Centre 109 |
| Rainbow Care | Elim Village, The Harrison/Harrison West 143 |
| Simon Fraser Lodge | Fleetwood Place |
| Prince Rupert | Guildford Seniors |
| Acropolis Manor 5 | Hilton Villa |
| Princeton | Kinsmen Lodge |
| Ridgewood Lodge (Princeton General Hospital) 405 | Laurel Place |
| Qualicum Beach | Morgan Place |
| Eagle Park Health Care Facility | Rosemary Heights Seniors Village 411 |
| Qualicum Manor | Suncreek Village |
| The Gardens at Qualicum Beach | The Residence at Clayton Heights 509 |
| Queen Charlotte | The Residence at Morgan Heights 511 |
| Queen Charlotte Islands General Hospital 389 | Zion Park Manor 583 |
| Quesnel | Terrace |
| Dunrovin Park Lodge 131 | Terrace View Lodge |
| Revelstoke | Trail |
| Mount Cartier Court (Queen Victoria Hospital) 309 | Columbia View Lodge 91 |
| Richmond | Poplar Ridge Pavilion |
| Fraserview Retirement Community | (Kootenay Boundary Hospital) 381 |
| Minoru Residence | Rose Wood Village |
| Pinegrove Place | Vancouver |
| Richmond Lions Manor Bridgeport 401 | Adanac Park Lodge 7 |
| Rosewood Manor | Arbutus Care Centre |
| Saanich | Banfield |
| Luther Court | Blenheim Lodge |
| The Heights at Mount View | Braddan Private Hospital 37 |
| Veterans Memorial Lodge at Broadmead 531 | Broadway Pentecostal Lodge 45 |
| Saanichton | Central City Lodge |
| Saanich Peninsula Hospital 425 | Columbus Residence 93 |
| Salmon Arm | Dogwood Lodge |
| Bastion Place | Finnish Home |
| Hillside Village | George Pearson |
| Mount Ida Mews | German Canadian Care Home |
| Picadilly Care Centre | Haro Park Centre |
| Salt Spring Island | Holy Family Hospital |
| Greenwoods Eldercare Society | Kopernik Lodge |
| Lady Minto Hospital | Lake View Care Centre |
| Sechelt | Little Mountain Place |
| Shorncliffe | Louis Brier Home and Hospital |
| St. Mary's Hospital – Totem Lodge ECU | Mount St Joseph Hospital |
| Shawnigan Lake | Point Grey Private Hospital |
| Acacia Ty Mawr 3 | Purdy Pavilion |
| - leading in that it is a second of the seco | |

| Renfrew Care Centre 397 | Glenwarren Private Hospital 1 | 89 |
|---|---|-----|
| Royal Arch Masonic Homes Society 417 | Gorge Road Hospital 1 | |
| Royal Ascot Care Centre 419 | James Bay Care Centre 2 | |
| St. Judes Anglican Home 445 | Mount St. Mary Hospital 3 | |
| St. Vincent's Hospital-Brock Fahrni Pavilion 451 | Mt Tolmie Hospital 3 | |
| St. Vincent's Langara | Oak Bay Lodge 3 | |
| S.U.C.C.E.S.S. Simon K.Y. Lee Seniors Care Home . 423 | Selkirk Place 4 | |
| The Fair Haven United Church Home 485 | The Kiwanis Pavilion 4 | |
| Three Links Care Centre 517 | Victoria Chinatown Care Centre 5 | |
| Villa Carital | West Kelowna | |
| Villa Cathay Care Home 541 | Brookhaven Care Centre | 49 |
| Windermere Care Centre 571 | Lakeview Lodge | 65 |
| Yaletown House Society 577 | Pine Acres Home 3 | |
| Youville Residence | Village at Smith Creek 5 | 45 |
| Vanderhoof | West Vancouver | |
| Stuart Nechako Manor 459 | Capilano Care Centre | 59 |
| Vernon | Inglewood Care Centre 2 | 29 |
| Creekside Landing 101 | West Vancouver Care Centre 5 | 553 |
| Heritage Square 211 | White Rock | |
| Heron Grove 215 | Evergreen Baptist Home 1 | 45 |
| Noric House 341 | Peace Arch ECU-Hogg & Weatherby Pavilions 3 | 559 |
| Polson Place (Vernon Jubilee Hospital) 377 | Peace Portal Lodge 3 | 61 |
| The Gateby 489 | White Rock Seniors Village | 61 |
| Victoria | Williams Lake | |
| Aberdeen Hospital 1 | Deni House 1 | 19 |
| Beacon Hill Villa | Williams Lake Seniors Village 5 | 65 |
| Beckley Farm Lodge | Winfield | |
| Glengarry Hospital | Lake Country Lodge 2 | 259 |

Facilities by Health Authority (click on page number to go to page)

| Fraser Health | | | |
|--|-----|--|------|
| Baillie House | | Peace Portal Lodge | |
| Belvedere Care Centre | | Queen's Park | |
| Bevan Lodge Residential | | Rosemary Heights Seniors Village | |
| Bradley Center | | Royal City Manor | |
| Brookside Lodge | | Sherwood Crescent Manor Ltd | |
| Buchanan Lodge | | St. Michael's Centre | |
| CareLife Fleetwood | | Suncreek Village | |
| Carlton Gardens Care Centre | | Tabor Home | |
| Cartier House | | The Cottage - Worthington Pavilion | |
| Cascade Lodge | | The Fair Haven United Church Home (Burnaby) | |
| Cheam Village | | The Mayfair | |
| Cherington Place | | The Residence at Clayton Heights | |
| Crescent Gardens | | The Residence at Morgan Heights | |
| Czorny Alzheimer Centre | 109 | The Residence in Mission | |
| Dania Home | | Valhaven Rest Home | |
| Delta View Habilitation Centre | | Valleyhaven | |
| Delta View Life Enrichment | | Waverly-Grosvenor House Ventures | |
| Dufferin Care Centre | 127 | West Shore Laylum | |
| Eagle Ridge Manor (ECU) | | White Rock Seniors Village | |
| Eden Care Centre | 141 | William Rudd | |
| Elim Village, The Harrison/Harrison West | 143 | Willingdon Care Centre | |
| Evergreen Baptist Home | 145 | Zion Park Manor | 583 |
| Fellburn Care Centre | 151 | | |
| Finnish Manor | 155 | | |
| Fleetwood Place | 161 | Interior Health | |
| Fort Langley Seniors Community | 165 | Arrow Lakes Hospital – Minto | |
| Foyer Maillard | | Bastion Place | |
| Fraser Hope Lodge | | Brandt's Creek Mews | |
| George Derby Centre | | Brocklehurst Gemstone Care Centre | |
| Glenwood Care Centre | | Brookhaven Care Centre | . 49 |
| Guildford Seniors | 197 | Castleview Care Centre | |
| Harmony Court Care Centre | 201 | Columbia Garden Village | |
| Hawthorne Seniors Care Community | | Columbia House – Invermere District Hospital | |
| Heritage Village | | Columbia View Lodge | |
| Hilton Villa | | Cottonwoods Care Centre | |
| Holyrood Manor | 225 | Creekside Landing | 101 |
| Jackman Manor | 231 | Crest View Village | 105 |
| Kinsmen Lodge | | David Lloyd Jones | 113 |
| KinVillage West Court | | Deni House | 119 |
| Kiwanis Care Centre (New Westminster) | | Dr. Andrew Pavilion – Summerland Health Centre | 123 |
| Lakeshore Care Centre | | Dr. F. W. Green Memorial Home | 125 |
| Langley Gardens | 267 | Fischer Place/Mill Site Lodge | 159 |
| Langley Lodge | | Forest View Place | 163 |
| Langley Memorial Hospital ECU | | Gillis House | 183 |
| Laurel Place | | Hardy View Lodge | 199 |
| Madison Care Centre | | Haven Hill | 205 |
| Maple Ridge Seniors Village | | Henry Durand Manor | 209 |
| Maplewood House | | Heritage Square | 211 |
| Menno Home | | Heron Grove | 215 |
| Menno Hospital | | Hillside Village | 217 |
| Morgan Place | | Jackson House Long Term Care | |
| Mountain View Manor at Delta Hospital | | Joseph Creek Village | |
| MSA Manor | | Kamloops Seniors Village | |
| New Vista Care Home | | Kimberley Special Care Home | |
| Normanna | | Lake Country Lodge | |
| Northcrest Care Centre | | Lakeview Lodge | |
| Posco Arch ECLI Hoga & Wosthorby Pavilions | | | 293 |

| McKinney Place - South Okanagan General Hospital 297 | Mountainview Lodge - Kitimat General Hospital 3 | |
|--|---|----|
| Monashee Mews 305 | Northern Haida Gwaii Hospital & Health Centre 3 | |
| Mountain Lake Seniors' Community Ltd 317 | Parkside 3 | 55 |
| Mountain View Lodge (Lillooet Hosp HCtr) 319 | Peace Villa 3 | 63 |
| Mountainview Village 325 | Queen Charlotte Islands General Hospital 3 | 89 |
| Mount Cartier Court (Queen Victoria Hospital) 309 | Rainbow Care 3 | |
| Mount Ida Mews | Rotary Manor 4 | |
| Nelson Jubilee Manor | Simon Fraser Lodge 4 | |
| Noric House | Stuart Lake Hospital 4 | |
| Orchard Haven (South Similkameen Health Centre) . 351 | Stuart Nechako Manor 4 | |
| Overlander | Terrace View Lodge | |
| Parkview Place | | |
| | The Pines | |
| Picadilly Care Centre | Wrinch Memorial Hospital | /5 |
| Pine Acres Home | | |
| Pine Grove Lodge | | |
| Pleasant Valley Manor | Vancouver Coastal | |
| Polson Place (Vernon Jubilee Hospital) | Adanac Park Lodge | |
| Ponderosa Lodge 379 | Arbutus Care Centre | |
| Poplar Ridge Pavilion (Kootenay Boundary Hospital) 381 | Banfield | |
| Ridgeview Lodge 403 | Bella Coola General Hospital | |
| Ridgewood Lodge (Princeton General Hospital) 405 | Blenheim Lodge | 35 |
| Rocky Mountain Village 407 | Braddan Private Hospital | |
| Rose Wood Village | Broadway Pentecostal Lodge | |
| Silver Kettle Village | Capilano Care Centre | |
| Slocan Community Health Centre | Cedarview Lodge | |
| Spring Valley Care Centre Ltd | Central City Lodge | |
| Summerland Seniors Village | Christenson Village | |
| Sunnybank Retirement Home | Columbus Residence | |
| Sun Pointe Village | Dogwood Lodge | |
| | Evergreen House EC (Lions Gate Hospital) | |
| Sutherland Hills | | |
| Swan Valley Lodge | Finnish Home | |
| Talarico Place – Castlegar District | Fraserview Retirement Community | |
| Community Health Centre 477 | George Pearson | |
| The Gateby 489 | German Canadian Care Home | |
| The Hamlets at Penticton | Haro Park Centre 2 | |
| The Hamlets at Westsyde 493 | Hilltop House 2 | |
| Three Links Manor 519 | Holy Family Hospital 2 | 23 |
| Trinity Care Centre 523 | Inglewood Care Centre 2 | 29 |
| Victorian Community Health Centre of Kaslo 537 | Kiwanis Care Centre (North Vancouver) 2 | 49 |
| Village at Mill Creek 543 | Kopernik Lodge 2 | |
| Village at Smith Creek 545 | Lake View Care Centre | |
| Village by the Station 547 | Little Mountain Place | |
| Westview Extended Care – | Louis Brier Home and Hospital | |
| Penticton Regional Hospital 557 | Lynn Valley Care Centre | |
| Williams Lake Seniors Village | Minoru Residence | |
| villiants take semois village | Mount St Joseph Hospital | |
| | Pinegrove Place | |
| Northern Health | Point Grey Private Hospital | |
| | • | |
| Acropolis Manor | Powell River General Hospital – Evergreen ECU 3 | |
| Birchview Residence | Purdy Pavilion | |
| Bulkley Lodge 55 | Renfrew Care Centre | |
| Chetwynd Hospital83 | Richmond Lions Manor Bridgeport 4 | |
| Dunrovin Park Lodge | Rosewood Manor 4 | |
| Fort Nelson Multi Level Unit 167 | Royal Arch Masonic Homes Society 4 | |
| Gateway Lodge Complex Care 175 | Royal Ascot Care Centre 4 | |
| Houston Health Centre | R.W. Large Memorial Hospital | 93 |
| Jubilee Lodge 239 | Shorncliffe 4 | |
| Mackenzie & District Hospital and Health Centre 283 | St. Judes Anglican Home 4 | |
| McBride & District Hospital | St. Mary's Hospital – Totem Lodge ECU 4 | |
| · | | |

| St. Vincent's Hospital-Brock Fahrni Pavilion 451 | Gorge Road Hospital | 193 |
|---|---|-----|
| St. Vincent's Langara | Greenwoods Eldercare Society | 195 |
| S.U.C.C.E.S.S. Simon K.Y. Lee Seniors Care Home 423 | James Bay Care Centre | 235 |
| The Fair Haven United Church Home (Vancouver) 485 | Kiwanis Village Lodge | 253 |
| Three Links Care Centre 517 | Lady Minto Hospital | |
| Villa Carital | Luther Court | |
| Villa Cathay Care Home 541 | Malaspina Gardens | |
| West Vancouver Care Centre 553 | Mount St. Mary Hospital | |
| Willingdon Creek Village 569 | Mt Tolmie Hospital | |
| Windermere Care Centre 571 | Nanaimo Seniors Village | |
| Yaletown House Society 577 | Nanaimo Traveller's Lodge | |
| Youville Residence | New Horizons Community of Care | |
| | Oak Bay Lodge | |
| | Qualicum Manor | |
| Vancouver Island | Rest Haven Lodge | |
| Aberdeen Hospital 1 | Saanich Peninsula Hospital | |
| Acacia Ty Mawr 3 | Selkirk Place | |
| Arrowsmith Lodge | Sidney Care Home | |
| Ayre Manor | Sluggett House | |
| Beacon Hill Villa | Stanford Place | |
| Beckley Farm Lodge | Sunridge Place - The Arbours | |
| Brentwood House | The Gardens at Qualicum Beach | |
| Cairnsmore Place 57 | The Heights at Mount View | |
| Cerwydden Care Home | The Kiwanis Pavilion | |
| Chemainus Health Care Centre 79 | The Lodge on 4th | |
| Comox Valley Seniors Village 95 | The Priory – Heritage Woods | |
| Cormorant Island Health Centre 97 | The Priory – Hiscock | |
| Cumberland Lodge 107 | The Views – St. Joseph's General Hospital | |
| Dufferin Place | Trillium Lodge | |
| Eagle Park Health Care Facility 133 | Tsawaayuus – Rainbow Gardens | |
| Eagle Ridge Manor 135 | Veterans Memorial Lodge at Broadmead | |
| Echo Village | Victoria Chinatown Care Centre | |
| Evergreen Seniors Home 149 | Victoria Sunset Lodge | |
| Fir Park Village 157 | Westhaven | |
| Glacier View Lodge | Wexford Creek | |
| Glengarry Hospital | Woodgrove Manor | |
| Glenwarren Private Hospital 189 | Yucalta Lodge | |
| • | 3 · · · · · · · 3 · · · · · · · · · · · · · · · · · · · | |



See the residential care survey results for this facility – https://surveybcseniors.org/carehomeresults/aberdeen-hospital-island/

| Facility | Aberdeen Hospital | | | | | |
|----------------------------------|-------------------------------|--|-------------------|--|--|--|
| Health authority | Vancouver Island | Regulation/ Legislation | Hospital Act | | | |
| Street address | 1450 Hillside Ave. | Accredited | Yes (Apr 2018) | | | |
| City/postal code | Victoria, BC V8T 2B7 | (Expiry date) | Τες (Αρί 2010) | | | |
| Phone number | (250) 370-5648 | Accreditation status | Accredited | | | |
| Operator (name) | Vancouver Island Health | Contact for complaints | Manager | | | |
| Opened | 1982 | Phone number of | (250) 370-5678 | | | |
| Councils | Combined Resident & Family | complaint contact | | | | |
| Meetings held | Regular Schedule | Current language(s) spoken by staff | English | | | |
| Food services provided by: | Operator & Outside Contractor | Visitor parking (cost) | Yes (fee charged) | | | |
| Food prepared and cooked on site | Yes | Personal spending account (comfort fund) | Yes | | | |

| Funding | |
|--|------|
| Funded nursing care hours per resident per day | 2.91 |
| Funded Allied Health hours per resident per day | |
| Total 2015/16 funded direct care hours per resident per day | 3.27 |

Source: Health Authority

| Beds & Rooms | | | | | |
|---|----------|----------------------|----------|--|--|
| Beds* | Quantity | Room Configuration** | Quantity | | |
| Private beds (not publicly funded) | 0 | Private rooms | 19 | | |
| Publicly funded beds (short- and long-term) | 100 | Semi-private rooms | 4 | | |
| Total beds | 100 | Multi-person rooms | 25 | | |

Aberdeen Hospital QUICK FACTS continued

| Inspection (as of Dec 7, 2016) | | | | | | |
|--------------------------------|-------------|---------------------------------|-----------|--|--|--|
| Date of last inspection | 18 Apr 2016 | Reason for inspection | Follow-up | | | |
| Incidents 2015-16 | Quantity | | | | | |
| Serious adverse events | 1 | | | | | |
| Complaints 2015-16 | Quantity | Complaints 2015-16 | Quantity | | | |
| Number of complaints | 0 | Number substantiated complaints | 0 | | | |

Source: Health Authority

| Care Services & Quality (Oct 1, 2015-Sept 30, 2016) | Facility | BC Avg |
|---|----------|--------|
| % of residents receiving physical therapy | 50.0% | 13.2% |
| % of residents receiving recreation therapy | 48.3% | 27.9% |
| % of residents receiving occupational therapy | 24.8% | 7.6% |
| % of residents diagnosed with depression | | 23.9% |
| % of residents receiving depression medication | 60.1% | 47.8% |
| Taken antipsychotics without a diagnosis of psychosis | 35.4% | 26.9% |
| Daily physical restraints | 3.6% | 9.1% |

Source: Canadian Institute for Health Information

| Facility Fees for Extra Services | | | | | |
|---------------------------------------|----------|-----------------------------------|----------|--|--|
| Service | Included | Service | Included | | |
| Personal cable monthly service | No | Personal internet monthly service | No | | |
| Personal telephone monthly service | No | Other Fees | | | |

Source: Facility

Link to web page

http://www.viha.ca/hcc/residential/locations/aberdeen.htm



See the residential care survey results for this facility – https://surveybcseniors.org/carehomeresults/acacia-ty-mawr-island/



| Funding | |
|--|-----------------------|
| Funded nursing care hours per resident per day | Info not available |
| Funded Allied Health hours per resident per day | |
| Total 2015/16 funded direct care hours per resident per day | 3.12 |

Source: Health Authority

| Beds & Rooms | | | | |
|---|----------|----------------------|----------|--|
| Beds* | Quantity | Room Configuration** | Quantity | |
| Private beds (not publicly funded) | 0 | Private rooms | 31 | |
| Publicly funded beds (short- and long-term) | 35 | Semi-private rooms | 2 | |
| Total beds | 35 | Multi-person rooms | 0 | |

Acacia Ty Mawr QUICK FACTS continued

| Licensing (as of Dec 7, 2016) | | | | | | | |
|-----------------------------------|-----------------|-----------------|----------------------|---|-----------------|-----------------|----------------------|
| Date of last licensing inspection | | 01 Apı | r 2016 | Reason for licensing inspection | | Follo | w-up |
| Complaints 2 | 015-16 | Quai | ntity | Complaints 2 | 015-16 | Qua | ntity |
| Number of licensing complaints | | 2 | 2 | Number substantiated licensing complaints | | 0 | |
| Incidents 2015-16 | Total Number | Per 100 beds | BC Avg / 100 beds | | Total Number | Per 100 beds | BC Avg / 100 beds |
| Disease outbreak or occurrence | 0 | 0.0 | 0.7 | Medication error with adverse event | 0 | 0.0 | 0.2 |
| Abuse/neglect | 0 | 0.0 | 1.0 | Missing or wandering person | 0 | 0.0 | 1.6 |
| Fall with injury/Adverse event | 6 | 17.1 | 11.9 | Other injury | 0 | 0.0 | 1.6 |
| Food or other poisoning | 0 | 0.0 | 0.1 | Aggression between persons in care | 0 | 0.0 | 1.5 |

Source: Health Authority

| Care Services & Quality (Oct 1, 2015-Sept 30, 2016) | Facility | BC Avg |
|---|----------|--------|
| % of residents receiving physical therapy | 0.0%* | 13.2% |
| % of residents receiving recreation therapy | 0.0%* | 27.9% |
| % of residents receiving occupational therapy | 0.0%* | 7.6% |
| % of residents diagnosed with depression | 10.5% | 23.9% |
| % of residents receiving depression medication | 65.5% | 47.8% |
| Taken antipsychotics without a diagnosis of psychosis | 19.9% | 26.9% |
| Daily physical restraints | 0.9% | 9.1% |

Source: Canadian Institute for Health Information; * Zero indicates service is either not provided, or facility is not reporting data.

| Facility Fees for Extra Services | | | | | | | |
|------------------------------------|----------|-----------------------------------|--------------------|--|--|--|--|
| Service | Included | Service | Included | | | | |
| Personal cable monthly service | No | Personal internet monthly service | Info not available | | | | |
| Personal telephone monthly service | No | Other fees | Hygiene items | | | | |

Source: Facility

Link to web page

 $http://www.viha.ca/hcc/residential/locations/acacia_ty_mawr.htm$



See the residential care survey results for this facility – https://surveybcseniors.org/carehomeresults/acropolis-manor-nha/



| Funding | |
|--|-----------------------|
| Funded nursing care hours per resident per day | 2.95 |
| Funded Allied Health hours per resident per day | Info not available |
| Total 2015/16 funded direct care hours per resident per day | 3.11 |

Source: Health Authority

| Beds & Rooms | | | | | | |
|---|----------|----------------------|----------|--|--|--|
| Beds* | Quantity | Room Configuration** | Quantity | | | |
| Private beds (not publicly funded) | 0 | Private rooms | 49 | | | |
| Publicly funded beds (short- and long-term) | 61 | Semi-private rooms | 6 | | | |
| Total beds | 61 | Multi-person rooms | 0 | | | |

Acropolis Manor QUICK FACTS continued

| Licensing (as of Dec 7, 2016) | | | | | | | |
|-----------------------------------|-----------------|-----------------|----------------------|---|-----------------|-----------------|----------------------|
| Date of last licensing inspection | | 06 Jun 2016 | | Reason for licensing inspection | | Follow-up | |
| Complaints 2 | 015-16 | Qua | ntity | Complaints 2 | 2015-16 | | ntity |
| Number of licensing complaints | | | 1 | Number substantiated licensing complaints | | 0 | |
| Incidents 2015-16 | Total Number | Per 100 beds | BC Avg / 100 beds | | Total Number | Per 100 beds | BC Avg / 100 beds |
| Disease outbreak or occurrence | 0 | 0.0 | 0.7 | Medication error with adverse event | 0 | 0.0 | 0.2 |
| Abuse/neglect | 1 | 1.6 | 1.0 | Missing or wandering person | 3 | 4.9 | 1.6 |
| Fall with injury/Adverse event | 10 | 16.4 | 11.9 | Other injury | 4 | 6.6 | 1.6 |
| Food or other poisoning | 0 | 0.0 | 0.1 | Aggression between persons in care | 2 | 3.3 | 1.5 |

Source: Health Authority

| Care Services & Quality (Oct 1, 2015-Sept 30, 2016) | Facility | BC Avg |
|---|----------|--------|
| % of residents receiving physical therapy | 4.1% | 13.2% |
| % of residents receiving recreation therapy | 1.8% | 27.9% |
| % of residents receiving occupational therapy | 2.8% | 7.6% |
| % of residents diagnosed with depression | 23.1% | 23.9% |
| % of residents receiving depression medication | 40.3% | 47.8% |
| Taken antipsychotics without a diagnosis of psychosis | 12.9% | 26.9% |
| Daily physical restraints | 21.8% | 9.1% |

Source: Canadian Institute for Health Information

| Facility Fees for Extra Services | | | | | | | |
|------------------------------------|----------|-----------------------------------|----------|--|--|--|--|
| Service | Included | Service | Included | | | | |
| Personal cable monthly service | No | Personal internet monthly service | No | | | | |
| Personal telephone monthly service | No | Other fees | | | | | |

Source: Facility

Link to web page

https://northernhealth.ca/YourHealth/HomeandCommunityCare/HomeandCommunityCareServices/ResidentialCare/ResidentialCareFacilities.aspx#12880424-prince-rupert-acropolis-manor



See the residential care survey results for this facility – https://surveybcseniors.org/carehomeresults/adanac-park-lodge-vcha/

| Facility | Adanac Park Lodge | | | | | | |
|----------------------------------|--|--|--|--|--|--|--|
| Health authority | Vancouver Coastal | Regulation/ Legislation | Community Care & Assisted Living Act | | | | |
| Street address | 851 Boundary Road | Accredited | , and the second | | | | |
| City/postal code | Vancouver, BC V5K 4T2 | (Expiry date) | No | | | | |
| Phone number | (604) 299-7567 | Accreditation status | N/A | | | | |
| Operator (name) | Little Mountain Residential Care and Housing Society | Contact for complaints | Site Leader / Manager | | | | |
| Opened | 2000 | Phone number of complaint contact | (604) 299-7567 ext 345 | | | | |
| Councils | Resident only | Current language(s) | 1.6 | | | | |
| Meetings held | Regular Schedule | spoken by staff | Info not available | | | | |
| Food services provided by: | Operator | Visitor parking (cost) | Yes (no fee) | | | | |
| Food prepared and cooked on site | Yes | Personal spending account (comfort fund) | Yes | | | | |

| Funding | |
|--|------|
| Funded nursing care hours per resident per day | 3.04 |
| Funded Allied Health hours per resident per day | 0.24 |
| Total 2015/16 funded direct care hours per resident per day | 3.28 |

Source: Health Authority

| Beds & Rooms | | | | | | |
|---|----------|----------------------|----------|--|--|--|
| Beds* | Quantity | Room Configuration** | Quantity | | | |
| Private beds (not publicly funded) | 0 | Private rooms | 67 | | | |
| Publicly funded beds (short- and long-term) | 73 | Semi-private rooms | 3 | | | |
| Total beds | 73 | Multi-person rooms | 0 | | | |

Adanac Park Lodge QUICK FACTS continued

| Licensing (as of Dec 7, 2016) | | | | | | | |
|-----------------------------------|-----------------|-----------------|----------------------|---|-----------------|-----------------|----------------------|
| Date of last licensing inspection | | 09 Aug 2016 | | Reason for licensing inspection | | Routine | |
| Complaints 2 | 015-16 | Qua | ntity | Complaints 2015- | | 6 Quantity | |
| Number of licensing complaints | | | 1 | Number substantiated licensing complaints | | 1 | |
| Incidents 2015-16 | Total Number | Per 100 beds | BC Avg / 100 beds | | Total Number | Per 100 beds | BC Avg / 100 beds |
| Disease outbreak or occurrence | 0 | 0.0 | 0.7 | Medication error with adverse event | 0 | 0.0 | 0.2 |
| Abuse/neglect | 0 | 0.0 | 1.0 | Missing or wandering person | 3 | 4.1 | 1.6 |
| Fall with injury/Adverse event | 14 | 19.2 | 11.9 | Other injury | 0 | 0.0 | 1.6 |
| Food or other poisoning | 0 | 0.0 | 0.1 | Aggression between persons in care | 10 | 13.7 | 1.5 |

Source: Health Authority

| Care Services & Quality (Oct 1, 2015-Sept 30, 2016) | Facility | BC Avg |
|---|----------|--------|
| % of residents receiving physical therapy | 0.7% | 13.2% |
| % of residents receiving recreation therapy | 69.2% | 27.9% |
| % of residents receiving occupational therapy | 0.0%* | 7.6% |
| % of residents diagnosed with depression | 26.1% | 23.9% |
| % of residents receiving depression medication | 66.1% | 47.8% |
| Taken antipsychotics without a diagnosis of psychosis | 52.1% | 26.9% |
| Daily physical restraints | 9.3% | 9.1% |

Source: Canadian Institute for Health Information; * Zero indicates service is either not provided, or facility is not reporting data.

| Facility Fees for Extra Services | | | | | | | |
|---------------------------------------|----------|-----------------------------------|----------------------------------|--|--|--|--|
| Service | Included | Service | Included | | | | |
| Personal cable monthly service | No | Personal internet monthly service | No | | | | |
| Personal telephone monthly service | No | Other fees | Specialized products as required | | | | |

Source: Facility

Link to web page

http://www.vch.ca/locations-and-services/find-health-services/residential-care/vancouver-residential-care/adanac-park-lodge/



See the residential care survey results for this facility – https://surveybcseniors.org/carehomeresults/arbutus-care-centre-vcha/

| Facility | Arbutus Care Centre | | | | | | |
|----------------------------------|----------------------------|--|--|--|--|--|--|
| Health authority | Vancouver Coastal | Regulation/ Legislation | Hospital Act | | | | |
| Street address | 4505 Valley Drive | Accredited (Expiry date) | Yes (Sep 2017) | | | | |
| City/postal code | Vancouver, BC V6L 2L1 | Accreditation | Carrena an dation | | | | |
| Phone number | (604) 261-4292 | status | Commendation | | | | |
| Operator (name) | Revera Long Term Care | Contact for complaints | Sharon Brown, Executive Director | | | | |
| Opened | 1986 | Phone number of complaint contact | (604) 261-4292 | | | | |
| Councils | Separate Resident & Family | Current language(s) | English, Cantonese, Mandarin, Tagalog, French, South Asian Ianguages, Farsi, Spanish | | | | |
| Meetings held | Regular Schedule | spoken by staff | | | | | |
| Food services provided by: | Outside Contractor | Visitor parking (cost) | Yes (no fee) | | | | |
| Food prepared and cooked on site | Yes | Personal spending account (comfort fund) | Yes | | | | |

| Funding | |
|--|------|
| Funded nursing care hours per resident per day | 2.45 |
| Funded Allied Health hours per resident per day | 0.23 |
| Total 2015/16 funded direct care hours per resident per day | 2.68 |

Source: Health Authority

| Beds & Rooms | | | | | | |
|---|----------|----------------------|----------|--|--|--|
| Beds* | Quantity | Room Configuration** | Quantity | | | |
| Private beds (not publicly funded) | 4 | Private rooms | 58 | | | |
| Publicly funded beds (short- and long-term) | 152 | Semi-private rooms | 49 | | | |
| Total beds | 156 | Multi-person rooms | 0 | | | |

Arbutus Care Centre QUICK FACTS continued

| Licensing (as of Dec 7, 2016) | | | | | | | |
|-----------------------------------|-----------------|-----------------|----------------------|---|-----------------|-----------------|----------------------|
| Date of last licensing inspection | | 29 Jun 2016 | | Reason for licensing inspection | | Routine | |
| Complaints 2 | 015-16 | 6 Quantity | | Complaints 2015-16 | | Qua | ntity |
| Number of licensing complaints | | 2 | 2 | Number substantiated licensing complaints | | 1 | |
| Incidents 2015-16 | Total Number | Per 100 beds | BC Avg / 100 beds | | Total Number | Per 100 beds | BC Avg / 100 beds |
| Disease outbreak or occurrence | 0 | 0.0 | 0.7 | Medication error with adverse event | 0 | 0.0 | 0.2 |
| Abuse/neglect | 0 | 0.0 | 1.0 | Missing or wandering person | 1 | 0.6 | 1.6 |
| Fall with injury/Adverse event | 25 | 16.0 | 11.9 | Other injury | 2 | 1.3 | 1.6 |
| Food or other poisoning | 0 | 0.0 | 0.1 | Aggression between persons in care | 2 | 1.3 | 1.5 |

Source: Health Authority

| Care Services & Quality (Oct 1, 2015-Sept 30, 2016) | Facility | BC Avg |
|---|----------|--------|
| % of residents receiving physical therapy | 0.0%* | 13.2% |
| % of residents receiving recreation therapy | 11.3% | 27.9% |
| % of residents receiving occupational therapy | 0.0%* | 7.6% |
| % of residents diagnosed with depression | 18.6% | 23.9% |
| % of residents receiving depression medication | 24.4% | 47.8% |
| Taken antipsychotics without a diagnosis of psychosis | 23.3% | 26.9% |
| Daily physical restraints | 0.0%* | 9.1% |

Source: Canadian Institute for Health Information; * Zero indicates service is either not provided, or facility is not reporting data.

| Facility Fees for Extra Services | | | | | | | | |
|------------------------------------|----------|-----------------------------------|------------------------|--|--|--|--|--|
| Service | Included | Service | Included | | | | | |
| Personal cable monthly service | No | Personal internet monthly service | Yes | | | | | |
| Personal telephone monthly service | No | Other fees | Clothing labelling fee | | | | | |

Source: Facility

Link to web page

http://www.vch.ca/locations-and-services/find-health-services/residential-care/vancouver-residential-care/arbutus-care-centre/

http://www.reveraliving.com/long-term-care/locations/arbutus



See the residential care survey results for this facility – https://surveybcseniors.org/carehomeresults/arrow-lakes-hospital-minto-iha/

| Facility | Arrow Lakes Hospital – Minto | | | | | | |
|----------------------------------|------------------------------|--|--------------------------|--|--|--|--|
| Health authority | Interior Health | Regulation/ Legislation | Hospital Act | | | | |
| Street address | 97 1st Street | Accredited | V (2015) | | | | |
| City/postal code | Nakusp, BC V0G 1R0 | (Expiry date) | Yes (2015) | | | | |
| Phone number | (250) 265-5233 | Accreditation status | Accredited | | | | |
| Operator (name) | Interior Health | Contact for complaints | Patient Care Coordinator | | | | |
| Opened | 1980 | Phone number of | (250) 265-4317 | | | | |
| Councils | Separate & Combined Resident | complaint contact | | | | | |
| | & Family Councils | Current language(s) spoken by staff | English, French | | | | |
| Meetings held | Regular Schedule | Spoken by stan | | | | | |
| Food services provided by: | Operator | Visitor parking (cost) | Yes (no fee) | | | | |
| Food prepared and cooked on site | Yes | Personal spending account (comfort fund) | Yes | | | | |

| Funding | |
|--|------|
| Funded nursing care hours per resident per day | 2.93 |
| Funded Allied Health hours per resident per day | 0.51 |
| Total 2015/16 funded direct care hours per resident per day | 3.44 |

Source: Health Authority

| Beds & Rooms | | | | | | |
|---|----------|----------------------|----------|--|--|--|
| Beds* | Quantity | Room Configuration** | Quantity | | | |
| Private beds (not publicly funded) | 0 | Private rooms | 15 | | | |
| Publicly funded beds (short- and long-term) | 16 | Semi-private rooms | 0 | | | |
| Total beds | 16 | Multi-person rooms | 0 | | | |

Arrow Lakes Hospital – Minto QUICK FACTS continued

| Licensing (as of Dec 7, 2016) | | | | | | | |
|-----------------------------------|-----------------|-----------------|----------------------|---|-----------------|-----------------|----------------------|
| Date of last licensing inspection | | 07 Oct 2015 | | Reason for licensing inspection | | Monitoring | |
| Complaints 2 | 015-16 | Quantity | | Complaints 2015-16 | | Qua | ntity |
| Number of licensing complaints | | (|) | Number substantiated licensing complaints | | 0 | |
| Incidents 2015-16 | Total Number | Per 100 beds | BC Avg / 100 beds | | Total Number | Per 100 beds | BC Avg / 100 beds |
| Disease outbreak or occurrence | 0 | 0.0 | 0.7 | Medication error with adverse event | 0 | 0.0 | 0.2 |
| Abuse/neglect | 0 | 0.0 | 1.0 | Missing or wandering person | 0 | 0.0 | 1.6 |
| Fall with injury/Adverse event | 5 | 31.3 | 11.9 | Other injury | 0 | 0.0 | 1.6 |
| Food or other poisoning | 0 | 0.0 | 0.1 | Aggression between persons in care | 0 | 0.0 | 1.5 |

Source: Health Authority

| Care Services & Quality (Oct 1, 2015-Sept 30, 2016) | Facility | BC Avg |
|---|----------|--------|
| % of residents receiving physical therapy | 43.5% | 13.2% |
| % of residents receiving recreation therapy | 0.0%* | 27.9% |
| % of residents receiving occupational therapy | 7.8% | 7.6% |
| % of residents diagnosed with depression | 6.3% | 23.9% |
| % of residents receiving depression medication | 48.7% | 47.8% |
| Taken antipsychotics without a diagnosis of psychosis | 22.7% | 26.9% |
| Daily physical restraints | 0.0%* | 9.1% |

Source: Canadian Institute for Health Information; * Zero indicates service is either not provided, or facility is not reporting data.

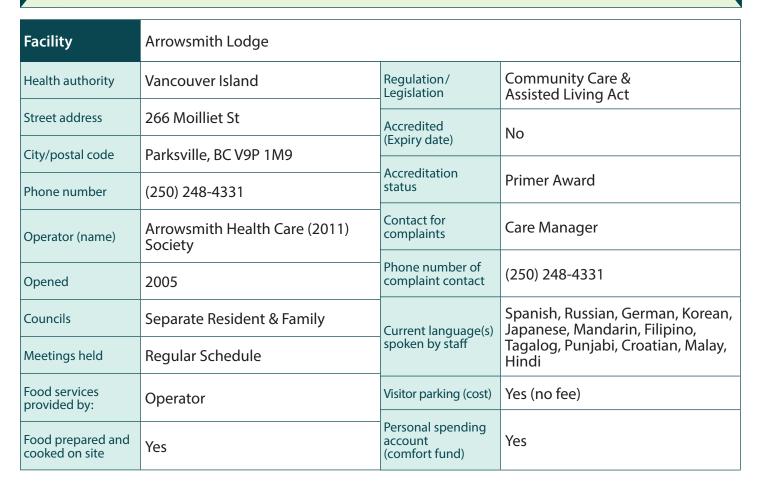
| Facility Fees for Extra Services | | | | | |
|---------------------------------------|----------|-----------------------------------|----------|--|--|
| Service | Included | Service | Included | | |
| Personal cable monthly service | Yes | Personal internet monthly service | Yes | | |
| Personal telephone monthly service | No | Other fees | | | |

Link to web page

 $https://www.interiorhealth.ca/FindUs/_layouts/FindUs/service.aspx?svcloc=Minto\%20House$



See the residential care survey results for this facility – https://surveybcseniors.org/carehomeresults/arrowsmith-lodge-island/



| Funding | |
|--|-----------------------|
| Funded nursing care hours per resident per day | Info not available |
| Funded Allied Health hours per resident per day | Info not available |
| Total 2015/16 funded direct care hours per resident per day | 3.11 |

Source: Health Authority

| Beds & Rooms | | | | | |
|---|----------|----------------------|----------|--|--|
| Beds* | Quantity | Room Configuration** | Quantity | | |
| Private beds (not publicly funded) | 0 | Private rooms | 75 | | |
| Publicly funded beds (short- and long-term) | 75 | Semi-private rooms | 0 | | |
| Total beds | 75 | Multi-person rooms | 0 | | |

Arrowsmith Lodge QUICK FACTS continued

| Licensing (as of Dec 7, 2016) | | | | | | | |
|-----------------------------------|-----------------|-----------------|----------------------|---|-----------------|-----------------|----------------------|
| Date of last licensing inspection | | 28 Apr 2016 | | Reason for licensing inspection | | Follow-up | |
| Complaints 2 | 015-16 | Qua | ntity | Complaints 2 | 015-16 | Qua | ntity |
| Number of licensing complaints | | 3 | 3 | Number substantiated licensing complaints | | 2 | |
| Incidents 2015-16 | Total Number | Per 100 beds | BC Avg / 100 beds | | Total Number | Per 100 beds | BC Avg / 100 beds |
| Disease outbreak or occurrence | 2 | 2.7 | 0.7 | Medication error with adverse event | 0 | 0.0 | 0.2 |
| Abuse/neglect | 0 | 0.0 | 1.0 | Missing or wandering person | 5 | 6.7 | 1.6 |
| Fall with injury/Adverse event | 9 | 12.0 | 11.9 | Other injury | 0 | 0.0 | 1.6 |
| Food or other poisoning | 0 | 0.0 | 0.1 | Aggression between persons in care | 3 | 4.0 | 1.5 |

Source: Health Authority

| Care Services & Quality (Oct 1, 2015-Sept 30, 2016) | Facility | BC Avg |
|---|----------|--------|
| % of residents receiving physical therapy | 2.8% | 13.2% |
| % of residents receiving recreation therapy | 0.0%* | 27.9% |
| % of residents receiving occupational therapy | 0.3% | 7.6% |
| % of residents diagnosed with depression | 31.0% | 23.9% |
| % of residents receiving depression medication | 57.9% | 47.8% |
| Taken antipsychotics without a diagnosis of psychosis | 10.6% | 26.9% |
| Daily physical restraints | 21.9% | 9.1% |

Source: Canadian Institute for Health Information; * Zero indicates service is either not provided, or facility is not reporting data.

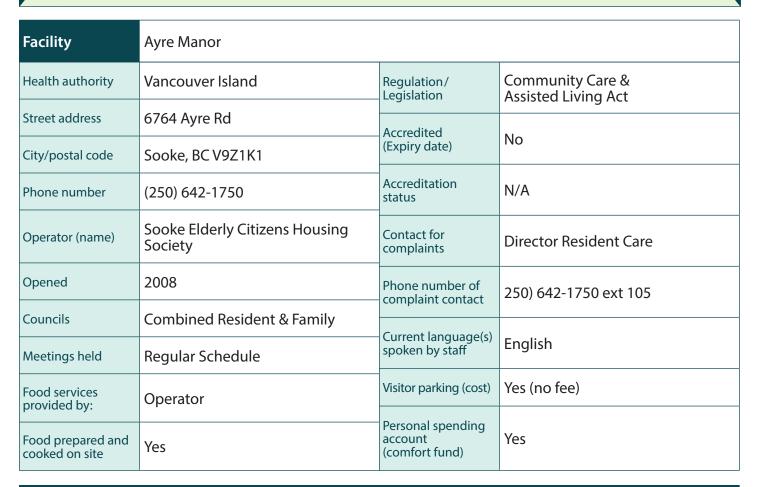
| Facility Fees for Extra Services | | | | | | |
|------------------------------------|----------|-----------------------------------|----------|--|--|--|
| Service | Included | Service | Included | | | |
| Personal cable monthly service | No | Personal internet monthly service | No | | | |
| Personal telephone monthly service | No | Other fees | | | | |

Link to web page

http://www.viha.ca/hcc/residential/locations/arrowsmith_lodge.htm http://arrowsmithlodge.ca/arrowsmith-overview/



See the residential care survey results for this facility – https://surveybcseniors.org/carehomeresults/ayre-manor-island/



| Funding | |
|--|-----------------------|
| Funded nursing care hours per resident per day | Info not available |
| Funded Allied Health hours per resident per day | Info not available |
| Total 2015/16 funded direct care hours per resident per day | 3.15 |

Source: Health Authority

| Beds & Rooms | | | | | | |
|---|----------|----------------------|----------|--|--|--|
| Beds* | Quantity | Room Configuration** | Quantity | | | |
| Private beds (not publicly funded) | 2 | Private rooms | 32 | | | |
| Publicly funded beds (short- and long-term) | 30 | Semi-private rooms | 0 | | | |
| Total beds | 32 | Multi-person rooms | 0 | | | |

Ayre Manor QUICK FACTS continued

| Licensing (as of Dec 7, 2016) | | | | | | | |
|-----------------------------------|-----------------|-----------------|----------------------|---|-----------------|-----------------|----------------------|
| Date of last licensing inspection | | 01 Dec 2016 | | Reason for licensing inspection | | Follow-up | |
| Complaints 2 | 015-16 | Qua | ntity | Complaints 2 | 015-16 | Qua | ntity |
| Number of licensing complaints | | 2 | 2 | Number substantiated licensing complaints | | 1 | |
| Incidents 2015-16 | Total Number | Per 100 beds | BC Avg / 100 beds | | Total Number | Per 100 beds | BC Avg / 100 beds |
| Disease outbreak or occurrence | 0 | 0.0 | 0.7 | Medication error with adverse event | 0 | 0.0 | 0.2 |
| Abuse/neglect | 0 | 0.0 | 1.0 | Missing or wandering person | 1 | 3.1 | 1.6 |
| Fall with injury/Adverse event | 4 | 12.5 | 11.9 | Other injury | 0 | 0.0 | 1.6 |
| Food or other poisoning | 0 | 0.0 | 0.1 | Aggression between persons in care | 0 | 0.0 | 1.5 |

Source: Health Authority

| Care Services & Quality (Oct 1, 2015-Sept 30, 2016) | Facility | BC Avg |
|---|----------|--------|
| % of residents receiving physical therapy | 0.0%* | 13.2% |
| % of residents receiving recreation therapy | 4.1% | 27.9% |
| % of residents receiving occupational therapy | 0.8% | 7.6% |
| % of residents diagnosed with depression | 44.5% | 23.9% |
| % of residents receiving depression medication | 66.7% | 47.8% |
| Taken antipsychotics without a diagnosis of psychosis | 19.9% | 26.9% |
| Daily physical restraints | 17.3% | 9.1% |

Source: Canadian Institute for Health Information; * Zero indicates service is either not provided, or facility is not reporting data.

| Facility Fees for Extra Services | | | | | | |
|------------------------------------|----------|-----------------------------------|----------|--|--|--|
| Service | Included | Service | Included | | | |
| Personal cable monthly service | No | Personal internet monthly service | No | | | |
| Personal telephone monthly service | No | Other fees | | | | |

Source: Facility

Link to web page

http://www.viha.ca/hcc/residential/locations/ayre_manor.htm

http://ayremanor.ca/



See the residential care survey results for this facility – https://surveybcseniors.org/carehomeresults/baillie-house-fha/

| Facility | Baillie House | | | | | |
|----------------------------------|----------------------------|--|-------------------------------|--|--|--|
| Health authority | Fraser Health | Regulation/ Legislation | Hospital Act | | | |
| Street address | 11666 Laity St | Accredited | Vos (Oct 2019) | | | |
| City/postal code | Maple Ridge, BC V2X 7G5 | (Expiry date) | Yes (Oct 2018) | | | |
| Phone number | (604) 476-7888 | Accreditation status | Info not available | | | |
| Operator (name) | Fraser Health | Contact for complaints | Manager Resident Care | | | |
| Opened | 2006 | Phone number of | 1st/2nd floor: (604) 466-7933 | | | |
| Councils | Separate Resident & Family | complaint contact | 3rd floor: (604) 466-7935 | | | |
| Meetings held | Regular Schedule | Current language(s) spoken by staff | English | | | |
| Food services provided by: | Operator | Visitor parking (cost) | Yes (no fee) | | | |
| Food prepared and cooked on site | No | Personal spending account (comfort fund) | Yes | | | |

| Funding | |
|--|------|
| Funded nursing care hours per resident per day | 3.05 |
| Funded Allied Health hours per resident per day | 0.37 |
| Total 2015/16 funded direct care hours per resident per day | 3.42 |

Source: Health Authority

| Beds & Rooms | | | | | |
|---|----------|----------------------|----------|--|--|
| Beds* | Quantity | Room Configuration** | Quantity | | |
| Private beds (not publicly funded) | 0 | Private rooms | 116 | | |
| Publicly funded beds (short- and long-term) | 148 | Semi-private rooms | 16 | | |
| Total beds | 148 | Multi-person rooms | 0 | | |

Baillie House QUICK FACTS continued

| Licensing (as of Dec 7, 2016) | | | | | | | |
|-----------------------------------|-----------------|-----------------------------|----------------------|---|-----------------|-----------------|----------------------|
| Date of last licensing inspection | | 23 Jun 2016 | | Reason for licensing inspection | | Follow-up | |
| Complaints 2 | 015-16 | Quantity Complaints 2015-16 | | 015-16 | Qua | ntity | |
| Number of licensing complaints | | | 1 | Number substantiated licensing complaints | | 1 | |
| Incidents 2015-16 | Total Number | Per 100 beds | BC Avg / 100 beds | | Total Number | Per 100 beds | BC Avg / 100 beds |
| Disease outbreak or occurrence | 2 | 1.4 | 0.7 | Medication error with adverse event | 0 | 0.0 | 0.2 |
| Abuse/neglect | 1 | 0.7 | 1.0 | Missing or wandering person | 0 | 0.0 | 1.6 |
| Fall with injury/Adverse event | 11 | 7.4 | 11.9 | Other injury | 3 | 2.0 | 1.6 |
| Food or other poisoning | 0 | 0.0 | 0.1 | Aggression between persons in care | 0 | 0.0 | 1.5 |

Source: Health Authority

| Care Services & Quality (Oct 1, 2015-Sept 30, 2016) | Facility | BC Avg |
|---|----------|--------|
| % of residents receiving physical therapy | 19.2% | 13.2% |
| % of residents receiving recreation therapy | 59.5% | 27.9% |
| % of residents receiving occupational therapy | 8.7% | 7.6% |
| % of residents diagnosed with depression | 17.1% | 23.9% |
| % of residents receiving depression medication | 50.9% | 47.8% |
| Taken antipsychotics without a diagnosis of psychosis | 22.0% | 26.9% |
| Daily physical restraints | 5.9% | 9.1% |

Source: Canadian Institute for Health Information

| Facility Fees for Extra Services | | | | | |
|------------------------------------|----------|-----------------------------------|----------|--|--|
| Service | Included | Service | Included | | |
| Personal cable monthly service | No | Personal internet monthly service | No | | |
| Personal telephone monthly service | No | Other fees | | | |

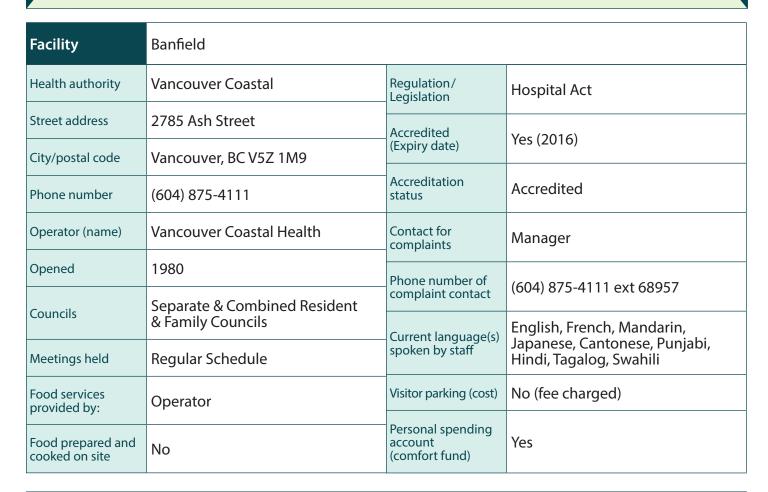
Source: Facility

Link to web page

http://www.fraserhealth.ca/find-us/residential-care-facilities/residential-care---maple-ridge/baillie-house



See the residential care survey results for this facility – https://surveybcseniors.org/carehomeresults/banfield-vcha/



| Funding | |
|--|------|
| Funded nursing care hours per resident per day | 2.79 |
| Funded Allied Health hours per resident per day | 0.27 |
| Total 2015/16 funded direct care hours per resident per day | 3.06 |

Source: Health Authority

| Beds & Rooms | | | | | |
|---|----------|----------------------|----------|--|--|
| Beds* | Quantity | Room Configuration** | Quantity | | |
| Private beds (not publicly funded) | 0 | Private rooms | 17 | | |
| Publicly funded beds (short- and long-term) | 156 | Semi-private rooms | 13 | | |
| Total beds | 156 | Multi-person rooms | 36 | | |

Banfield QUICK FACTS continued

| Licensing (as of Dec 7, 2016) | | | | | | | |
|-----------------------------------|-----------------|-----------------|-------------------------|---|-----------------|-----------------------|----------------------|
| Date of last licensing inspection | | 07 Jur | า 2016 | Reason for licensing inspection | | 07 Jur | า 2016 |
| Complaints 2015-16 | | Qua | Quantity Complaints 201 | | 015-16 | Quantity | |
| Number of licensing complaints | | | not lable | Number substantiated licensing complaints | | Info not available | |
| Incidents 2015-16 | Total Number | Per 100 beds | BC Avg / 100 beds | | Total Number | Per 100 beds | BC Avg / 100 beds |
| Disease outbreak or occurrence | 0 | 0.0 | 0.7 | Medication error with adverse event | 0 | 0.0 | 0.2 |
| Abuse/neglect | 0 | 0.0 | 1.0 | Missing or wandering person | 0 | 0.0 | 1.6 |
| Fall with injury/Adverse event | 3 | 1.9 | 11.9 | Other injury | 1 | 0.6 | 1.6 |
| Food or other poisoning | 0 | 0.0 | 0.1 | Aggression between persons in care | 0 | 0.0 | 1.5 |

Source: Health Authority

| Care Services & Quality (Oct 1, 2015-Sept 30, 2016) | Facility | BC Avg |
|---|----------|--------|
| % of residents receiving physical therapy | 42.1% | 13.2% |
| % of residents receiving recreation therapy | 1.1% | 27.9% |
| % of residents receiving occupational therapy | 20.7% | 7.6% |
| % of residents diagnosed with depression | 24.4% | 23.9% |
| % of residents receiving depression medication | 35.0% | 47.8% |
| Taken antipsychotics without a diagnosis of psychosis | 16.6% | 26.9% |
| Daily physical restraints | 4.0% | 9.1% |

Source: Canadian Institute for Health Information

| Facility Fees for Extra Services | | | | | |
|------------------------------------|----------|-----------------------------------|----------|--|--|
| Service | Included | Service | Included | | |
| Personal cable monthly service | No | Personal internet monthly service | No | | |
| Personal telephone monthly service | No | Other fees | | | |

Source: Facility

Link to web page

http://www.vch.ca/locations-and-services/find-health-services/residential-care/vancouver-residential-care/banfield-pavilion/



See the residential care survey results for this facility – https://surveybcseniors.org/carehomeresults/bastion-place-iha/

| Facility | Bastion Place | | | | |
|----------------------------------|------------------------|--|---------------------------------|--|--|
| Health authority | Interior Health | Regulation/ Legislation | Hospital Act | | |
| Street address | 700 11 St. NE | Accredited | | | |
| City/postal code | Salmon Arm, BC V1E 4P9 | (Expiry date) | Yes (Oct 2019) | | |
| Phone number | (250) 833-3616 | Accreditation status | Accredited | | |
| Operator (name) | Interior Health | Contact for | Residential Care Coordinator / | | |
| Opened | 1991 | complaints | Manager | | |
| Councils | Separate Resident | Phone number of complaint contact | (250) 803-4539 / (250) 803-4538 | | |
| | & Family Councils | Current language(s) | Croatian, German, Russian, | | |
| Meetings held | Regular Schedule | spoken by staff | Ukrainian, Filipino, Tagalog | | |
| Food services provided by: | Operator | Visitor parking (cost) | Yes (no fee) | | |
| Food prepared and cooked on site | Yes | Personal spending account (comfort fund) | Yes | | |

| Funding | |
|--|------|
| Funded nursing care hours per resident per day | 2.78 |
| Funded Allied Health hours per resident per day | 0.34 |
| Total 2015/16 funded direct care hours per resident per day | 3.12 |

Source: Health Authority

| Beds & Rooms | | | | | |
|---|----------|----------------------|----------|--|--|
| Beds* | Quantity | Room Configuration** | Quantity | | |
| Private beds (not publicly funded) | 0 | Private rooms | 60 | | |
| Publicly funded beds (short- and long-term) | 80 | Semi-private rooms | 2 | | |
| Total beds | 80 | Multi-person rooms | 6 | | |

Bastion Place QUICK FACTS continued

| Licensing (as of Dec 7, 2016) | | | | | | | |
|-----------------------------------|-----------------|-----------------|----------------------|---|-----------------|-----------------|----------------------|
| Date of last licensing inspection | | 07 De | c 2015 | Reason for licensing inspection | | Monit | toring |
| Complaints 2 | 015-16 | Qua | ntity | Complaints 2 | 015-16 | Qua | ntity |
| Number of licensing complaints | | (|) | Number substantiated licensing complaints | | 0 | |
| Incidents 2015-16 | Total Number | Per 100 beds | BC Avg / 100 beds | | Total Number | Per 100 beds | BC Avg / 100 beds |
| Disease outbreak or occurrence | 1 | 1.3 | 0.7 | Medication error with adverse event | 0 | 0.0 | 0.2 |
| Abuse/neglect | 1 | 1.3 | 1.0 | Missing or wandering person | 3 | 3.8 | 1.6 |
| Fall with injury/Adverse event | 0 | 0.0 | 11.9 | Other injury | 1 | 1.3 | 1.6 |
| Food or other poisoning | 0 | 0.0 | 0.1 | Aggression between persons in care | 0 | 0.0 | 1.5 |

Source: Health Authority

| Care Services & Quality (Oct 1, 2015-Sept 30, 2016) | Facility | BC Avg |
|---|----------|--------|
| % of residents receiving physical therapy | 10.6% | 13.2% |
| % of residents receiving recreation therapy | 1.1% | 27.9% |
| % of residents receiving occupational therapy | 8.1% | 7.6% |
| % of residents diagnosed with depression | 34.9% | 23.9% |
| % of residents receiving depression medication | 50.6% | 47.8% |
| Taken antipsychotics without a diagnosis of psychosis | 24.3% | 26.9% |
| Daily physical restraints | 12.7% | 9.1% |

Source: Canadian Institute for Health Information

| Facility Fees for Extra Services | | | | | |
|---------------------------------------|----------|-----------------------------------|---------------------------------------|--|--|
| Service | Included | Service | Included | | |
| Personal cable monthly service | No | Personal internet monthly service | No | | |
| Personal telephone monthly service | No | Other fees | Medical Alert, and clothing labelling | | |

Source: Facility

Link to web page

https://www.interiorhealth.ca/FindUs/_layouts/FindUs/service.aspx?svcloc=Bastion%20Place



See the residential care survey results for this facility – https://surveybcseniors.org/carehomeresults/beacon-hill-villa-island/



| Funding | |
|--|-----------------------|
| Funded nursing care hours per resident per day | Info not available |
| Funded Allied Health hours per resident per day | Info not available |
| Total 2015/16 funded direct care hours per resident per day | 3.11 |

Source: Health Authority

| Beds & Rooms | | | | | |
|---|----------|----------------------|----------|--|--|
| Beds* | Quantity | Room Configuration** | Quantity | | |
| Private beds (not publicly funded) | 0 | Private rooms | 66 | | |
| Publicly funded beds (short- and long-term) | 80 | Semi-private rooms | 7 | | |
| Total beds | 80 | Multi-person rooms | 0 | | |

Beacon Hill Villa QUICK FACTS continued

| Licensing (as of Dec 7, 2016) | | | | | | | |
|-----------------------------------|---|-----------------|----------------------|---|-----------------|-----------------|----------------------|
| Date of last licensing inspection | | 22 Sep 2016 | | Reason for licensing inspection | | Com | olaint |
| Complaints 2 | plaints 2015-16 Quantity Complaints 2015- | | 015-16 | Quantity | | | |
| Number of licensing complaints | | (| 5 | Number substantiated licensing complaints | | 3 | 3 |
| Incidents 2015-16 | Total Number | Per 100 beds | BC Avg / 100 beds | | Total Number | Per 100 beds | BC Avg / 100 beds |
| Disease outbreak or occurrence | 0 | 0.0 | 0.7 | Medication error with adverse event | 0 | 0.0 | 0.2 |
| Abuse/neglect | 0 | 0.0 | 1.0 | Missing or wandering person | 1 | 1.3 | 1.6 |
| Fall with injury/Adverse event | 21 | 26.3 | 11.9 | Other injury | 0 | 0.0 | 1.6 |
| Food or other poisoning | 0 | 0.0 | 0.1 | Aggression between persons in care | 6 | 7.5 | 1.5 |

Source: Health Authority

| Care Services & Quality (Oct 1, 2015-Sept 30, 2016) | Facility | BC Avg |
|---|----------|--------|
| % of residents receiving physical therapy | 2.2% | 13.2% |
| % of residents receiving recreation therapy | 31.7% | 27.9% |
| % of residents receiving occupational therapy | 2.2% | 7.6% |
| % of residents diagnosed with depression | 26.2% | 23.9% |
| % of residents receiving depression medication | 45.7% | 47.8% |
| Taken antipsychotics without a diagnosis of psychosis | 29.6% | 26.9% |
| Daily physical restraints | 15.2% | 9.1% |

Source: Canadian Institute for Health Information

| Facility Fees for Extra Services | | | | |
|---------------------------------------|----------|-----------------------------------|------------------------------------|--|
| Service | Included | Service | Included | |
| Personal cable monthly service | No | Personal internet monthly service | No | |
| Personal telephone monthly service | No | Other fees | ID bracelet, clothing labelling | |

Source: Facility

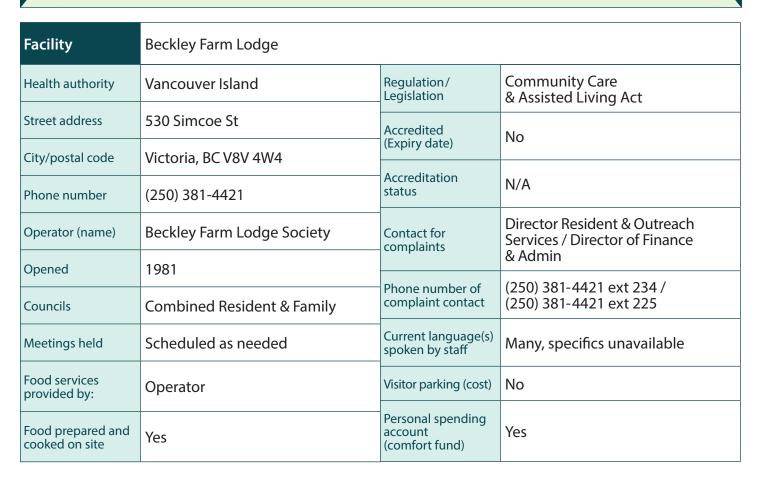
Link to web page

http://www.viha.ca/hcc/residential/locations/beacon_hill_villa.htm

http://www.retirementconcepts.com/locations/beacon-hill-villa/



See the residential care survey results for this facility – https://surveybcseniors.org/carehomeresults/beckley-farm-lodge-island/



| Funding | |
|--|-----------------------|
| Funded nursing care hours per resident per day | Info not available |
| Funded Allied Health hours per resident per day | Info not available |
| Total 2015/16 funded direct care hours per resident per day | 3.12 |

Source: Health Authority

| Beds & Rooms | | | | |
|---|----------|----------------------|----------|--|
| Beds* | Quantity | Room Configuration** | Quantity | |
| Private beds (not publicly funded) | 0 | Private rooms | 65 | |
| Publicly funded beds (short- and long-term) | 65 | Semi-private rooms | 0 | |
| Total beds | 65 | Multi-person rooms | 0 | |

Beckley Farm Lodge QUICK FACTS continued

| Licensing (as of Dec 7, 2016) | | | | | | | |
|-----------------------------------|-----------------|-----------------|----------------------|---|-----------------|-----------------|----------------------|
| Date of last licensing inspection | | 11 Aug 2016 | | Reason for licensing inspection | | Follo | w-up |
| Complaints 2 | 015-16 | Qua | ntity | Complaints 2 | 015-16 | Qua | ntity |
| Number of licensing complaints | | 2 | 2 | Number substantiated licensing complaints | | (|) |
| Incidents 2015-16 | Total Number | Per 100 beds | BC Avg / 100 beds | | Total Number | Per 100 beds | BC Avg / 100 beds |
| Disease outbreak or occurrence | 0 | 0.0 | 0.7 | Medication error with adverse event | 0 | 0.0 | 0.2 |
| Abuse/neglect | 0 | 0.0 | 1.0 | Missing or wandering person | 2 | 3.1 | 1.6 |
| Fall with injury/Adverse event | 14 | 21.5 | 11.9 | Other injury | 0 | 0.0 | 1.6 |
| Food or other poisoning | 0 | 0.0 | 0.1 | Aggression between persons in care | 3 | 4.6 | 1.5 |

Source: Health Authority

| Care Services & Quality (Oct 1, 2015-Sept 30, 2016) | Facility | BC Avg |
|---|----------|--------|
| % of residents receiving physical therapy | 1.1% | 13.2% |
| % of residents receiving recreation therapy | 1.1% | 27.9% |
| % of residents receiving occupational therapy | 0.0%* | 7.6% |
| % of residents diagnosed with depression | 16.0% | 23.9% |
| % of residents receiving depression medication | 56.3% | 47.8% |
| Taken antipsychotics without a diagnosis of psychosis | 15.0% | 26.9% |
| Daily physical restraints | 33.1% | 9.1% |

Source: Canadian Institute for Health Information; * Zero indicates service is either not provided, or facility is not reporting data.

| Facility Fees for Extra Services | | | | |
|---------------------------------------|----------|-----------------------------------|--|--|
| Service | Included | Service | Included | |
| Personal cable monthly service | No | Personal internet monthly service | No | |
| Personal telephone monthly service | No | Other fees | Walker/wheelchair cleaning. Clothing labelling | |

Source: Facility

Link to web page

http://www.viha.ca/hcc/residential/locations/beckley_farm_lodge.htm

http://www.beckleyfarmlodge.com/

Bella Coola General Hospital QUICK FACTS as of January 2017

Resident survey feedback on this facility – (Facility-level results for facilities with fewer than 10 respondents are not accessible)



| Funding | |
|--|-----------------------|
| Funded nursing care hours per resident per day | Info not available |
| Funded Allied Health hours per resident per day | Info not available |
| Total 2015/16 funded direct care hours per resident per day | Info not available |

Source: Health Authority

| Beds & Rooms | | | | | |
|---|----------|----------------------|----------|--|--|
| Beds* | Quantity | Room Configuration** | Quantity | | |
| Private beds (not publicly funded) | 0 | Private rooms | 5 | | |
| Publicly funded beds (short- and long-term) | 5 | Semi-private rooms | 0 | | |
| Total beds | 5 | Multi-person rooms | 0 | | |

Bella Coola General Hospital QUICK FACTS continued

| Licensing (as of Dec 7, 2016) | | | | | | | | |
|-----------------------------------|-----------------|-----------------|----------------------|-------------------------------------|-----------------|-----------------|----------------------|--|
| Date of last licensing inspection | | 16 Jun 2016 | | Reason for licensing inspection | | Routine | | |
| Complaints 2015-16 | | Quantity | | Complaints 2015-16 | | Qua | ntity | |
| Number of licensing complaints | | Suppressed | | Number substantiated licensing com | plaints | Suppi | ressed | |
| Incidents 2015-16 | Total Number | Per 100 beds | BC Avg / 100 beds | | Total Number | Per 100 beds | BC Avg / 100 beds | |
| Disease outbreak or occurrence | Suppressed | | 0.7 | Medication error with adverse event | Suppr | essed | 0.2 | |
| Abuse/neglect | ct Suppr | | 1.0 | Missing or wandering person | Suppr | essed | 1.6 | |
| Fall with injury/Adverse event | Suppresse | | 11.9 | Other injury | Suppr | essed | 1.6 | |
| Food or other poisoning | Suppr | ressed | 0.1 | Aggression between persons in care | Suppr | essed | 1.5 | |

Source: Health Authority

| Care Services & Quality (Oct 1, 2015-Sept 30, 2016) | Facility | BC Avg |
|---|------------|--------|
| % of residents receiving physical therapy | Suppressed | 13.2% |
| % of residents receiving recreation therapy | Suppressed | 27.9% |
| % of residents receiving occupational therapy | Suppressed | 7.6% |
| % of residents diagnosed with depression | Suppressed | 23.9% |
| % of residents receiving depression medication | Suppressed | 47.8% |
| Taken antipsychotics without a diagnosis of psychosis | Suppressed | 26.9% |
| Daily physical restraints | Suppressed | 9.1% |

Source: Canadian Institute for Health Information

| Facility Fees for Extra Services | | | | | | |
|---------------------------------------|----------|-----------------------------------|----------|--|--|--|
| Service | Included | Service | Included | | | |
| Personal cable monthly service | No | Personal internet monthly service | No | | | |
| Personal telephone monthly service | Yes | Other fees | | | | |

Source: Facility

Link to web page

http://www.vch.ca/locations- and -services/find-health-services/residential-care/central-coast-residential-care/bella-coola-general-hospital/



See the residential care survey results for this facility – https://surveybcseniors.org/carehomeresults/belvedere-care-centre-fha/

| Facility | Belvedere Care Centre | | | | | |
|----------------------------------|----------------------------|--|--|--|--|--|
| Health authority | Fraser Health | Regulation/ Legislation | Hospital Act | | | |
| Street address | 739 Alderson Avenue | Accredited | Yes (Apr 2017) | | | |
| City/postal code | Coquitlam, BC V3K 7B3 | (Expiry date) | 165 (101 2017) | | | |
| Phone number | (604) 939-5991 | Accreditation status | Exemplary | | | |
| Operator (name) | Belvedere Care Centre Inc. | Contact for complaints | Operations Manager / Resident Services Manager | | | |
| Opened | 2006 | Phone number of complaint contact | (604) 939-5991 | | | |
| Councils | Separate Resident & Family | | English, French, Hindi, Tagalog, German, Romanian, Cantonese, Mandarin | | | |
| Meetings held | Regular Schedule | Current language(s) spoken by staff | | | | |
| Food services provided by: | Outside Contractor | Visitor parking (cost) | Yes (no fee) | | | |
| Food prepared and cooked on site | Yes | Personal spending account (comfort fund) | No | | | |

| Funding | |
|--|------|
| Funded nursing care hours per resident per day | 2.49 |
| Funded Allied Health hours per resident per day | 0.29 |
| Total 2015/16 funded direct care hours per resident per day | 2.78 |

Source: Health Authority

| Beds & Rooms | | | | | | |
|---|----------|----------------------|----------|--|--|--|
| Beds* | Quantity | Room Configuration** | Quantity | | | |
| Private beds (not publicly funded) | 92 | Private rooms | 146 | | | |
| Publicly funded beds (short- and long-term) | 56 | Semi-private rooms | 2 | | | |
| Total beds | 148 | Multi-person rooms | 0 | | | |

Belvedere Care Centre QUICK FACTS continued

| Licensing (as of Dec 7, 2016) | | | | | | | | |
|-----------------------------------|-----------------|-----------------|----------------------|-------------------------------------|-----------------|-----------------|----------------------|--|
| Date of last licensing inspection | | 02 Aug 2016 | | Reason for licensing inspection | | Follow-up | | |
| Complaints 2015-16 | | Quantity | | Complaints 2015-16 | | Qua | ntity | |
| Number of licensing complaints | | 1 | | Number substantiated licensing com | plaints | (|) | |
| Incidents 2015-16 | Total Number | Per 100 beds | BC Avg / 100 beds | | Total Number | Per 100 beds | BC Avg / 100 beds | |
| Disease outbreak or occurrence | 1 | 0.7 | 0.7 | Medication error with adverse event | 0 | 0.0 | 0.2 | |
| Abuse/neglect 0 | | 0.0 | 1.0 | Missing or wandering person | 1 | 0.7 | 1.6 | |
| Fall with injury/Adverse event | 4 | 2.7 | 11.9 | Other injury | 0 | 0.0 | 1.6 | |
| Food or other poisoning | 0 | 0.0 | 0.1 | Aggression between persons in care | 0 | 0.0 | 1.5 | |

Source: Health Authority

| Care Services & Quality (Oct 1, 2015-Sept 30, 2016) | Facility | BC Avg |
|---|----------|--------|
| % of residents receiving physical therapy | 7.7% | 13.2% |
| % of residents receiving recreation therapy | 54.9% | 27.9% |
| % of residents receiving occupational therapy | 0.0%* | 7.6% |
| % of residents diagnosed with depression | 29.3% | 23.9% |
| % of residents receiving depression medication | 34.4% | 47.8% |
| Taken antipsychotics without a diagnosis of psychosis | 9.9% | 26.9% |
| Daily physical restraints | 9.5% | 9.1% |

Source: Canadian Institute for Health Information; * Zero indicates service is either not provided, or facility is not reporting data.

| Facility Fees for Extra Services | | | | | | |
|------------------------------------|----------|-----------------------------------|------------------------|--|--|--|
| Service | Included | Service | Included | | | |
| Personal cable monthly service | No | Personal internet monthly service | No | | | |
| Personal telephone monthly service | No | Other fees | Clothing labelling fee | | | |

Source: Facility

Link to web page

http://www.fraserhealth.ca/find-us/residential-care-facilities/residential-care---tri-cities/belvedere-care-centre http://www.belvederecare.com/



See the residential care survey results for this facility – https://surveybcseniors.org/carehomeresults/bevan-lodge-residential-fha/

| Facility | Bevan Lodge Residential | | | | | |
|----------------------------------|---------------------------------------|--|--|--|--|--|
| Health authority | Fraser Health | Regulation/ Legislation | Community Care & Assisted Living Act | | | |
| Street address | 33386 Bevan Ave. | Accredited | | | | |
| City/postal code | Abbotsford, BC V2S 5G6 | (Expiry date) | No | | | |
| Phone number | (604) 850-5416 | Accreditation status | N/A | | | |
| Operator (name) | Trillium Care Services Inc. | Contact for | Executive Director | | | |
| Opened | Info not available | complaints | | | | |
| Councils | Combined Resident & Family Council | Phone number of complaint contact | (604) 850-5416 ext 122 | | | |
| Meetings held | Regular Schedule | Current language(s) spoken by staff | English, Punjabi, French, Hindi, Cantonese, Tagalog | | | |
| Food services provided by: | Operator | Visitor parking (cost) | Yes (no fee) | | | |
| Food prepared and cooked on site | Yes | Personal spending account (comfort fund) | Yes | | | |

| Funding | |
|--|------|
| Funded nursing care hours per resident per day | 2.32 |
| Funded Allied Health hours per resident per day | 0.29 |
| Total 2015/16 funded direct care hours per resident per day | 2.61 |

Source: Health Authority

| Beds & Rooms | | | | | | |
|---|----------|----------------------|----------|--|--|--|
| Beds* | Quantity | Room Configuration** | Quantity | | | |
| Private beds (not publicly funded) | 71 | Private rooms | 105 | | | |
| Publicly funded beds (short- and long-term) | 44 | Semi-private rooms | 5 | | | |
| Total beds | 115 | Multi-person rooms | 0 | | | |

Bevan Lodge Residential QUICK FACTS continued

| Licensing (as of Dec 7, 2016) | | | | | | | | |
|-----------------------------------|-------------------|-----------------|----------------------|---|-----------------|-----------------|----------------------|--|
| Date of last licensing inspection | | 10 Nov 2016 | | Reason for licensing inspection | | Follow-up | | |
| Complaints 2 | omplaints 2015-16 | | ntity | Complaints 2 | 2015-16 | | Quantity | |
| Number of licensing complaints | | 3 | | Number substantiated licensing complaints | | 2 | | |
| Incidents 2015-16 | Total Number | Per 100 beds | BC Avg / 100 beds | | Total Number | Per 100 beds | BC Avg / 100 beds | |
| Disease outbreak or occurrence | 1 | 0.9 | 0.7 | Medication error with adverse event | 1 | 0.9 | 0.2 | |
| Abuse/neglect | 0 | 0.0 | 1.0 | Missing or wandering person | 1 | 0.9 | 1.6 | |
| Fall with injury/Adverse event | 16 | 13.9 | 11.9 | Other injury | 5 | 4.3 | 1.6 | |
| Food or other poisoning | 0 | 0.0 | 0.1 | Aggression between persons in care | 0 | 0.0 | 1.5 | |

Source: Health Authority

| Care Services & Quality (Oct 1, 2015-Sept 30, 2016) | Facility | BC Avg |
|---|--------------|--------|
| % of residents receiving physical therapy | Not reported | 13.2% |
| % of residents receiving recreation therapy | Not reported | 27.9% |
| % of residents receiving occupational therapy | Not reported | 7.6% |
| % of residents diagnosed with depression | Not reported | 23.9% |
| % of residents receiving depression medication | Not reported | 47.8% |
| Taken antipsychotics without a diagnosis of psychosis | Not reported | 26.9% |
| Daily physical restraints | Not reported | 9.1% |

Source: Canadian Institute for Health Information

| Facility Fees for Extra Services | | | | | | | | | |
|------------------------------------|----------|-----------------------------------|----------|--|--|--|--|--|--|
| Service | Included | Service | Included | | | | | | |
| Personal cable monthly service | No | Personal internet monthly service | No | | | | | | |
| Personal telephone monthly service | No | Other fees | | | | | | | |

Source: Facility

Link to web page

http://www.fraserhealth.ca/find-us/residential-care-facilities/residential-care---abbotsford-and-mission/bevan-lodge



Resident survey feedback on this facility – (Facility-level results for facilities with fewer than 10 respondents are not accessible)



| Funding | |
|--|-----------------------|
| Funded nursing care hours per resident per day | Info not available |
| Funded Allied Health hours per resident per day | Info not available |
| Total 2015/16 funded direct care hours per resident per day | Info not available |

Source: Health Authority

| Beds & Rooms | | | | | | | |
|---|----------|----------------------|----------|--|--|--|--|
| Beds* | Quantity | Room Configuration** | Quantity | | | | |
| Private beds (not publicly funded) | 12 | Private rooms | 18 | | | | |
| Publicly funded beds (short- and long-term) | 7 | Semi-private rooms | 1 | | | | |
| Total beds | 19 | Multi-person rooms | 0 | | | | |

Birchview Residence QUICK FACTS continued

| Licensing (as of Dec 7, 2016) | | | | | | | | |
|-----------------------------------|-----------------------|-----------------|----------------------|-------------------------------------|-----------------------|-----------------|----------------------|--|
| Date of last licensing inspection | | 07 Oct 2016 | | Reason for licensing inspection | | Routine | | |
| Complaints 2 | 015-16 | Qua | ntity | Complaints 2 | 015-16 | Qua | Quantity | |
| Number of licensing complaints | | | not lable | Number substantiated licensing comp | plaints | | not able | |
| Incidents 2015-16 | Total Number | Per 100 beds | BC Avg / 100 beds | | Total Number | Per 100 beds | BC Avg / 100 beds | |
| Disease outbreak or occurrence | Info not available | | 0.7 | Medication error with adverse event | Info not available | | 0.2 | |
| Abuse/neglect | Info not available | | 1.0 | Missing or wandering person | Info not available | | 1.6 | |
| Fall with injury/Adverse event | Info not available | | 11.9 | Other injury | Info not available | | 1.6 | |
| Food or other poisoning | Info not available | | 0.1 | Aggression between persons in care | Info not available | | 1.5 | |

Source: Health Authority

| Care Services & Quality (Oct 1, 2015-Sept 30, 2016) | Facility | BC Avg |
|---|--------------|--------|
| % of residents receiving physical therapy | Not reported | 13.2% |
| % of residents receiving recreation therapy | Not reported | 27.9% |
| % of residents receiving occupational therapy | Not reported | 7.6% |
| % of residents diagnosed with depression | Not reported | 23.9% |
| % of residents receiving depression medication | Not reported | 47.8% |
| Taken antipsychotics without a diagnosis of psychosis | Not reported | 26.9% |
| Daily physical restraints | Not reported | 9.1% |

Source: Canadian Institute for Health Information

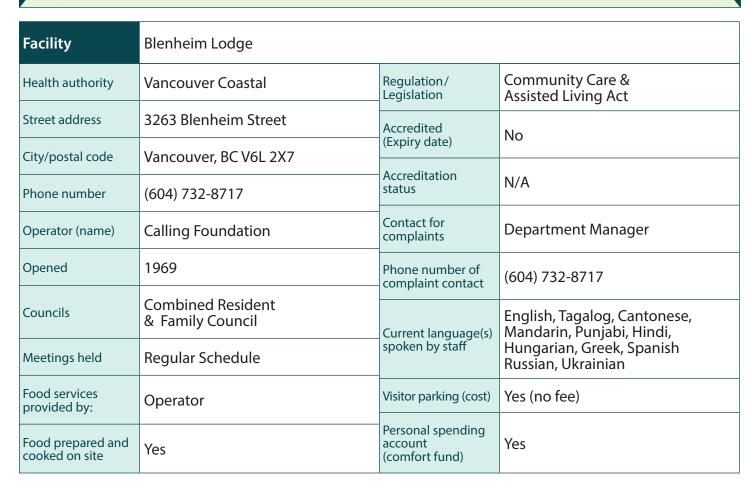
| Facility Fees for Extra Services | | | | | | | | |
|------------------------------------|----------|-----------------------------------|----------|--|--|--|--|--|
| Service | Included | Service | Included | | | | | |
| Personal cable monthly service | No | Personal internet monthly service | Yes | | | | | |
| Personal telephone monthly service | No | Other fees | | | | | | |

Source: Facility

| ١ | Link to web page |
|---|------------------|
| | |
| | |



See the residential care survey results for this facility – https://surveybcseniors.org/carehomeresults/blenheim-lodge-vcha/



| Funding | |
|--|------|
| Funded nursing care hours per resident per day | 2.34 |
| Funded Allied Health hours per resident per day | 0.18 |
| Total 2015/16 funded direct care hours per resident per day | 2.52 |

Source: Health Authority

| Beds & Rooms | | | | | | | | |
|---|----------|----------------------|----------|--|--|--|--|--|
| Beds* | Quantity | Room Configuration** | Quantity | | | | | |
| Private beds (not publicly funded) | 2 | Private rooms | 62 | | | | | |
| Publicly funded beds (short- and long-term) | 94 | Semi-private rooms | 17 | | | | | |
| Total beds | 96 | Multi-person rooms | 0 | | | | | |

Blenheim Lodge QUICK FACTS continued

| Licensing (as of Dec 7, 2016) | | | | | | | | |
|-----------------------------------|-------------------|-----------------------|----------------------|---|-----------------|-----------------------|----------------------|--|
| Date of last licensing inspection | | 09 Jun 2016 | | Reason for licensing inspection | | Routine | | |
| Complaints 2 | omplaints 2015-16 | | ntity | Complaints 2 | 015-16 | Quantity | | |
| Number of licensing complaints | | Info not available | | Number substantiated licensing complaints | | Info not available | | |
| Incidents 2015-16 | Total Number | Per 100 beds | BC Avg / 100 beds | | Total Number | Per 100 beds | BC Avg / 100 beds | |
| Disease outbreak or occurrence | 1 | 1.0 | 0.7 | Medication error with adverse event | 0 | 0.0 | 0.2 | |
| Abuse/neglect | 0 | 0.0 | 1.0 | Missing or wandering person | 6 | 6.3 | 1.6 | |
| Fall with injury/Adverse event | 29 | 30.2 | 11.9 | Other injury | 0 | 0.0 | 1.6 | |
| Food or other poisoning | 0 | 0.0 | 0.1 | Aggression between persons in care | 0 | 0.0 | 1.5 | |

Source: Health Authority

| Care Services & Quality (Oct 1, 2015-Sept 30, 2016) | Facility | BC Avg |
|---|----------|--------|
| % of residents receiving physical therapy | 0.0%* | 13.2% |
| % of residents receiving recreation therapy | 88.0% | 27.9% |
| % of residents receiving occupational therapy | 0.3% | 7.6% |
| % of residents diagnosed with depression | 21.1% | 23.9% |
| % of residents receiving depression medication | 41.0% | 47.8% |
| Taken antipsychotics without a diagnosis of psychosis | 18.7% | 26.9% |
| Daily physical restraints | 2.5% | 9.1% |

Source: Canadian Institute for Health Information; * Zero indicates service is either not provided, or facility is not reporting data.

| Facility Fees for Extra Services | | | | | | | |
|------------------------------------|----------|-----------------------------------|----------|--|--|--|--|
| Service | Included | Service | Included | | | | |
| Personal cable monthly service | No | Personal internet monthly service | No | | | | |
| Personal telephone monthly service | No | Other fees | | | | | |

Source: Facility

Link to web page

http://www.vch.ca/locations-and-services/find-health-services/residential-care/vancouver-residential-care/blenheim-lodge/



See the residential care survey results for this facility – https://surveybcseniors.org/carehomeresults/braddan-private-hospital-vcha/

| Facility | Braddan Private Hospital | | | | | | |
|----------------------------------|-------------------------------|--|--|--|--|--|--|
| Health authority | Vancouver Coastal | Regulation/ Legislation | Hospital Act | | | | |
| Street address | 2450 West 2nd Ave | Accredited | No | | | | |
| City/postal code | Vancouver, BC V6K 1J6 | (Expiry date) | | | | | |
| Phone number | (604) 731-2127 | Accreditation status | N/A | | | | |
| Operator (name) | Braddan Private Hospital Ltd. | Contact for complaints | Care Coordinator / Administrator | | | | |
| Opened | 1979 | Phone number of complaint contact | (604) 731-2121 ext 3 | | | | |
| Councils | Separate Resident & Family | | English, Spanish, Tagalog, | | | | |
| Meetings held | Regular Schedule | Current language(s) spoken by staff | Mandarin, Cantonese, Vietnamese, French, Greek, Polish | | | | |
| Food services provided by: | Operator | Visitor parking (cost) | Yes (no fee) | | | | |
| Food prepared and cooked on site | Yes | Personal spending account (comfort fund) | Yes | | | | |

| Funding | |
|--|------|
| Funded nursing care hours per resident per day | 2.63 |
| Funded Allied Health hours per resident per day | 0.13 |
| Total 2015/16 funded direct care hours per resident per day | 2.76 |

Source: Health Authority

| Beds & Rooms | | | | | | |
|---|----------|----------------------|----------|--|--|--|
| Beds* | Quantity | Room Configuration** | Quantity | | | |
| Private beds (not publicly funded) | 2 | Private rooms | 22 | | | |
| Publicly funded beds (short- and long-term) | 60 | Semi-private rooms | 20 | | | |
| Total beds | 62 | Multi-person rooms | 0 | | | |

Braddan Private Hospital QUICK FACTS continued

| Licensing (as of Dec 7, 2016) | | | | | | | |
|-----------------------------------|-----------------|-----------------|----------------------|---|-----------------|-----------------|----------------------|
| Date of last licensing inspection | | 05 Feb 2016 | | Reason for licensing inspection | | Routine | |
| Complaints 2 | 015-16 | 16 Quantity | | Complaints 2 | 015-16 | Quantity | |
| Number of licensing complaints | | | 1 | Number substantiated licensing complaints | | 0 | |
| Incidents 2015-16 | Total Number | Per 100 beds | BC Avg / 100 beds | | Total Number | Per 100 beds | BC Avg / 100 beds |
| Disease outbreak or occurrence | 0 | 0.0 | 0.7 | Medication error with adverse event | 0 | 0.0 | 0.2 |
| Abuse/neglect | 0 | 0.0 | 1.0 | Missing or wandering person | 0 | 0.0 | 1.6 |
| Fall with injury/Adverse event | 3 | 4.8 | 11.9 | Other injury | 0 | 0.0 | 1.6 |
| Food or other poisoning | 0 | 0.0 | 0.1 | Aggression between persons in care | 0 | 0.0 | 1.5 |

Source: Health Authority

| Care Services & Quality (Oct 1, 2015-Sept 30, 2016) | Facility | BC Avg |
|---|----------|--------|
| % of residents receiving physical therapy | 0.4% | 13.2% |
| % of residents receiving recreation therapy | 94.4% | 27.9% |
| % of residents receiving occupational therapy | 0.0%* | 7.6% |
| % of residents diagnosed with depression | 11.3% | 23.9% |
| % of residents receiving depression medication | 33.1% | 47.8% |
| Taken antipsychotics without a diagnosis of psychosis | 10.0% | 26.9% |
| Daily physical restraints | 13.2% | 9.1% |

Source: Canadian Institute for Health Information; * Zero indicates service is either not provided, or facility is not reporting data.

| Facility Fees for Extra Services | | | | | | | |
|------------------------------------|----------|-----------------------------------|-------------------------|--|--|--|--|
| Service | Included | Service | Included | | | | |
| Personal cable monthly service | No | Personal internet monthly service | No | | | | |
| Personal telephone monthly service | No | Other fees | Hairdressing, foot care | | | | |

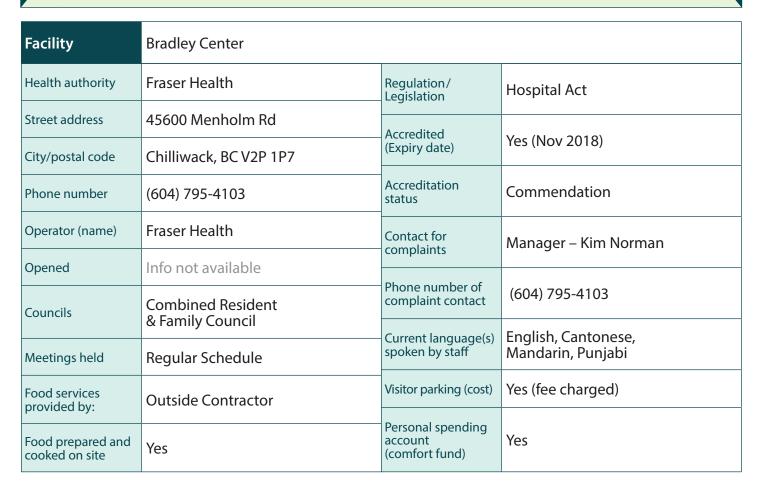
Source: Facility

Link to web page

http://www.vch.ca/locations-and-services/find-health-services/residential-care/vancouver-residential-care/braddan-private-hospital/



See the residential care survey results for this facility – https://surveybcseniors.org/carehomeresults/bradley-center-fha/



| Funding | |
|--|------|
| Funded nursing care hours per resident per day | 3.10 |
| Funded Allied Health hours per resident per day | 0.24 |
| Total 2015/16 funded direct care hours per resident per day | 3.33 |

Source: Health Authority

| Beds & Rooms | | | | | | |
|---|----------|----------------------|----------|--|--|--|
| Beds* | Quantity | Room Configuration** | Quantity | | | |
| Private beds (not publicly funded) | 0 | Private rooms | 6 | | | |
| Publicly funded beds (short- and long-term) | 90 | Semi-private rooms | 2 | | | |
| Total beds | 90 | Multi-person rooms | 20 | | | |

Bradley Center QUICK FACTS continued

| Licensing (as of Dec 7, 2016) | | | | | | | |
|-----------------------------------|-----------------|-----------------|---|-------------------------------------|-----------------|-----------------|----------------------|
| Date of last licensing inspection | | 03 No | v 2016 | Reason for licensing inspection | | Rou | tine |
| Complaints 2 | 015-16 | 5-16 Quantity | | Complaints 2 | 015-16 | Quantity | |
| Number of licensing complaints | | (| Number substantiated licensing complaints | | plaints | 0 | |
| Incidents 2015-16 | Total Number | Per 100 beds | BC Avg / 100 beds | | Total Number | Per 100 beds | BC Avg / 100 beds |
| Disease outbreak or occurrence | 1 | 1.1 | 0.7 | Medication error with adverse event | 0 | 0.0 | 0.2 |
| Abuse/neglect | 1 | 1.1 | 1.0 | Missing or wandering person | 0 | 0.0 | 1.6 |
| Fall with injury/Adverse event | 3 | 3.3 | 11.9 | Other injury | 0 | 0.0 | 1.6 |
| Food or other poisoning | 0 | 0.0 | 0.1 | Aggression between persons in care | 2 | 2.2 | 1.5 |

Source: Health Authority

| Care Services & Quality (Oct 1, 2015-Sept 30, 2016) | Facility | BC Avg |
|---|----------|--------|
| % of residents receiving physical therapy | 0.0%* | 13.2% |
| % of residents receiving recreation therapy | 15.2% | 27.9% |
| % of residents receiving occupational therapy | 0.3% | 7.6% |
| % of residents diagnosed with depression | 25.5% | 23.9% |
| % of residents receiving depression medication | 47.8% | 47.8% |
| Taken antipsychotics without a diagnosis of psychosis | 12.0% | 26.9% |
| Daily physical restraints | 2.8% | 9.1% |

Source: Canadian Institute for Health Information; * Zero indicates service is either not provided, or facility is not reporting data.

| Facility Fees for Extra Services | | | | | | |
|------------------------------------|----------|-----------------------------------|---|--|--|--|
| Service | Included | Service | Included | | | |
| Personal cable monthly service | No | Personal internet monthly service | Yes | | | |
| Personal telephone monthly service | No | Other fees | Special equipment, hairdresser, Foot care nurse, hip protectors | | | |

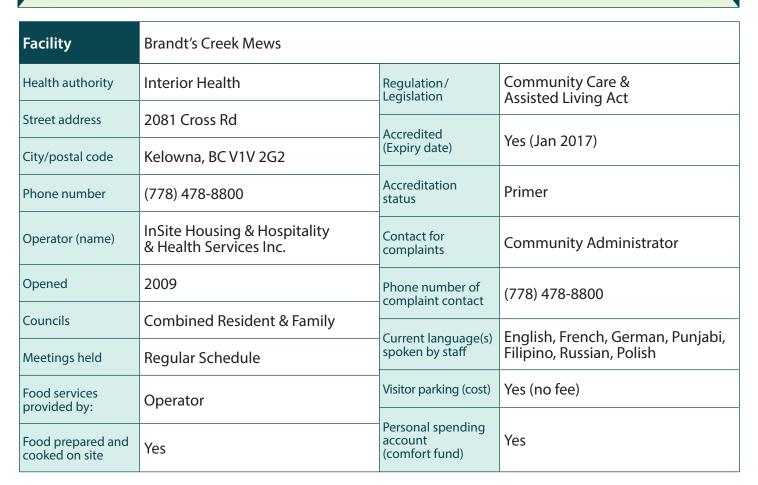
Source: Facility

Link to web page

http://www.fraserhealth.ca/find-us/residential-care-facilities/residential-care---chilliwack, -agassiz/bradley-centre



See the residential care survey results for this facility – https://surveybcseniors.org/carehomeresults/brandts-creek-mews-iha/



| Funding | | | | |
|--|------|--|--|--|
| Funded nursing care hours per resident per day | 2.80 | | | |
| Funded Allied Health hours per resident per day | 0.35 | | | |
| Total 2015/16 funded direct care hours per resident per day | 3.15 | | | |

Source: Health Authority

| Beds & Rooms | | | | | |
|---|----------|----------------------|----------|--|--|
| Beds* | Quantity | Room Configuration** | Quantity | | |
| Private beds (not publicly funded) | 2 | Private rooms | 102 | | |
| Publicly funded beds (short- and long-term) | 100 | Semi-private rooms | 0 | | |
| Total beds | 102 | Multi-person rooms | 0 | | |

Brandt's Creek Mews QUICK FACTS continued

| Licensing (as of Dec 7, 2016) | | | | | | | |
|-----------------------------------|-----------------|-----------------|----------------------|---|-----------------|-----------------|----------------------|
| Date of last licensing inspection | | 28 Ju | l 2016 | Reason for licensing inspection | | Monitoring | |
| Complaints 2 | 015-16 | Qua | ntity | Complaints 2 | 015-16 | Qua | ntity |
| Number of licensing complaints | | 2 | 2 | Number substantiated licensing complaints | | 0 | |
| Incidents 2015-16 | Total Number | Per 100 beds | BC Avg / 100 beds | | Total Number | Per 100 beds | BC Avg / 100 beds |
| Disease outbreak or occurrence | 0 | 0.0 | 0.7 | Medication error with adverse event | 0 | 0.0 | 0.2 |
| Abuse/neglect | 1 | 1.0 | 1.0 | Missing or wandering person | 1 | 1.0 | 1.6 |
| Fall with injury/Adverse event | 11 | 10.8 | 11.9 | Other injury | 5 | 4.9 | 1.6 |
| Food or other poisoning | 0 | 0.0 | 0.1 | Aggression between persons in care | 2 | 2.0 | 1.5 |

Source: Health Authority

| Care Services & Quality (Oct 1, 2015-Sept 30, 2016) | Facility | BC Avg |
|---|----------|--------|
| % of residents receiving physical therapy | 20.2% | 13.2% |
| % of residents receiving recreation therapy | 60.2% | 27.9% |
| % of residents receiving occupational therapy | 8.8% | 7.6% |
| % of residents diagnosed with depression | 43.2% | 23.9% |
| % of residents receiving depression medication | 62.6% | 47.8% |
| Taken antipsychotics without a diagnosis of psychosis | 29.1% | 26.9% |
| Daily physical restraints | 23.5% | 9.1% |

Source: Canadian Institute for Health Information

| Facility Fees for Extra Services | | | | | | |
|---------------------------------------|----------|-----------------------------------|---|--|--|--|
| Service | Included | Service | Included | | | |
| Personal cable monthly service | No | Personal internet monthly service | No | | | |
| Personal telephone monthly service | No | Other fees | Hairdresser, Foot care nurse, Dental hygienist, cable TV/internet, telephone | | | |

Source: Facility

Link to web page

https://www.interiorhealth.ca/FindUs/_layouts/FindUs/service.aspx?svcloc=Brandt%2527s%20Creek%20 Mews



See the residential care survey results for this facility – https://surveybcseniors.org/carehomeresults/brentwood-house-island/



| Funding | |
|--|-----------------------|
| Funded nursing care hours per resident per day | Info not available |
| Funded Allied Health hours per resident per day | Info not available |
| Total 2015/16 funded direct care hours per resident per day | 2.93 |

account

(comfort fund)

Yes

Source: Health Authority

Food prepared and

cooked on site

Yes

| Beds & Rooms | | | | | |
|---|----------|----------------------|----------|--|--|
| Beds* | Quantity | Room Configuration** | Quantity | | |
| Private beds (not publicly funded) | 2 | Private rooms | 17 | | |
| Publicly funded beds (short- and long-term) | 15 | Semi-private rooms | 0 | | |
| Total beds | 17 | Multi-person rooms | 0 | | |

Brentwood House QUICK FACTS continued

| Licensing (as of Dec 7, 2016) | | | | | | | |
|-----------------------------------|-----------------|-----------------|----------------------|---|-----------------|-----------------|----------------------|
| Date of last licensing inspection | | 30 Oct 2015 | | Reason for licensing inspection | | Follow-up | |
| Complaints 2 | 015-16 | Qua | ntity | Complaints 2 | 015-16 | Qua | ntity |
| Number of licensing complaints | | | 1 | Number substantiated licensing complaints | | 0 | |
| Incidents 2015-16 | Total Number | Per 100 beds | BC Avg / 100 beds | | Total Number | Per 100 beds | BC Avg / 100 beds |
| Disease outbreak or occurrence | 0 | 0.0 | 0.7 | Medication error with adverse event | 0 | 0.0 | 0.2 |
| Abuse/neglect | 0 | 0.0 | 1.0 | Missing or wandering person | 2 | 11.8 | 1.6 |
| Fall with injury/Adverse event | 9 | 52.9 | 11.9 | Other injury | 0 | 0.0 | 1.6 |
| Food or other poisoning | 0 | 0.0 | 0.1 | Aggression between persons in care | 0 | 0.0 | 1.5 |

Source: Health Authority

| Care Services & Quality (Oct 1, 2015-Sept 30, 2016) | Facility | BC Avg |
|---|----------|--------|
| % of residents receiving physical therapy | 5.2% | 13.2% |
| % of residents receiving recreation therapy | 3.3% | 27.9% |
| % of residents receiving occupational therapy | 0.0%* | 7.6% |
| % of residents diagnosed with depression | 18.1% | 23.9% |
| % of residents receiving depression medication | 65.9% | 47.8% |
| Taken antipsychotics without a diagnosis of psychosis | 2.1% | 26.9% |
| Daily physical restraints | 0.0%* | 9.1% |

Source: Canadian Institute for Health Information; * Zero indicates service is either not provided, or facility is not reporting data.

| Facility Fees for Extra Services | | | | | | |
|------------------------------------|----------|-----------------------------------|----------|--|--|--|
| Service | Included | Service | Included | | | |
| Personal cable monthly service | No | Personal internet monthly service | No | | | |
| Personal telephone monthly service | No | Other fees | | | | |

Source: Facility

Link to web page

http://www.viha.ca/hcc/residential/locations/brentwood_house.htm

Broadway Pentecostal Lodge QUICK FACTS as of January 2017

See the residential care survey results for this facility – https://surveybcseniors.org/carehomeresults/broadway-pentecostal-lodge-vcha/

| Facility | Broadway Pentecostal Lodge | | | | | |
|----------------------------------|--|--|---|--|--|--|
| Health authority | Vancouver Coastal | Regulation/ Legislation | Community Care & Assisted Living Act | | | |
| Street address | 1377 Lamey's Mill Rd | Accredited | No | | | |
| City/postal code | Vancouver, BC V6H 3S9 | (Expiry date) | | | | |
| Phone number | (604) 733-1441 | Accreditation status | N/A | | | |
| Operator (name) | Broadway Pentecostal Care Association | Contact for complaints | Administrator | | | |
| Opened | 1981 | Phone number of complaint contact | (604) 733-1441 ext 236 | | | |
| Councils | Resident only | Current language(s) | Punjabi, Taglog, Vietnamese, Mandarin, Cantonese, Yaruba, | | | |
| Meetings held | Regular Schedule | spoken by staff | Spanish, German, Polish, Farsi, Fant Ashante, Serbian, French, Hindi | | | |
| Food services provided by: | Operator | Visitor parking (cost) | No | | | |
| Food prepared and cooked on site | Yes | Personal spending account (comfort fund) | Yes | | | |

| Funding | |
|--|------|
| Funded nursing care hours per resident per day | 2.40 |
| Funded Allied Health hours per resident per day | 0.26 |
| Total 2015/16 funded direct care hours per resident per day | 2.66 |

Source: Health Authority

| Beds & Rooms | | | | | | |
|---|----------|----------------------|----------|--|--|--|
| Beds* | Quantity | Room Configuration** | Quantity | | | |
| Private beds (not publicly funded) | 0 | Private rooms | 114 | | | |
| Publicly funded beds (short- and long-term) | 114 | Semi-private rooms | 0 | | | |
| Total beds | 114 | Multi-person rooms | 0 | | | |

Broadway Pentecostal Lodge QUICK FACTS continued

| Licensing (as of Dec 7, 2016) | | | | | | | |
|-----------------------------------|-----------------|------------------------------|----------------------|---|-----------------|-----------------|----------------------|
| Date of last licensing inspection | | 28 Apr 2016 | | Reason for licensing inspection | | Routine | |
| Complaints 2 | 015-16 | Quantity | | Complaints 2 | 015-16 | Qua | ntity |
| Number of licensing complaints | | 1 Number substantiated licen | | Number substantiated licensing complaints | | , | 1 |
| Incidents 2015-16 | Total Number | Per 100 beds | BC Avg / 100 beds | | Total Number | Per 100 beds | BC Avg / 100 beds |
| Disease outbreak or occurrence | 0 | 0.0 | 0.7 | Medication error with adverse event | 0 | 0.0 | 0.2 |
| Abuse/neglect | 0 | 0.0 | 1.0 | Missing or wandering person | 3 | 2.6 | 1.6 |
| Fall with injury/Adverse event | 9 | 7.9 | 11.9 | Other injury | 1 | 0.9 | 1.6 |
| Food or other poisoning | 0 | 0.0 | 0.1 | Aggression between persons in care | 1 | 0.9 | 1.5 |

Source: Health Authority

| Care Services & Quality (Oct 1, 2015-Sept 30, 2016) | Facility | BC Avg |
|---|----------|--------|
| % of residents receiving physical therapy | 1.3% | 13.2% |
| % of residents receiving recreation therapy | 2.6% | 27.9% |
| % of residents receiving occupational therapy | 0.4% | 7.6% |
| % of residents diagnosed with depression | 31.1% | 23.9% |
| % of residents receiving depression medication | 42.5% | 47.8% |
| Taken antipsychotics without a diagnosis of psychosis | 37.0% | 26.9% |
| Daily physical restraints | 5.7% | 9.1% |

Source: Canadian Institute for Health Information

| Facility Fees for Extra Services | | | | | | |
|------------------------------------|----------|-----------------------------------|------------|--|--|--|
| Service | Included | Service | Included | | | |
| Personal cable monthly service | No | Personal internet monthly service | No | | | |
| Personal telephone monthly service | No | Other fees | Admin fees | | | |

Source: Facility

Link to web page

http://www.vch.ca/locations-and-services/find-health-services/residential-care/vancouver-residential-care/broadway-pentecostal-lodge/



Brocklehurst Gemstone Care Centre QUICK FACTS as of January 2017

See the residential care survey results for this facility – https://surveybcseniors.org/carehomeresults/brocklehurst-gemstone-care-centre-iha/



| Facility | Brocklehurst Gemstone Care Centre | | | | | |
|----------------------------------|-----------------------------------|--|---|--|--|--|
| Health authority | Interior Health | Regulation/ Legislation | Community Care & Assisted Living Act | | | |
| Street address | 1955 Tranquille Road | Accredited | Yes (Oct 2019) | | | |
| City/postal code | Kamloops, BC V2B 3M4 | (Expiry date) | Tes (OCt 2019) | | | |
| Phone number | (778) 470-2596 | Accreditation status | Exemplary | | | |
| Operator (name) | Riverside Retirement Centre Ltd. | Contact for complaints | General Manager | | | |
| Opened | 2013 | Phone number of | (778) 470-2596 ext 101 | | | |
| Councils | Separate Resident & Family | complaint contact | (776) 470-2390 EXT 101 | | | |
| Meetings held | Regular Schedule | Current language(s) spoken by staff | English, Filipino | | | |
| Food services provided by: | Operator | Visitor parking (cost) | Yes (no fee) | | | |
| Food prepared and cooked on site | Yes | Personal spending account (comfort fund) | Yes | | | |

| Funding | |
|--|------|
| Funded nursing care hours per resident per day | 2.80 |
| Funded Allied Health hours per resident per day | 0.35 |
| Total 2015/16 funded direct care hours per resident per day | 3.15 |

Source: Health Authority

| Beds & Rooms | | | | | | |
|---|----------|----------------------|----------|--|--|--|
| Beds* | Quantity | Room Configuration** | Quantity | | | |
| Private beds (not publicly funded) | 5 | Private rooms | 126 | | | |
| Publicly funded beds (short- and long-term) | 125 | Semi-private rooms | 4 | | | |
| Total beds | 130 | Multi-person rooms | 0 | | | |

Brocklehurst Gemstone Care Centre QUICK FACTS continued

| Licensing (as of Dec 7, 2016) | | | | | | | |
|-----------------------------------|-----------------|-----------------|----------------------|---|-----------------|-----------------|----------------------|
| Date of last licensing inspection | | 26 Oct 2016 | | Reason for licensing inspection | | Monitoring | |
| Complaints 2 | 015-16 | Quantity | | Complaints 2 | 015-16 | Qua | ntity |
| Number of licensing complaints | | (|) | Number substantiated licensing complaints | | (|) |
| Incidents 2015-16 | Total Number | Per 100 beds | BC Avg / 100 beds | | Total Number | Per 100 beds | BC Avg / 100 beds |
| Disease outbreak or occurrence | 1 | 0.8 | 0.7 | Medication error with adverse event | 0 | 0.0 | 0.2 |
| Abuse/neglect | 2 | 1.5 | 1.0 | Missing or wandering person | 0 | 0.0 | 1.6 |
| Fall with injury/Adverse event | 18 | 13.8 | 11.9 | Other injury | 1 | 0.8 | 1.6 |
| Food or other poisoning | 0 | 0.0 | 0.1 | Aggression between persons in care | 1 | 0.8 | 1.5 |

Source: Health Authority

| Care Services & Quality (Oct 1, 2015-Sept 30, 2016) | Facility | BC Avg |
|---|----------|--------|
| % of residents receiving physical therapy | 0.0%* | 13.2% |
| % of residents receiving recreation therapy | 0.2% | 27.9% |
| % of residents receiving occupational therapy | 0.0%* | 7.6% |
| % of residents diagnosed with depression | 21.6% | 23.9% |
| % of residents receiving depression medication | 51.1% | 47.8% |
| Taken antipsychotics without a diagnosis of psychosis | 36.9% | 26.9% |
| Daily physical restraints | 9.2% | 9.1% |

Source: Canadian Institute for Health Information; * Zero indicates service is either not provided, or facility is not reporting data.

| Facility Fees for Extra Services | | | | | | |
|------------------------------------|----------|-----------------------------------|----------|--|--|--|
| Service | Included | Service | Included | | | |
| Personal cable monthly service | No | Personal internet monthly service | Yes | | | |
| Personal telephone monthly service | No | Other fees | | | | |

Source: Facility

Link to web page

http://www.brockgemstone.ca/

Brookhaven Care Centre QUICK FACTS as of January 2017

See the residential care survey results for this facility – https://surveybcseniors.org/carehomeresults/brookhaven-care-centre-iha/

| Facility | Brookhaven Care Centre | | | | | | |
|----------------------------------|------------------------------|--|--|--|--|--|--|
| Health authority | Interior Health | Regulation/ Legislation | Hospital Act | | | | |
| Street address | 1775 Shannon Lake Rd | Accredited | V (D 2010) | | | | |
| City/postal code | West Kelowna, BC V4T 2N7 | (Expiry date) | Yes (Dec 2019) | | | | |
| Phone number | (250) 862-4040 | Accreditation status | Accredited | | | | |
| Operator (name) | Interior Health | Contact for complaints | Resident Care Coordinator | | | | |
| Opened | 1995 | Phone number of | (250) 962, 4040 | | | | |
| Councils | Separate & Combined Resident | complaint contact | (250) 862-4040 | | | | |
| Couriens | & Family Councils | Current language(s) | English, French, Filipino, | | | | |
| Meetings held | Regular Schedule | spoken by staff | Hungarian, German, Spanish, Russian | | | | |
| Food services provided by: | Outside Contractor | Visitor parking (cost) | Yes (no fee) | | | | |
| Food prepared and cooked on site | Yes | Personal spending account (comfort fund) | Yes | | | | |

| Funding | |
|--|------|
| Funded nursing care hours per resident per day | 2.84 |
| Funded Allied Health hours per resident per day | 0.36 |
| Total 2015/16 funded direct care hours per resident per day | 3.20 |

Source: Health Authority

| Beds & Rooms | | | | | | |
|---|----------|----------------------|-----------------------|--|--|--|
| Beds* | Quantity | Room Configuration** | Quantity | | | |
| Private beds (not publicly funded) | 0 | Private rooms | Info not available | | | |
| Publicly funded beds (short- and long-term) | 104 | Semi-private rooms | Info not available | | | |
| Total beds | 104 | Multi-person rooms | Info not available | | | |

Brookhaven Care Centre QUICK FACTS continued

| Licensing (as of Dec 7, 2016) | | | | | | | |
|-----------------------------------|-----------------|-----------------|----------------------|---|-----------------|-----------------|----------------------|
| Date of last licensing inspection | | 14 Oct 2016 | | Reason for licensing inspection | | Monitoring | |
| Complaints 2 | 015-16 | Quantity | | Complaints 2 | 015-16 | Qua | ntity |
| Number of licensing complaints | | (|) | Number substantiated licensing complaints | | (|) |
| Incidents 2015-16 | Total Number | Per 100 beds | BC Avg / 100 beds | | Total Number | Per 100 beds | BC Avg / 100 beds |
| Disease outbreak or occurrence | 0 | 0.0 | 0.7 | Medication error with adverse event | 0 | 0.0 | 0.2 |
| Abuse/neglect | 2 | 1.9 | 1.0 | Missing or wandering person | 0 | 0.0 | 1.6 |
| Fall with injury/Adverse event | 12 | 11.5 | 11.9 | Other injury | 8 | 7.7 | 1.6 |
| Food or other poisoning | 0 | 0.0 | 0.1 | Aggression between persons in care | 2 | 1.9 | 1.5 |

Source: Health Authority

| Care Services & Quality (Oct 1, 2015-Sept 30, 2016) | Facility | BC Avg |
|---|----------|--------|
| % of residents receiving physical therapy | 3.0% | 13.2% |
| % of residents receiving recreation therapy | 49.2% | 27.9% |
| % of residents receiving occupational therapy | 30.3% | 7.6% |
| % of residents diagnosed with depression | 17.8% | 23.9% |
| % of residents receiving depression medication | 44.9% | 47.8% |
| Taken antipsychotics without a diagnosis of psychosis | 20.3% | 26.9% |
| Daily physical restraints | 0.0%* | 9.1% |

Source: Canadian Institute for Health Information; * Zero indicates service is either not provided, or facility is not reporting data.

| Facility Fees for Extra Services | | | | | | |
|------------------------------------|----------|-----------------------------------|----------|--|--|--|
| Service | Included | Service | Included | | | |
| Personal cable monthly service | No | Personal internet monthly service | No | | | |
| Personal telephone monthly service | No | Other fees | | | | |

Source: Facility

Link to web page

 $https://www.interiorhealth.ca/FindUs/_layouts/FindUs/service.aspx?svcloc=Brookhaven$



See the residential care survey results for this facility – https://surveybcseniors.org/carehomeresults/brookside-lodge-fha/

| Facility | Brookside Lodge | | | | | |
|----------------------------------|---|--|---|--|--|--|
| Health authority | Fraser Health | Regulation/ Legislation | Community Care & Assisted Living Act | | | |
| Street address | 19550 Fraser Highway | | 7.05.5ted Eiving /tet | | | |
| City/postal code | Surrey, BC V3S 6K5 | Accredited (Expiry date) | Yes (2018) | | | |
| Phone number | (604) 530-6595 | Accreditation status | Commendation | | | |
| Operator (name) | Baybridge - Baltic Group (Brookside) | Contact for complaints | General Manager | | | |
| Opened | 2009 | Phone number of | (50.4) = 20.5 = 1.404 | | | |
| Councils | Separate & Combined Resident | complaint contact | (604) 530-6595 ext 101 | | | |
| Councils | & Family Councils | Current language(s) | English, Spanish, Hindi, Cantonese Punjabi, Filipino , Hungarian | | | |
| Meetings held | Regular Schedule | spoken by staff | | | | |
| Food services provided by: | Operator | Visitor parking (cost) | Yes (no fee) | | | |
| Food prepared and cooked on site | Yes | Personal spending account (comfort fund) | Yes | | | |

| Funding | |
|--|------|
| Funded nursing care hours per resident per day | 2.66 |
| Funded Allied Health hours per resident per day | 0.23 |
| Total 2015/16 funded direct care hours per resident per day | 2.89 |

Source: Health Authority

| Beds & Rooms | | | | | | |
|---|----------|----------------------|----------|--|--|--|
| Beds* | Quantity | Room Configuration** | Quantity | | | |
| Private beds (not publicly funded) | 14 | Private rooms | 93 | | | |
| Publicly funded beds (short- and long-term) | 89 | Semi-private rooms | 5 | | | |
| Total beds | 103 | Multi-person rooms | 0 | | | |

Brookside Lodge QUICK FACTS continued

| Licensing (as of Dec 7, 2016) | | | | | | | |
|-----------------------------------|-----------------|-----------------|----------------------|---|-----------------|-----------------|----------------------|
| Date of last licensing inspection | | 16 May 2016 | | Reason for licensing inspection | | Routine | |
| Complaints 2 | 015-16 | 16 Quantity | | Complaints 2 | 015-16 | 6 Quantity | |
| Number of licensing complaints | | | 1 | Number substantiated licensing complaints | | (|) |
| Incidents 2015-16 | Total Number | Per 100 beds | BC Avg / 100 beds | | Total Number | Per 100 beds | BC Avg / 100 beds |
| Disease outbreak or occurrence | 0 | 0.0 | 0.7 | Medication error with adverse event | 0 | 0.0 | 0.2 |
| Abuse/neglect | 1 | 1.0 | 1.0 | Missing or wandering person | 0 | 0.0 | 1.6 |
| Fall with injury/Adverse event | 13 | 12.6 | 11.9 | Other injury | 0 | 0.0 | 1.6 |
| Food or other poisoning | 0 | 0.0 | 0.1 | Aggression between persons in care | 0 | 0.0 | 1.5 |

Source: Health Authority

| Care Services & Quality (Oct 1, 2015-Sept 30, 2016) | Facility | BC Avg |
|---|----------|--------|
| % of residents receiving physical therapy | 4.8% | 13.2% |
| % of residents receiving recreation therapy | 54.9% | 27.9% |
| % of residents receiving occupational therapy | 3.4% | 7.6% |
| % of residents diagnosed with depression | 14.1% | 23.9% |
| % of residents receiving depression medication | 50.2% | 47.8% |
| Taken antipsychotics without a diagnosis of psychosis | 29.9% | 26.9% |
| Daily physical restraints | 13.8% | 9.1% |

Source: Canadian Institute for Health Information

| Facility Fees for Extra Services | | | | | | | |
|------------------------------------|----------|-----------------------------------|----------|--|--|--|--|
| Service | Included | Service | Included | | | | |
| Personal cable monthly service | No | Personal internet monthly service | Yes | | | | |
| Personal telephone monthly service | No | Other fees | | | | | |

Source: Facility

Link to web page

http://www.fraserhealth.ca/find-us/residential-care-facilities/residential-care---surrey,-white-rock/brookside-lodge



See the residential care survey results for this facility – https://surveybcseniors.org/carehomeresults/buchanan-lodge-fha/

| Facility | Buchanan Lodge | | | | | |
|----------------------------------|-----------------------------|--|--|--|--|--|
| Health authority | Fraser Health | Regulation/ Legislation | Community Care & Assisted Living Act | | | |
| Street address | 409 Blair Ave | Accredited | J | | | |
| City/postal code | New Westminster, BC V3L 4A4 | (Expiry date) | Yes (June 2019) | | | |
| Phone number | (604) 522-7033 | Accreditation status | Commendation | | | |
| Operator (name) | Salvation Army | Contact for complaints | Sara Leibl | | | |
| Opened | Info not available | Phone number of | (604) 517-4125 | | | |
| Councils | Separate Resident & Family | complaint contact | (004) 317-4123 | | | |
| Meetings held | Regular Schedule | Current language(s) spoken by staff | English, Mandarin, Cantonese, Hindi, Persian, Hebrew, Italian | | | |
| Food services provided by: | Operator | Visitor parking (cost) | Yes (no fee) | | | |
| Food prepared and cooked on site | Yes | Personal spending account (comfort fund) | Yes | | | |

| Funding | |
|--|------|
| Funded nursing care hours per resident per day | 2.71 |
| Funded Allied Health hours per resident per day | 0.35 |
| Total 2015/16 funded direct care hours per resident per day | 3.06 |

Source: Health Authority

| Beds & Rooms | | | | | | |
|---|----------|----------------------|----------|--|--|--|
| Beds* | Quantity | Room Configuration** | Quantity | | | |
| Private beds (not publicly funded) | 0 | Private rooms | 104 | | | |
| Publicly funded beds (short- and long-term) | 112 | Semi-private rooms | 4 | | | |
| Total beds | 112 | Multi-person rooms | 0 | | | |

Buchanan Lodge QUICK FACTS continued

| Licensing (as of Dec 7, 2016) | | | | | | | | | |
|-----------------------------------|-----------------|--------------------|----------------------|---|-----------------|--------------------------------------|----------------------|---|---|
| Date of last licensing inspection | | 19 Oct 2016 | | Reason for licensing inspection | | Routine | | | |
| Complaints 2 | 015-16 | Quantity Complaint | | Complaints 2 | 2015-16 | | ntity | | |
| Number of licensing complaints | | 0 0 | | Number substantiated licensing complaints | | 0 Number substantiated licensing cor | | (|) |
| Incidents 2015-16 | Total Number | Per 100 beds | BC Avg / 100 beds | | Total Number | Per 100 beds | BC Avg / 100 beds | | |
| Disease outbreak or occurrence | 0 | 0.0 | 0.7 | Medication error with adverse event | 0 | 0.0 | 0.2 | | |
| Abuse/neglect | 2 | 1.8 | 1.0 | Missing or wandering person | 1 | 0.9 | 1.6 | | |
| Fall with injury/Adverse event | 8 | 7.1 | 11.9 | Other injury | 3 | 2.7 | 1.6 | | |
| Food or other poisoning | 0 | 0.0 | 0.1 | Aggression between persons in care | 2 | 1.8 | 1.5 | | |

Source: Health Authority

| Care Services & Quality (Oct 1, 2015-Sept 30, 2016) | Facility | BC Avg |
|---|----------|--------|
| % of residents receiving physical therapy | 15.5% | 13.2% |
| % of residents receiving recreation therapy | 7.6% | 27.9% |
| % of residents receiving occupational therapy | 2.8% | 7.6% |
| % of residents diagnosed with depression | 15.3% | 23.9% |
| % of residents receiving depression medication | 25.7% | 47.8% |
| Taken antipsychotics without a diagnosis of psychosis | 19.9% | 26.9% |
| Daily physical restraints | 7.1% | 9.1% |

Source: Canadian Institute for Health Information

| Facility Fees for Extra Services | | | | | | |
|------------------------------------|----------|-----------------------------------|----------|--|--|--|
| Service | Included | Service | Included | | | |
| Personal cable monthly service | No | Personal internet monthly service | Yes | | | |
| Personal telephone monthly service | No | Other fees | | | | |

Source: Facility

Link to web page

http://www.fraserhealth.ca/find-us/residential-care-facilities/residential-care---new-wesminster/buchanan-lodge

http://www.buchanan-lodge.com/



See the residential care survey results for this facility – https://surveybcseniors.org/carehomeresults/bulkley-lodge-nha/

| Facility | Bulkley Lodge | | | | | |
|----------------------------------|---|--|---|--|--|--|
| Health authority | Northern Health | Regulation/ Legislation | Community Care & Assisted Living Act | | | |
| Street address | 3668 11th Avenue | Accredited | - | | | |
| City/postal code | Smithers, BC V0J 2N0 | (Expiry date) | Yes (Jun 2018) | | | |
| Phone number | (250) 847-4443 | Accreditation status | Accredited | | | |
| Operator (name) | Northern Health | Contact for complaints | Clinical Practise Lead / | | | |
| Opened | 1978 | Complaints | Residential Care Manager | | | |
| Councils | Separate & Combined Resident & Family Councils | Phone number of complaint contact | (250) 876-4543 / (250) 876-4548 | | | |
| | & Family Councils | Current language(s) | Francisch Drittale Daliah | | | |
| Meetings held | Regular Schedule | spoken by staff | English, Dutch, Polish | | | |
| Food services provided by: | Operator | Visitor parking (cost) | Yes (no fee) | | | |
| Food prepared and cooked on site | Yes | Personal spending account (comfort fund) | No | | | |

| Funding | |
|--|------|
| Funded nursing care hours per resident per day | 3.09 |
| Funded Allied Health hours per resident per day | 0.14 |
| Total 2015/16 funded direct care hours per resident per day | 3.39 |

Source: Health Authority

| Beds & Rooms | | | | | | |
|---|----------|----------------------|----------|--|--|--|
| Beds* | Quantity | Room Configuration** | Quantity | | | |
| Private beds (not publicly funded) | 0 | Private rooms | 67 | | | |
| Publicly funded beds (short- and long-term) | 70 | Semi-private rooms | 3 | | | |
| Total beds | 70 | Multi-person rooms | 0 | | | |

Bulkley Lodge QUICK FACTS continued

| Licensing (as of Dec 7, 2016) | | | | | | | |
|-----------------------------------|-----------------|-----------------|----------------------|---|-----------------|-----------------|----------------------|
| Date of last licensing inspection | | 26 Sep 2016 | | Reason for licensing inspection | | Follow-up | |
| Complaints 2 | 015-16 | Qua | Quantity Complaints | | 015-16 | Qua | ntity |
| Number of licensing complaints | | (|) | Number substantiated licensing complaints | | (|) |
| Incidents 2015-16 | Total Number | Per 100 beds | BC Avg / 100 beds | | Total Number | Per 100 beds | BC Avg / 100 beds |
| Disease outbreak or occurrence | 0 | 0.0 | 0.7 | Medication error with adverse event | 1 | 1.4 | 0.2 |
| Abuse/neglect | 0 | 0.0 | 1.0 | Missing or wandering person | 1 | 1.4 | 1.6 |
| Fall with injury/Adverse event | 5 | 7.1 | 11.9 | Other injury | 0 | 0.0 | 1.6 |
| Food or other poisoning | 0 | 0.0 | 0.1 | Aggression between persons in care | 1 | 1.4 | 1.5 |

Source: Health Authority

| Care Services & Quality (Oct 1, 2015-Sept 30, 2016) | Facility | BC Avg |
|---|----------|--------|
| % of residents receiving physical therapy | 1.9% | 13.2% |
| % of residents receiving recreation therapy | 82.6% | 27.9% |
| % of residents receiving occupational therapy | 21.9% | 7.6% |
| % of residents diagnosed with depression | 18.8% | 23.9% |
| % of residents receiving depression medication | 38.4% | 47.8% |
| Taken antipsychotics without a diagnosis of psychosis | 49.2% | 26.9% |
| Daily physical restraints | 23.0% | 9.1% |

Source: Canadian Institute for Health Information

| Facility Fees for Extra Services | | | | | | |
|------------------------------------|----------|-----------------------------------|----------|--|--|--|
| Service | Included | Service | Included | | | |
| Personal cable monthly service | No | Personal internet monthly service | No | | | |
| Personal telephone monthly service | No | Other fees | | | | |

Source: Facility

Link to web page

https://northernhealth.ca/OurServices/Facilities.aspx?FacilityID=73



See the residential care survey results for this facility – https://surveybcseniors.org/carehomeresults/cairnsmore-place-island/

| Facility | Cairnsmore Place | | | | | |
|----------------------------------|----------------------------|--|------------------|--|--|--|
| Health authority | Vancouver Island | Regulation/ Legislation | Hospital Act | | | |
| Street address | 250 Cairnsmore Street | Accredited | Vos (Apr. 2017) | | | |
| City/postal code | Duncan, BC V9L 4H2 | (Expiry date) | Yes (Apr 2017) | | | |
| Phone number | (250) 709-3080 | Accreditation status | Accredited | | | |
| Operator (name) | Vancouver Island Health | Contact for complaints | Manager | | | |
| Opened | 1965 | Phone number of | (250) 709-3080 | | | |
| Councils | Combined Resident & Family | complaint contact | (230) 709-3080 | | | |
| Meetings held | Scheduled as needed | Current language(s) spoken by staff | English, Punjabi | | | |
| Food services provided by: | Operator | Visitor parking (cost) | Yes (no fee) | | | |
| Food prepared and cooked on site | No | Personal spending account (comfort fund) | Yes | | | |

| Funding | |
|--|------|
| Funded nursing care hours per resident per day | 2.83 |
| Funded Allied Health hours per resident per day | 0.36 |
| Total 2015/16 funded direct care hours per resident per day | 3.19 |

Source: Health Authority

| Beds & Rooms | | | | |
|---|----------|----------------------|----------|--|
| Beds* | Quantity | Room Configuration** | Quantity | |
| Private beds (not publicly funded) | 0 | Private rooms | 8 | |
| Publicly funded beds (short- and long-term) | 100 | Semi-private rooms | 4 | |
| Total beds | 100 | Multi-person rooms | 21 | |

Cairnsmore Place QUICK FACTS continued

| Licensing (as of Dec 7, 2016) | | | | | |
|-------------------------------|-----------------------|---------------------------------|-----------------------|--|--|
| Date of last inspection | 13 Apr 2016 | Reason for inspection | Follow-up | | |
| Incidents 2015-16 | Quantity | | | | |
| Serious adverse events | 1 | | | | |
| Complaints 2015-16 | Quantity | Complaints 2015-16 | Quantity | | |
| Number of complaints | Info not available | Number substantiated complaints | Info not available | | |

Source: Health Authority

| Care Services & Quality (Oct 1, 2015-Sept 30, 2016) | | BC Avg |
|---|-------|--------|
| % of residents receiving physical therapy | 26.6% | 13.2% |
| % of residents receiving recreation therapy | 0.0%* | 27.9% |
| % of residents receiving occupational therapy | 28.1% | 7.6% |
| % of residents diagnosed with depression | 20.5% | 23.9% |
| % of residents receiving depression medication | 56.9% | 47.8% |
| Taken antipsychotics without a diagnosis of psychosis | 28.1% | 26.9% |
| Daily physical restraints | 3.6% | 9.1% |

Source: Canadian Institute for Health Information; * Zero indicates service is either not provided, or facility is not reporting data.

| Facility Fees for Extra Services | | | | |
|------------------------------------|----------|-----------------------------------|------------------------|--|
| Service | Included | Service | Included | |
| Personal cable monthly service | Yes | Personal internet monthly service | No | |
| Personal telephone monthly service | No | Other fees | Clothing labelling fee | |

Source: Facility

Link to web page

http://www.viha.ca/hcc/residential/locations/cairnsmore_place.htm



See the residential care survey results for this facility – https://surveybcseniors.org/carehomeresults/capilano-care-centre-vcha/

| Facility | Capilano Care Centre | | | | | |
|----------------------------------|----------------------------|--|--|--|--|--|
| Health authority | Vancouver Coastal | Regulation/ Legislation | Hospital Act & Community Care & Assisted Living Act | | | |
| Street address | 525 Clyde Avenue | Accredited | Yes (Sep 2017) | | | |
| City/postal code | West Vancouver, BC V7T 1C4 | (Expiry date) Accreditation | · | | | |
| Phone number | (604) 926-6856 | status | Commendation | | | |
| Operator (name) | Revera Long Term Care | Contact for complaints | Director of Care | | | |
| Opened | 1992 | Phone number of complaint contact | (604) 926-6856 ext 337 | | | |
| Councils | Separate Resident & Family | | Farsi, Russian, Arabic, | | | |
| Meetings held | Regular Schedule | Current language(s) spoken by staff | Cantonese, Mandarin, Hindi, German, Cree, Korean, Asmily, Filipino, French | | | |
| Food services provided by: | Operator | Visitor parking (cost) | Yes (no fee) | | | |
| Food prepared and cooked on site | Yes | Personal spending account (comfort fund) | Yes | | | |

| Funding | | | | |
|--|------|--|--|--|
| Funded nursing care hours per resident per day | 2.50 | | | |
| Funded Allied Health hours per resident per day | 0.23 | | | |
| Total 2015/16 funded direct care hours per resident per day | 2.73 | | | |

Source: Health Authority

| Beds & Rooms | | | | | | |
|---|----------|----------------------|----------|--|--|--|
| Beds* | Quantity | Room Configuration** | Quantity | | | |
| Private beds (not publicly funded) | 0 | Private rooms | 76 | | | |
| Publicly funded beds (short- and long-term) | 205 | Semi-private rooms | 48 | | | |
| Total beds | 205 | Multi-person rooms | 11 | | | |

Capilano Care Centre QUICK FACTS continued

| Licensing (as of Dec 7, 2016) | | | | | | | |
|-----------------------------------|-----------------|-----------------|---------------------------------|---|-----------------|-----------------|----------------------|
| Date of last licensing inspection | 11 Apr 2016 | | Reason for licensing inspection | | Routine | | |
| Complaints 2015-16 Quantity | | ntity | Complaints 2015-16 | | Quantity | | |
| Number of licensing complaints | | 2 | | Number substantiated licensing complaints | | 1 | |
| Incidents 2015-16 | Total Number | Per 100 beds | BC Avg / 100 beds | | Total Number | Per 100 beds | BC Avg / 100 beds |
| Disease outbreak or occurrence | 0 | 0.0 | 0.7 | Medication error with adverse event | 0 | 0.0 | 0.2 |
| Abuse/neglect | 1 | 0.5 | 1.0 | Missing or wandering person | 6 | 2.9 | 1.6 |
| Fall with injury/Adverse event | 58 | 28.3 | 11.9 | Other injury | 5 | 2.4 | 1.6 |
| Food or other poisoning | 0 | 0.0 | 0.1 | Aggression between persons in care | 23 | 11.2 | 1.5 |

Source: Health Authority

| Care Services & Quality (Oct 1, 2015-Sept 30, 2016) | Facility | BC Avg |
|---|----------|--------|
| % of residents receiving physical therapy | 1.3% | 13.2% |
| % of residents receiving recreation therapy | 28.2% | 27.9% |
| % of residents receiving occupational therapy | 0.0%* | 7.6% |
| % of residents diagnosed with depression | 45.2% | 23.9% |
| % of residents receiving depression medication | 48.7% | 47.8% |
| Taken antipsychotics without a diagnosis of psychosis | 12.1% | 26.9% |
| Daily physical restraints | 0.0%* | 9.1% |

Source: Canadian Institute for Health Information; * Zero indicates service is either not provided, or facility is not reporting data.

| Facility Fees for Extra Services | | | | | | | |
|------------------------------------|----------|-----------------------------------|----------|--|--|--|--|
| Service | Included | Service | Included | | | | |
| Personal cable monthly service | No | Personal internet monthly service | Yes | | | | |
| Personal telephone monthly service | No | Other fees | | | | | |

Source: Facility

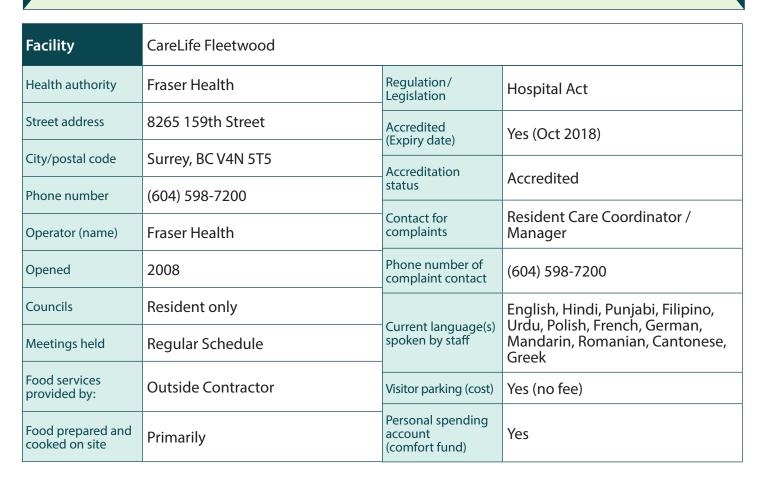
Link to web page

http://www.vch.ca/locations-and-services/find-health-services/residential-care/north-and-west-vancouver-residential-care/capilano-care-centre/

http://www.reveraliving.com/long-term-care/locations/capilano



See the residential care survey results for this facility – https://surveybcseniors.org/carehomeresults/carelife-fleetwood-fha/



| Funding | | | | |
|--|------|--|--|--|
| Funded nursing care hours per resident per day | 3.76 | | | |
| Funded Allied Health hours per resident per day | 0.42 | | | |
| Total 2015/16 funded direct care hours per resident per day | 4.18 | | | |

Source: Health Authority

| Beds & Rooms | | | | | | |
|---|----------|----------------------|----------|--|--|--|
| Beds* | Quantity | Room Configuration** | Quantity | | | |
| Private beds (not publicly funded) | 0 | Private rooms | 167 | | | |
| Publicly funded beds (short- and long-term) | 191 | Semi-private rooms | 12 | | | |
| Total beds | 191 | Multi-person rooms | 0 | | | |

Care Life Fleetwood QUICK FACTS continued

| Licensing (as of Dec 7, 2016) | | | | | | | |
|-----------------------------------|-----------------|-----------------|----------------------|-------------------------------------|-----------------|-----------------|----------------------|
| Date of last licensing inspection | | | o 2016 | Reason for licensing inspection | | Routine | |
| Complaints 2015-16 | | Quantity | | Complaints 2015-16 | | Quantity | |
| Number of licensing complaints | | (|) | Number substantiated licensing com | plaints | (|) |
| Incidents 2015-16 | Total Number | Per 100 beds | BC Avg / 100 beds | | Total Number | Per 100 beds | BC Avg / 100 beds |
| Disease outbreak or occurrence | 0 | 0.0 | 0.7 | Medication error with adverse event | 0 | 0.0 | 0.2 |
| Abuse/neglect | 1 | 0.5 | 1.0 | Missing or wandering person | 8 | 4.2 | 1.6 |
| Fall with injury/Adverse event | 12 | 6.3 | 11.9 | Other injury | 1 | 0.5 | 1.6 |
| Food or other poisoning | 0 | 0.0 | 0.1 | Aggression between persons in care | 5 | 2.6 | 1.5 |

Source: Health Authority

| Care Services & Quality (Oct 1, 2015-Sept 30, 2016) | Facility | BC Avg |
|---|----------|--------|
| % of residents receiving physical therapy | 28.2% | 13.2% |
| % of residents receiving recreation therapy | 44.0% | 27.9% |
| % of residents receiving occupational therapy | 26.5% | 7.6% |
| % of residents diagnosed with depression | 14.9% | 23.9% |
| % of residents receiving depression medication | 37.1% | 47.8% |
| Taken antipsychotics without a diagnosis of psychosis | 29.8% | 26.9% |
| Daily physical restraints | 19.5% | 9.1% |

Source: Canadian Institute for Health Information

| Facility Fees for Extra Services | | | | | | | |
|------------------------------------|----------|-----------------------------------|----------|--|--|--|--|
| Service | Included | Service | Included | | | | |
| Personal cable monthly service | No | Personal internet monthly service | No | | | | |
| Personal telephone monthly service | No | Other fees | | | | | |

Source: Facility

Link to web page

http://www.fraserhealth.ca/find-us/residential-care-facilities/residential-care---surrey, -white-rock/carelife-fleetwood

Carlton Gardens Care Centre QUICK FACTS as of January 2017

See the residential care survey results for this facility – https://surveybcseniors.org/carehomeresults/carlton-gardens-care-centre-fha/

| Facility | Carlton Gardens Care Centre | | | | | |
|----------------------------------|--|--|--|--|--|--|
| Health authority | Fraser Health | Regulation/ Legislation | Community Care & Assisted Living Act | | | |
| Street address | 4108 Norfolk Street | Accredited | Yes (2018) | | | |
| City/postal code | Burnaby, BC V5G 0B4 | (Expiry date) | 163 (2010) | | | |
| Phone number | (604) 419-3000 | Accreditation status | Accredited | | | |
| Operator (name) | Chartwell REIT | Contact for complaints | General Manager | | | |
| Opened | 2012 | Phone number of complaint contact | (604) 419-3007 | | | |
| Councils | Separate & Combined Resident & Family Councils | Current language(s) | French, Amaharic, Cantonese, Croatian, Italian, Japanese, | | | |
| Meetings held | Scheduled as needed | spoken by staff | Korean, Punjabi, Spanish, Tagalog, Vietnamese, English | | | |
| Food services provided by: | Outside Contractor | Visitor parking (cost) | Yes (no fee) | | | |
| Food prepared and cooked on site | Yes | Personal spending account (comfort fund) | Yes | | | |

| Funding | |
|--|------|
| Funded nursing care hours per resident per day | 2.53 |
| Funded Allied Health hours per resident per day | 0.29 |
| Total 2015/16 funded direct care hours per resident per day | 2.82 |

Source: Health Authority

| Beds & Rooms | | | | | |
|---|----------|----------------------|----------|--|--|
| Beds* | Quantity | Room Configuration** | Quantity | | |
| Private beds (not publicly funded) | 11 | Private rooms | 120 | | |
| Publicly funded beds (short- and long-term) | 117 | Semi-private rooms | 4 | | |
| Total beds | 128 | Multi-person rooms | 0 | | |

Carlton Gardens Care Centre QUICK FACTS continued

| Licensing (as of Dec 7, 2016) | | | | | | | |
|-----------------------------------|-----------------|-----------------|----------------------|---|-----------------|-----------------|----------------------|
| Date of last licensing inspection | | 26 Jul 2016 | | Reason for licensing inspection | | Routine | |
| Complaints 2 | 015-16 | Quantity Compl | | Complaints 2 | 015-16 | Qua | ntity |
| Number of licensing complaints | aints | |) | Number substantiated licensing complaints | | (|) |
| Incidents 2015-16 | Total Number | Per 100 beds | BC Avg / 100 beds | | Total Number | Per 100 beds | BC Avg / 100 beds |
| Disease outbreak or occurrence | 0 | 0.0 | 0.7 | Medication error with adverse event | 0 | 0.0 | 0.2 |
| Abuse/neglect | 0 | 0.0 | 1.0 | Missing or wandering person | 1 | 0.8 | 1.6 |
| Fall with injury/Adverse event | 10 | 7.8 | 11.9 | Other injury | 2 | 1.6 | 1.6 |
| Food or other poisoning | 0 | 0.0 | 0.1 | Aggression between persons in care | 0 | 0.0 | 1.5 |

Source: Health Authority

| Care Services & Quality (Oct 1, 2015-Sept 30, 2016) | Facility | BC Avg |
|---|----------|--------|
| % of residents receiving physical therapy | 7.5% | 13.2% |
| % of residents receiving recreation therapy | 8.0% | 27.9% |
| % of residents receiving occupational therapy | 1.0% | 7.6% |
| % of residents diagnosed with depression | 18.2% | 23.9% |
| % of residents receiving depression medication | 47.4% | 47.8% |
| Taken antipsychotics without a diagnosis of psychosis | 15.5% | 26.9% |
| Daily physical restraints | 4.0% | 9.1% |

Source: Canadian Institute for Health Information

| Facility Fees for Extra Services | | | | | | |
|------------------------------------|----------|-----------------------------------|--------------------|--|--|--|
| Service | Included | Service | Included | | | |
| Personal cable monthly service | No | Personal internet monthly service | No | | | |
| Personal telephone monthly service | No | Other fees | Specialty products | | | |

Source: Facility

Link to web page

http://www.fraserhealth.ca/find-us/residential-care-facilities/residential-care---burnaby/carlton-gardens-care-centre

http://chartwell.com/Retirement-Homes/Chartwell-Carlton-Gardens-Care-Residence



See the residential care survey results for this facility – https://surveybcseniors.org/carehomeresults/cartier-house-fha/

| Facility | Cartier House | | | | | |
|----------------------------------|---|--|---|--|--|--|
| Health authority | Fraser Health | Regulation/ Legislation | Community Care & Assisted Living Act | | | |
| Street address | 1419 Cartier St | Accredited | 3 | | | |
| City/postal code | Coquitlam, BC V3K 2C6 | (Expiry date) | Yes (2018) | | | |
| Phone number | (604) 939-4654 | Accreditation status | Accredited | | | |
| Operator (name) | Park Place Seniors Living Inc. | Contact for | Site Leader / Director of Care | | | |
| Opened | Info not available | complaints | | | | |
| Councils | Separate & Combined Resident & Family Councils | Phone number of complaint contact | (604) 939-4654 | | | |
| | & Fairing Couriens | Current language(s) | English, Tagalog, Cantonese, | | | |
| Meetings held | Regular Schedule | spoken by staff | Mandarin, Hindi, Punjabi | | | |
| Food services provided by: | Operator & Outside Contractor | Visitor parking (cost) | Yes (no fee) | | | |
| Food prepared and cooked on site | Yes | Personal spending account (comfort fund) | Yes | | | |

| Funding | |
|--|------|
| Funded nursing care hours per resident per day | 2.34 |
| Funded Allied Health hours per resident per day | 0.29 |
| Total 2015/16 funded direct care hours per resident per day | 2.63 |

Source: Health Authority

| Beds & Rooms | | | | | |
|---|----------|----------------------|----------|--|--|
| Beds* | Quantity | Room Configuration** | Quantity | | |
| Private beds (not publicly funded) | 0 | Private rooms | 30 | | |
| Publicly funded beds (short- and long-term) | 78 | Semi-private rooms | 24 | | |
| Total beds | 78 | Multi-person rooms | 0 | | |

Cartier House QUICK FACTS continued

| Licensing (as of Dec 7, 2016) | | | | | | | |
|-----------------------------------|------------------|-----------------|----------------------------|---|-----------------|-----------------|----------------------|
| Date of last licensing inspection | | 27 May 2016 | | Reason for licensing inspection | | Routine | |
| Complaints 2 | mplaints 2015-16 | | uantity Complaints 2015-16 | | Qua | ntity | |
| Number of licensing complaints | | 2 | | 2 Number substantiated licensing complaints | | (|) |
| Incidents 2015-16 | Total Number | Per 100 beds | BC Avg / 100 beds | | Total Number | Per 100 beds | BC Avg / 100 beds |
| Disease outbreak or occurrence | 0 | 0.0 | 0.7 | Medication error with adverse event | 0 | 0.0 | 0.2 |
| Abuse/neglect | 0 | 0.0 | 1.0 | Missing or wandering person | 0 | 0.0 | 1.6 |
| Fall with injury/Adverse event | 10 | 12.8 | 11.9 | Other injury | 0 | 0.0 | 1.6 |
| Food or other poisoning | 0 | 0.0 | 0.1 | Aggression between persons in care | 0 | 0.0 | 1.5 |

Source: Health Authority

| Care Services & Quality (Oct 1, 2015-Sept 30, 2016) | Facility | BC Avg |
|---|----------|--------|
| % of residents receiving physical therapy | 21.7% | 13.2% |
| % of residents receiving recreation therapy | 47.0% | 27.9% |
| % of residents receiving occupational therapy | 0.0%* | 7.6% |
| % of residents diagnosed with depression | 32.1% | 23.9% |
| % of residents receiving depression medication | 47.9% | 47.8% |
| Taken antipsychotics without a diagnosis of psychosis | 27.6% | 26.9% |
| Daily physical restraints | 10.5% | 9.1% |

Source: Canadian Institute for Health Information; * Zero indicates service is either not provided, or facility is not reporting data.

| Facility Fees for Extra Services | | | | | | |
|------------------------------------|----------|-----------------------------------|----------|--|--|--|
| Service | Included | Service | Included | | | |
| Personal cable monthly service | No | Personal internet monthly service | No | | | |
| Personal telephone monthly service | No | Other fees | | | | |

Source: Facility

Link to web page

http://www.fraserhealth.ca/find-us/residential-care-facilities/residential-care---tri-cities/cartier-house http://www.parkplaceseniorsliving.com/cartier-house-care-home



See the residential care survey results for this facility – https://surveybcseniors.org/carehomeresults/cascade-lodge-fha/



| Funding | |
|--|------|
| Funded nursing care hours per resident per day | 2.50 |
| Funded Allied Health hours per resident per day | 0.32 |
| Total 2015/16 funded direct care hours per resident per day | 2.81 |

Source: Health Authority

| Beds & Rooms | | | | | |
|---|----------|----------------------|----------|--|--|
| Beds* | Quantity | Room Configuration** | Quantity | | |
| Private beds (not publicly funded) | 24 | Private rooms | 101 | | |
| Publicly funded beds (short- and long-term) | 95 | Semi-private rooms | 9 | | |
| Total beds | 119 | Multi-person rooms | 0 | | |

Cascade Lodge QUICK FACTS continued

| Licensing (as of Dec 7, 2016) | | | | | | | |
|-----------------------------------|------------------------|-----------------|----------------------|---|-----------------|-----------------|----------------------|
| Date of last licensing inspection | | 17 Aug | g 2016 | Reason for licensing inspection | | Rou | tine |
| Complaints 2 | plaints 2015-16 Quanti | | ntity | Complaints 2015-16 | | Quantity | |
| Number of licensing complaints | | (|) | Number substantiated licensing complaints | | olaints 0 | |
| Incidents 2015-16 | Total Number | Per 100 beds | BC Avg / 100 beds | | Total Number | Per 100 beds | BC Avg / 100 beds |
| Disease outbreak or occurrence | 0 | 0.0 | 0.7 | Medication error with adverse event | 0 | 0.0 | 0.2 |
| Abuse/neglect | 0 | 0.0 | 1.0 | Missing or wandering person | 0 | 0.0 | 1.6 |
| Fall with injury/Adverse event | 7 | 5.9 | 11.9 | Other injury | 3 | 2.5 | 1.6 |
| Food or other poisoning | 0 | 0.0 | 0.1 | Aggression between persons in care | 1 | 0.8 | 1.5 |

Source: Health Authority

| Care Services & Quality (Oct 1, 2015-Sept 30, 2016) | Facility | BC Avg |
|---|----------|--------|
| % of residents receiving physical therapy | 0.5% | 13.2% |
| % of residents receiving recreation therapy | 1.5% | 27.9% |
| % of residents receiving occupational therapy | 0.0%* | 7.6% |
| % of residents diagnosed with depression | 14.2% | 23.9% |
| % of residents receiving depression medication | 56.4% | 47.8% |
| Taken antipsychotics without a diagnosis of psychosis | 22.9% | 26.9% |
| Daily physical restraints | 4.3% | 9.1% |

Source: Canadian Institute for Health Information; * Zero indicates service is either not provided, or facility is not reporting data.

| Facility Fees for Extra Services | | | | | | |
|------------------------------------|----------|-----------------------------------|----------|--|--|--|
| Service | Included | Service | Included | | | |
| Personal cable monthly service | No | Personal internet monthly service | No | | | |
| Personal telephone monthly service | No | Other fees | | | | |

Source: Facility

Link to web page

http://www.fraserhealth.ca/find-us/residential-care-facilities/residential-care---chilliwack,-agassiz/cascade-lodge



See the residential care survey results for this facility – https://surveybcseniors.org/carehomeresults/castleview-care-centre-iha/



| Funding | |
|--|------|
| Funded nursing care hours per resident per day | 2.80 |
| Funded Allied Health hours per resident per day | 0.35 |
| Total 2015/16 funded direct care hours per resident per day | 3.15 |

Source: Health Authority

| Beds & Rooms | | | | | | |
|---|----------|----------------------|----------|--|--|--|
| Beds* | Quantity | Room Configuration** | Quantity | | | |
| Private beds (not publicly funded) | 16 | Private rooms | 61 | | | |
| Publicly funded beds (short- and long-term) | 45 | Semi-private rooms | 0 | | | |
| Total beds | 61 | Multi-person rooms | 0 | | | |

Castleview Care Centre QUICK FACTS continued

| Licensing (as of Dec 7, 2016) | | | | | | | |
|-----------------------------------|-----------------|-----------------|----------------------|---|-----------------|-----------------|----------------------|
| Date of last licensing inspection | | 04 Fek | 2016 | Reason for licensing inspection | | Monit | toring |
| Complaints 2 | 015-16 | 5-16 Quantity | | Complaints 2 | 2015-16 | | ntity |
| Number of licensing complaints | | (|) | Number substantiated licensing complaints | | 0 | |
| Incidents 2015-16 | Total Number | Per 100 beds | BC Avg / 100 beds | | Total Number | Per 100 beds | BC Avg / 100 beds |
| Disease outbreak or occurrence | 0 | 0.0 | 0.7 | Medication error with adverse event | 0 | 0.0 | 0.2 |
| Abuse/neglect | 1 | 1.6 | 1.0 | Missing or wandering person | 0 | 0.0 | 1.6 |
| Fall with injury/Adverse event | 7 | 11.5 | 11.9 | Other injury | 1 | 1.6 | 1.6 |
| Food or other poisoning | 0 | 0.0 | 0.1 | Aggression between persons in care | 1 | 1.6 | 1.5 |

Source: Health Authority

| Care Services & Quality (Oct 1, 2015-Sept 30, 2016) | Facility | BC Avg |
|---|----------|--------|
| % of residents receiving physical therapy | 84.7% | 13.2% |
| % of residents receiving recreation therapy | 0.0%* | 27.9% |
| % of residents receiving occupational therapy | 0.0%* | 7.6% |
| % of residents diagnosed with depression | 30.1% | 23.9% |
| % of residents receiving depression medication | 42.8% | 47.8% |
| Taken antipsychotics without a diagnosis of psychosis | 12.1% | 26.9% |
| Daily physical restraints | 0.0%* | 9.1% |

Source: Canadian Institute for Health Information; * Zero indicates service is either not provided, or facility is not reporting data.

| Facility Fees for Extra Services | | | | | | |
|------------------------------------|----------|-----------------------------------|------------------------|--|--|--|
| Service | Included | Service | Included | | | |
| Personal cable monthly service | No | Personal internet monthly service | No | | | |
| Personal telephone monthly service | No | Other fees | Clothing labelling fee | | | |

Source: Facility

Link to web page

https://www.interiorhealth.ca/FindUs/_layouts/FindUs/service.aspx?svcloc=Castleview%20Care%20Centre http://www.chantellegroup.com/castleview.htm



See the residential care survey results for this facility – https://surveybcseniors.org/carehomeresults/cedarview-lodge-vcha/

| Facility | Cedarview Lodge | | | | |
|----------------------------------|-------------------------------|--|---|--|--|
| Health authority | Vancouver Coastal | Regulation/ Legislation | Community Care & Assisted Living Act | | |
| Street address | 1200 Cedar Village Close | Accredited | Yes (2020) | | |
| City/postal code | North Vancouver, BC V7J 3P3 | (Expiry date) | 1.00 (2.02.0) | | |
| Phone number | (604) 904-6400 | Accreditation status | Accredited | | |
| Operator (name) | Vancouver Coastal Health | Contact for complaints | Site Manager | | |
| Opened | 1982 | Phone number of complaint contact | (604) 904-6404 | | |
| Councils | Separate Resident & Family | · | English, Farsi, Tagalog, Korean, | | |
| Meetings held | Regular Schedule | Current language(s) spoken by staff | Polish, Japanese, Russian, Cantonese, Mandarin | | |
| Food services provided by: | Operator & Outside Contractor | Visitor parking (cost) | Yes (no fee) | | |
| Food prepared and cooked on site | Yes | Personal spending account (comfort fund) | Yes | | |

| Funding | |
|--|------|
| Funded nursing care hours per resident per day | 2.74 |
| Funded Allied Health hours per resident per day | 0.25 |
| Total 2015/16 funded direct care hours per resident per day | 2.99 |

Source: Health Authority

| Beds & Rooms | | | | | |
|---|----------|----------------------|----------|--|--|
| Beds* | Quantity | Room Configuration** | Quantity | | |
| Private beds (not publicly funded) | 0 | Private rooms | 89 | | |
| Publicly funded beds (short- and long-term) | 89 | Semi-private rooms | 0 | | |
| Total beds | 89 | Multi-person rooms | 0 | | |

Cedarview Lodge QUICK FACTS continued

| Licensing (as of Dec 7, 2016) | | | | | | | |
|-----------------------------------|--------------------------------|-----------------|----------------------|---|-----------------|-----------------------|----------------------|
| Date of last licensing inspection | | 26 Mar 2013 | | Reason for licensing inspection | | Routine | |
| Complaints 2015-16 | | Quantity | | Complaints 2015-16 | | Quantity | |
| Number of licensing complaints | Number of licensing complaints | | not lable | Number substantiated licensing complain | | Info not available | |
| Incidents 2015-16 | Total Number | Per 100 beds | BC Avg / 100 beds | | Total Number | Per 100 beds | BC Avg / 100 beds |
| Disease outbreak or occurrence | 0 | 0.0 | 0.7 | Medication error with adverse event | 0 | 0.0 | 0.2 |
| Abuse/neglect | 0 | 0.0 | 1.0 | Missing or wandering person | 1 | 1.1 | 1.6 |
| Fall with injury/Adverse event | 2 | 2.2 | 11.9 | Other injury | 0 | 0.0 | 1.6 |
| Food or other poisoning | 0 | 0.0 | 0.1 | Aggression between persons in care | 2 | 2.2 | 1.5 |

Source: Health Authority

| Care Services & Quality (Oct 1, 2015-Sept 30, 2016) | Facility | BC Avg |
|---|----------|--------|
| % of residents receiving physical therapy | 35.1% | 13.2% |
| % of residents receiving recreation therapy | 61.3% | 27.9% |
| % of residents receiving occupational therapy | 4.9% | 7.6% |
| % of residents diagnosed with depression | 19.6% | 23.9% |
| % of residents receiving depression medication | 57.3% | 47.8% |
| Taken antipsychotics without a diagnosis of psychosis | 25.7% | 26.9% |
| Daily physical restraints | 10.5% | 9.1% |

Source: Canadian Institute for Health Information

| Facility Fees for Extra Services | | | | | | |
|------------------------------------|----------|-----------------------------------|----------|--|--|--|
| Service | Included | Service | Included | | | |
| Personal cable monthly service | No | Personal internet monthly service | Yes | | | |
| Personal telephone monthly service | No | Other fees | | | | |

Source: Facility

Link to web page

http://www.vch.ca/locations-and-services/find-health-services/residential-care/north-and-west-vancouver-residential-care/cedarview-lodge/



See the residential care survey results for this facility – https://surveybcseniors.org/carehomeresults/central-city-lodge-vcha/

| Facility | Central City Lodge | | | | | |
|----------------------------------|--------------------------|--|---|--|--|--|
| Health authority | Vancouver Coastal | Regulation/ Legislation | Community Care & Assisted Living Act | | | |
| Street address | 415 West Pender St | Accredited | No | | | |
| City/postal code | Vancouver, BC V6B 1V2 | (Expiry date) Accreditation | | | | |
| Phone number | (604) 681-9111 | status | N/A | | | |
| Operator (name) | City Centre Care Society | Contact for complaints | Director of Operations | | | |
| Opened | 1993 | Phone number of complaint contact | (604) 639-8230 | | | |
| Councils | Resident only | C(1) | English, French, Spanish, Farsi, | | | |
| Meetings held | Regular Schedule | Current language(s) spoken by staff | Hindi, Japanese, Korean, Mandarin, Cantonese, Vietnamese, Tagalog, Punjabi, Greek | | | |
| Food services provided by: | Operator | Visitor parking (cost) | Yes (no fee) | | | |
| Food prepared and cooked on site | Yes | Personal spending account (comfort fund) | Yes | | | |

| Funding | |
|--|------|
| Funded nursing care hours per resident per day | 2.34 |
| Funded Allied Health hours per resident per day | 0.26 |
| Total 2015/16 funded direct care hours per resident per day | 2.60 |

Source: Health Authority

| Beds & Rooms | | | | | | |
|---|----------|----------------------|----------|--|--|--|
| Beds* | Quantity | Room Configuration** | Quantity | | | |
| Private beds (not publicly funded) | 0 | Private rooms | 84 | | | |
| Publicly funded beds (short- and long-term) | 100 | Semi-private rooms | 8 | | | |
| Total beds | 100 | Multi-person rooms | 0 | | | |

Central City Lodge QUICK FACTS continued

| Licensing (as of Dec 7, 2016) | | | | | | | |
|-----------------------------------|-----------------|-----------------|---|-------------------------------------|-----------------|-----------------|----------------------|
| Date of last licensing inspection | | 23 Feb 2016 | | Reason for licensing inspection | | Routine | |
| Complaints 2015-16 | | Quantity | | Complaints 2015-16 | | Quantity | |
| Number of licensing complaints | | | 1 Number substantiated licensing complaints | | 0 | | |
| Incidents 2015-16 | Total Number | Per 100 beds | BC Avg / 100 beds | | Total Number | Per 100 beds | BC Avg / 100 beds |
| Disease outbreak or occurrence | 0 | 0.0 | 0.7 | Medication error with adverse event | 0 | 0.0 | 0.2 |
| Abuse/neglect | 0 | 0.0 | 1.0 | Missing or wandering person | 7 | 7.0 | 1.6 |
| Fall with injury/Adverse event | 9 | 9.0 | 11.9 | Other injury | 3 | 3.0 | 1.6 |
| Food or other poisoning | 0 | 0.0 | 0.1 | Aggression between persons in care | 6 | 6.0 | 1.5 |

Source: Health Authority

| Care Services & Quality (Oct 1, 2015-Sept 30, 2016) | Facility | BC Avg |
|---|----------|--------|
| % of residents receiving physical therapy | 21.5% | 13.2% |
| % of residents receiving recreation therapy | 6.1% | 27.9% |
| % of residents receiving occupational therapy | 8.6% | 7.6% |
| % of residents diagnosed with depression | 38.9% | 23.9% |
| % of residents receiving depression medication | 56.2% | 47.8% |
| Taken antipsychotics without a diagnosis of psychosis | 26.5% | 26.9% |
| Daily physical restraints | 19.6% | 9.1% |

Source: Canadian Institute for Health Information

| Facility Fees for Extra Services | | | | | | |
|------------------------------------|----------|-----------------------------------|----------|--|--|--|
| Service | Included | Service | Included | | | |
| Personal cable monthly service | No | Personal internet monthly service | No | | | |
| Personal telephone monthly service | No | Other fees | | | | |

Source: Facility

Link to web page

http://www.vch.ca/locations-and-services/find-health-services/residential-care/vancouver-residential-care/central-city-lodge/

http://www.cccares.org/complex-care.html

Cerwydden Care Home QUICK FACTS *as of January 2017*

See the residential care survey results for this facility – https://surveybcseniors.org/carehomeresults/cerwydden-care-home-island/



| Facility | Cerwydden Care Home | | | | | |
|----------------------------------|---|--|---|--|--|--|
| Health authority | Vancouver Island | Regulation/ Legislation | Community Care & Assisted Living Act | | | |
| Street address | 3243 Cowichan Lake Rd | Accredited | J J | | | |
| City/postal code | Duncan, BC V9L 4B8 | (Expiry date) | Yes | | | |
| Phone number | (250) 746-4432 | Accreditation status | Info not available | | | |
| Operator (name) | 576437 BC Ltd/ Cerwydden Care Centre LLP | Contact for complaints | Info not available | | | |
| Opened | 2000 | Phone number of complaint contact | Info not available | | | |
| Councils | Separate Resident & Family | · | | | | |
| Meetings held | Regular Schedule | Current language(s) spoken by staff | Info not available | | | |
| Food services provided by: | Operator | Visitor parking (cost) | Info not available | | | |
| Food prepared and cooked on site | Yes | Personal spending account (comfort fund) | Info not available | | | |

| Funding | |
|--|-----------------------|
| Funded nursing care hours per resident per day | Info not available |
| Funded Allied Health hours per resident per day | Info not available |
| Total 2015/16 funded direct care hours per resident per day | 3.12 |

Source: Health Authority

| Beds & Rooms | | | | | | |
|---|----------|----------------------|----------|--|--|--|
| Beds* | Quantity | Room Configuration** | Quantity | | | |
| Private beds (not publicly funded) | 4 | Private rooms | 44 | | | |
| Publicly funded beds (short- and long-term) | 52 | Semi-private rooms | 6 | | | |
| Total beds | 56 | Multi-person rooms | 0 | | | |

Cerwydden Care Home QUICK FACTS continued

| Licensing (as of Dec 7, 2016) | | | | | | | |
|-----------------------------------|--------------------------------|-----------------|----------------------|---|-----------------|-----------------|----------------------|
| Date of last licensing inspection | | 16 Jun 2016 | | Reason for licensing inspection | | Complaint | |
| Complaints 2015-16 | | Quantity | | Complaints 2 | 2015-16 | | ntity |
| Number of licensing complaints | Number of licensing complaints | | 1 | Number substantiated licensing complaints | | 1 | |
| Incidents 2015-16 | Total Number | Per 100 beds | BC Avg / 100 beds | | Total Number | Per 100 beds | BC Avg / 100 beds |
| Disease outbreak or occurrence | 2 | 3.6 | 0.7 | Medication error with adverse event | 0 | 0.0 | 0.2 |
| Abuse/neglect | 1 | 1.8 | 1.0 | Missing or wandering person | 0 | 0.0 | 1.6 |
| Fall with injury/Adverse event | 9 | 16.1 | 11.9 | Other injury | 0 | 0.0 | 1.6 |
| Food or other poisoning | 0 | 0.0 | 0.1 | Aggression between persons in care | 0 | 0.0 | 1.5 |

Source: Health Authority

| Care Services & Quality (Oct 1, 2015-Sept 30, 2016) | Facility | BC Avg |
|---|----------|--------|
| % of residents receiving physical therapy | 12.4% | 13.2% |
| % of residents receiving recreation therapy | 74.0% | 27.9% |
| % of residents receiving occupational therapy | 6.4% | 7.6% |
| % of residents diagnosed with depression | 38.9% | 23.9% |
| % of residents receiving depression medication | 59.0% | 47.8% |
| Taken antipsychotics without a diagnosis of psychosis | 22.5% | 26.9% |
| Daily physical restraints | 20.2% | 9.1% |

Source: Canadian Institute for Health Information

| Facility Fees for Extra Services | | | | | | |
|------------------------------------|----------|-----------------------------------|----------|--|--|--|
| Service | Included | Service | Included | | | |
| Personal cable monthly service | No | Personal internet monthly service | No | | | |
| Personal telephone monthly service | No | Other fees | | | | |

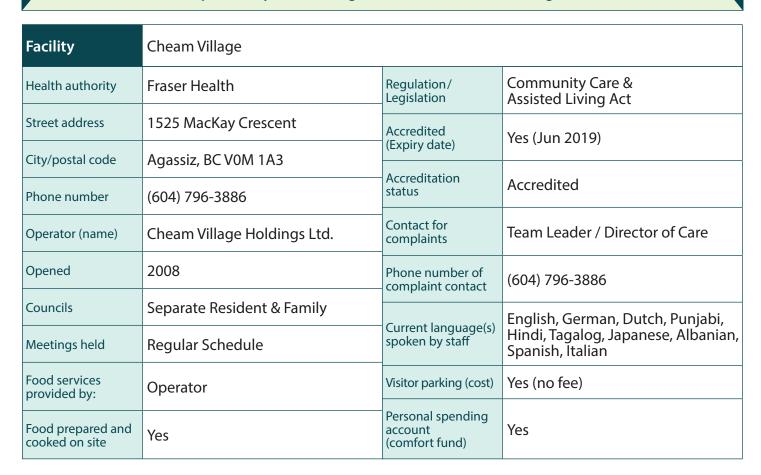
Source: Facility

Link to web page

http://www.viha.ca/hcc/residential/locations/cerwydden_care.htm



See the residential care survey results for this facility – https://surveybcseniors.org/carehomeresults/cheam-village-fha/



| Funding | |
|--|------|
| Funded nursing care hours per resident per day | 2.60 |
| Funded Allied Health hours per resident per day | 0.26 |
| Total 2015/16 funded direct care hours per resident per day | 2.87 |

Source: Health Authority

| Beds & Rooms | | | | | | |
|---|----------|----------------------|----------|--|--|--|
| Beds* | Quantity | Room Configuration** | Quantity | | | |
| Private beds (not publicly funded) | 11 | Private rooms | 68 | | | |
| Publicly funded beds (short- and long-term) | 57 | Semi-private rooms | 0 | | | |
| Total beds | 68 | Multi-person rooms | 0 | | | |

Cheam Village QUICK FACTS continued

| Licensing (as of Dec 7, 2016) | | | | | | | |
|-----------------------------------|-----------------|-----------------|----------------------|---|-----------------|-----------------|----------------------|
| Date of last licensing inspection | | 16 Sep 2016 | | Reason for licensing inspection | | Routine | |
| Complaints 2015-16 Quantity | | ntity | Complaints 2 | 015-16 | Qua | ntity | |
| Number of licensing complaints | | (|) | Number substantiated licensing complaints | | (| 0 |
| Incidents 2015-16 | Total Number | Per 100 beds | BC Avg / 100 beds | | Total Number | Per 100 beds | BC Avg / 100 beds |
| Disease outbreak or occurrence | 0 | 0.0 | 0.7 | Medication error with adverse event | 0 | 0.0 | 0.2 |
| Abuse/neglect | 0 | 0.0 | 1.0 | Missing or wandering person | 0 | 0.0 | 1.6 |
| Fall with injury/Adverse event | 4 | 5.9 | 11.9 | Other injury | 0 | 0.0 | 1.6 |
| Food or other poisoning | 0 | 0.0 | 0.1 | Aggression between persons in care | 0 | 0.0 | 1.5 |

Source: Health Authority

| Care Services & Quality (Oct 1, 2015-Sept 30, 2016) | Facility | BC Avg |
|---|----------|--------|
| % of residents receiving physical therapy | 6.2% | 13.2% |
| % of residents receiving recreation therapy | 82.2% | 27.9% |
| % of residents receiving occupational therapy | 0.0%* | 7.6% |
| % of residents diagnosed with depression | 7.3% | 23.9% |
| % of residents receiving depression medication | 28.1% | 47.8% |
| Taken antipsychotics without a diagnosis of psychosis | 2.5% | 26.9% |
| Daily physical restraints | 0.0%* | 9.1% |

Source: Canadian Institute for Health Information; * Zero indicates service is either not provided, or facility is not reporting data.

| Facility Fees for Extra Services | | | | | | |
|------------------------------------|----------|-----------------------------------|----------|--|--|--|
| Service | Included | Service | Included | | | |
| Personal cable monthly service | No | Personal internet monthly service | No | | | |
| Personal telephone monthly service | No | Other fees | | | | |

Source: Facility

Link to web page

http://www.fraserhealth.ca/find-us/residential-care-facilities/residential-care---chilliwack,-agassiz/cheam-village

http://www.valleycare.info/cheam.php



Chemainus Health Care Centre QUICK FACTS as of January 2017

See the residential care survey results for this facility – https://surveybcseniors.org/carehomeresults/chemainus-health-care-centre-island/



| Facility | Chemainus Health Care Centre | | | | | |
|----------------------------------|------------------------------|--|--------------------------|--|--|--|
| Health authority | Vancouver Island | Regulation/ Legislation | Hospital Act | | | |
| Street address | 9909 Esplande Street | Accredited | Vos (2019) | | | |
| City/postal code | Chemainus, BC V0R 1K0 | (Expiry date) | Yes (2018) | | | |
| Phone number | (250) 737-2040 | Accreditation status | Accredited | | | |
| Operator (name) | Vancouver Island Health | Contact for complaints | Manager | | | |
| Opened | 1994 | Phone number of | (250) 737-2040 ext 42231 | | | |
| Councils | Separate Resident & Family | complaint contact | (250) 757-2040 EXT 42251 | | | |
| Meetings held | Regular Schedule | Current language(s) spoken by staff | English, French, Tagalog | | | |
| Food services provided by: | Operator | Visitor parking (cost) | Yes (no fee) | | | |
| Food prepared and cooked on site | Yes | Personal spending account (comfort fund) | Yes | | | |

| Funding | |
|--|------|
| Funded nursing care hours per resident per day | 2.80 |
| Funded Allied Health hours per resident per day | 0.36 |
| Total 2015/16 funded direct care hours per resident per day | 3.16 |

Source: Health Authority

| Beds & Rooms | | | | | | |
|---|----------|----------------------|----------|--|--|--|
| Beds* | Quantity | Room Configuration** | Quantity | | | |
| Private beds (not publicly funded) | 0 | Private rooms | 55 | | | |
| Publicly funded beds (short- and long-term) | 75 | Semi-private rooms | 10 | | | |
| Total beds | 75 | Multi-person rooms | 0 | | | |

Chemainus Health Care Centre QUICK FACTS continued

| Licensing (as of Dec 7, 2016) | | | | | | | |
|-------------------------------|-----------------------|---------------------------------|-----------------------|--|--|--|--|
| Date of last inspection | 23 Aug 2016 | Reason for inspection | Follow-up | | | | |
| Incidents 2015-16 | Quantity | | | | | | |
| Serious adverse events | 2 | | | | | | |
| Complaints 2015-16 | Quantity | Complaints 2015-16 | Quantity | | | | |
| Number of complaints | Info not available | Number substantiated complaints | Info not available | | | | |

Source: Health Authority

| Care Services & Quality (Oct 1, 2015-Sept 30, 2016) | Facility | BC Avg |
|---|----------|--------|
| % of residents receiving physical therapy | 37.0% | 13.2% |
| % of residents receiving recreation therapy | 0.0%* | 27.9% |
| % of residents receiving occupational therapy | 2.3% | 7.6% |
| % of residents diagnosed with depression | 24.8% | 23.9% |
| % of residents receiving depression medication | 64.7% | 47.8% |
| Taken antipsychotics without a diagnosis of psychosis | 20.2% | 26.9% |
| Daily physical restraints | 1.7% | 9.1% |

Source: Canadian Institute for Health Information; * Zero indicates service is either not provided, or facility is not reporting data.

| Facility Fees for Extra Services | | | | | | |
|------------------------------------|----------|-----------------------------------|------------------------|--|--|--|
| Service | Included | Service | Included | | | |
| Personal cable monthly service | No | Personal internet monthly service | No | | | |
| Personal telephone monthly service | No | Other fees | Clothing labelling fee | | | |

Source: Facility

Link to web page

http://www.viha.ca/hcc/residential/locations/chemainus_health_care_centre.htm



See the residential care survey results for this facility – https://surveybcseniors.org/carehomeresults/cherington-place-fha/



| Funding | |
|--|------|
| Funded nursing care hours per resident per day | 2.47 |
| Funded Allied Health hours per resident per day | 0.31 |
| Total 2015/16 funded direct care hours per resident per day | 2.79 |

Source: Health Authority

| Beds & Rooms | | | | | | |
|---|----------|----------------------|----------|--|--|--|
| Beds* | Quantity | Room Configuration** | Quantity | | | |
| Private beds (not publicly funded) | 0 | Private rooms | 33 | | | |
| Publicly funded beds (short- and long-term) | 75 | Semi-private rooms | 21 | | | |
| Total beds | 75 | Multi-person rooms | 0 | | | |

Cherington Place QUICK FACTS continued

| Licensing (as of Dec 7, 2016) | | | | | | | |
|-----------------------------------|-----------------|-----------------|----------------------|---|-----------------|-----------------|----------------------|
| Date of last licensing inspection | | 29 Mar 2016 | | Reason for licensing inspection | | Routine | |
| Complaints 2 | 015-16 | Quantity | | Complaints 2 | 015-16 | Quantity | |
| Number of licensing complaints | | (|) | Number substantiated licensing complaints | | 0 | |
| Incidents 2015-16 | Total Number | Per 100 beds | BC Avg / 100 beds | | Total Number | Per 100 beds | BC Avg / 100 beds |
| Disease outbreak or occurrence | 0 | 0.0 | 0.7 | Medication error with adverse event | 0 | 0.0 | 0.2 |
| Abuse/neglect | 1 | 1.3 | 1.0 | Missing or wandering person | 0 | 0.0 | 1.6 |
| Fall with injury/Adverse event | 6 | 8.0 | 11.9 | Other injury | 0 | 0.0 | 1.6 |
| Food or other poisoning | 0 | 0.0 | 0.1 | Aggression between persons in care | | 0.0 | 1.5 |

Source: Health Authority

| Care Services & Quality (Oct 1, 2015-Sept 30, 2016) | Facility | BC Avg | |
|---|----------|--------|--|
| % of residents receiving physical therapy | 4.6% | 13.2% | |
| % of residents receiving recreation therapy | 23.3% | 27.9% | |
| % of residents receiving occupational therapy | 0.0%* | 7.6% | |
| % of residents diagnosed with depression | 13.6% | 23.9% | |
| % of residents receiving depression medication | 48.0% | 47.8% | |
| Taken antipsychotics without a diagnosis of psychosis | 16.1% | 26.9% | |
| Daily physical restraints | 9.8% | 9.1% | |

Source: Canadian Institute for Health Information; * Zero indicates service is either not provided, or facility is not reporting data.

| Facility Fees for Extra Services | | | | | | | |
|------------------------------------|----------|-----------------------------------|----------|--|--|--|--|
| Service | Included | Service | Included | | | | |
| Personal cable monthly service | No | Personal internet monthly service | No | | | | |
| Personal telephone monthly service | No | Other fees | | | | | |

Source: Facility

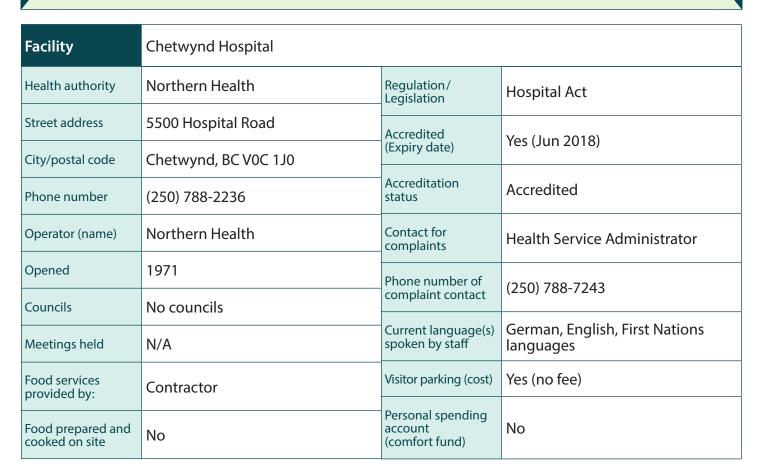
Link to web page

http://www.fraserhealth.ca/find-us/residential-care-facilities/residential-care---surrey,-white-rock/cherington-place

http://www.belvederebc.com/?page_id=22



Resident survey feedback on this facility – (Facility-level results for facilities with fewer than 10 respondents are not accessible)



| Funding | |
|--|-----------------------|
| Funded nursing care hours per resident per day | Info not available |
| Funded Allied Health hours per resident per day | Info not available |
| Total 2015/16 funded direct care hours per resident per day | Info not available |

Source: Health Authority

| Beds & Rooms | | | | | | |
|---|----------|----------------------|----------|--|--|--|
| Beds* | Quantity | Room Configuration** | Quantity | | | |
| Private beds (not publicly funded) | 0 | Private rooms | 7 | | | |
| Publicly funded beds (short- and long-term) | 7 | Semi-private rooms | 0 | | | |
| Total beds | 7 | Multi-person rooms | 0 | | | |

Chetwynd Hospital QUICK FACTS continued

| Licensing (as of Dec 7, 2016) | | | | | | | |
|-----------------------------------|-----------------|-----------------|----------------------|---|-----------------|-----------------------|----------------------|
| Date of last licensing inspection | | 21 Mar 2012 | | Reason for licensing inspection | | Routine | |
| Complaints 2 | 015-16 | Quantity | | Complaints 2 | 015-16 | Quantity | |
| Number of licensing complaints | | | not lable | Number cubetantiated licencing complaints | | Info not available | |
| Incidents 2015-16 | Total Number | Per 100 beds | BC Avg / 100 beds | | Total Number | Per 100 beds | BC Avg / 100 beds |
| Disease outbreak or occurrence | 0 | 0.0 | 0.7 | Medication error with adverse event | 0 | 14.3 | 0.2 |
| Abuse/neglect | 0 | 0.0 | 1.0 | Missing or wandering person | 0 | 0.0 | 1.6 |
| Fall with injury/Adverse event | 0 | 0.0 | 11.9 | Other injury | 0 | 0.0 | 1.6 |
| Food or other poisoning | 0 | 0.0 | 0.1 | Aggression between persons in care | 0 | 0.0 | 1.5 |

Source: Health Authority

| Care Services & Quality (Oct 1, 2015-Sept 30, 2016) | Facility | BC Avg |
|---|-----------------------|--------|
| % of residents receiving physical therapy | 0.0%* | 13.2% |
| % of residents receiving recreation therapy | 6.3% | 27.9% |
| % of residents receiving occupational therapy | 0.0%* | 7.6% |
| % of residents diagnosed with depression | 35.4% | 23.9% |
| % of residents receiving depression medication | 43.8% | 47.8% |
| Taken antipsychotics without a diagnosis of psychosis | 0.0%* | 26.9% |
| Daily physical restraints | Info not available | 9.1% |

Source: Canadian Institute for Health Information; * Zero indicates service is either not provided, or facility is not reporting data.

| Facility Fees for Extra Services | | | | | | | |
|------------------------------------|----------|-----------------------------------|----------|--|--|--|--|
| Service | Included | Service | Included | | | | |
| Personal cable monthly service | No | Personal internet monthly service | No | | | | |
| Personal telephone monthly service | No | Other fees | | | | | |

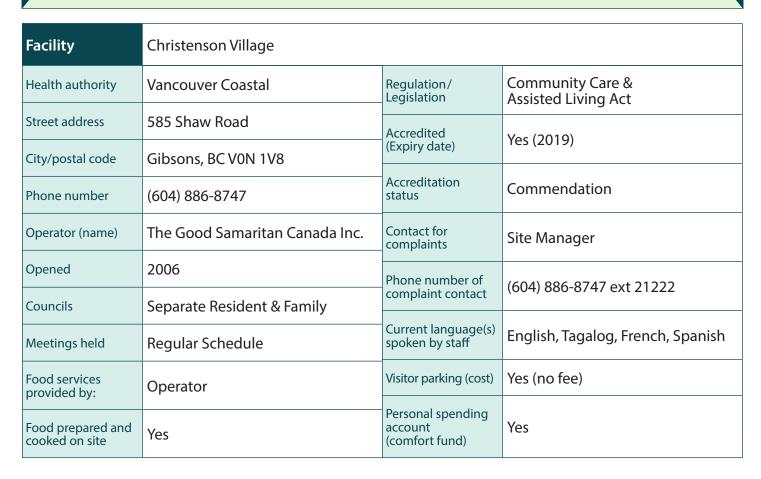
Source: Facility

Link to web page

https://northernhealth.ca/Your Health/Home and Community Care/Home and Community Care/Services/Residential Care/Residential Care/Residential



See the residential care survey results for this facility – https://surveybcseniors.org/carehomeresults/christenson-village-vcha/



| Funding | |
|--|------|
| Funded nursing care hours per resident per day | 2.97 |
| Funded Allied Health hours per resident per day | 0.21 |
| Total 2015/16 funded direct care hours per resident per day | 3.18 |

Source: Health Authority

| Beds & Rooms | | | | | | |
|---|----------|----------------------|----------|--|--|--|
| Beds* | Quantity | Room Configuration** | Quantity | | | |
| Private beds (not publicly funded) | 0 | Private rooms | 80 | | | |
| Publicly funded beds (short- and long-term) | 80 | Semi-private rooms | 0 | | | |
| Total beds | 80 | Multi-person rooms | 0 | | | |

Christenson Village QUICK FACTS continued

| Licensing (as of Dec 7, 2016) | | | | | | | | | |
|-----------------------------------|-----------------|-----------------|----------------------|---|-----------------|---|----------------------|---|---|
| Date of last licensing inspection | | 18 May 2016 | | Reason for licensing inspection | | Routine | | | |
| Complaints 2 | 015-16 | Quantity | | y Complaints 2015-16 | | Qua | ntity | | |
| Number of licensing complaints | | 1 N | | Number substantiated licensing complaints | | Number substantiated licensing complain | | (|) |
| Incidents 2015-16 | Total Number | Per 100 beds | BC Avg / 100 beds | | Total Number | Per 100 beds | BC Avg / 100 beds | | |
| Disease outbreak or occurrence | 0 | 0.0 | 0.7 | Medication error with adverse event | 1 | 1.3 | 0.2 | | |
| Abuse/neglect | 0 | 0.0 | 1.0 | Missing or wandering person | 0 | 0.0 | 1.6 | | |
| Fall with injury/Adverse event | 6 | 7.5 | 11.9 | Other injury | 3 | 3.8 | 1.6 | | |
| Food or other poisoning | 0 | 0.0 | 0.1 | Aggression between persons in care | 0 | 0.0 | 1.5 | | |

Source: Health Authority

| Care Services & Quality (Oct 1, 2015-Sept 30, 2016) | Facility | BC Avg |
|---|----------|--------|
| % of residents receiving physical therapy | 8.8% | 13.2% |
| % of residents receiving recreation therapy | 10.1% | 27.9% |
| % of residents receiving occupational therapy | 0.0%* | 7.6% |
| % of residents diagnosed with depression | 31.6% | 23.9% |
| % of residents receiving depression medication | 70.5% | 47.8% |
| Taken antipsychotics without a diagnosis of psychosis | 21.0% | 26.9% |
| Daily physical restraints | 4.4% | 9.1% |

Source: Canadian Institute for Health Information; * Zero indicates service is either not provided, or facility is not reporting data.

| Facility Fees for Extra Services | | | | | | |
|------------------------------------|----------|-----------------------------------|----------|--|--|--|
| Service | Included | Service | Included | | | |
| Personal cable monthly service | No | Personal internet monthly service | No | | | |
| Personal telephone monthly service | No | Other fees | | | | |

Source: Facility

Link to web page

http://www.vch.ca/locations- and -services/find-health-services/residential-care/sunshine-coast-residential-care/christenson-village/

https://gss.org/locations/christenson-village/

Columbia Garden Village QUICK FACTS as of January 2017

See the residential care survey results for this facility – https://surveybcseniors.org/carehomeresults/columbia-garden-village-iha/



| Facility | Columbia Garden Village | | | | | |
|----------------------------------|-----------------------------|--|---|--|--|--|
| Health authority | Interior Health | Regulation/ Legislation | Community Care & Assisted Living Act | | | |
| Street address | 800-10 Ave., Box 578 | Accredited | | | | |
| City/postal code | Invermere, BC V0A 1K0 | (Expiry date) | Yes (Oct 2018) | | | |
| Phone number | (250) 341-3350 | Accreditation status | Accredited | | | |
| Operator (name) | Golden Life Management Corp | Contact for complaints | Manager | | | |
| Opened | 2005 | Phone number of | (250) 341-3350 | | | |
| Councils | Resident only | complaint contact | (250) 541-5550 | | | |
| Meetings held | Regular Schedule | Current language(s) spoken by staff | English | | | |
| Food services provided by: | Operator | Visitor parking (cost) | Yes (no fee) | | | |
| Food prepared and cooked on site | Yes | Personal spending account (comfort fund) | Yes | | | |

| Funding | |
|--|------|
| Funded nursing care hours per resident per day | 2.80 |
| Funded Allied Health hours per resident per day | 0.35 |
| Total 2015/16 funded direct care hours per resident per day | 3.15 |

Source: Health Authority

| Beds & Rooms | | | | | | |
|---|----------|----------------------|----------|--|--|--|
| Beds* | Quantity | Room Configuration** | Quantity | | | |
| Private beds (not publicly funded) | 0 | Private rooms | 34 | | | |
| Publicly funded beds (short- and long-term) | 34 | Semi-private rooms | 0 | | | |
| Total beds | 34 | Multi-person rooms | 0 | | | |

Columbia Garden Village QUICK FACTS continued

| Licensing (as of Dec 7, 2016) | | | | | | | |
|-----------------------------------|-----------------|-----------------|----------------------|---|-----------------|-----------------|----------------------|
| Date of last licensing inspection | | 19 Jul 2016 | | Reason for licensing inspection | | Monitoring | |
| Complaints 2 | 015-16 | Quantity | | Complaints 2 | 015-16 | Qua | ntity |
| Number of licensing complaints | | 2 | 2 | Number substantiated licensing complaints | | nts 2 | |
| Incidents 2015-16 | Total Number | Per 100 beds | BC Avg / 100 beds | | Total Number | Per 100 beds | BC Avg / 100 beds |
| Disease outbreak or occurrence | 1 | 2.9 | 0.7 | Medication error with adverse event | 0 | 0.0 | 0.2 |
| Abuse/neglect | 3 | 8.8 | 1.0 | Missing or wandering person | 5 | 14.7 | 1.6 |
| Fall with injury/Adverse event | 6 | 17.6 | 11.9 | Other injury | 4 | 11.8 | 1.6 |
| Food or other poisoning | 2 | 5.9 | 0.1 | Aggression between persons in care | 1 | 2.9 | 1.5 |

Source: Health Authority

| Care Services & Quality (Oct 1, 2015-Sept 30, 2016) | Facility | BC Avg |
|---|----------|--------|
| % of residents receiving physical therapy | 15.0% | 13.2% |
| % of residents receiving recreation therapy | 6.4% | 27.9% |
| % of residents receiving occupational therapy | 0.0%* | 7.6% |
| % of residents diagnosed with depression | 23.5% | 23.9% |
| % of residents receiving depression medication | 41.2% | 47.8% |
| Taken antipsychotics without a diagnosis of psychosis | 9.6% | 26.9% |
| Daily physical restraints | 8.8% | 9.1% |

Source: Canadian Institute for Health Information; * Zero indicates service is either not provided, or facility is not reporting data.

| Facility Fees for Extra Services | | | | | | | |
|------------------------------------|----------|-----------------------------------|----------|--|--|--|--|
| Service | Included | Service | Included | | | | |
| Personal cable monthly service | No | Personal internet monthly service | No | | | | |
| Personal telephone monthly service | No | Other fees | | | | | |

Source: Facility

Link to web page

https://www.interiorhealth.ca/FindUs/_layouts/FindUs/service.aspx?svcloc=Columbia%20Garden%20Village http://goldenlifemanagement.ca/index.php/villages/columbia-garden-village/overview-2



Columbia House – Invermere District Hospital QUICK FACTS *as of January 2017*

See the residential care survey results for this facility – https://surveybcseniors.org/carehomeresults/columbia-house-invermere-district-hospital-iha/



| Facility | Columbia House – Invermere District Hospital | | | | | | |
|----------------------------------|--|--|---|--|--|--|--|
| Health authority | Interior Health | Regulation/ Legislation | Community Care & Assisted Living Act | | | | |
| Street address | 1030 - 10th Street | Accredited | | | | | |
| City/postal code | Invermere, BC V0A 1K0 | (Expiry date) | Yes | | | | |
| Phone number | (250) 342-2329 | Accreditation status | Accredited | | | | |
| Operator (name) | Interior Health | Contact for complaints | Resident Care Coordinator / Site Manager | | | | |
| Opened | 1994 | Phone number of | (250) 342-2350 | | | | |
| Councils | Separate Resident & Family | complaint contact | (230) 342-2330 | | | | |
| Meetings held | Regular Schedule | Current language(s) spoken by staff | English, French, German | | | | |
| Food services provided by: | Operator | Visitor parking (cost) | Yes (no fee) | | | | |
| Food prepared and cooked on site | Yes | Personal spending account (comfort fund) | Yes | | | | |

| Funding | |
|--|------|
| Funded nursing care hours per resident per day | 2.92 |
| Funded Allied Health hours per resident per day | 0.36 |
| Total 2015/16 funded direct care hours per resident per day | 3.28 |

Source: Health Authority

| Beds & Rooms | | | | |
|---|----------|----------------------|----------|--|
| Beds* | Quantity | Room Configuration** | Quantity | |
| Private beds (not publicly funded) | 0 | Private rooms | 35 | |
| Publicly funded beds (short- and long-term) | 35 | Semi-private rooms | 0 | |
| Total beds | 35 | Multi-person rooms | 0 | |

Columbia House – Invermere District Hospital QUICK FACTS continued

| Licensing (as of Dec 7, 2016) | | | | | | | |
|-----------------------------------|-----------------|-----------------|----------------------|---|-----------------|-----------------|----------------------|
| Date of last licensing inspection | | 06 Sep 2016 | | Reason for licensing inspection | | Monitoring | |
| Complaints 2 | 015-16 | 6 Quantity | | Complaints 2 | 015-16 | Qua | ntity |
| Number of licensing complaints | | 1 | 2 | Number substantiated licensing complaints | | 0 | |
| Incidents 2015-16 | Total Number | Per 100 beds | BC Avg / 100 beds | | Total Number | Per 100 beds | BC Avg / 100 beds |
| Disease outbreak or occurrence | 0 | 0.0 | 0.7 | Medication error with adverse event | 0 | 0.0 | 0.2 |
| Abuse/neglect | 1 | 2.9 | 1.0 | Missing or wandering person | 0 | 0.0 | 1.6 |
| Fall with injury/Adverse event | 1 | 2.9 | 11.9 | Other injury | 0 | 0.0 | 1.6 |
| Food or other poisoning | 0 | 0.0 | 0.1 | Aggression between persons in care | 0 | 0.0 | 1.5 |

Source: Health Authority

| Care Services & Quality (Oct 1, 2015-Sept 30, 2016) | Facility | BC Avg |
|---|----------|--------|
| % of residents receiving physical therapy | 34.1% | 13.2% |
| % of residents receiving recreation therapy | 28.1% | 27.9% |
| % of residents receiving occupational therapy | 2.6% | 7.6% |
| % of residents diagnosed with depression | 27.2% | 23.9% |
| % of residents receiving depression medication | 10.4% | 47.8% |
| Taken antipsychotics without a diagnosis of psychosis | 11.8% | 26.9% |
| Daily physical restraints | 13.8% | 9.1% |

Source: Canadian Institute for Health Information

| Facility Fees for Extra Services | | | | | |
|------------------------------------|----------|-----------------------------------|---------------------|--|--|
| Service | Included | Service | Included | | |
| Personal cable monthly service | Yes | Personal internet monthly service | No | | |
| Personal telephone monthly service | No | Other fees | Specialty equipment | | |

Source: Facility

Link to web page

https://www.interiorhealth.ca/FindUs/_layouts/FindUs/service.aspx?svcloc=Columbia%20House



See the residential care survey results for this facility – https://surveybcseniors.org/carehomeresults/columbia-view-lodge-iha/



| Funding | |
|--|------|
| Funded nursing care hours per resident per day | 2.89 |
| Funded Allied Health hours per resident per day | 0.30 |
| Total 2015/16 funded direct care hours per resident per day | 3.19 |

Source: Health Authority

| Beds & Rooms | | | | |
|---|----------|----------------------|----------|--|
| Beds* | Quantity | Room Configuration** | Quantity | |
| Private beds (not publicly funded) | 0 | Private rooms | 76 | |
| Publicly funded beds (short- and long-term) | 76 | Semi-private rooms | 0 | |
| Total beds | 76 | Multi-person rooms | 0 | |

Columbia View Lodge QUICK FACTS continued

| Licensing (as of Dec 7, 2016) | | | | | | | |
|-----------------------------------|-----------------|-----------------|----------------------|---|-----------------|-----------------|----------------------|
| Date of last licensing inspection | | 17 May 2016 | | Reason for licensing inspection | | Monitoring | |
| Complaints 2 | 015-16 | 5-16 Quantity | | Complaints 2 | 015-16 | Quantity | |
| Number of licensing complaints | | (|) | Number substantiated licensing complaints | | 0 | |
| Incidents 2015-16 | Total Number | Per 100 beds | BC Avg / 100 beds | | Total Number | Per 100 beds | BC Avg / 100 beds |
| Disease outbreak or occurrence | 2 | 2.6 | 0.7 | Medication error with adverse event | 0 | 0.0 | 0.2 |
| Abuse/neglect | 0 | 0.0 | 1.0 | Missing or wandering person | 1 | 1.3 | 1.6 |
| Fall with injury/Adverse event | 4 | 5.3 | 11.9 | Other injury | 1 | 1.3 | 1.6 |
| Food or other poisoning | 0 | 0.0 | 0.1 | Aggression between persons in care | 0 | 0.0 | 1.5 |

Source: Health Authority

| Care Services & Quality (Oct 1, 2015-Sept 30, 2016) | Facility | BC Avg |
|---|----------|--------|
| % of residents receiving physical therapy | 29.2% | 13.2% |
| % of residents receiving recreation therapy | 90.3% | 27.9% |
| % of residents receiving occupational therapy | 26.1% | 7.6% |
| % of residents diagnosed with depression | 45.7% | 23.9% |
| % of residents receiving depression medication | 70.0% | 47.8% |
| Taken antipsychotics without a diagnosis of psychosis | 16.2% | 26.9% |
| Daily physical restraints | 1.6% | 9.1% |

Source: Canadian Institute for Health Information

| Facility Fees for Extra Services | | | | | |
|------------------------------------|----------|-----------------------------------|----------|--|--|
| Service | Included | Service | Included | | |
| Personal cable monthly service | No | Personal internet monthly service | No | | |
| Personal telephone monthly service | No | Other fees | | | |

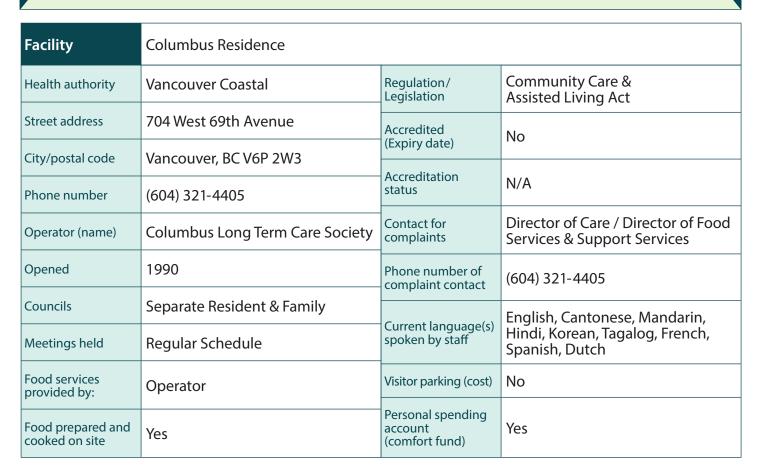
Source: Facility

Link to web page

 $https://www.interiorhealth.ca/FindUs/_layouts/FindUs/service.aspx?svcloc=Columbia\%20View\%20Lodge$



See the residential care survey results for this facility – https://surveybcseniors.org/carehomeresults/columbus-residence-vcha/



| Funding | |
|--|------|
| Funded nursing care hours per resident per day | 2.49 |
| Funded Allied Health hours per resident per day | 0.31 |
| Total 2015/16 funded direct care hours per resident per day | 2.80 |

Source: Health Authority

| Beds & Rooms | | | | |
|---|----------|----------------------|----------|--|
| Beds* | Quantity | Room Configuration** | Quantity | |
| Private beds (not publicly funded) | 0 | Private rooms | 74 | |
| Publicly funded beds (short- and long-term) | 76 | Semi-private rooms | 1 | |
| Total beds | 76 | Multi-person rooms | 0 | |

Columbus Residence QUICK FACTS continued

| Licensing (as of Dec 7, 2016) | | | | | | | | |
|-----------------------------------|-----------------|-----------------|----------------------|---|-----------------|-----------------|----------------------|--|
| Date of last licensing inspection | | | v 2015 | Reason for licensing inspection | | Follow-up | | |
| Complaints 2 | 015-16 | Qua | ntity | Complaints 2 | 015-16 | Qua | ntity | |
| Number of licensing complaints | | 1 | | Number substantiated licensing complaints | | 0 | | |
| Incidents 2015-16 | Total Number | Per 100 beds | BC Avg / 100 beds | | Total Number | Per 100 beds | BC Avg / 100 beds | |
| Disease outbreak or occurrence | 1 | 1.3 | 0.7 | Medication error with adverse event | 0 | 0.0 | 0.2 | |
| Abuse/neglect | 0 | 0.0 | 1.0 | Missing or wandering person | 5 | 6.6 | 1.6 | |
| Fall with injury/Adverse event | 2 | 2.6 | 11.9 | Other injury | 1 | 1.3 | 1.6 | |
| Food or other poisoning | 0 | 0.0 | 0.1 | Aggression between persons in care | 2 | 2.6 | 1.5 | |

Source: Health Authority

| Care Services & Quality (Oct 1, 2015-Sept 30, 2016) | Facility | BC Avg |
|---|----------|--------|
| % of residents receiving physical therapy | 12.7% | 13.2% |
| % of residents receiving recreation therapy | 75.6% | 27.9% |
| % of residents receiving occupational therapy | 0.0%* | 7.6% |
| % of residents diagnosed with depression | 21.1% | 23.9% |
| % of residents receiving depression medication | 39.5% | 47.8% |
| Taken antipsychotics without a diagnosis of psychosis | 26.3% | 26.9% |
| Daily physical restraints | 21.6% | 9.1% |

Source: Canadian Institute for Health Information; * Zero indicates service is either not provided, or facility is not reporting data.

| Facility Fees for Extra Services | | | | | | |
|------------------------------------|----------|-----------------------------------|----------|--|--|--|
| Service | Included | Service | Included | | | |
| Personal cable monthly service | No | Personal internet monthly service | No | | | |
| Personal telephone monthly service | No | Other fees | | | | |

Source: Facility

Link to web page

http://www.vch.ca/locations-and-services/find-health-services/residential-care/vancouver-residential-care/columbus-residence/

Comox Valley Seniors Village QUICK FACTS as of January 2017

See the residential care survey results for this facility – https://surveybcseniors.org/carehomeresults/comox-valley-seniors-village-island/



| Facility | Comox Valley Seniors Village | | | |
|----------------------------------|------------------------------|--|---|--|
| Health authority | Vancouver Island | Regulation/ Legislation | Community Care & Assisted Living Act | |
| Street address | 4640 Headquarters Rd. | Accredited | Vos (Fab 2019) | |
| City/postal code | Courtenay, BC V9N 7J3 | (Expiry date) | Yes (Feb 2018) | |
| Phone number | (250) 331-1183 | Accreditation status | Accredited | |
| Operator (name) | Retirement Concepts | Contact for complaints | General Manager | |
| Opened | 2009 | Phone number of | (250) 331-4102 | |
| Councils | Separate Resident & Family | complaint contact | (250) 551-4102 | |
| Meetings held | Scheduled as needed | Current language(s) spoken by staff | English, French, Filipino, German | |
| Food services provided by: | Operator | Visitor parking (cost) | Yes (no fee) | |
| Food prepared and cooked on site | Yes | Personal spending account (comfort fund) | Yes | |

| Funding | |
|--|-----------------------|
| Funded nursing care hours per resident per day | Info not available |
| Funded Allied Health hours per resident per day | Info not available |
| Total 2015/16 funded direct care hours per resident per day | 3.14 |

Source: Health Authority

| Beds & Rooms | | | | |
|---|----------|----------------------|----------|--|
| Beds* | Quantity | Room Configuration** | Quantity | |
| Private beds (not publicly funded) | 16 | Private rooms | 128 | |
| Publicly funded beds (short- and long-term) | 120 | Semi-private rooms | 4 | |
| Total beds | 136 | Multi-person rooms | 0 | |

Comox Valley Seniors Village QUICK FACTS continued

| Licensing (as of Dec 7, 2016) | | | | | | | |
|-----------------------------------|-----------------|-----------------|----------------------|-------------------------------------|-----------------|-----------------|----------------------|
| Date of last licensing inspection | | | t 2016 | Reason for licensing inspection | | Routine | |
| Complaints 2015-16 | | Qua | ntity | Complaints 2 | 015-16 | Qua | ntity |
| Number of licensing complaints | | 7 | 7 | Number substantiated licensing com | plaints | 3 | 3 |
| Incidents 2015-16 | Total Number | Per 100 beds | BC Avg / 100 beds | | Total Number | Per 100 beds | BC Avg / 100 beds |
| Disease outbreak or occurrence | 1 | 0.7 | 0.7 | Medication error with adverse event | 0 | 0.0 | 0.2 |
| Abuse/neglect 3 | | 2.2 | 1.0 | Missing or wandering person | 3 | 2.2 | 1.6 |
| Fall with injury/Adverse event 17 | | 12.5 | 11.9 | Other injury | 0 | 0.0 | 1.6 |
| Food or other poisoning | 0 | 0.0 | 0.1 | Aggression between persons in care | 0 | 0.0 | 1.5 |

Source: Health Authority

| Care Services & Quality (Oct 1, 2015-Sept 30, 2016) | Facility | BC Avg |
|---|----------|--------|
| % of residents receiving physical therapy | 11.5% | 13.2% |
| % of residents receiving recreation therapy | 29.4% | 27.9% |
| % of residents receiving occupational therapy | 0.4% | 7.6% |
| % of residents diagnosed with depression | 26.4% | 23.9% |
| % of residents receiving depression medication | 51.5% | 47.8% |
| Taken antipsychotics without a diagnosis of psychosis | 35.2% | 26.9% |
| Daily physical restraints | 17.3% | 9.1% |

Source: Canadian Institute for Health Information

| Facility Fees for Extra Services | | | | | |
|------------------------------------|----------|-----------------------------------|------------------------|--|--|
| Service | Included | Service | Included | | |
| Personal cable monthly service | Yes | Personal internet monthly service | No | | |
| Personal telephone monthly service | No | Other fees | Clothing labelling fee | | |

Source: Facility

Link to web page

http://www.viha.ca/hcc/residential/locations/comox_valley_seniors_village.htm



Cormorant Island Health Centre QUICK FACTS as of January 2017

Resident survey feedback on this facility – (Facility-level results for facilities with fewer than 10 respondents are not accessible)



| Facility | Cormorant Island Health Centre | | | | |
|----------------------------------|--------------------------------|--|--------------------------|--|--|
| Health authority | Vancouver Island | Regulation/ Legislation | Hospital Act | | |
| Street address | 49 School Road | Accredited | Vos (Apr 2019) | | |
| City/postal code | Alert Bay, BC V0N 1A0 | (Expiry date) | Yes (Apr 2018) | | |
| Phone number | (250) 974-5585 | Accreditation status | Accredited | | |
| Operator (name) | Vancouver Island Health | Contact for complaints | Clinical Nurse Leader | | |
| Opened | 2000 | Phone number of | (250) 974-5585 ext 66323 | | |
| Councils | Combined Resident & Family | complaint contact | (230) 974-3363 ext 00323 | | |
| Meetings held | Scheduled as needed | Current language(s) spoken by staff | English, Kwakwala | | |
| Food services provided by: | Operator | Visitor parking (cost) | Yes (no fee) | | |
| Food prepared and cooked on site | Yes | Personal spending account (comfort fund) | Yes | | |

| Funding | |
|--|------|
| Funded nursing care hours per resident per day | 3.05 |
| Funded Allied Health hours per resident per day | 0.75 |
| Total 2015/16 funded direct care hours per resident per day | 3.79 |

Source: Health Authority

| Beds & Rooms | | | | | |
|---|----------|----------------------|----------|--|--|
| Beds* | Quantity | Room Configuration** | Quantity | | |
| Private beds (not publicly funded) | 0 | Private rooms | 10 | | |
| Publicly funded beds (short- and long-term) | 10 | Semi-private rooms | 0 | | |
| Total beds | 10 | Multi-person rooms | 0 | | |

Cormorant Island Health Centre QUICK FACTS continued

| Licensing (as of Dec 7, 2016) | | | | | |
|-------------------------------|-----------------------|---------------------------------|-----------------------|--|--|
| Date of last inspection | 07 Jul 2016 | Reason for inspection | Routine | | |
| Incidents 2015-16 | Quantity | | | | |
| Serious adverse events | 1 | | | | |
| Complaints 2015-16 | Quantity | Complaints 2015-16 | Quantity | | |
| Number of complaints | Info not available | Number substantiated complaints | Info not available | | |

Source: Health Authority

| Care Services & Quality (Oct 1, 2015-Sept 30, 2016) | Facility | BC Avg |
|---|----------|--------|
| % of residents receiving physical therapy | 0.0%* | 13.2% |
| % of residents receiving recreation therapy | 0.0%* | 27.9% |
| % of residents receiving occupational therapy | 0.0%* | 7.6% |
| % of residents diagnosed with depression | 25.0% | 23.9% |
| % of residents receiving depression medication | 45.0% | 47.8% |
| Taken antipsychotics without a diagnosis of psychosis | | 26.9% |
| Daily physical restraints | 9.1% | 9.1% |

Source: Canadian Institute for Health Information; * Zero indicates service is either not provided, or facility is not reporting data.

| Facility Fees for Extra Services | | | | | |
|------------------------------------|----------|-----------------------------------|----------|--|--|
| Service | Included | Service | Included | | |
| Personal cable monthly service | No | Personal internet monthly service | No | | |
| Personal telephone monthly service | No | Other fees | | | |

Source: Facility

Link to web page

http://www.viha.ca/hcc/residential/locations/cormorant_island_health_centre.htm

Cottonwoods Care Centre QUICK FACTS as of January 2017

See the residential care survey results for this facility – https://surveybcseniors.org/carehomeresults/cottonwoods-care-centre-iha/



| Facility | Cottonwoods Care Centre | | | | |
|----------------------------------|-------------------------------------|--|---|--|--|
| Health authority | Interior Health | Regulation/ Legislation | Hospital Act | | |
| Street address | 2255 Ethel Street | Accredited (Expiry date) | Yes (Dec 2019) | | |
| City/postal code | Kelowna, BC V1Y 2Z9 | Accreditation | Accredited | | |
| Phone number | (250) 862-4100 | status | Accredited | | |
| Operator (name) | Interior Health | Contact for complaints | Patient Care Quality Office | | |
| Opened | 1979 | Phone number of complaint contact | 1-877-442-2001 | | |
| Councils | Combined Resident & Family Councils | Current language(s) | English, French, German, Spanish, Italian, Mandarin, Punjabi, Cantonese, Russian, | | |
| Meetings held | Regular Schedule | spoken by staff | Vietnamese, Thai, Korean, Japanese, Croatian | | |
| Food services provided by: | Operator | Visitor parking (cost) | Yes (no fee) | | |
| Food prepared and cooked on site | Yes | Personal spending account (comfort fund) | Yes | | |

| Funding | |
|--|------|
| Funded nursing care hours per resident per day | 2.86 |
| Funded Allied Health hours per resident per day | 0.34 |
| Total 2015/16 funded direct care hours per resident per day | 3.20 |

Source: Health Authority

| Beds & Rooms | | | | | |
|---|----------|----------------------|----------|--|--|
| Beds* | Quantity | Room Configuration** | Quantity | | |
| Private beds (not publicly funded) | 0 | Private rooms | 34 | | |
| Publicly funded beds (short- and long-term) | 213 | Semi-private rooms | 29 | | |
| Total beds | 213 | Multi-person rooms | 33 | | |

Cottonwoods Care Centre QUICK FACTS continued

| Licensing (as of Dec 7, 2016) | | | | | | | |
|-----------------------------------|-----------------|-----------------|----------------------|-------------------------------------|-----------------|-----------------|----------------------|
| Date of last licensing inspection | | | c 2015 | Reason for licensing inspection | | Monitoring | |
| Complaints 2015-16 | | Quantity | | Complaints 2015-16 | | Quantity | |
| Number of licensing complaints | | (|) | Number substantiated licensing com | plaints | (|) |
| Incidents 2015-16 | Total Number | Per 100 beds | BC Avg / 100 beds | | Total Number | Per 100 beds | BC Avg / 100 beds |
| Disease outbreak or occurrence | 2 | 0.9 | 0.7 | Medication error with adverse event | 1 | 0.5 | 0.2 |
| Abuse/neglect | 2 | 0.9 | 1.0 | Missing or wandering person | 32 | 15.0 | 1.6 |
| Fall with injury/Adverse event | 29 | 13.6 | 11.9 | Other injury | 12 | 5.6 | 1.6 |
| Food or other poisoning | 1 | 0.5 | 0.1 | Aggression between persons in care | 1 | 0.5 | 1.5 |

Source: Health Authority

| Care Services & Quality (Oct 1, 2015-Sept 30, 2016) | Facility | BC Avg |
|---|----------|--------|
| % of residents receiving physical therapy | 3.0% | 13.2% |
| % of residents receiving recreation therapy | 33.9% | 27.9% |
| % of residents receiving occupational therapy | 32.7% | 7.6% |
| % of residents diagnosed with depression | 29.7% | 23.9% |
| % of residents receiving depression medication | 53.5% | 47.8% |
| Taken antipsychotics without a diagnosis of psychosis | 26.9% | 26.9% |
| Daily physical restraints | 6.3% | 9.1% |

Source: Canadian Institute for Health Information

| Facility Fees for Extra Services | | | | | | |
|------------------------------------|----------|-----------------------------------|----------|--|--|--|
| Service | Included | Service | Included | | | |
| Personal cable monthly service | No | Personal internet monthly service | No | | | |
| Personal telephone monthly service | No | Other fees | | | | |

Source: Facility

Link to web page

 $https://www.interior health.ca/FindUs/_layouts/FindUs/service.aspx?svcloc=Cottonwoods\%20 Care\%20 Centre with the control of the control of$



See the residential care survey results for this facility – https://surveybcseniors.org/carehomeresults/creekside-landing-iha/



| Funding | | | | |
|--|------|--|--|--|
| Funded nursing care hours per resident per day | 2.80 | | | |
| Funded Allied Health hours per resident per day | 0.35 | | | |
| Total 2015/16 funded direct care hours per resident per day | 3.15 | | | |

Source: Health Authority

| Beds & Rooms | | | | | | |
|---|----------|----------------------|----------|--|--|--|
| Beds* | Quantity | Room Configuration** | Quantity | | | |
| Private beds (not publicly funded) | 0 | Private rooms | 70 | | | |
| Publicly funded beds (short- and long-term) | 70 | Semi-private rooms | 0 | | | |
| Total beds | 70 | Multi-person rooms | 0 | | | |

Creekside Landing QUICK FACTS continued

| Licensing (as of Dec 7, 2016) | | | | | | | |
|-----------------------------------|------------------|-----------------|---------------------------------|-------------------------------------|-----------------|-----------------|----------------------|
| Date of last licensing inspection | 13 Sep 2016 | | Reason for licensing inspection | | Monitoring | | |
| Complaints 2 | 2015-16 Quantity | | ntity | Complaints 2015-16 | | Quantity | |
| Number of licensing complaints | | (|) | Number substantiated licensing com | olaints | (| 0 |
| Incidents 2015-16 | Total Number | Per 100 beds | BC Avg / 100 beds | | Total Number | Per 100 beds | BC Avg / 100 beds |
| Disease outbreak or occurrence | 1 | 1.4 | 0.7 | Medication error with adverse event | 0 | 0.0 | 0.2 |
| Abuse/neglect | 2 | 2.9 | 1.0 | Missing or wandering person | 1 | 1.4 | 1.6 |
| Fall with injury/Adverse event | 10 | 14.3 | 11.9 | Other injury | 1 | 1.4 | 1.6 |
| Food or other poisoning | 0 | 0.0 | 0.1 | Aggression between persons in care | 0 | 0.0 | 1.5 |

Source: Health Authority

| Care Services & Quality (Oct 1, 2015-Sept 30, 2016) | Facility | BC Avg |
|---|----------|--------|
| % of residents receiving physical therapy | 25.4% | 13.2% |
| % of residents receiving recreation therapy | 8.1% | 27.9% |
| % of residents receiving occupational therapy | 6.7% | 7.6% |
| % of residents diagnosed with depression | 51.1% | 23.9% |
| % of residents receiving depression medication | 63.4% | 47.8% |
| Taken antipsychotics without a diagnosis of psychosis | 28.2% | 26.9% |
| Daily physical restraints | 0.0% | 9.1% |

Source: Canadian Institute for Health Information-

| Facility Fees for Extra Services | | | | | | |
|------------------------------------|----------|-----------------------------------|----------|--|--|--|
| Service | Included | Service | Included | | | |
| Personal cable monthly service | No | Personal internet monthly service | No | | | |
| Personal telephone monthly service | No | Other fees | | | | |

Source: Facility

Link to web page

https://www.interiorhealth.ca/FindUs/_layouts/FindUs/service.aspx?svcloc=Creekside%20Landing http://www.kaigo.ca/community/creekside-landing/



See the residential care survey results for this facility – https://surveybcseniors.org/carehomeresults/crescent-gardens-fha/

| Facility | Crescent Gardens | | | | |
|----------------------------------|----------------------------|--|---|--|--|
| Health authority | Fraser Health | Regulation/ Legislation | Community Care & Assisted Living Act | | |
| Street address | 1222 King George Hwy | Accredited | | | |
| City/postal code | Surrey, BC V4A 9W6 | (Expiry date) | Yes (Nov 2018) | | |
| Phone number | (604) 541-8861 | Accreditation status | Info not available | | |
| Operator (name) | Chartwell Retirement Homes | Contact for complaints | Gordon Sarkissi | | |
| Opened | 1997 | Phone number of | (604) 541-6712 | | |
| Councils | Separate Resident & Family | complaint contact | (004) 541-0712 | | |
| Meetings held | Regular Schedule | Current language(s) spoken by staff | English | | |
| Food services provided by: | Operator | Visitor parking (cost) | Yes (no fee) | | |
| Food prepared and cooked on site | Yes | Personal spending account (comfort fund) | Yes | | |

| Funding | |
|--|------|
| Funded nursing care hours per resident per day | 2.47 |
| Funded Allied Health hours per resident per day | 0.31 |
| Total 2015/16 funded direct care hours per resident per day | 2.79 |

Source: Health Authority

| Beds & Rooms | | | | | |
|---|----------|----------------------|----------|--|--|
| Beds* | Quantity | Room Configuration** | Quantity | | |
| Private beds (not publicly funded) | 22 | Private rooms | 69 | | |
| Publicly funded beds (short- and long-term) | 53 | Semi-private rooms | 3 | | |
| Total beds | 75 | Multi-person rooms | 0 | | |

Crescent Gardens QUICK FACTS continued

| Licensing (as of Dec 7, 2016) | | | | | | | |
|-----------------------------------|------------------|-----------------|----------------------|---|-----------------|-----------------|----------------------|
| Date of last licensing inspection | | 26 Apr 2016 | | Reason for licensing inspection | | Complaint | |
| Complaints 2 | 2015-16 Quantity | | ntity | Complaints 2 | 015-16 | Qua | ntity |
| Number of licensing complaints | | 3 | 3 | Number substantiated licensing complaints | | nts 0 | |
| Incidents 2015-16 | Total Number | Per 100 beds | BC Avg / 100 beds | | Total Number | Per 100 beds | BC Avg / 100 beds |
| Disease outbreak or occurrence | 0 | 0.0 | 0.7 | Medication error with adverse event | 0 | 0.0 | 0.2 |
| Abuse/neglect | 0 | 0.0 | 1.0 | Missing or wandering person | 1 | 1.3 | 1.6 |
| Fall with injury/Adverse event | 11 | 14.3 | 11.9 | Other injury | 1 | 1.3 | 1.6 |
| Food or other poisoning | 0 | 0.0 | 0.1 | Aggression between persons in care | 0 | 0.0 | 1.5 |

Source: Health Authority

| Care Services & Quality (Oct 1, 2015-Sept 30, 2016) | Facility | BC Avg |
|---|----------|--------|
| % of residents receiving physical therapy | 4.9% | 13.2% |
| % of residents receiving recreation therapy | 3.3% | 27.9% |
| % of residents receiving occupational therapy | 0.0%* | 7.6% |
| % of residents diagnosed with depression | 6.7% | 23.9% |
| % of residents receiving depression medication | 37.7% | 47.8% |
| Taken antipsychotics without a diagnosis of psychosis | 10.0% | 26.9% |
| Daily physical restraints | 3.8% | 9.1% |

Source: Canadian Institute for Health Information; * Zero indicates service is either not provided, or facility is not reporting data.

| Facility Fees for Extra Services | | | | | |
|------------------------------------|----------|-----------------------------------|----------|--|--|
| Service | Included | Service | Included | | |
| Personal cable monthly service | No | Personal internet monthly service | No | | |
| Personal telephone monthly service | No | Other fees | | | |

Source: Facility

Link to web page

http://www.fraserhealth.ca/find-us/residential-care-facilities/residential-care---surrey,-white-rock/crescent-gardens



See the residential care survey results for this facility – https://surveybcseniors.org/carehomeresults/crest-view-village-iha/

| Facility | Crest View Village | | | | | | |
|----------------------------------|-----------------------------|--|---|--|--|--|--|
| Health authority | Interior Health | Regulation/ Legislation | Community Care & Assisted Living Act | | | | |
| Street address | 800 Cavell Street | Accredited | Vos (Ost 2010) | | | | |
| City/postal code | Creston, BC V0B 1G0 | (Expiry date) | Yes (Oct 2018) | | | | |
| Phone number | (250) 428-9986 | Accreditation status | Accredited | | | | |
| Operator (name) | Golden Life Management Corp | Contact for complaints | Director of Care / Community Manager | | | | |
| Opened | 2005 | Phone number of complaint contact | (250) 428-9986 ext 203 | | | | |
| Councils | Separate Resident & Family | | | | | | |
| Meetings held | Regular Schedule | Current language(s) spoken by staff | English | | | | |
| Food services provided by: | Operator | Visitor parking (cost) | Yes (no fee) | | | | |
| Food prepared and cooked on site | Yes | Personal spending account (comfort fund) | Yes | | | | |

| Funding | |
|--|------|
| Funded nursing care hours per resident per day | 2.80 |
| Funded Allied Health hours per resident per day | 0.35 |
| Total 2015/16 funded direct care hours per resident per day | 3.15 |

Source: Health Authority

| Beds & Rooms | | | | | |
|---|----------|----------------------|----------|--|--|
| Beds* | Quantity | Room Configuration** | Quantity | | |
| Private beds (not publicly funded) | 2 | Private rooms | 32 | | |
| Publicly funded beds (short- and long-term) | 30 | Semi-private rooms | 0 | | |
| Total beds | 32 | Multi-person rooms | 0 | | |

Crest View Village QUICK FACTS *continued*

| Licensing (as of Dec 7, 2016) | | | | | | | |
|-----------------------------------|----------------------------|-----------------|----------------------|---|-----------------|-----------------|----------------------|
| Date of last licensing inspection | | 10 Aug 2016 | | Reason for licensing inspection | | Monitoring | |
| Complaints 2 | 2015-16 Quantity Complaint | | Complaints 2 | 015-16 | Qua | ntity | |
| Number of licensing complaints | | | 1 | Number substantiated licensing complaints | | nts 0 | |
| Incidents 2015-16 | Total Number | Per 100 beds | BC Avg / 100 beds | | Total Number | Per 100 beds | BC Avg / 100 beds |
| Disease outbreak or occurrence | 0 | 0.0 | 0.7 | Medication error with adverse event | 0 | 0.0 | 0.2 |
| Abuse/neglect | 4 | 12.5 | 1.0 | Missing or wandering person | 2 | 6.3 | 1.6 |
| Fall with injury/Adverse event | 6 | 18.8 | 11.9 | Other injury | 0 | 0.0 | 1.6 |
| Food or other poisoning | 0 | 0.0 | 0.1 | Aggression between persons in care | 0 | 0.0 | 1.5 |

Source: Health Authority

| Care Services & Quality (Oct 1, 2015-Sept 30, 2016) | Facility | BC Avg |
|---|----------|--------|
| % of residents receiving physical therapy | 16.8% | 13.2% |
| % of residents receiving recreation therapy | 29.2% | 27.9% |
| % of residents receiving occupational therapy | 22.6% | 7.6% |
| % of residents diagnosed with depression | 44.5% | 23.9% |
| % of residents receiving depression medication | 46.0% | 47.8% |
| Taken antipsychotics without a diagnosis of psychosis | 25.7% | 26.9% |
| Daily physical restraints | 12.2% | 9.1% |

Source: Canadian Institute for Health Information

| Facility Fees for Extra Services | | | | | | |
|------------------------------------|----------|-----------------------------------|----------|--|--|--|
| Service | Included | Service | Included | | | |
| Personal cable monthly service | No | Personal internet monthly service | No | | | |
| Personal telephone monthly service | No | Other fees | | | | |

Source: Facility

Link to web page

https://www.interiorhealth.ca/FindUs/_layouts/FindUs/service.aspx?svcloc=Crest%20View%20Care%20Village http://goldenlifemanagement.ca/index.php/villages/crest-view-village/overview-3



See the residential care survey results for this facility – https://surveybcseniors.org/carehomeresults/cumberland-lodge-island/



| Funding | |
|--|------|
| Funded nursing care hours per resident per day | 2.81 |
| Funded Allied Health hours per resident per day | 0.31 |
| Total 2015/16 funded direct care hours per resident per day | 3.12 |

Personal spending

(comfort fund)

Yes

account

Source: Health Authority

Food prepared and

cooked on site

Yes

| Beds & Rooms | | | | | |
|---|----------|----------------------|----------|--|--|
| Beds* | Quantity | Room Configuration** | Quantity | | |
| Private beds (not publicly funded) | 0 | Private rooms | 40 | | |
| Publicly funded beds (short- and long-term) | 66 | Semi-private rooms | 13 | | |
| Total beds | 66 | Multi-person rooms | 0 | | |

Cumberland Lodge QUICK FACTS continued

| Licensing (as of Dec 7, 2016) | | | | | | | |
|-----------------------------------|-----------------|-----------------|-----------------------|---|-----------------|-----------------|----------------------|
| Date of last licensing inspection | | 4 Aug | 2016 | Reason for licensing inspection | | Follo | w-up |
| Complaints 2 | 015-16 | Qua | uantity Complaints 20 | | 015-16 | Quantity | |
| Number of licensing complaints | | 4 | 4 | Number substantiated licensing complaints | | 3 | |
| Incidents 2015-16 | Total Number | Per 100 beds | BC Avg / 100 beds | | Total Number | Per 100 beds | BC Avg / 100 beds |
| Disease outbreak or occurrence | 1 | 1.5 | 0.7 | Medication error with adverse event | 0 | 0.0 | 0.2 |
| Abuse/neglect | 0 | 0.0 | 1.0 | Missing or wandering person | 0 | 0.0 | 1.6 |
| Fall with injury/Adverse event | 9 | 13.6 | 11.9 | Other injury | 0 | 0.0 | 1.6 |
| Food or other poisoning | 0 | 0.0 | 0.1 | Aggression between persons in care | 0 | 0.0 | 1.5 |

Source: Health Authority

| Care Services & Quality (Oct 1, 2015-Sept 30, 2016) | Facility | BC Avg |
|---|----------|--------|
| % of residents receiving physical therapy | 27.1% | 13.2% |
| % of residents receiving recreation therapy | 51.1% | 27.9% |
| % of residents receiving occupational therapy | 1.9% | 7.6% |
| % of residents diagnosed with depression | 46.7% | 23.9% |
| % of residents receiving depression medication | 59.3% | 47.8% |
| Taken antipsychotics without a diagnosis of psychosis | 36.4% | 26.9% |
| Daily physical restraints | 19.8% | 9.1% |

Source: Canadian Institute for Health Information

| Facility Fees for Extra Services | | | | | | |
|------------------------------------|----------|-----------------------------------|--------------------|--|--|--|
| Service | Included | Service | Included | | | |
| Personal cable monthly service | No | Personal internet monthly service | No | | | |
| Personal telephone monthly service | No | Other fees | Clothing labelling | | | |

Source: Facility

Link to web page

http://www.viha.ca/hcc/residential/locations/cumberland_lodge.htm

Czorny Alzheimer Centre QUICK FACTS as of January 2017

See the residential care survey results for this facility – https://surveybcseniors.org/carehomeresults/czorny-alzheimer-centre-fha/



| Facility | Czorny Alzheimer Centre | | | | | |
|----------------------------------|-------------------------|--|---|--|--|--|
| Health authority | Fraser Health | Regulation/ Legislation | Hospital Act | | | |
| Street address | 16850 66th Avenue | Accredited | Vos (Oct 2019) | | | |
| City/postal code | Surrey, BC V3S 5M1 | (Expiry date) | Yes (Oct 2018) | | | |
| Phone number | (604) 575-6700 | Accreditation status | Accredited | | | |
| Operator (name) | Fraser Health | Contact for complaints | Manager / Resident Care Coordinator | | | |
| Opened | 2007 | Phone number of | (604) 575-6700 | | | |
| Councils | No Councils | complaint contact | (004) 373-0700 | | | |
| Meetings held | N/A | Current language(s) spoken by staff | English, Filipino, Punjabi, Hindi, Cantonese, Mandarin, French | | | |
| Food services provided by: | Operator | Visitor parking (cost) | Yes (no fee) | | | |
| Food prepared and cooked on site | Yes | Personal spending account (comfort fund) | Yes | | | |

| Funding | |
|--|------|
| Funded nursing care hours per resident per day | 3.20 |
| Funded Allied Health hours per resident per day | 0.29 |
| Total 2015/16 funded direct care hours per resident per day | 3.49 |

Source: Health Authority

| Beds & Rooms | | | | | |
|---|----------|----------------------|----------|--|--|
| Beds* | Quantity | Room Configuration** | Quantity | | |
| Private beds (not publicly funded) | 0 | Private rooms | 72 | | |
| Publicly funded beds (short- and long-term) | 72 | Semi-private rooms | 0 | | |
| Total beds | 72 | Multi-person rooms | 0 | | |

Czorny Alzheimer Centre QUICK FACTS continued

| Licensing (as of Dec 7, 2016) | | | | | | | |
|-----------------------------------|-----------------|-----------------|----------------------|---|-----------------|-----------------|----------------------|
| Date of last licensing inspection | | 23 Au | g 2016 | Reason for licensing inspection | | Follo | w-up |
| Complaints 2 | 015-16 | Qua | ntity | Complaints 2 | 015-16 | Qua | ntity |
| Number of licensing complaints | | | 1 | Number substantiated licensing complaints | | 0 | |
| Incidents 2015-16 | Total Number | Per 100 beds | BC Avg / 100 beds | | Total Number | Per 100 beds | BC Avg / 100 beds |
| Disease outbreak or occurrence | 0 | 0.0 | 0.7 | Medication error with adverse event | 0 | 0.0 | 0.2 |
| Abuse/neglect | 0 | 0.0 | 1.0 | Missing or wandering person | 0 | 0.0 | 1.6 |
| Fall with injury/Adverse event | 7 | 9.7 | 11.9 | Other injury | 0 | 0.0 | 1.6 |
| Food or other poisoning | 0 | 0.0 | 0.1 | Aggression between persons in care | 0 | 0.0 | 1.5 |

Source: Health Authority

| Care Services & Quality (Oct 1, 2015-Sept 30, 2016) | Facility | BC Avg |
|---|----------|--------|
| % of residents receiving physical therapy | 5.4% | 13.2% |
| % of residents receiving recreation therapy | 89.3% | 27.9% |
| % of residents receiving occupational therapy | 4.6% | 7.6% |
| % of residents diagnosed with depression | 1.2% | 23.9% |
| % of residents receiving depression medication | 39.5% | 47.8% |
| Taken antipsychotics without a diagnosis of psychosis | 28.7% | 26.9% |
| Daily physical restraints | 0.5% | 9.1% |

Source: Canadian Institute for Health Information

| Facility Fees for Extra Services | | | | | | |
|------------------------------------|----------|-----------------------------------|----------|--|--|--|
| Service | Included | Service | Included | | | |
| Personal cable monthly service | No | Personal internet monthly service | No | | | |
| Personal telephone monthly service | No | Other fees | | | | |

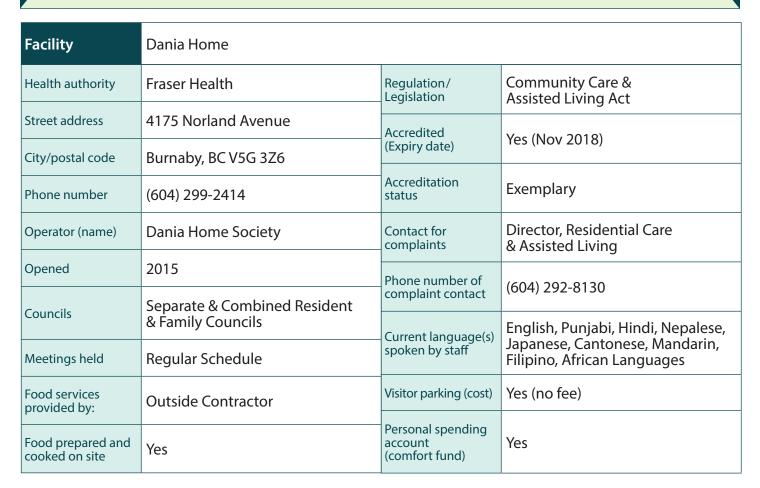
Source: Facility

Link to web page

http://www.fraserhealth.ca/find-us/residential-care-facilities/residential-care---surrey,-white-rock/czorny-alzheimer-centre



See the residential care survey results for this facility – https://surveybcseniors.org/carehomeresults/dania-home-fha/



| Funding | |
|--|------|
| Funded nursing care hours per resident per day | 2.95 |
| Funded Allied Health hours per resident per day | 0.26 |
| Total 2015/16 funded direct care hours per resident per day | 3.21 |

Source: Health Authority

| Beds & Rooms | | | | | |
|---|----------|----------------------|----------|--|--|
| Beds* | Quantity | Room Configuration** | Quantity | | |
| Private beds (not publicly funded) | 0 | Private rooms | 102 | | |
| Publicly funded beds (short- and long-term) | 102 | Semi-private rooms | 0 | | |
| Total beds | 102 | Multi-person rooms | 0 | | |

Dania Home QUICK FACTS continued

| Licensing (as of Dec 7, 2016) | | | | | | | |
|-----------------------------------|---------------------------|-----------------|----------------------|---|-----------------|-----------------|----------------------|
| Date of last licensing inspection | | 11 Oct 2016 | | Reason for licensing inspection | | Routine | |
| Complaints 2015-16 Quantity | | ntity | Complaints 2 | 2015-16 | | ntity | |
| Number of licensing complaints | of licensing complaints 3 | | 3 | Number substantiated licensing complaints | | 1 | |
| Incidents 2015-16 | Total Number | Per 100 beds | BC Avg / 100 beds | | Total Number | Per 100 beds | BC Avg / 100 beds |
| Disease outbreak or occurrence | 2 | 2.0 | 0.7 | Medication error with adverse event | 0 | 0.0 | 0.2 |
| Abuse/neglect | 0 | 0.0 | 1.0 | Missing or wandering person | 0 | 0.0 | 1.6 |
| Fall with injury/Adverse event | 12 | 11.8 | 11.9 | Other injury | 2 | 2.0 | 1.6 |
| Food or other poisoning | 0 | 0.0 | 0.1 | Aggression between persons in care | 0 | 0.0 | 1.5 |

Source: Health Authority

| Care Services & Quality (Oct 1, 2015-Sept 30, 2016) | Facility | BC Avg |
|---|----------|--------|
| % of residents receiving physical therapy | 4.9% | 13.2% |
| % of residents receiving recreation therapy | 1.8% | 27.9% |
| % of residents receiving occupational therapy | 0.0%* | 7.6% |
| % of residents diagnosed with depression | 24.9% | 23.9% |
| % of residents receiving depression medication | 43.9% | 47.8% |
| Taken antipsychotics without a diagnosis of psychosis | 19.8% | 26.9% |
| Daily physical restraints | 11.2% | 9.1% |

Source: Canadian Institute for Health Information; * Zero indicates service is either not provided, or facility is not reporting data.

| Facility Fees for Extra Services | | | | | | |
|---------------------------------------|----------|-----------------------------------|--|--|--|--|
| Service | Included | Service | Included | | | |
| Personal cable monthly service | No | Personal internet monthly service | No | | | |
| Personal telephone monthly service | No | Other fees | Drugs & specialty services, transportation not otherwise covered | | | |

Source: Facility

Link to web page

http://www.fraserhealth.ca/find-us/residential-care-facilities/residential-care---burnaby/dania-home



See the residential care survey results for this facility – https://surveybcseniors.org/carehomeresults/david-lloyd-jones-iha/

| Facility | David Lloyd Jones | | | | | |
|----------------------------------|--|--|---|--|--|--|
| Health authority | Interior Health | Regulation/ Legislation | Community Care & Assisted Living Act | | | |
| Street address | 934 Bernard Ave | Accredited | | | | |
| City/postal code | Kelowna, BC V1Y 6P8 | (Expiry date) | Yes (Oct 2018) | | | |
| Phone number | (250) 762-2706 | Accreditation status | Accredited | | | |
| Operator (name) | Interior Health | Contact for | Residential Manager | | | |
| Opened | 1950 | complaints | | | | |
| Councils | Combined Resident & Family Councils | Phone number of complaint contact | (250) 862-4300 ext 2140 | | | |
| Meetings held | Regular Schedule | Current language(s) spoken by staff | English | | | |
| Food services provided by: | Operator | Visitor parking (cost) | Yes (no fee) | | | |
| Food prepared and cooked on site | Yes | Personal spending account (comfort fund) | Yes | | | |

| Funding | |
|--|------|
| Funded nursing care hours per resident per day | 2.84 |
| Funded Allied Health hours per resident per day | 0.35 |
| Total 2015/16 funded direct care hours per resident per day | 3.19 |

Source: Health Authority

| Beds & Rooms | | | | | | |
|---|----------|----------------------|----------|--|--|--|
| Beds* | Quantity | Room Configuration** | Quantity | | | |
| Private beds (not publicly funded) | 0 | Private rooms | 64 | | | |
| Publicly funded beds (short- and long-term) | 64 | Semi-private rooms | 0 | | | |
| Total beds | 64 | Multi-person rooms | 0 | | | |

David Lloyd Jones QUICK FACTS continued

| Licensing (as of Dec 7, 2016) | | | | | | | |
|-----------------------------------|------------------|-----------------|----------------------|-------------------------------------|-----------------|-----------------|----------------------|
| Date of last licensing inspection | | 20 Jul 2016 | | Reason for licensing inspection | | Monitoring | |
| Complaints 2 | 2015-16 Quantity | | ntity | Complaints 2 | 015-16 | Qua | ntity |
| Number of licensing complaints | | 7 | | Number substantiated licensing com | plaints | 2 | 2 |
| Incidents 2015-16 | Total Number | Per 100 beds | BC Avg / 100 beds | | Total Number | Per 100 beds | BC Avg / 100 beds |
| Disease outbreak or occurrence | 3 | 4.7 | 0.7 | Medication error with adverse event | 0 | 0.0 | 0.2 |
| Abuse/neglect | 0 | 0.0 | 1.0 | Missing or wandering person | 2 | 3.1 | 1.6 |
| Fall with injury/Adverse event | 8 | 12.5 | 11.9 | Other injury | 2 | 3.1 | 1.6 |
| Food or other poisoning | 0 | 0.0 | 0.1 | Aggression between persons in care | 0 | 0.0 | 1.5 |

Source: Health Authority

| Care Services & Quality (Oct 1, 2015-Sept 30, 2016) | Facility | BC Avg |
|---|----------|--------|
| % of residents receiving physical therapy | 0.8% | 13.2% |
| % of residents receiving recreation therapy | 37.6% | 27.9% |
| % of residents receiving occupational therapy | 29.1% | 7.6% |
| % of residents diagnosed with depression | 25.7% | 23.9% |
| % of residents receiving depression medication | 56.4% | 47.8% |
| Taken antipsychotics without a diagnosis of psychosis | 35.2% | 26.9% |
| Daily physical restraints | 2.2% | 9.1% |

Source: Canadian Institute for Health Information

| Facility Fees for Extra Services | | | | | | |
|------------------------------------|----------|-----------------------------------|----------|--|--|--|
| Service | Included | Service | Included | | | |
| Personal cable monthly service | No | Personal internet monthly service | No | | | |
| Personal telephone monthly service | No | Other fees | | | | |

Source: Facility

Link to web page

https://www.interiorhealth.ca/FindUs/_layouts/FindUs/service.aspx?svcloc=David%20Lloyd%20Jones%20 Home

Delta View Life Enrichment QUICK FACTSas of January 2017

See the residential care survey results for this facility – https://surveybcseniors.org/carehomeresults/delta-view-life-enrichment-fha/

| Facility | Delta View Life Enrichment | | | | | | |
|----------------------------------|---|--|--|--|--|--|--|
| Health authority | Fraser Health | Regulation/ Legislation | Hospital Act | | | | |
| Street address | 9341 Burns Drive | Accredited | Vo. (May 2010) | | | | |
| City/postal code | Delta, BC V4K 3N3 | (Expiry date) | Yes (Mar 2018) | | | | |
| Phone number | (604) 501-6700 | Accreditation status | Exemplary | | | | |
| Operator (name) | Delta View Life Enrichment Centre/ Devji Family Holdings | Contact for complaints | Director of Therapeutic Services | | | | |
| Opened | 2004 | Phone number of complaint contact | (604) 501-6712 | | | | |
| Councils | Separate Resident & Family | Current language(s) | English, Punjabi, Cantonese, Filipino, Tagalog, Italian, Guajarati, Spanish, Hindi, German | | | | |
| Meetings held | Regular Schedule | spoken by staff | | | | | |
| Food services provided by: | Operator | Visitor parking (cost) | Yes (no fee) | | | | |
| Food prepared and cooked on site | Yes | Personal spending account (comfort fund) | Yes | | | | |

| Funding | |
|--|------|
| Funded nursing care hours per resident per day | 2.77 |
| Funded Allied Health hours per resident per day | 0.35 |
| Total 2015/16 funded direct care hours per resident per day | 3.13 |

Source: Health Authority

| Beds & Rooms | | | | | | |
|---|----------|----------------------|----------|--|--|--|
| Beds* | Quantity | Room Configuration** | Quantity | | | |
| Private beds (not publicly funded) | 62 | Private rooms | 172 | | | |
| Publicly funded beds (short- and long-term) | 150 | Semi-private rooms | 20 | | | |
| Total beds | 212 | Multi-person rooms | 0 | | | |

Delta View Life Enrichment QUICK FACTS continued

| Licensing (as of Dec 7, 2016) | | | | | | | |
|-----------------------------------|-----------------|-----------------|----------------------|-------------------------------------|-----------------|-----------------|----------------------|
| Date of last licensing inspection | | 10 Jun 16 | | Reason for licensing inspection | | Follow-up | |
| Complaints 2015-16 | | Qua | ntity | Complaints 2015-16 | | 6 Quantity | |
| Number of licensing complaints | | 1 | | Number substantiated licensing com | olaints | (|) |
| Incidents 2015-16 | Total Number | Per 100 beds | BC Avg / 100 beds | | Total Number | Per 100 beds | BC Avg / 100 beds |
| Disease outbreak or occurrence | 1 | 0.5 | 0.7 | Medication error with adverse event | 0 | 0.0 | 0.2 |
| Abuse/neglect 0 | | 0.0 | 1.0 | Missing or wandering person | 0 | 0.0 | 1.6 |
| Fall with injury/Adverse event | 7 | 3.3 | 11.9 | Other injury | 1 | 0.5 | 1.6 |
| Food or other poisoning | 0 | 0.0 | 0.1 | Aggression between persons in care | 1 | 0.5 | 1.5 |

Source: Health Authority

| Care Services & Quality (Oct 1, 2015-Sept 30, 2016) | Facility | BC Avg |
|---|----------|--------|
| % of residents receiving physical therapy | 37.3% | 13.2% |
| % of residents receiving recreation therapy | 0.7% | 27.9% |
| % of residents receiving occupational therapy | 0.0%* | 7.6% |
| % of residents diagnosed with depression | 25.2% | 23.9% |
| % of residents receiving depression medication | 41.3% | 47.8% |
| Taken antipsychotics without a diagnosis of psychosis | 10.2% | 26.9% |
| Daily physical restraints | 0.7% | 9.1% |

Source: Canadian Institute for Health Information; * Zero indicates service is either not provided, or facility is not reporting data.

| Facility Fees for Extra Services | | | | | |
|---------------------------------------|----------|-----------------------------------|--|--|--|
| Service | Included | Service | Included | | |
| Personal cable monthly service | No | Personal internet monthly service | No | | |
| Personal telephone monthly service | No | Other fees | Clothing labelling, Specialty items | | |

Source: Facility

Link to web page

http://www.fraserhealth.ca/find-us/residential-care-facilities/residential-care---delta/delta-view-habilitation-centre

http://deltaview.ca/

Delta View Habilitation QUICK FACTS *as of January 2017*

See the residential care survey results for this facility – https://surveybcseniors.org/carehomeresults/delta-view-habilitation-centre-fha/



| Facility | Delta View Habilitation Centre | | | | | |
|----------------------------------|---|--|---|--|--|--|
| Health authority | Fraser Health | Regulation/ Legislation | Hospital Act | | | |
| Street address | 9341 Burns Drive | Accredited | Vos (May 2010) | | | |
| City/postal code | Delta, BC V4K 3N3 | (Expiry date) | Yes (Mar 2018) | | | |
| Phone number | (604) 596-8842 | Accreditation status | Exemplary | | | |
| Operator (name) | Delta View Life Enrichment Centre/ Devji Family Holdings | Contact for complaints | Jane Devji, Chief Executive Officer | | | |
| Opened | 1991 | Phone number of complaint contact | (604) 596-8842 | | | |
| Councils | Separate Resident & Family | | English, Spanish, Punjabi, Hindi, Italian, Arabic, Guajarati, Korean, Mandarin, Cantonese, Tagalog, Filipino | | | |
| Meetings held | Regular Schedule | Current language(s) spoken by staff | | | | |
| Food services provided by: | Operator | Visitor parking (cost) | Yes (no fee) | | | |
| Food prepared and cooked on site | Yes | Personal spending account (comfort fund) | Yes | | | |

| Funding | |
|--|-----------------------|
| Funded nursing care hours per resident per day | Info not available |
| Funded Allied Health hours per resident per day | Info not available |
| Total 2015/16 funded direct care hours per resident per day | Info not available |

Source: Health Authority

| Beds & Rooms | | | | | | |
|---|----------|----------------------|----------|--|--|--|
| Beds* | Quantity | Room Configuration** | Quantity | | | |
| Private beds (not publicly funded) | 21 | Private rooms | 72 | | | |
| Publicly funded beds (short- and long-term) | 59 | Semi-private rooms | 4 | | | |
| Total beds | 80 | Multi-person rooms | 0 | | | |

Delta View Habilitation QUICK FACTS continued

| Licensing (as of Dec 7, 2016) | | | | | | | |
|-----------------------------------|-----------------------|-----------------------|---|-------------------------------------|-----------------------|-----------------------|----------------------|
| Date of last licensing inspection | | Info not available | | Reason for licensing inspection | | Info not available | |
| Complaints 2015-16 | | Quantity | | Complaints 2015-16 | | Quantity | |
| Number of licensing complaints | | | Info not available Number substantiated licer | | olaints | Info not available | |
| Incidents 2015-16 | Total Number | Per 100 beds | BC Avg / 100 beds | | Total Number | Per 100 beds | BC Avg / 100 beds |
| Disease outbreak or occurrence | Info not available | Info not available | 0.7 | Medication error with adverse event | Info not available | Info not available | 0.2 |
| Abuse/neglect | Info not available | Info not available | 1.0 | Missing or wandering person | Info not available | Info not available | 1.6 |
| Fall with injury/Adverse event | Info not available | Info not available | 11.9 | Other injury | Info not available | Info not available | 1.6 |
| Food or other poisoning | Info not available | Info not available | 0.1 | Aggression between persons in care | Info not available | Info not available | 1.5 |

Source: Health Authority

| Care Services & Quality (Oct 1, 2015-Sept 30, 2016) | Facility | BC Avg |
|---|----------|--------|
| % of residents receiving physical therapy | 64.9% | 13.2% |
| % of residents receiving recreation therapy | 0.0%* | 27.9% |
| % of residents receiving occupational therapy | 0.0%* | 7.6% |
| % of residents diagnosed with depression | 21.6% | 23.9% |
| % of residents receiving depression medication | 33.3% | 47.8% |
| Taken antipsychotics without a diagnosis of psychosis | 14.4% | 26.9% |
| Daily physical restraints | 0.0%* | 9.1% |

Source: Canadian Institute for Health Information; * Zero indicates service is either not provided, or facility is not reporting data.

| Facility Fees for Extra Services | | | | | |
|------------------------------------|----------|-----------------------------------|---------------------------------------|--|--|
| Service | Included | Service | Included | | |
| Personal cable monthly service | No | Personal internet monthly service | No | | |
| Personal telephone monthly service | No | Other fees | Clothing labeling, Specialty items | | |

Source: Facility

Link to web page

http://www.fraserhealth.ca/find-us/residential-care-facilities/residential-care---delta/delta-view-habilitation-centre http://deltaview.ca/



See the residential care survey results for this facility – https://surveybcseniors.org/carehomeresults/deni-house-iha/

| Facility | Deni House | | | | | |
|----------------------------------|-------------------------------------|--|-----------------------------|--|--|--|
| Health authority | Interior Health | Regulation/ Legislation | Hospital Act | | | |
| Street address | 517 6th Ave N. | Accredited | Yes (Sep 2019) | | | |
| City/postal code | Williams Lake, BC V2G 2G8 | (Expiry date) | res (sep 2019) | | | |
| Phone number | (250) 302-3208 | Accreditation status | Accredited | | | |
| Operator (name) | Interior Health | Contact for complaints | Patient Care Quality Office | | | |
| Opened | 2011 | Phone number of complaint contact | 1-877-442-2001 | | | |
| Councils | Resident only but family can attend | | 1-077-442-2001 | | | |
| Meetings held | Regular Schedule | Current language(s) spoken by staff | English, Punjabi, Chilcotin | | | |
| Food services provided by: | Operator | Visitor parking (cost) | Yes (no fee) | | | |
| Food prepared and cooked on site | Yes | Personal spending account (comfort fund) | Yes | | | |

| Funding | |
|--|------|
| Funded nursing care hours per resident per day | 2.86 |
| Funded Allied Health hours per resident per day | 0.33 |
| Total 2015/16 funded direct care hours per resident per day | 3.19 |

Source: Health Authority

| Beds & Rooms | | | | | | |
|---|----------|----------------------|----------|--|--|--|
| Beds* | Quantity | Room Configuration** | Quantity | | | |
| Private beds (not publicly funded) | 0 | Private rooms | 13 | | | |
| Publicly funded beds (short- and long-term) | 28 | Semi-private rooms | 0 | | | |
| Total beds | 28 | Multi-person rooms | 5 | | | |

Deni House QUICK FACTS continued

| Licensing (as of Dec 7, 2016) | | | | | | | | |
|-----------------------------------|-----------------|-----------------|----------------------|---|-----------------|-----------------|----------------------|--|
| Date of last licensing inspection | | 12 Sep | 2016 | Reason for licensing inspection | | Monit | toring | |
| Complaints 2015-16 | | Qua | ntity | Complaints 2015-16 | | Quantity | | |
| Number of licensing complaints | | (|) | Number substantiated licensing complaints | | 0 | | |
| Incidents 2015-16 | Total Number | Per 100 beds | BC Avg / 100 beds | | Total Number | Per 100 beds | BC Avg / 100 beds | |
| Disease outbreak or occurrence | 0 | 0.0 | 0.7 | Medication error with adverse event | 0 | 0.0 | 0.2 | |
| Abuse/neglect | 8 | 28.6 | 1.0 | Missing or wandering person | 0 | 0.0 | 1.6 | |
| Fall with injury/Adverse event | 0 | 0.0 | 11.9 | Other injury | 1 | 3.6 | 1.6 | |
| Food or other poisoning | 0 | 0.0 | 0.1 | Aggression between persons in care | 1 | 3.6 | 1.5 | |

Source: Health Authority

| Care Services & Quality (Oct 1, 2015-Sept 30, 2016) | Facility | BC Avg |
|---|----------|--------|
| % of residents receiving physical therapy | 0.0%* | 13.2% |
| % of residents receiving recreation therapy | 0.0%* | 27.9% |
| % of residents receiving occupational therapy | 0.0%* | 7.6% |
| % of residents diagnosed with depression | 25.0% | 23.9% |
| % of residents receiving depression medication | 40.8% | 47.8% |
| Taken antipsychotics without a diagnosis of psychosis | 39.0% | 26.9% |
| Daily physical restraints | 14.7% | 9.1% |

Source: Canadian Institute for Health Information; * Zero indicates service is either not provided, or facility is not reporting data.

| Facility Fees for Extra Services | | | | | | | |
|------------------------------------|----------|-----------------------------------|----------|--|--|--|--|
| Service | Included | Service | Included | | | | |
| Personal cable monthly service | No | Personal internet monthly service | No | | | | |
| Personal telephone monthly service | No | Other fees | | | | | |

Source: Facility

Link to web page

 $https://www.interiorhealth.ca/FindUs/_layouts/FindUs/service.aspx?svcloc=Deni\%20House$



See the residential care survey results for this facility – https://surveybcseniors.org/carehomeresults/dogwood-lodge-vcha/



| Funding | |
|--|------|
| Funded nursing care hours per resident per day | 2.62 |
| Funded Allied Health hours per resident per day | 0.12 |
| Total 2015/16 funded direct care hours per resident per day | 2.74 |

Source: Health Authority

| Beds & Rooms | | | | | | | |
|---|----------|----------------------|----------|--|--|--|--|
| Beds* | Quantity | Room Configuration** | Quantity | | | | |
| Private beds (not publicly funded) | 0 | Private rooms | 113 | | | | |
| Publicly funded beds (short- and long-term) | 113 | Semi-private rooms | 0 | | | | |
| Total beds | 113 | Multi-person rooms | 0 | | | | |

Dogwood Lodge QUICK FACTS continued

| Licensing (as of Dec 7, 2016) | | | | | | | | | |
|-----------------------------------|-----------------|-----------------|---|-------------------------------------|-----------------|-------------------------|----------------------|--|--|
| Date of last licensing inspection | | 26 Sep | 2016 | Reason for licensing inspection | | Rou | tine | | |
| Complaints 2 | 015-16 | Qua | ntity | Complaints 2 | 015-16 | Qua | ntity | | |
| Number of licensing complaints | | | Info not available Number substantiated licensing compla | | olaints | ints Info not available | | | |
| Incidents 2015-16 | Total Number | Per 100 beds | BC Avg / 100 beds | | Total Number | Per 100 beds | BC Avg / 100 beds | | |
| Disease outbreak or occurrence | 0 | 0.0 | 0.7 | Medication error with adverse event | 0 | 0.0 | 0.2 | | |
| Abuse/neglect | 0 | 0.0 | 1.0 | Missing or wandering person | 1 | 0.9 | 1.6 | | |
| Fall with injury/Adverse event | 10 | 8.8 | 11.9 | Other injury | 0 | 0.0 | 1.6 | | |
| Food or other poisoning | 0 | 0.0 | 0.1 | Aggression between persons in care | 2 | 1.8 | 1.5 | | |

Source: Health Authority

| Care Services & Quality (Oct 1, 2015-Sept 30, 2016) | Facility | BC Avg |
|---|----------|--------|
| % of residents receiving physical therapy | 4.1% | 13.2% |
| % of residents receiving recreation therapy | 2.4% | 27.9% |
| % of residents receiving occupational therapy | 1.7% | 7.6% |
| % of residents diagnosed with depression | 19.1% | 23.9% |
| % of residents receiving depression medication | 36.3% | 47.8% |
| Taken antipsychotics without a diagnosis of psychosis | 27.1% | 26.9% |
| Daily physical restraints | 1.8% | 9.1% |

Source: Canadian Institute for Health Information

| Facility Fees for Extra Services | | | | | | | | |
|------------------------------------|----------|-----------------------------------|----------|--|--|--|--|--|
| Service | Included | Service | Included | | | | | |
| Personal cable monthly service | No | Personal internet monthly service | No | | | | | |
| Personal telephone monthly service | No | Other fees | | | | | | |

Source: Facility

Link to web page

http://www.vch.ca/locations-and-services/find-health-services/residential-care/vancouver-residential-care/dogwood-lodge/

Dr. Andrew Pavilion – Summerland Health Centre QUICK FACTS as of January 2017

See the residential care survey results for this facility – https://surveybcseniors.org/carehomeresults/dr-andrew-pavilion-summerland-health-centre-iha/

| Facility | Dr. Andrew Pavilion – Summerland Health Centre | | | | | | |
|----------------------------------|--|--|--|--|--|--|--|
| Health authority | Interior Health | Regulation/ Legislation | Hospital Act | | | | |
| Street address | 12815 Atkinson Rd. | Accredited | Yes (2012) | | | | |
| City/postal code | Summerland, BC V0H 1Z0 | (Expiry date) | 163 (2012) | | | | |
| Phone number | (250) 404-8020 | Accreditation status | Excellence | | | | |
| Operator (name) | Interior Health | Contact for complaints | Nurse Manager | | | | |
| Opened | 1984 | Phone number of complaint contact | (250) 404-8020 | | | | |
| Councils | Separate Resident & Family | | English, German, Hungarian, | | | | |
| Meetings held | Regular Schedule | Current language(s) spoken by staff | Cantonese, Mandarin, Punjabi, Yugoslavian | | | | |
| Food services provided by: | Operator | Visitor parking (cost) | Yes (no fee) | | | | |
| Food prepared and cooked on site | Yes | Personal spending account (comfort fund) | Yes | | | | |

| Funding | |
|--|------|
| Funded nursing care hours per resident per day | 2.83 |
| Funded Allied Health hours per resident per day | 0.34 |
| Total 2015/16 funded direct care hours per resident per day | 3.17 |

Source: Health Authority

| Beds & Rooms | | | | | | | |
|---|----------|----------------------|----------|--|--|--|--|
| Beds* | Quantity | Room Configuration** | Quantity | | | | |
| Private beds (not publicly funded) | 0 | Private rooms | 4 | | | | |
| Publicly funded beds (short- and long-term) | 50 | Semi-private rooms | 5 | | | | |
| Total beds | 50 | Multi-person rooms | 8 | | | | |

Dr. Andrew Pavilion – Summerland Health Centre QUICK FACTS continued

| Licensing (as of Dec 7, 2016) | | | | | | | | |
|-----------------------------------|-----------------|-----------------|----------------------|-------------------------------------|-----------------|-----------------|----------------------|--|
| Date of last licensing inspection | | 06 Ju | l 2016 | Reason for licensing inspection | | Monit | toring | |
| Complaints 2 | 015-16 | 16 Quantity | | Complaints 2 | 2015-16 | | ntity | |
| Number of licensing complaints | | (|) | Number substantiated licensing com | plaints | (|) | |
| Incidents 2015-16 | Total Number | Per 100 beds | BC Avg / 100 beds | | Total Number | Per 100 beds | BC Avg / 100 beds | |
| Disease outbreak or occurrence | 0 | 0.0 | 0.7 | Medication error with adverse event | 0 | 0.0 | 0.2 | |
| Abuse/neglect | 0 | 0.0 | 1.0 | Missing or wandering person | 0 | 0.0 | 1.6 | |
| Fall with injury/Adverse event | 5 | 10.0 | 11.9 | Other injury | 1 | 2.0 | 1.6 | |
| Food or other poisoning | 0 | 0.0 | 0.1 | Aggression between persons in care | 0 | 0.0 | 1.5 | |

Source: Health Authority

| Care Services & Quality (Oct 1, 2015-Sept 30, 2016) | Facility | BC Avg |
|---|----------|--------|
| % of residents receiving physical therapy | 15.9% | 13.2% |
| % of residents receiving recreation therapy | 0.0%* | 27.9% |
| % of residents receiving occupational therapy | 3.5% | 7.6% |
| % of residents diagnosed with depression | 35.6% | 23.9% |
| % of residents receiving depression medication | 48.8% | 47.8% |
| Taken antipsychotics without a diagnosis of psychosis | 31.4% | 26.9% |
| Daily physical restraints | 6.8% | 9.1% |

Source: Canadian Institute for Health Information; * Zero indicates service is either not provided, or facility is not reporting data.

| Facility Fees for Extra Services | | | | | |
|------------------------------------|----------|-----------------------------------|----------|--|--|
| Service | Included | Service | Included | | |
| Personal cable monthly service | No | Personal internet monthly service | No | | |
| Personal telephone monthly service | No | Other fees | | | |

Source: Facility

Link to web page

https://www.interiorhealth.ca/FindUs/_layouts/FindUs/service.aspx?svcloc=Summerland%20Extended%20 Care%20(Dr.%20Andrew%20Pavilion)



See the residential care survey results for this facility – https://surveybcseniors.org/carehomeresults/dr-f-w-green-memorial-home-iha/

| Facility | Dr. F. W. Green Memorial Home | | | | | | |
|----------------------------------|-------------------------------|--|---|--|--|--|--|
| Health authority | Interior Health | Regulation/ Legislation | Community Care & Assisted Living Act | | | | |
| Street address | 1700 4th Street St. South | Accredited | Vos (Ost 2010) | | | | |
| City/postal code | Cranbrook, BC V1C 6E1 | (Expiry date) | Yes (Oct 2019) | | | | |
| Phone number | (250) 426-3710 | Accreditation status | Accredited | | | | |
| Operator (name) | Interior Health | Contact for complaints | Residential Manager | | | | |
| Opened | 1979 | Phone number of | (250) 420-2468 | | | | |
| Councils | Family only | complaint contact | (230) 420-2408 | | | | |
| Meetings held | Regular Schedule | Current language(s) spoken by staff | Italian, English, Filipino, French, Thai, Mandarin | | | | |
| Food services provided by: | Info not available | Visitor parking (cost) | Yes (no fee) | | | | |
| Food prepared and cooked on site | Yes | Personal spending account (comfort fund) | Yes | | | | |

| Funding | |
|--|------|
| Funded nursing care hours per resident per day | 2.92 |
| Funded Allied Health hours per resident per day | 0.35 |
| Total 2015/16 funded direct care hours per resident per day | 3.27 |

Source: Health Authority

| Beds & Rooms | | | | | | |
|---|----------|----------------------|----------|--|--|--|
| Beds* | Quantity | Room Configuration** | Quantity | | | |
| Private beds (not publicly funded) | 0 | Private rooms | 60 | | | |
| Publicly funded beds (short- and long-term) | 60 | Semi-private rooms | 0 | | | |
| Total beds | 60 | Multi-person rooms | 0 | | | |

Dr. F. W. Green Memorial Home QUICK FACTS continued

| Licensing (as of Dec 7, 2016) | | | | | | | | |
|-----------------------------------|-----------------|-----------------|----------------------|-------------------------------------|-----------------|-----------------|----------------------|--|
| Date of last licensing inspection | | 25 Oc | t 2016 | Reason for licensing inspection | | Monit | toring | |
| Complaints 2015-16 | | Qua | ntity | Complaints 2015-16 | | Quantity | | |
| Number of licensing complaints | | (|) | Number substantiated licensing com | plaints | (| 0 | |
| Incidents 2015-16 | Total Number | Per 100 beds | BC Avg / 100 beds | | Total Number | Per 100 beds | BC Avg / 100 beds | |
| Disease outbreak or occurrence | 1 | 1.7 | 0.7 | Medication error with adverse event | 0 | 0.0 | 0.2 | |
| Abuse/neglect | 0 | 0.0 | 1.0 | Missing or wandering person | 0 | 0.0 | 1.6 | |
| Fall with injury/Adverse event | 7 | 11.7 | 11.9 | Other injury | 1 | 1.7 | 1.6 | |
| Food or other poisoning | 0 | 0.0 | 0.1 | Aggression between persons in care | 1 | 1.7 | 1.5 | |

Source: Health Authority

| Care Services & Quality (Oct 1, 2015-Sept 30, 2016) | Facility | BC Avg |
|---|----------|--------|
| % of residents receiving physical therapy | 1.0% | 13.2% |
| % of residents receiving recreation therapy | 0.0%* | 27.9% |
| % of residents receiving occupational therapy | 0.5% | 7.6% |
| % of residents diagnosed with depression | 21.0% | 23.9% |
| % of residents receiving depression medication | 44.8% | 47.8% |
| Taken antipsychotics without a diagnosis of psychosis | 40.7% | 26.9% |
| Daily physical restraints | 9.0% | 9.1% |

Source: Canadian Institute for Health Information; * Zero indicates service is either not provided, or facility is not reporting data.

| Facility Fees for Extra Services | | | | | | |
|------------------------------------|-----|-----------------------------------|-----|--|--|--|
| Service Included Service Included | | | | | | |
| Personal cable monthly service | No | Personal internet monthly service | N\A | | | |
| Personal telephone monthly service | N\A | Other fees | | | | |

Source: Facility

Link to web page

https://www.interiorhealth.ca/FindUs/_layouts/FindUs/service.aspx?svcloc=Dr.%20F.W.%20Green%20 Home



See the residential care survey results for this facility – https://surveybcseniors.org/carehomeresults/dufferin-care-centre-fha/

| Facility | Dufferin Care Centre | | | | | |
|----------------------------------|-----------------------|--|----------------------|--|--|--|
| Health authority | Fraser Health | Regulation/ Legislation | Hospital Act | | | |
| Street address | 1131 Dufferin St | Accredited | Info not available | | | |
| City/postal code | Coquitlam, BC V3B 7X5 | (Expiry date) | ITHO HOL AVAIIADIE | | | |
| Phone number | (604) 552-1166 | Accreditation status | Info not available | | | |
| Operator (name) | Retirement Concepts | Contact for complaints | Info not available | | | |
| Opened | Info not available | Phone number of | Info not available | | | |
| Councils | Info not available | complaint contact | IIIIO IIOC available | | | |
| Meetings held | Info not available | Current language(s) spoken by staff | Info not available | | | |
| Food services provided by: | Info not available | Visitor parking (cost) | Info not available | | | |
| Food prepared and cooked on site | Info not available | Personal spending account (comfort fund) | Info not available | | | |

| Funding | |
|--|------|
| Funded nursing care hours per resident per day | 2.40 |
| Funded Allied Health hours per resident per day | 0.30 |
| Total 2015/16 funded direct care hours per resident per day | 2.70 |

Source: Health Authority

| Beds & Rooms | | | | | | |
|---|----------|----------------------|-----------------------|--|--|--|
| Beds* | Quantity | Room Configuration** | Quantity | | | |
| Private beds (not publicly funded) | 0 | Private rooms | Info not available | | | |
| Publicly funded beds (short- and long-term) | 128 | Semi-private rooms | Info not available | | | |
| Total beds | 128 | Multi-person rooms | Info not available | | | |

Dufferin Care Centre QUICK FACTS continued

| Licensing (as of Dec 7, 2016) | | | | | | | | |
|-----------------------------------|-----------------|-----------------|----------------------|-------------------------------------|-----------------|-----------------|----------------------|--|
| Date of last licensing inspection | | 15 Jur | า 2016 | Reason for licensing inspection | | Rou | tine | |
| Complaints 2 | 015-16 Quantity | | ntity | Complaints 2 | 2015-16 | | ntity | |
| Number of licensing complaints | | 1 | 5 | Number substantiated licensing com | plaints | 2 | 4 | |
| Incidents 2015-16 | Total Number | Per 100 beds | BC Avg / 100 beds | | Total Number | Per 100 beds | BC Avg / 100 beds | |
| Disease outbreak or occurrence | 0 | 0.0 | 0.7 | Medication error with adverse event | 0 | 0.0 | 0.2 | |
| Abuse/neglect | 1 | 0.8 | 1.0 | Missing or wandering person | 1 | 0.8 | 1.6 | |
| Fall with injury/Adverse event | 18 | 14.1 | 11.9 | Other injury | 10 | 7.8 | 1.6 | |
| Food or other poisoning | 0 | 0.0 | 0.1 | Aggression between persons in care | 1 | 0.8 | 1.5 | |

Source: Health Authority

| Care Services & Quality (Oct 1, 2015-Sept 30, 2016) | Facility | BC Avg |
|---|----------|--------|
| % of residents receiving physical therapy | 1.9% | 13.2% |
| % of residents receiving recreation therapy | 2.8% | 27.9% |
| % of residents receiving occupational therapy | 0.0%* | 7.6% |
| % of residents diagnosed with depression | 16.1% | 23.9% |
| % of residents receiving depression medication | 35.2% | 47.8% |
| Taken antipsychotics without a diagnosis of psychosis | 26.9% | 26.9% |
| Daily physical restraints | 2.9% | 9.1% |

Source: Canadian Institute for Health Information; * Zero indicates service is either not provided, or facility is not reporting data.

| Facility Fees for Extra Services | | | |
|------------------------------------|----------|-----------------------------------|----------|
| Service | Included | Service | Included |
| Personal cable monthly service | N∖A | Personal internet monthly service | N\A |
| Personal telephone monthly service | N∖A | Other fees | |

Source: Facility

Link to web page

http://www.fraserhealth.ca/find-us/residential-care-facilities/residential-care---tri-cities/dufferin-care-centre

http://www.retirementconcepts.com/locations/dufferin-care-centre/



See the residential care survey results for this facility – https://surveybcseniors.org/carehomeresults/dufferin-place-island/

| Facility | Dufferin Place | | | |
|----------------------------------|------------------------------|--|--|--|
| Health authority | Vancouver Island | Regulation/ Legislation | Hospital Act | |
| Street address | 1200 Dufferin Cres. | Accredited | Yes (2017) | |
| City/postal code | Nanaimo, BC V9S 2B7 | (Expiry date) | | |
| Phone number | (250) 755-7632 | Accreditation status | Accredited | |
| Operator (name) | Vancouver Island Health | Contact for | Manager / Clinical Nurse Leader | |
| Opened | 1978 | complaints | 3 | |
| Councils | Separate & Combined Resident | Phone number of complaint contact | (250) 755-7654 / (250) 755-7632 ext 55992 | |
| | & Family Councils | Current language(s) | English, Tagalog, French, Dutch, Cantonese, Russian, Arabic | |
| Meetings held | Regular Schedule | spoken by staff | | |
| Food services provided by: | Outside Contractor | Visitor parking (cost) | Yes (fee charged) | |
| Food prepared and cooked on site | No | Personal spending account (comfort fund) | Yes | |

| Funding | |
|--|------|
| Funded nursing care hours per resident per day | 2.92 |
| Funded Allied Health hours per resident per day | 0.36 |
| Total 2015/16 funded direct care hours per resident per day | 3.28 |

Source: Health Authority

| Beds & Rooms | | | |
|---|----------|----------------------|----------|
| Beds* | Quantity | Room Configuration** | Quantity |
| Private beds (not publicly funded) | 0 | Private rooms | 12 |
| Publicly funded beds (short- and long-term) | 146 | Semi-private rooms | 8 |
| Total beds | 146 | Multi-person rooms | 30 |

Dufferin Place QUICK FACTS continued

| Licensing (as of Dec 7, 2016) | | | |
|-------------------------------|-----------------------|---------------------------------|-----------------------|
| Date of last inspection | 14 Oct 2016 | Reason for inspection | Follow-up |
| Incidents 2015-16 | Quantity | | |
| Serious adverse events | 5 | | |
| Complaints 2015-16 | Quantity | Complaints 2015-16 | Quantity |
| Number of complaints | Info not available | Number substantiated complaints | Info not available |

Source: Health Authority

| Care Services & Quality (Oct 1, 2015-Sept 30, 2016) | Facility | BC Avg |
|---|----------|--------|
| % of residents receiving physical therapy | 51.5% | 13.2% |
| % of residents receiving recreation therapy | 0.2% | 27.9% |
| % of residents receiving occupational therapy | 34.9% | 7.6% |
| % of residents diagnosed with depression | 20.9% | 23.9% |
| % of residents receiving depression medication | 33.9% | 47.8% |
| Taken antipsychotics without a diagnosis of psychosis | 22.2% | 26.9% |
| Daily physical restraints | 11.9% | 9.1% |

Source: Canadian Institute for Health Information

| Facility Fees for Extra Services | | | |
|---------------------------------------|----------|-----------------------------------|----------|
| Service | Included | Service | Included |
| Personal cable monthly service | No | Personal internet monthly service | Yes |
| Personal telephone monthly service | No | Other fees | |

Source: Facility

Link to web page

 $http://www.viha.ca/hcc/residential/locations/dufferin_place.htm$



See the residential care survey results for this facility – https://surveybcseniors.org/carehomeresults/dunrovin-park-lodge-nha/



| Funding | |
|--|-----------------------|
| Funded nursing care hours per resident per day | 2.86 |
| Funded Allied Health hours per resident per day | Info not available |
| Total 2015/16 funded direct care hours per resident per day | 3.01 |

Source: Health Authority

| Beds & Rooms | | | | | |
|---|----------|----------------------|----------|--|--|
| Beds* | Quantity | Room Configuration** | Quantity | | |
| Private beds (not publicly funded) | 0 | Private rooms | 107 | | |
| Publicly funded beds (short- and long-term) | 117 | Semi-private rooms | 3 | | |
| Total beds | 117 | Multi-person rooms | 0 | | |

Dunrovin Park Lodge QUICK FACTS continued

| Licensing (as of Dec 7, 2016) | | | | | | | |
|-----------------------------------|-----------------|-----------------|----------------------|---|-----------------|-----------------|----------------------|
| Date of last licensing inspection | | 30 Jur | า 2016 | Reason for licensing inspection | | Follo | w-up |
| Complaints 2 | 015-16 | Qua | ntity | Complaints 2015-16 | | Qua | ntity |
| Number of licensing complaints | | | 1 | Number substantiated licensing complaints | | 0 | |
| Incidents 2015-16 | Total Number | Per 100 beds | BC Avg / 100 beds | | Total Number | Per 100 beds | BC Avg / 100 beds |
| Disease outbreak or occurrence | 0 | 0.0 | 0.7 | Medication error with adverse event | 0 | 0.0 | 0.2 |
| Abuse/neglect | 0 | 0.0 | 1.0 | Missing or wandering person | 0 | 0.0 | 1.6 |
| Fall with injury/Adverse event | 4 | 3.4 | 11.9 | Other injury | 0 | 0.0 | 1.6 |
| Food or other poisoning | 0 | 0.0 | 0.1 | Aggression between persons in care | 0 | 0.0 | 1.5 |

Source: Health Authority

| Care Services & Quality (Oct 1, 2015-Sept 30, 2016) | Facility | BC Avg |
|---|----------|--------|
| % of residents receiving physical therapy | 6.5% | 13.2% |
| % of residents receiving recreation therapy | 9.3% | 27.9% |
| % of residents receiving occupational therapy | 0.0%* | 7.6% |
| % of residents diagnosed with depression | 21.1% | 23.9% |
| % of residents receiving depression medication | 61.6% | 47.8% |
| Taken antipsychotics without a diagnosis of psychosis | 10.6% | 26.9% |
| Daily physical restraints | 18.8% | 9.1% |

Source: Canadian Institute for Health Information; * Zero indicates service is either not provided, or facility is not reporting data.

| Facility Fees for Extra Services | | | | | |
|------------------------------------|----------|-----------------------------------|----------|--|--|
| Service | Included | Service | Included | | |
| Personal cable monthly service | No | Personal internet monthly service | Yes | | |
| Personal telephone monthly service | No | Other fees | | | |

Source: Facility

Link to web page

https://northernhealth.ca/YourHealth/HomeandCommunityCare/HomeandCommunityCareServices/ResidentialCare/ResidentialCareFacilities.aspx#12880445-quesnel-dunrovin-park-lodge



Eagle Park Health Care Facility QUICK FACTS as of January 2017

See the residential care survey results for this facility – https://surveybcseniors.org/carehomeresults/eagle-park-health-care-facility-island/



| Facility | Eagle Park Health Care Facility | | | |
|----------------------------------|---|--|--------------------------|--|
| Health authority | Vancouver Island | Regulation/ Legislation | Hospital Act | |
| Street address | 777 Jones St | Accredited | | |
| City/postal code | Qualicum Beach, BC V9K 2L1 | (Expiry date) | Yes (2018) | |
| Phone number | (250) 947-8220 | Accreditation status | Accredited | |
| Operator (name) | Vancouver Island Health | Contact for complaints | Clinical Nurse Leader | |
| Opened | 1994 | · | | |
| Councils | Separate & Combined Resident & Family Councils | Phone number of complaint contact | (250) 947-8220 ext 39105 | |
| | & Farmily Couriens | Current language(s) | English, French, Spanish | |
| Meetings held | Regular Schedule | spoken by staff | | |
| Food services provided by: | Operator | Visitor parking (cost) | Yes (no fee) | |
| Food prepared and cooked on site | Yes | Personal spending account (comfort fund) | Yes | |

| Funding | |
|--|------|
| Funded nursing care hours per resident per day | 2.82 |
| Funded Allied Health hours per resident per day | 0.31 |
| Total 2015/16 funded direct care hours per resident per day | 3.13 |

Source: Health Authority

| Beds & Rooms | | | |
|---|----------|----------------------|----------|
| Beds* | Quantity | Room Configuration** | Quantity |
| Private beds (not publicly funded) | 0 | Private rooms | 55 |
| Publicly funded beds (short- and long-term) | 75 | Semi-private rooms | 20 |
| Total beds | 75 | Multi-person rooms | 0 |

Eagle Park Health Care Facility QUICK FACTS continued

| Licensing (as of Dec 7, 2016) | | | | | | |
|-------------------------------|-------------|---------------------------------|-----------|--|--|--|
| Date of last inspection | 23 Nov 2016 | Reason for inspection | Follow-up | | | |
| Incidents 2015-16 | Quantity | | | | | |
| Serious adverse events | 1 | | | | | |
| Complaints 2015-16 | Quantity | Complaints 2015-16 | Quantity | | | |
| Number of complaints | 0 | Number substantiated complaints | 0 | | | |

Source: Health Authority

| Care Services & Quality (Oct 1, 2015-Sept 30, 2016) | Facility | BC Avg |
|---|----------|--------|
| % of residents receiving physical therapy | 54.4% | 13.2% |
| % of residents receiving recreation therapy | 0.3% | 27.9% |
| % of residents receiving occupational therapy | 57.9% | 7.6% |
| % of residents diagnosed with depression | 33.1% | 23.9% |
| % of residents receiving depression medication | 58.5% | 47.8% |
| Taken antipsychotics without a diagnosis of psychosis | 28.0% | 26.9% |
| Daily physical restraints | 2.6% | 9.1% |

Source: Canadian Institute for Health Information

| Facility Fees for Extra Services | | | | | |
|---------------------------------------|----------|-----------------------------------|----------|--|--|
| Service | Included | Service | Included | | |
| Personal cable monthly service | No | Personal internet monthly service | No | | |
| Personal telephone monthly service | No | Other fees | | | |

Source: Facility

Link to web page

 $http://www.viha.ca/hcc/residential/locations/eagle_park.htm$



See the residential care survey results for this facility – https://surveybcseniors.org/carehomeresults/eagle-ridge-manor-island/



| Funding | |
|--|------|
| Funded nursing care hours per resident per day | 3.18 |
| Funded Allied Health hours per resident per day | 0.34 |
| Total 2015/16 funded direct care hours per resident per day | 3.52 |

Source: Health Authority

| Beds & Rooms | | | | | | |
|---|----------|----------------------|----------|--|--|--|
| Beds* | Quantity | Room Configuration** | Quantity | | | |
| Private beds (not publicly funded) | 0 | Private rooms | 22 | | | |
| Publicly funded beds (short- and long-term) | 22 | Semi-private rooms | 0 | | | |
| Total beds | 22 | Multi-person rooms | 0 | | | |

Eagle Ridge Manor QUICK FACTS continued

| Licensing (as of Dec 7, 2016) | | | | | | | |
|-------------------------------|-----------------------|---------------------------------|-----------------------|--|--|--|--|
| Date of last inspection | 08 Nov 2016 | Reason for inspection | Follow-up | | | | |
| Incidents 2015-16 | Quantity | | | | | | |
| Serious adverse events | 2 | | | | | | |
| Complaints 2015-16 | Quantity | Complaints 2015-16 | Quantity | | | | |
| Number of complaints | Info not available | Number substantiated complaints | Info not available | | | | |

Source: Health Authority

| Care Services & Quality (Oct 1, 2015-Sept 30, 2016) | Facility | BC Avg |
|---|----------|--------|
| % of residents receiving physical therapy | 5.7% | 13.2% |
| % of residents receiving recreation therapy | 0.0%* | 27.9% |
| % of residents receiving occupational therapy | 0.0%* | 7.6% |
| % of residents diagnosed with depression | 14.0% | 23.9% |
| % of residents receiving depression medication | 53.8% | 47.8% |
| Taken antipsychotics without a diagnosis of psychosis | 27.8% | 26.9% |
| Daily physical restraints | 16.6% | 9.1% |

Source: Canadian Institute for Health Information; * Zero indicates service is either not provided, or facility is not reporting data.

| Facility Fees for Extra Services | | | | | |
|------------------------------------|----------|-----------------------------------|----------|--|--|
| Service | Included | Service | Included | | |
| Personal cable monthly service | No | Personal internet monthly service | No | | |
| Personal telephone monthly service | No | Other fees | | | |

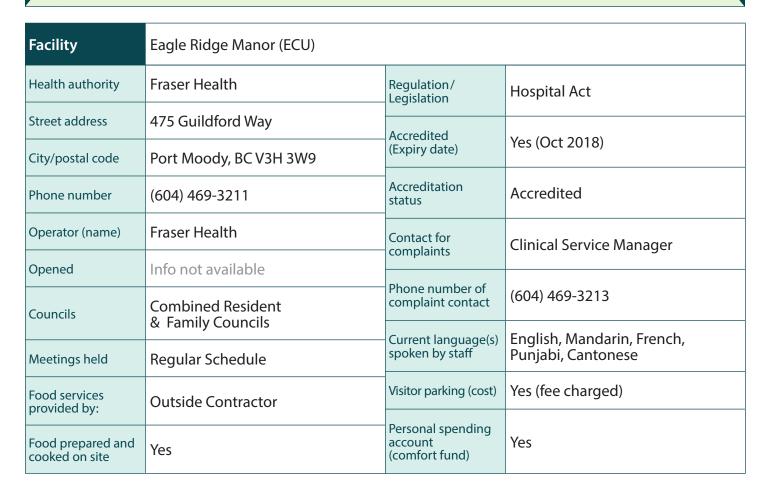
Source: Facility

Link to web page

http://www.viha.ca/hcc/residential/locations/eagle_ridge_manor.htm



See the residential care survey results for this facility – https://surveybcseniors.org/carehomeresults/eagle-ridge-manor-ecu-fha/



| Funding | |
|--|------|
| Funded nursing care hours per resident per day | 3.18 |
| Funded Allied Health hours per resident per day | 0.37 |
| Total 2015/16 funded direct care hours per resident per day | 3.55 |

Source: Health Authority

| Beds & Rooms | | | | | | |
|---|----------|----------------------|----------|--|--|--|
| Beds* | Quantity | Room Configuration** | Quantity | | | |
| Private beds (not publicly funded) | 0 | Private rooms | 39 | | | |
| Publicly funded beds (short- and long-term) | 75 | Semi-private rooms | 18 | | | |
| Total beds | 75 | Multi-person rooms | 0 | | | |

Eagle Ridge Manor (ECU) QUICK FACTS continued

| Licensing (as of Dec 7, 2016) | | | | | | | | |
|-----------------------------------|--|-----------------|------------------------------------|-------------------------------------|-----------------|-----------------|----------------------|--|
| Date of last licensing inspection | | 13 Jur | า 2016 | Reason for licensing inspection | | Follo | w-up | |
| Complaints 2015-16 Quantity | | ntity | Complaints 2 | 015-16 | Qua | ntity | | |
| Number of licensing complaints | ber of licensing complaints 0 Number sub | | Number substantiated licensing com | plaints | (|) | | |
| Incidents 2015-16 | Total Number | Per 100 beds | BC Avg / 100 beds | | Total Number | Per 100 beds | BC Avg / 100 beds | |
| Disease outbreak or occurrence | 0 | 0.0 | 0.7 | Medication error with adverse event | 0 | 0.0 | 0.2 | |
| Abuse/neglect | 0 | 0.0 | 1.0 | Missing or wandering person | 0 | 0.0 | 1.6 | |
| Fall with injury/Adverse event | 2 | 2.7 | 11.9 | Other injury | 0 | 0.0 | 1.6 | |
| Food or other poisoning | 0 | 0.0 | 0.1 | Aggression between persons in care | 0 | 0.0 | 1.5 | |

Source: Health Authority

| Care Services & Quality (Oct 1, 2015-Sept 30, 2016) | Facility | BC Avg |
|---|----------|--------|
| % of residents receiving physical therapy | 38.0% | 13.2% |
| % of residents receiving recreation therapy | 6.9% | 27.9% |
| % of residents receiving occupational therapy | 14.9% | 7.6% |
| % of residents diagnosed with depression | 27.7% | 23.9% |
| % of residents receiving depression medication | 67.1% | 47.8% |
| Taken antipsychotics without a diagnosis of psychosis | 20.8% | 26.9% |
| Daily physical restraints | 13.5% | 9.1% |

Source: Canadian Institute for Health Information

| Facility Fees for Extra Services | | | | | |
|------------------------------------|----------|-----------------------------------|----------|--|--|
| Service | Included | Service | Included | | |
| Personal cable monthly service | No | Personal internet monthly service | No | | |
| Personal telephone monthly service | No | Other fees | | | |

Source: Facility

Link to web page

http://www.fraserhealth.ca/find-us/residential-care-facilities/residential-care---tri-cities/eagle-ridge-manor



See the residential care survey results for this facility – https://surveybcseniors.org/carehomeresults/echo-village-island/

| Facility | Facility Echo Village | | | | |
|----------------------------------|--|--|--|--|--|
| Health authority | Vancouver Island | Regulation/ Legislation | Hospital Act | | |
| Street address | 4200 10th Avenue | Accredited | | | |
| City/postal code | Port Alberni, BC V9Y 4X3 | (Expiry date) | No | | |
| Phone number | (250) 724-1090 | Accreditation status | N/A | | |
| Operator (name) | Alberni-Clayoquot Continuing Care Society | Contact for complaints | Director of Care / Executive Director | | |
| Opened | 1991 | Phone number of complaint contact | (250) 724-6541 ext 249 / (250) 724-6541 ext 232 | | |
| Councils | Resident only | · | (250) 72 1 05 11 0.00 252 | | |
| Meetings held | Regular Schedule | Current language(s) spoken by staff | English, Punjabi | | |
| Food services provided by: | Operator | Visitor parking (cost) | Yes (no fee) | | |
| Food prepared and cooked on site | Yes | Personal spending account (comfort fund) | Yes | | |

| Funding | |
|--|-----------------------|
| Funded nursing care hours per resident per day | Info not available |
| Funded Allied Health hours per resident per day | |
| Total 2015/16 funded direct care hours per resident per day | 3.29 |

Source: Health Authority

| Beds & Rooms | | | | | | |
|---|----------|----------------------|----------|--|--|--|
| Beds* | Quantity | Room Configuration** | Quantity | | | |
| Private beds (not publicly funded) | 0 | Private rooms | 67 | | | |
| Publicly funded beds (short- and long-term) | 67 | Semi-private rooms | 0 | | | |
| Total beds | 67 | Multi-person rooms | 0 | | | |

Echo Village QUICK FACTS continued

| Licensing (as of Dec 7, 2016) | | | | | | | |
|-------------------------------|-----------------------|---------------------------------|-----------------------|--|--|--|--|
| Date of last inspection | 11 May 2016 | Reason for inspection | Routine | | | | |
| Incidents 2015-16 | Quantity | | | | | | |
| Serious adverse events | 3 | | | | | | |
| Complaints 2015-16 | Quantity | Complaints 2015-16 | Quantity | | | | |
| Number of complaints | Info not available | Number substantiated complaints | Info not available | | | | |

Source: Health Authority

| Care Services & Quality (Oct 1, 2015-Sept 30, 2016) | Facility | BC Avg |
|---|----------|--------|
| % of residents receiving physical therapy | 0.0%* | 13.2% |
| % of residents receiving recreation therapy | 0.0%* | 27.9% |
| % of residents receiving occupational therapy | 0.0%* | 7.6% |
| % of residents diagnosed with depression | 25.9% | 23.9% |
| % of residents receiving depression medication | 51.8% | 47.8% |
| Taken antipsychotics without a diagnosis of psychosis | 33.0% | 26.9% |
| Daily physical restraints | 0.0%* | 9.1% |

Source: Canadian Institute for Health Information; * Zero indicates service is either not provided, or facility is not reporting data.

| Facility Fees for Extra Services | | | | | | |
|------------------------------------|----------|-----------------------------------|---------------------|--|--|--|
| Service | Included | Service | Included | | | |
| Personal cable monthly service | No | Personal internet monthly service | No | | | |
| Personal telephone monthly service | No | Other fees | Specialty equipment | | | |

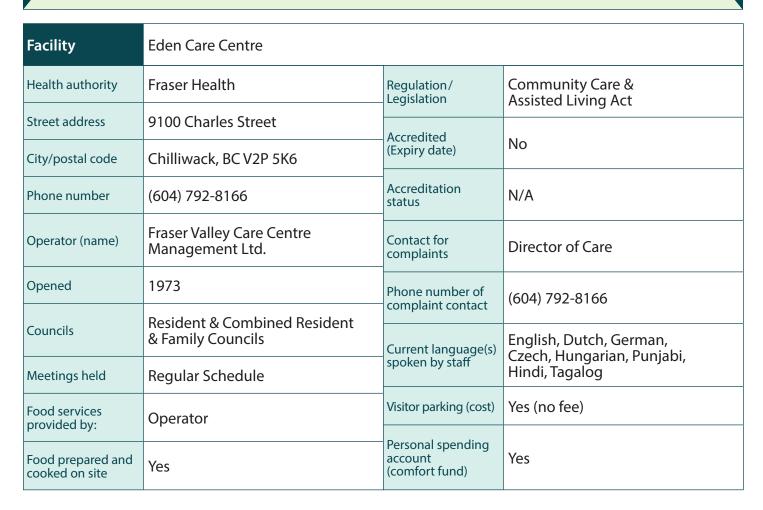
Source: Facility

Link to web page

http://www.viha.ca/hcc/residential/locations/echo_village.htm



See the residential care survey results for this facility – https://surveybcseniors.org/carehomeresults/eden-care-centre-fha/



| Funding | |
|--|------|
| Funded nursing care hours per resident per day | 2.48 |
| Funded Allied Health hours per resident per day | 0.31 |
| Total 2015/16 funded direct care hours per resident per day | 2.79 |

Source: Health Authority

| Beds & Rooms | | | | | |
|---|----------|----------------------|----------|--|--|
| Beds* | Quantity | Room Configuration** | Quantity | | |
| Private beds (not publicly funded) | 0 | Private rooms | 89 | | |
| Publicly funded beds (short- and long-term) | 89 | Semi-private rooms | 0 | | |
| Total beds | 89 | Multi-person rooms | 0 | | |

Eden Care Centre QUICK FACTS continued

| Licensing (as of Dec 7, 2016) | | | | | | | | |
|-----------------------------------|--------------------------|-----------------|----------------------|---|-----------------|-----------------|----------------------|--|
| Date of last licensing inspection | | 23 Feb 2016 | | Reason for licensing inspection | | Routine | | |
| Complaints 2 | Complaints 2015-16 Quant | | ntity | Complaints 2015-16 | | Quantity | | |
| Number of licensing complaints | | 0 | | Number substantiated licensing complaints | | 0 | | |
| Incidents 2015-16 | Total Number | Per 100 beds | BC Avg / 100 beds | | Total Number | Per 100 beds | BC Avg / 100 beds | |
| Disease outbreak or occurrence | 1 | 1.1 | 0.7 | Medication error with adverse event | 0 | 0.0 | 0.2 | |
| Abuse/neglect | 0 | 0.0 | 1.0 | Missing or wandering person | 1 | 1.1 | 1.6 | |
| Fall with injury/Adverse event | 18 | 20.2 | 11.9 | Other injury | 0 | 0.0 | 1.6 | |
| Food or other poisoning | 0 | 0.0 | 0.1 | Aggression between persons in care | 0 | 0.0 | 1.5 | |

Source: Health Authority

| Care Services & Quality (Oct 1, 2015-Sept 30, 2016) | Facility | BC Avg |
|---|----------|--------|
| % of residents receiving physical therapy | 2.2% | 13.2% |
| % of residents receiving recreation therapy | 76.0% | 27.9% |
| % of residents receiving occupational therapy | 0.3% | 7.6% |
| % of residents diagnosed with depression | 16.4% | 23.9% |
| % of residents receiving depression medication | 50.1% | 47.8% |
| Taken antipsychotics without a diagnosis of psychosis | 34.9% | 26.9% |
| Daily physical restraints | 49.6% | 9.1% |

Source: Canadian Institute for Health Information

| Facility Fees for Extra Services | | | | | | |
|---------------------------------------|----------|-----------------------------------|----------------------------------|--|--|--|
| Service | Included | Service | Included | | | |
| Personal cable monthly service | No | Personal internet monthly service | No | | | |
| Personal telephone monthly service | No | Other fees | As required specialized products | | | |

Source: Facility

Link to web page

http://www.fraserhealth.ca/find-us/residential-care-facilities/residential-care---chilliwack, -agassiz/edencare-centre



Elim Village, The Harrison/Harrison West QUICK FACTS as of January 2017

See the residential care survey results for this facility – https://surveybcseniors.org/carehomeresults/elim-village-the-harrisonharrison-west-fha/

| Facility | Elim Village, The Harrison/Harrison West | | | | | |
|----------------------------------|--|--|--|--|--|--|
| Health authority | Fraser Health | Regulation/ Legislation | Community Care & Assisted Living Act | | | |
| Street address | 9025 160th St. | Accredited (Expiry date) | Yes (Jun 2017) | | | |
| City/postal code | Surrey, BC V4N 2X7 | Accreditation | | | | |
| Phone number | (604) 583-3546 | status | Exemplary | | | |
| Operator (name) | Elim Christian Care Society | Contact for complaints | Available onsite | | | |
| Opened | 2009 | Phone number of complaint contact | Info not available | | | |
| Councils | Separate Resident & Family | <i>c</i> () | English, Dutch, German, Spanish, | | | |
| Meetings held | Regular Schedule | Current language(s) spoken by staff | French, Thai, Italian, Mandarin, Punjabi, Russian, Polish | | | |
| Food services provided by: | Contractor | Visitor parking (cost) | Yes (no fee) | | | |
| Food prepared and cooked on site | Yes | Personal spending account (comfort fund) | Yes | | | |

| Funding | |
|--|------|
| Funded nursing care hours per resident per day | 2.78 |
| Funded Allied Health hours per resident per day | 0.20 |
| Total 2015/16 funded direct care hours per resident per day | 2.98 |

Source: Health Authority

| Beds & Rooms | | | |
|---|----------|----------------------|----------|
| Beds* | Quantity | Room Configuration** | Quantity |
| Private beds (not publicly funded) | 18 | Private rooms | 181 |
| Publicly funded beds (short- and long-term) | 175 | Semi-private rooms | 6 |
| Total beds | 193 | Multi-person rooms | 0 |

Elim Village, The Harrison/Harrison West QUICK FACTS continued

| Licensing (as of Dec 7, 2016) | | | | | | | | |
|-----------------------------------|--------------------------------|-----------------|----------------------|-------------------------------------|-----------------|-----------------|----------------------|--|
| Date of last licensing inspection | | 30 Nov 2016 | | Reason for licensing inspection | | Routine | | |
| Complaints 2 | 015-16 | 6 Quantity | | Complaints 2 | 015-16 | Quantity | | |
| Number of licensing complaints | Number of licensing complaints | | 1 | Number substantiated licensing com | olaints | (|) | |
| Incidents 2015-16 | Total Number | Per 100 beds | BC Avg / 100 beds | | Total Number | Per 100 beds | BC Avg / 100 beds | |
| Disease outbreak or occurrence | 1 | 0.8 | 0.7 | Medication error with adverse event | 0 | 0.0 | 0.2 | |
| Abuse/neglect | 0 | 0.0 | 1.0 | Missing or wandering person | 0 | 0.0 | 1.6 | |
| Fall with injury/Adverse event | 12 | 10.2 | 11.9 | Other injury | 0 | 0.0 | 1.6 | |
| Food or other poisoning | 0 | 0.0 | 0.1 | Aggression between persons in care | 0 | 0.0 | 1.5 | |

Source: Health Authority

| Care Services & Quality (Oct 1, 2015-Sept 30, 2016) | Facility | BC Avg |
|---|----------|--------|
| % of residents receiving physical therapy | 0.4% | 13.2% |
| % of residents receiving recreation therapy | 3.8% | 27.9% |
| % of residents receiving occupational therapy | 0.1% | 7.6% |
| % of residents diagnosed with depression | 23.0% | 23.9% |
| % of residents receiving depression medication | 42.2% | 47.8% |
| Taken antipsychotics without a diagnosis of psychosis | 33.9% | 26.9% |
| Daily physical restraints | 2.4% | 9.1% |

Source: Canadian Institute for Health Information

| Facility Fees for Extra Services | | | | | | |
|---------------------------------------|----------|-----------------------------------|------------------------------|--|--|--|
| Service | Included | Service | Included | | | |
| Personal cable monthly service | No | Personal internet monthly service | Yes | | | |
| Personal telephone monthly service | No | Other fees | Sundries, specialty services | | | |

Source: Facility

Link to web page

http://www.fraserhealth.ca/find-us/residential-care-facilities/residential-care---surrey,-white-rock/the-harrison-at-elim-village

http://elimvillage.com/surrey/housing/residential-care/

Evergreen Baptist Home QUICK FACTS as of January 2017

https://surveybcseniors.org/carehomeresults/evergreen-baptist-home-fha/



| Facility | Evergreen Baptist Home | | | | |
|----------------------------------|---|--|--|--|--|
| Health authority | Fraser Health | Regulation/ Legislation | Community Care & Assisted Living Act | | |
| Street address | 1550 Oxford St | Accredited | , and the second | | |
| City/postal code | White Rock, BC V4B 3R5 | (Expiry date) | Yes (Dec 2017) | | |
| Phone number | (604) 536-3344 | Accreditation status | Exemplary | | |
| Operator (name) | Evergreen Heights Baptist Housing Society | Contact for complaints | Executive Director of Care | | |
| Opened | Info not available | Phone number of complaint contact | (604) 541-3838 | | |
| Councils | Separate & Combined Resident & Family Councils | Current language(s) | Tagalog, Punjabi, Japanese, | | |
| Meetings held | Regular Schedule | spoken by staff | Arabic, Spanish, Mandarin, Hindi, Cantonese, Mandarin, French | | |
| Food services provided by: | Operator | Visitor parking (cost) | Yes (no fee) | | |
| Food prepared and cooked on site | Yes | Personal spending account (comfort fund) | Yes | | |

| Funding | |
|--|------|
| Funded nursing care hours per resident per day | 2.48 |
| Funded Allied Health hours per resident per day | 0.31 |
| Total 2015/16 funded direct care hours per resident per day | 2.79 |

Source: Health Authority

| Beds & Rooms | | | | | | |
|---|----------|----------------------|----------|--|--|--|
| Beds* | Quantity | Room Configuration** | Quantity | | | |
| Private beds (not publicly funded) | 0 | Private rooms | 153 | | | |
| Publicly funded beds (short- and long-term) | 157 | Semi-private rooms | 2 | | | |
| Total beds | 157 | Multi-person rooms | 0 | | | |

Evergreen Baptist Home QUICK FACTS continued

| Licensing (as of Dec 7, 2016) | | | | | | | | | |
|-----------------------------------|-----------------|-----------------|----------------------|-------------------------------------|-----------------|-----------------|----------------------|--|--|
| Date of last licensing inspection | | 31 Ma | r 2016 | Reason for licensing inspection | | Follo | w-up | | |
| Complaints 2 | 015-16 | Qua | ntity | Complaints 2 | 015-16 | Qua | ntity | | |
| Number of licensing complaints | | (|) | Number substantiated licensing com | plaints | (|) | | |
| Incidents 2015-16 | Total Number | Per 100 beds | BC Avg / 100 beds | | Total Number | Per 100 beds | BC Avg / 100 beds | | |
| Disease outbreak or occurrence | 2 | 1.3 | 0.7 | Medication error with adverse event | 0 | 0.0 | 0.2 | | |
| Abuse/neglect | 1 | 0.6 | 1.0 | Missing or wandering person | 3 | 1.9 | 1.6 | | |
| Fall with injury/Adverse event | 34 | 21.7 | 11.9 | Other injury | 2 | 1.3 | 1.6 | | |
| Food or other poisoning | 0 | 0.0 | 0.1 | Aggression between persons in care | 1 | 0.6 | 1.5 | | |

Source: Health Authority

| Care Services & Quality (Oct 1, 2015-Sept 30, 2016) | Facility | BC Avg |
|---|----------|--------|
| % of residents receiving physical therapy | 0.0%* | 13.2% |
| % of residents receiving recreation therapy | 0.0%* | 27.9% |
| % of residents receiving occupational therapy | 0.0%* | 7.6% |
| % of residents diagnosed with depression | 12.2% | 23.9% |
| % of residents receiving depression medication | 51.8% | 47.8% |
| Taken antipsychotics without a diagnosis of psychosis | 21.9% | 26.9% |
| Daily physical restraints | 11.9% | 9.1% |

Source: Canadian Institute for Health Information; * Zero indicates service is either not provided, or facility is not reporting data.

| Facility Fees for Extra Services | | | | | | |
|------------------------------------|----|-----------------------------------|------------------------|--|--|--|
| Service Included Service Inc | | | | | | |
| Personal cable monthly service | No | Personal internet monthly service | No | | | |
| Personal telephone monthly service | No | Other fees | Clothing labelling fee | | | |

Source: Facility

Link to web page

http://www.fraserhealth.ca/find-us/residential-care-facilities/residential-care---surrey,-white-rock/evergreen-baptist-care-home

http://evergreen-home.com/



Evergreen House EC (Lions Gate Hospital) QUICK FACTSas of January 2017

See the residential care survey results for this facility – https://surveybcseniors.org/carehomeresults/evergreen-house-ec-lions-gate-hospital-vcha/



| Facility | Evergreen House EC (Lions Gate Hospital) | | | | | |
|----------------------------------|--|--|--------------------------|--|--|--|
| Health authority | Vancouver Coastal | Regulation/ Legislation | Hospital Act | | | |
| Street address | 231 East 15th Street | Accredited | | | | |
| City/postal code | North Vancouver, BC V7L 2L7 | (Expiry date) | Yes (Info not available) | | | |
| Phone number | (604) 988-3131 | Accreditation status | Info not available | | | |
| Operator (name) | Vancouver Coastal Health | Contact for | Info not available | | | |
| Opened | 1980 | complaints | | | | |
| Councils | Separate Resident | Phone number of complaint contact | Info not available | | | |
| | & Family Councils | Current language(s) | Info not available | | | |
| Meetings held | Regular Schedule | spoken by staff | IIIIO IIOL avallable | | | |
| Food services provided by: | Outside Contractor | Visitor parking (cost) | Info not available | | | |
| Food prepared and cooked on site | No | Personal spending account (comfort fund) | Info not available | | | |

| Funding | |
|--|------|
| Funded nursing care hours per resident per day | 2.97 |
| Funded Allied Health hours per resident per day | 0.29 |
| Total 2015/16 funded direct care hours per resident per day | 3.26 |

Source: Health Authority

| Beds & Rooms | | | | | | |
|---|----------|----------------------|----------|--|--|--|
| Beds* | Quantity | Room Configuration** | Quantity | | | |
| Private beds (not publicly funded) | 0 | Private rooms | 22 | | | |
| Publicly funded beds (short- and long-term) | 288 | Semi-private rooms | 9 | | | |
| Total beds | 288 | Multi-person rooms | 62 | | | |

Evergreen House EC (Lions Gate Hospital) QUICK FACTS continued

| Licensing (as of Dec 7, 2016) | | | | | | | | | |
|-----------------------------------|-------------------------|-----------------|----------------------|-------------------------------------|-----------------|-----------------|----------------------|--|--|
| Date of last licensing inspection | | 28 Jur | า 2016 | Reason for licensing inspection | | Rou | tine | | |
| Complaints 2 | laints 2015-16 Quantity | | Complaints 2015-16 | | Qua | ntity | | | |
| Number of licensing complaints | | 1 | 5 | Number substantiated licensing com | plaints | 3 | 3 | | |
| Incidents 2015-16 | Total Number | Per 100 beds | BC Avg / 100 beds | | Total Number | Per 100 beds | BC Avg / 100 beds | | |
| Disease outbreak or occurrence | 1 | 0.3 | 0.7 | Medication error with adverse event | 3 | 1.0 | 0.2 | | |
| Abuse/neglect | 0 | 0.0 | 1.0 | Missing or wandering person | 11 | 3.8 | 1.6 | | |
| Fall with injury/Adverse event | 11 | 3.8 | 11.9 | Other injury | 5 | 1.7 | 1.6 | | |
| Food or other poisoning | 0 | 0.0 | 0.1 | Aggression between persons in care | 0 | 0.0 | 1.5 | | |

Source: Health Authority

| Care Services & Quality (Oct 1, 2015-Sept 30, 2016) | Facility | BC Avg |
|---|----------|--------|
| % of residents receiving physical therapy | 17.8% | 13.2% |
| % of residents receiving recreation therapy | 6.0% | 27.9% |
| % of residents receiving occupational therapy | 13.0% | 7.6% |
| % of residents diagnosed with depression | 20.3% | 23.9% |
| % of residents receiving depression medication | 58.0% | 47.8% |
| Taken antipsychotics without a diagnosis of psychosis | 34.7% | 26.9% |
| Daily physical restraints | 2.2% | 9.1% |

Source: Canadian Institute for Health Information

| Facility Fees for Extra Services | | | | | | |
|---------------------------------------|----------|-----------------------------------|--------------------------------------|--|--|--|
| Service | Included | Service | Included | | | |
| Personal cable monthly service | No | Personal internet monthly service | No | | | |
| Personal telephone monthly service | No | Other fees | Hairdressing, podiatry, dentistry | | | |

Source: Facility

Link to web page

http://www.vch.ca/locations-and-services/find-health-services/residential-care/north-and-west-vancouver-residential-care/evergreen-house/



See the residential care survey results for this facility – https://surveybcseniors.org/carehomeresults/evergreen-seniors-home-island/



| Funding | |
|--|-----------------------|
| Funded nursing care hours per resident per day | Info not available |
| Funded Allied Health hours per resident per day | Info not available |
| Total 2015/16 funded direct care hours per resident per day | 3.27 |

Source: Health Authority

| Beds & Rooms | | | | | | |
|---|----------|----------------------|----------|--|--|--|
| Beds* | Quantity | Room Configuration** | Quantity | | | |
| Private beds (not publicly funded) | 12 | Private rooms | 34 | | | |
| Publicly funded beds (short- and long-term) | 25 | Semi-private rooms | 1 | | | |
| Total beds | 37 | Multi-person rooms | 0 | | | |

Evergreen Seniors Home QUICK FACTS continued

| Licensing (as of Dec 7, 2016) | | | | | | | |
|-----------------------------------|-----------------|-----------------|----------------------|---|-----------------|-----------------------|----------------------|
| Date of last licensing inspection | | 17 Ma | y 2016 | Reason for licensing inspection | | Follo | w-up |
| Complaints 2 | 015-16 | Qua | ntity | Complaints 2 | 015-16 | Qua | ntity |
| Number of licensing complaints | | | not lable | Number substantiated licensing complaints | | Info not available | |
| Incidents 2015-16 | Total Number | Per 100 beds | BC Avg / 100 beds | | Total Number | Per 100 beds | BC Avg / 100 beds |
| Disease outbreak or occurrence | 0 | 0.0 | 0.7 | Medication error with adverse event | 0 | 0.0 | 0.2 |
| Abuse/neglect | 0 | 0.0 | 1.0 | Missing or wandering person | 0 | 0.0 | 1.6 |
| Fall with injury/Adverse event | 6 | 16.2 | 11.9 | Other injury | 0 | 0.0 | 1.6 |
| Food or other poisoning | 0 | 0.0 | 0.1 | Aggression between persons in care | 1 | 2.7 | 1.5 |

Source: Health Authority

| Care Services & Quality (Oct 1, 2015-Sept 30, 2016) | Facility | BC Avg |
|---|----------|--------|
| % of residents receiving physical therapy | 13.0% | 13.2% |
| % of residents receiving recreation therapy | 3.6% | 27.9% |
| % of residents receiving occupational therapy | 0.0%* | 7.6% |
| % of residents diagnosed with depression | 12.2% | 23.9% |
| % of residents receiving depression medication | 54.4% | 47.8% |
| Taken antipsychotics without a diagnosis of psychosis | 15.3% | 26.9% |
| Daily physical restraints | 0.0%* | 9.1% |

Source: Canadian Institute for Health Information; * Zero indicates service is either not provided, or facility is not reporting data.

| Facility Fees for Extra Services | | | | | | |
|------------------------------------|----------|-----------------------------------|----------|--|--|--|
| Service | Included | Service | Included | | | |
| Personal cable monthly service | No | Personal internet monthly service | Yes | | | |
| Personal telephone monthly service | No | Other fees | | | | |

Source: Facility

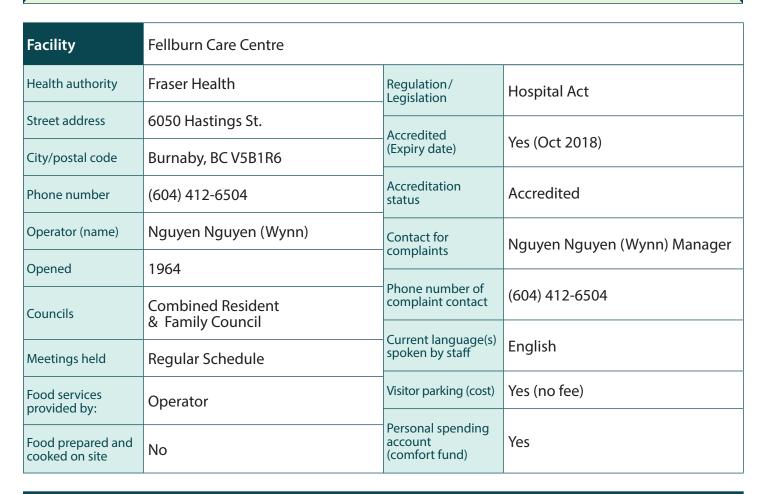
Link to web page

http://www.viha.ca/hcc/residential/locations/evergreen_seniors_home.htm

http://www.evergreenseniors.com/



See the residential care survey results for this facility – https://surveybcseniors.org/carehomeresults/fellburn-care-centre-fha/



| Funding | |
|--|------|
| Funded nursing care hours per resident per day | 3.05 |
| Funded Allied Health hours per resident per day | 0.34 |
| Total 2015/16 funded direct care hours per resident per day | 3.40 |

Source: Health Authority

| Beds & Rooms | | | | | | |
|---|----------|----------------------|----------|--|--|--|
| Beds* | Quantity | Room Configuration** | Quantity | | | |
| Private beds (not publicly funded) | 0 | Private rooms | 12 | | | |
| Publicly funded beds (short- and long-term) | 109 | Semi-private rooms | 19 | | | |
| Total beds | 109 | Multi-person rooms | 15 | | | |

Fellburn Care Centre QUICK FACTS continued

| Licensing (as of Dec 7, 2016) | | | | | | | |
|-----------------------------------|-----------------|-----------------|----------------------|---|-----------------|-----------------|----------------------|
| Date of last licensing inspection | | 05 Oc | t 2016 | Reason for licensing inspection | | Follow-up | |
| Complaints 2 | 015-16 | Quantity | | Complaints 2 | 015-16 | Quantity | |
| Number of licensing complaints | | (|) | Number substantiated licensing complaints | | 0 | |
| Incidents 2015-16 | Total Number | Per 100 beds | BC Avg / 100 beds | | Total Number | Per 100 beds | BC Avg / 100 beds |
| Disease outbreak or occurrence | 0 | 0.0 | 0.7 | Medication error with adverse event | 0 | 0.0 | 0.2 |
| Abuse/neglect | 0 | 0.0 | 1.0 | Missing or wandering person | 2 | 1.8 | 1.6 |
| Fall with injury/Adverse event | 8 | 7.3 | 11.9 | Other injury | 0 | 0.0 | 1.6 |
| Food or other poisoning | 0 | 0.0 | 0.1 | Aggression between persons in care | 1 | 0.9 | 1.5 |

Source: Health Authority

| Care Services & Quality (Oct 1, 2015-Sept 30, 2016) | Facility | BC Avg |
|---|----------|--------|
| % of residents receiving physical therapy | 21.5% | 13.2% |
| % of residents receiving recreation therapy | 28.4% | 27.9% |
| % of residents receiving occupational therapy | 15.4% | 7.6% |
| % of residents diagnosed with depression | 17.2% | 23.9% |
| % of residents receiving depression medication | 29.3% | 47.8% |
| Taken antipsychotics without a diagnosis of psychosis | 9.7% | 26.9% |
| Daily physical restraints | 11.5% | 9.1% |

Source: Canadian Institute for Health Information

| Facility Fees for Extra Services | | | | | | |
|------------------------------------|----------|-----------------------------------|--------------|--|--|--|
| Service | Included | Service | Included | | | |
| Personal cable monthly service | No | Personal internet monthly service | No | | | |
| Personal telephone monthly service | No | Other fees | Hairdressing | | | |

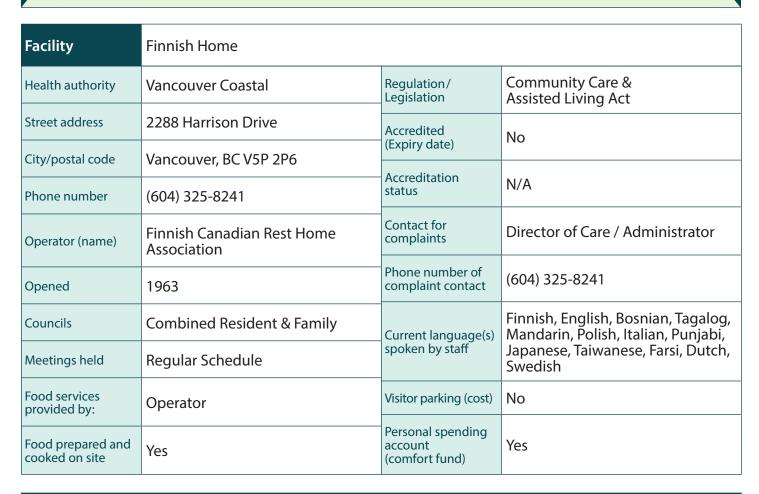
Source: Facility

Link to web page

http://www.fraserhealth.ca/find-us/residential-care-facilities/residential-care---burnaby/fellburn-care-centre



See the residential care survey results for this facility – https://surveybcseniors.org/carehomeresults/finnish-home-vcha/



| Funding | |
|--|------|
| Funded nursing care hours per resident per day | 2.62 |
| Funded Allied Health hours per resident per day | 0.20 |
| Total 2015/16 funded direct care hours per resident per day | 2.82 |

Source: Health Authority

| Beds & Rooms | | | | |
|---|----------|----------------------|----------|--|
| Beds* | Quantity | Room Configuration** | Quantity | |
| Private beds (not publicly funded) | 0 | Private rooms | 64 | |
| Publicly funded beds (short- and long-term) | 64 | Semi-private rooms | 0 | |
| Total beds | 64 | Multi-person rooms | 0 | |

Finnish Home QUICK FACTS continued

| Licensing (as of Dec 7, 2016) | | | | | | | |
|-----------------------------------|--|-----------------|----------------------------|-------------------------------------|-----------------|-----------------|----------------------|
| Date of last licensing inspection | | 22 Jun 2016 | | Reason for licensing inspection | | Rou | tine |
| Complaints 2015-16 | | Qua | Quantity Complaints 2015-1 | | 015-16 | 6 Quantity | |
| Number of licensing complaints | Info not available Number substantiated licensing complaints | | Info not available | | | | |
| Incidents 2015-16 | Total Number | Per 100 beds | BC Avg / 100 beds | | Total Number | Per 100 beds | BC Avg / 100 beds |
| Disease outbreak or occurrence | 0 | 0.0 | 0.7 | Medication error with adverse event | 0 | 0.0 | 0.2 |
| Abuse/neglect | 0 | 0.0 | 1.0 | Missing or wandering person | 1 | 1.6 | 1.6 |
| Fall with injury/Adverse event | 14 | 21.9 | 11.9 | Other injury | 1 | 1.6 | 1.6 |
| Food or other poisoning | 0 | 0.0 | 0.1 | Aggression between persons in care | 0 | 0.0 | 1.5 |

Source: Health Authority

| Care Services & Quality (Oct 1, 2015-Sept 30, 2016) | Facility | BC Avg |
|---|----------|--------|
| % of residents receiving physical therapy | 22.6% | 13.2% |
| % of residents receiving recreation therapy | 0.0%* | 27.9% |
| % of residents receiving occupational therapy | 0.4% | 7.6% |
| % of residents diagnosed with depression | 32.3% | 23.9% |
| % of residents receiving depression medication | 60.5% | 47.8% |
| Taken antipsychotics without a diagnosis of psychosis | 25.3% | 26.9% |
| Daily physical restraints | 5.9% | 9.1% |

Source: Canadian Institute for Health Information

| Facility Fees for Extra Services | | | | |
|------------------------------------|----------|-----------------------------------|----------|--|
| Service | Included | Service | Included | |
| Personal cable monthly service | No | Personal internet monthly service | No | |
| Personal telephone monthly service | No | Other fees | | |

Source: Facility

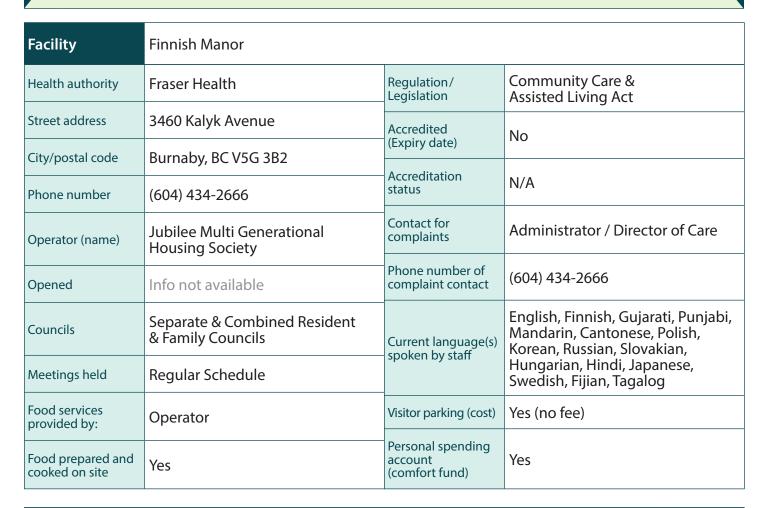
Link to web page

http://www.vch.ca/locations-and-services/find-health-services/residential-care/vancouver-residential-care/finnish-home/

http://finncare.ca/



See the residential care survey results for this facility – https://surveybcseniors.org/carehomeresults/finnish-manor-fha/



| Funding | |
|--|------|
| Funded nursing care hours per resident per day | 2.48 |
| Funded Allied Health hours per resident per day | 0.31 |
| Total 2015/16 funded direct care hours per resident per day | 2.79 |

Source: Health Authority

| Beds & Rooms | | | | |
|---|----------|----------------------|----------|--|
| Beds* | Quantity | Room Configuration** | Quantity | |
| Private beds (not publicly funded) | 0 | Private rooms | 12 | |
| Publicly funded beds (short- and long-term) | 60 | Semi-private rooms | 18 | |
| Total beds | 60 | Multi-person rooms | 3 | |

Finnish Manor QUICK FACTS continued

| Licensing (as of Dec 7, 2016) | | | | | | | |
|-----------------------------------|--|-----------------|------------------------------------|-------------------------------------|-----------------|-----------------|----------------------|
| Date of last licensing inspection | | 28 Nov 2016 | | Reason for licensing inspection | | Follo | w-up |
| Complaints 2 | 015-16 | 6 Quantity | | Complaints 2 | 015-16 | Qua | ntity |
| Number of licensing complaints | censing complaints 1 Number substantiated licensing co | | Number substantiated licensing com | omplaints 0 | |) | |
| Incidents 2015-16 | Total Number | Per 100 beds | BC Avg / 100 beds | | Total Number | Per 100 beds | BC Avg / 100 beds |
| Disease outbreak or occurrence | 1 | 1.7 | 0.7 | Medication error with adverse event | 0 | 0.0 | 0.2 |
| Abuse/neglect | 1 | 1.7 | 1.0 | Missing or wandering person | 0 | 0.0 | 1.6 |
| Fall with injury/Adverse event | 5 | 8.3 | 11.9 | Other injury | 0 | 0.0 | 1.6 |
| Food or other poisoning | 0 | 0.0 | 0.1 | Aggression between persons in care | 0 | 0.0 | 1.5 |

Source: Health Authority

| Care Services & Quality (Oct 1, 2015-Sept 30, 2016) | Facility | BC Avg |
|---|----------|--------|
| % of residents receiving physical therapy | 19.3% | 13.2% |
| % of residents receiving recreation therapy | 2.2% | 27.9% |
| % of residents receiving occupational therapy | 0.4% | 7.6% |
| % of residents diagnosed with depression | 19.9% | 23.9% |
| % of residents receiving depression medication | 37.6% | 47.8% |
| Taken antipsychotics without a diagnosis of psychosis | 10.4% | 26.9% |
| Daily physical restraints | 4.1% | 9.1% |

Source: Canadian Institute for Health Information

| Facility Fees for Extra Services | | | | | |
|------------------------------------|----------|-----------------------------------|----------|--|--|
| Service | Included | Service | Included | | |
| Personal cable monthly service | No | Personal internet monthly service | No | | |
| Personal telephone monthly service | No | Other fees | | | |

Source: Facility

Link to web page

http://www.fraserhealth.ca/find-us/residential-care-facilities/residential-care---burnaby/finnish-manor



See the residential care survey results for this facility – https://surveybcseniors.org/carehomeresults/fir-park-village-island/



| Funding | |
|--|-----------------------|
| Funded nursing care hours per resident per day | Info not available |
| Funded Allied Health hours per resident per day | Info not available |
| Total 2015/16 funded direct care hours per resident per day | 3.12 |

Source: Health Authority

| Beds & Rooms | | | | |
|---|----------|----------------------|----------|--|
| Beds* | Quantity | Room Configuration** | Quantity | |
| Private beds (not publicly funded) | 1 | Private rooms | 66 | |
| Publicly funded beds (short- and long-term) | 66 | Semi-private rooms | 0 | |
| Total beds | 67 | Multi-person rooms | 0 | |

Fir Park Village QUICK FACTS continued

| Licensing (as of Dec 7, 2016) | | | | | | | |
|-----------------------------------|-----------------|-----------------|--------------------------|---|-----------------|-----------------|----------------------|
| Date of last licensing inspection | | 17 Mar 2016 | | Reason for licensing inspection | | Follow-up | |
| Complaints 2 | 015-16 | Qua | Quantity Complaints 2015 | | 015-16 | Quantity | |
| Number of licensing complaints | | | 1 | Number substantiated licensing complaints | | , | 1 |
| Incidents 2015-16 | Total Number | Per 100 beds | BC Avg / 100 beds | | Total Number | Per 100 beds | BC Avg / 100 beds |
| Disease outbreak or occurrence | 4 | 6.0 | 0.7 | Medication error with adverse event | 0 | 0.0 | 0.2 |
| Abuse/neglect | 1 | 1.5 | 1.0 | Missing or wandering person | 7 | 10.4 | 1.6 |
| Fall with injury/Adverse event | 18 | 26.9 | 11.9 | Other injury | 0 | 0.0 | 1.6 |
| Food or other poisoning | 0 | 0.0 | 0.1 | Aggression between persons in care | 1 | 1.5 | 1.5 |

Source: Health Authority

| Care Services & Quality (Oct 1, 2015-Sept 30, 2016) | Facility | BC Avg |
|---|----------|--------|
| % of residents receiving physical therapy | 0.4% | 13.2% |
| % of residents receiving recreation therapy | 4.7% | 27.9% |
| % of residents receiving occupational therapy | 0.4% | 7.6% |
| % of residents diagnosed with depression | 33.2% | 23.9% |
| % of residents receiving depression medication | 49.1% | 47.8% |
| Taken antipsychotics without a diagnosis of psychosis | 27.1% | 26.9% |
| Daily physical restraints | 0.0%* | 9.1% |

Source: Canadian Institute for Health Information; * Zero indicates service is either not provided, or facility is not reporting data.

| Facility Fees for Extra Services | | | | | | | |
|------------------------------------|----------|-----------------------------------|--|--|--|--|--|
| Service | Included | Service | Included | | | | |
| Personal cable monthly service | No | Personal internet monthly service | No | | | | |
| Personal telephone monthly service | No | Other fees | Specialty equipment, medications not otherwise covered | | | | |

Source: Facility

Link to web page

http://www.viha.ca/hcc/residential/locations/fir_park_village.htm

Fischer Place/Mill Site Lodge QUICK FACTS as of January 2017

See the residential care survey results for this facility – https://surveybcseniors.org/carehomeresults/fischer-placemill-site-lodge-iha/



| Funding | |
|--|------|
| Funded nursing care hours per resident per day | 2.88 |
| Funded Allied Health hours per resident per day | 0.31 |
| Total 2015/16 funded direct care hours per resident per day | 3.19 |

account

(comfort fund)

Yes

Source: Health Authority

Food prepared and

cooked on site

Primarily

| Beds & Rooms | | | | | | | |
|---|----------|----------------------|----------|--|--|--|--|
| Beds* | Quantity | Room Configuration** | Quantity | | | | |
| Private beds (not publicly funded) | 0 | Private rooms | 79 | | | | |
| Publicly funded beds (short- and long-term) | 79 | Semi-private rooms | 0 | | | | |
| Total beds | 79 | Multi-person rooms | 0 | | | | |

Fischer Place/Mill Site Lodge QUICK FACTS continued

| Licensing (as of Dec 7, 2016) | | | | | | | |
|-----------------------------------|-----------------|-----------------|----------------------|---|-----------------|-----------------|----------------------|
| Date of last licensing inspection | | 14 Dec 2015 | | Reason for licensing inspection | | Monitoring | |
| Complaints 2 | 015-16 | Qua | ntity | ity Complaints 2015-16 | | Qua | ntity |
| Number of licensing complaints | | (|) | Number substantiated licensing complaints | | (|) |
| Incidents 2015-16 | Total Number | Per 100 beds | BC Avg / 100 beds | | Total Number | Per 100 beds | BC Avg / 100 beds |
| Disease outbreak or occurrence | 0 | 0.0 | 0.7 | Medication error with adverse event | 0 | 0.0 | 0.2 |
| Abuse/neglect | 0 | 0.0 | 1.0 | Missing or wandering person | 0 | 0.0 | 1.6 |
| Fall with injury/Adverse event | 11 | 13.9 | 11.9 | Other injury | 0 | 0.0 | 1.6 |
| Food or other poisoning | 0 | 0.0 | 0.1 | Aggression between persons in care | 0 | 0.0 | 1.5 |

Source: Health Authority

| Care Services & Quality (Oct 1, 2015-Sept 30, 2016) | Facility | BC Avg |
|---|----------|--------|
| % of residents receiving physical therapy | 1.0% | 13.2% |
| % of residents receiving recreation therapy | 6.8% | 27.9% |
| % of residents receiving occupational therapy | 0.7% | 7.6% |
| % of residents diagnosed with depression | 38.0% | 23.9% |
| % of residents receiving depression medication | 49.8% | 47.8% |
| Taken antipsychotics without a diagnosis of psychosis | 35.1% | 26.9% |
| Daily physical restraints | 3.8% | 9.1% |

Source: Canadian Institute for Health Information

| Facility Fees for Extra Services | | | | | | | | |
|------------------------------------|----------|-----------------------------------|----------|--|--|--|--|--|
| Service | Included | Service | Included | | | | | |
| Personal cable monthly service | No | Personal internet monthly service | Yes | | | | | |
| Personal telephone monthly service | No | Other fees | | | | | | |

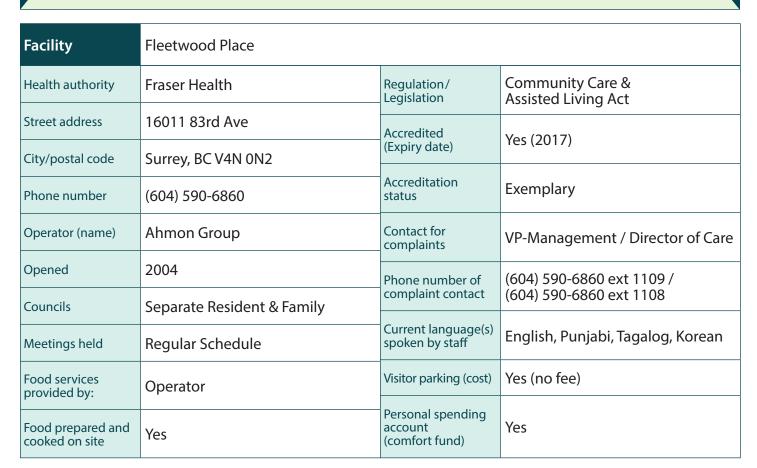
Source: Facility

Link to web page

https://www.interiorhealth.ca/FindUs/_layouts/FindUs/service.aspx?svcloc=Mill%20Site%20Lodge%20and%20Fischer%20Place



See the residential care survey results for this facility – https://surveybcseniors.org/carehomeresults/fleetwood-place-fha/



| Funding | |
|--|------|
| Funded nursing care hours per resident per day | 2.48 |
| Funded Allied Health hours per resident per day | 0.31 |
| Total 2015/16 funded direct care hours per resident per day | 2.79 |

Source: Health Authority

| Beds & Rooms | | | | | | |
|---|----------|----------------------|----------|--|--|--|
| Beds* | Quantity | Room Configuration** | Quantity | | | |
| Private beds (not publicly funded) | 13 | Private rooms | 108 | | | |
| Publicly funded beds (short- and long-term) | 95 | Semi-private rooms | 0 | | | |
| Total beds | 108 | Multi-person rooms | 0 | | | |

Fleetwood Place QUICK FACTS continued

| Licensing (as of Dec 7, 2016) | | | | | | | |
|-----------------------------------|-----------------|-----------------|----------------------------|---|-----------------|-----------------|----------------------|
| Date of last licensing inspection | | 18 Oct 2016 | | Reason for licensing inspection | | Routine | |
| Complaints 2 | 015-16 | Qua | Quantity Complaints 2015-1 | | 015-16 | Qua | ntity |
| Number of licensing complaints | | (|) | Number substantiated licensing complaints | | (| 0 |
| Incidents 2015-16 | Total Number | Per 100 beds | BC Avg / 100 beds | | Total Number | Per 100 beds | BC Avg / 100 beds |
| Disease outbreak or occurrence | 0 | 0.0 | 0.7 | Medication error with adverse event | 0 | 0.0 | 0.2 |
| Abuse/neglect | 0 | 0.0 | 1.0 | Missing or wandering person | 0 | 0.0 | 1.6 |
| Fall with injury/Adverse event | 13 | 11.6 | 11.9 | Other injury | 2 | 1.8 | 1.6 |
| Food or other poisoning | 0 | 0.0 | 0.1 | Aggression between persons in care | 2 | 1.8 | 1.5 |

Source: Health Authority

| Care Services & Quality (Oct 1, 2015-Sept 30, 2016) | Facility | BC Avg |
|---|----------|--------|
| % of residents receiving physical therapy | 56.9% | 13.2% |
| % of residents receiving recreation therapy | 70.3% | 27.9% |
| % of residents receiving occupational therapy | 1.5% | 7.6% |
| % of residents diagnosed with depression | 10.5% | 23.9% |
| % of residents receiving depression medication | 39.3% | 47.8% |
| Taken antipsychotics without a diagnosis of psychosis | 34.3% | 26.9% |
| Daily physical restraints | 14.1% | 9.1% |

Source: Canadian Institute for Health Information

| Facility Fees for Extra Services | | | | | | | |
|------------------------------------|----------|-----------------------------------|----------|--|--|--|--|
| Service | Included | Service | Included | | | | |
| Personal cable monthly service | No | Personal internet monthly service | N/A | | | | |
| Personal telephone monthly service | No | Other fees | | | | | |

Source: Facility

Link to web page

http://www.fraserhealth.ca/find-us/residential-care-facilities/residential-care---surrey,-white-rock/fleetwood-place

http://www.fleetwoodplace.ca/



See the residential care survey results for this facility – https://surveybcseniors.org/carehomeresults/forest-view-place-iha/

| Facility | Forest View Place | | | | | | |
|----------------------------------|----------------------------|--|------------------------------|--|--|--|--|
| Health authority | Interior Health | Regulation/ Legislation | Hospital Act | | | | |
| Street address | 640 Park Dr. | Accredited | Vos (Son 2010) | | | | |
| City/postal code | Clearwater, BC V0E 1N1 | (Expiry date) | Yes (Sep 2019) | | | | |
| Phone number | (250) 674-2244 | Accreditation status | Accredited | | | | |
| Operator (name) | Interior Health | Contact for complaints | Residential Care Coordinator | | | | |
| Opened | 2002 | Phone number of | (250) 674-4100 | | | | |
| Councils | Separate Resident & Family | complaint contact | (230) 674-4100 | | | | |
| Meetings held | Regular Schedule | Current language(s) spoken by staff | English, Hindi | | | | |
| Food services provided by: | Operator | Visitor parking (cost) | Yes (no fee) | | | | |
| Food prepared and cooked on site | Primarily | Personal spending account (comfort fund) | Yes | | | | |

| Funding | |
|--|------|
| Funded nursing care hours per resident per day | 2.96 |
| Funded Allied Health hours per resident per day | 0.36 |
| Total 2015/16 funded direct care hours per resident per day | 3.32 |

Source: Health Authority

| Beds & Rooms | | | | | | |
|---|----------|----------------------|----------|--|--|--|
| Beds* | Quantity | Room Configuration** | Quantity | | | |
| Private beds (not publicly funded) | 0 | Private rooms | 21 | | | |
| Publicly funded beds (short- and long-term) | 21 | Semi-private rooms | 0 | | | |
| Total beds | 21 | Multi-person rooms | 0 | | | |

Forest View Place QUICK FACTS continued

| Licensing (as of Dec 7, 2016) | | | | | | | | |
|-----------------------------------|-----------------|---|----------------------|-------------------------------------|-----------------|-----------------|----------------------|--|
| Date of last licensing inspection | | 08 Sep | o 2016 | Reason for licensing inspection | | Monit | toring | |
| Complaints 2 | 015-16 | 6 Quantity | | Complaints 2 | 2015-16 | | Quantity | |
| Number of licensing complaints | | 0 Number substantiated licensing complaints | | 0 | | | | |
| Incidents 2015-16 | Total Number | Per 100 beds | BC Avg / 100 beds | | Total Number | Per 100 beds | BC Avg / 100 beds | |
| Disease outbreak or occurrence | 0 | 0.0 | 0.7 | Medication error with adverse event | 0 | 0.0 | 0.2 | |
| Abuse/neglect | 1 | 4.8 | 1.0 | Missing or wandering person | 0 | 0.0 | 1.6 | |
| Fall with injury/Adverse event | 3 | 14.3 | 11.9 | Other injury | 1 | 4.8 | 1.6 | |
| Food or other poisoning | 0 | 0.0 | 0.1 | Aggression between persons in care | 1 | 4.8 | 1.5 | |

Source: Health Authority

| Care Services & Quality (Oct 1, 2015-Sept 30, 2016) | Facility | BC Avg |
|---|----------|--------|
| % of residents receiving physical therapy | 2.4% | 13.2% |
| % of residents receiving recreation therapy | 73.2% | 27.9% |
| % of residents receiving occupational therapy | 0.0%* | 7.6% |
| % of residents diagnosed with depression | 24.5% | 23.9% |
| % of residents receiving depression medication | 36.0% | 47.8% |
| Taken antipsychotics without a diagnosis of psychosis | 39.1% | 26.9% |
| Daily physical restraints | 13.4% | 9.1% |

Source: Canadian Institute for Health Information; * Zero indicates service is either not provided, or facility is not reporting data.

| Facility Fees for Extra Services | | | | | | | |
|------------------------------------|----------|-----------------------------------|----------|--|--|--|--|
| Service | Included | Service | Included | | | | |
| Personal cable monthly service | No | Personal internet monthly service | Yes | | | | |
| Personal telephone monthly service | No | Other fees | | | | | |

Source: Facility

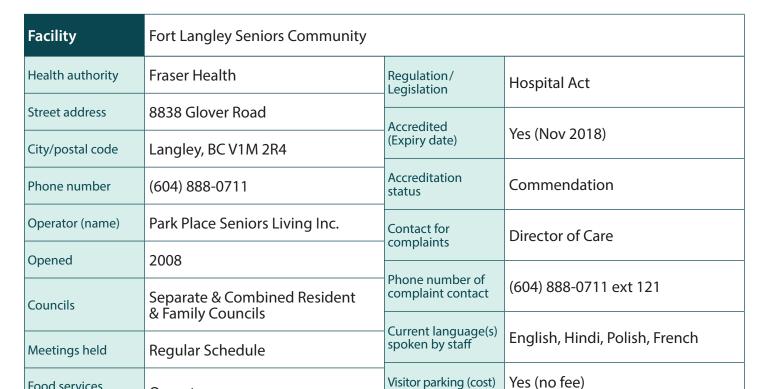
Link to web page

 $https://www.interiorhealth.ca/FindUs/_layouts/FindUs/service.aspx?svcloc=Forest\%20View\%20Place$



Fort Langley Seniors Community QUICK FACTS as of January 2017

See the residential care survey results for this facility https://surveybcseniors.org/carehomeresults/fort-langley-seniors-community-fha/



| Funding | |
|--|------|
| Funded nursing care hours per resident per day | 2.48 |
| Funded Allied Health hours per resident per day | 0.32 |
| Total 2015/16 funded direct care hours per resident per day | 2.80 |

Personal spending

(comfort fund)

No

account

Source: Health Authority

Food services

provided by:

cooked on site

Food prepared and

Operator

Yes

| Beds & Rooms | | | | | | |
|---|----------|----------------------|----------|--|--|--|
| Beds* | Quantity | Room Configuration** | Quantity | | | |
| Private beds (not publicly funded) | 14 | Private rooms | 68 | | | |
| Publicly funded beds (short- and long-term) | 82 | Semi-private rooms | 14 | | | |
| Total beds | 96 | Multi-person rooms | 0 | | | |

Fort Langley Seniors Community QUICK FACTS continued

| Licensing (as of Dec 7, 2016) | | | | | | | | |
|-----------------------------------|-----------------|---|----------------------|-------------------------------------|-----------------|-----------------|----------------------|--|
| Date of last licensing inspection | | 27 Ap | r 2015 | Reason for licensing inspection | | Follo | w-up | |
| Complaints 2 | 015-16 | 6 Quantity | | Complaints 2 | 015-16 | Quantity | | |
| Number of licensing complaints | | 0 Number substantiated licensing complaints | | 0 | | | | |
| Incidents 2015-16 | Total Number | Per 100 beds | BC Avg / 100 beds | | Total Number | Per 100 beds | BC Avg / 100 beds | |
| Disease outbreak or occurrence | 0 | 0.0 | 0.7 | Medication error with adverse event | 0 | 0.0 | 0.2 | |
| Abuse/neglect | 0 | 0.0 | 1.0 | Missing or wandering person | 0 | 0.0 | 1.6 | |
| Fall with injury/Adverse event | 8 | 8.3 | 11.9 | Other injury | 1 | 1.0 | 1.6 | |
| Food or other poisoning | 0 | 0.0 | 0.1 | Aggression between persons in care | 0 | 0.0 | 1.5 | |

Source: Health Authority

| Care Services & Quality (Oct 1, 2015-Sept 30, 2016) | Facility | BC Avg |
|---|----------|--------|
| % of residents receiving physical therapy | 12.1% | 13.2% |
| % of residents receiving recreation therapy | 76.2% | 27.9% |
| % of residents receiving occupational therapy | 0.0%* | 7.6% |
| % of residents diagnosed with depression | 15.6% | 23.9% |
| % of residents receiving depression medication | 44.6% | 47.8% |
| Taken antipsychotics without a diagnosis of psychosis | 28.1% | 26.9% |
| Daily physical restraints | 0.0%* | 9.1% |

Source: Canadian Institute for Health Information; * Zero indicates service is either not provided, or facility is not reporting data.

| Facility Fees for Extra Services | | | | | | | |
|------------------------------------|----------|-----------------------------------|------------------------|--|--|--|--|
| Service | Included | Service | Included | | | | |
| Personal cable monthly service | No | Personal internet monthly service | No | | | | |
| Personal telephone monthly service | No | Other fees | Clothing labelling fee | | | | |

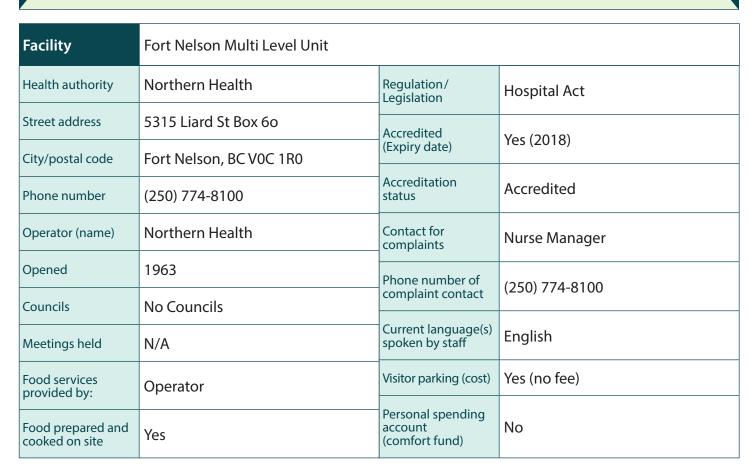
Source: Facility

Link to web page

http://www.simpsonmanor.ca/

Fort Nelson Multi Level Unit QUICK FACTS as of January 2017

Resident survey feedback on this facility – (Facility-level results for facilities with fewer than 10 respondents are not accessible)



| Funding | |
|--|-----------------------|
| Funded nursing care hours per resident per day | 2.33 |
| Funded Allied Health hours per resident per day | Info not available |
| Total 2015/16 funded direct care hours per resident per day | 2.33 |

Source: Health Authority

| Beds & Rooms | | | | | |
|---|----------|----------------------|----------|--|--|
| Beds* | Quantity | Room Configuration** | Quantity | | |
| Private beds (not publicly funded) | 0 | Private rooms | 7 | | |
| Publicly funded beds (short- and long-term) | 7 | Semi-private rooms | 0 | | |
| Total beds | 7 | Multi-person rooms | 0 | | |

Fort Nelson Multi Level Unit QUICK FACTS continued

| Licensing (as of Dec 7, 2016) | | | | | | | |
|-----------------------------------|-----------------|-----------------|--|-------------------------------------|-----------------|-----------------|----------------------|
| Date of last licensing inspection | | 12 Mar 2012 | | Reason for licensing inspection | | Rou | tine |
| Complaints 2 | 015-16 | Quantity | | Complaints 2 | 015-16 | Qua | ntity |
| Number of licensing complaints | mplaints | | Info not available Number substantiated lice | | olaints | | not lable |
| Incidents 2015-16 | Total Number | Per 100 beds | BC Avg / 100 beds | | Total Number | Per 100 beds | BC Avg / 100 beds |
| Disease outbreak or occurrence | 0 | 0.0 | 0.7 | Medication error with adverse event | 0 | 0.0 | 0.2 |
| Abuse/neglect | 0 | 0.0 | 1.0 | Missing or wandering person | 0 | 0.0 | 1.6 |
| Fall with injury/Adverse event | 1 | 14.3 | 11.9 | Other injury | 0 | 0.0 | 1.6 |
| Food or other poisoning | 0 | 0.0 | 0.1 | Aggression between persons in care | 0 | 0.0 | 1.5 |

Source: Health Authority

| Care Services & Quality (Oct 1, 2015-Sept 30, 2016) | Facility | BC Avg |
|---|-----------------------|--------|
| % of residents receiving physical therapy | 46.4% | 13.2% |
| % of residents receiving recreation therapy | 0.0%* | 27.9% |
| % of residents receiving occupational therapy | 0.0%* | 7.6% |
| % of residents diagnosed with depression | 33.9% | 23.9% |
| % of residents receiving depression medication | 33.9% | 47.8% |
| Taken antipsychotics without a diagnosis of psychosis | Info not available | 26.9% |
| Daily physical restraints | Info not available | 9.1% |

Source: Canadian Institute for Health Information; * Zero indicates service is either not provided, or facility is not reporting data.

| Facility Fees for Extra Services | | | | | |
|------------------------------------|----------|-----------------------------------|----------|--|--|
| Service | Included | Service | Included | | |
| Personal cable monthly service | Yes | Personal internet monthly service | Yes | | |
| Personal telephone monthly service | No | Other fees | | | |

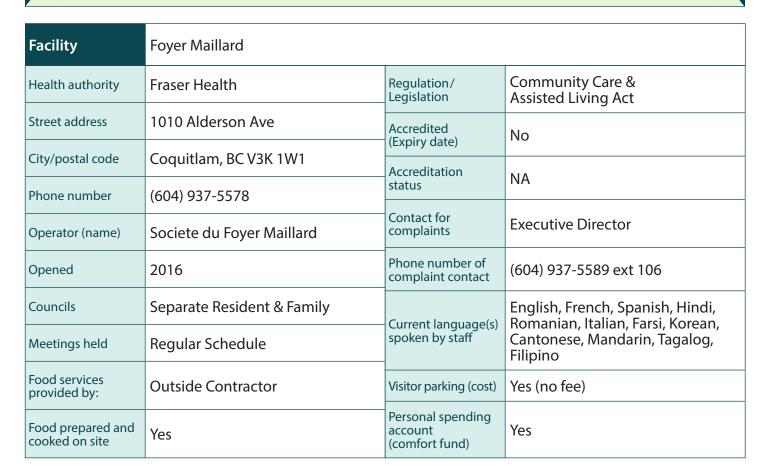
Source: Facility

Link to web page

https://northernhealth.ca/YourHealth/HomeandCommunityCare/HomeandCommunityCareServices/ResidentialCare/ResidentialCareFacilities.aspx#12880429-fort-nelson-fort-nelson-hospital



See the residential care survey results for this facility – https://surveybcseniors.org/carehomeresults/foyer-maillard-fha/



| Funding | |
|--|-----------------------|
| Funded nursing care hours per resident per day | Info not available |
| Funded Allied Health hours per resident per day | Info not available |
| Total 2015/16 funded direct care hours per resident per day | Info not available |

Source: Health Authority

| Beds & Rooms | | | | | |
|---|----------|----------------------|----------|--|--|
| Beds* | Quantity | Room Configuration** | Quantity | | |
| Private beds (not publicly funded) | 0 | Private rooms | 125 | | |
| Publicly funded beds (short- and long-term) | 125 | Semi-private rooms | 0 | | |
| Total beds | 125 | Multi-person rooms | 0 | | |

Foyer Maillard QUICK FACTS continued

| Licensing (as of Dec 7, 2016) | | | | | | | |
|-----------------------------------|-----------------------|-----------------------|----------------------|--|-----------------------|-----------------------|----------------------|
| Date of last licensing inspection | | 24-Nov-16 | | Reason for licensing inspection | | Routine | |
| Complaints 2 | 015-16 | Qua | ntity | Complaints 2 | 015-16 | Quai | ntity |
| Number of licensing complaints | | | not lable | Number substantiated licensing com | plaints | Info not available | |
| Incidents 2015-16 | Total Number | Per 100 beds | BC Avg / 100 beds | | Total Number | Per 100 beds | BC Avg / 100 beds |
| Disease outbreak or occurrence | | Info not available | 0.7 | Medication error with adverse event | Info not available | Info not available | 0.2 |
| Abuse/neglect | | Info not available | 1.0 | Missing or wandering person | Info not available | Info not available | 1.6 |
| Fall with injury/Adverse event | | Info not available | 11.9 | Other injury | Info not available | Info not available | 1.6 |
| Food or other poisoning | Info not available | Info not available | 0.1 | Aggression between persons in care | Info not available | Info not available | 1.5 |

Source: Health Authority

| Care Services & Quality (Oct 1, 2015-Sept 30, 2016) | Facility | BC Avg |
|---|-----------------------|--------|
| % of residents receiving physical therapy | Info not available | 13.2% |
| % of residents receiving recreation therapy | Info not available | 27.9% |
| % of residents receiving occupational therapy | Info not available | 7.6% |
| % of residents diagnosed with depression | Info not available | 23.9% |
| % of residents receiving depression medication | Info not available | 47.8% |
| Taken antipsychotics without a diagnosis of psychosis | Info not available | 26.9% |
| Daily physical restraints | Info not available | 9.1% |

Source: Canadian Institute for Health Information

| Facility Fees for Extra Services | | | | |
|---------------------------------------|----------|-----------------------------------|---|--|
| Service | Included | Service | Included | |
| Personal cable monthly service | No | Personal internet monthly service | No | |
| Personal telephone monthly service | No | Other fees | Transportation, companion services, specialized hygiene products and equipment, clothes labeling, foot care and hair dressing | |

Source: Facility

Link to web page

http://www.fraserhealth.ca/find-us/residential-care-facilities/residential-care---tri-cities/foyer-maillard http://www.foyermaillard.ca/



See the residential care survey results for this facility – https://surveybcseniors.org/carehomeresults/fraser-hope-lodge-fha/



| Funding | |
|--|------|
| Funded nursing care hours per resident per day | 3.15 |
| Funded Allied Health hours per resident per day | 0.18 |
| Total 2015/16 funded direct care hours per resident per day | 3.33 |

Source: Health Authority

| Beds & Rooms | | | | | |
|---|----------|----------------------|----------|--|--|
| Beds* | Quantity | Room Configuration** | Quantity | | |
| Private beds (not publicly funded) | 0 | Private rooms | 46 | | |
| Publicly funded beds (short- and long-term) | 50 | Semi-private rooms | 2 | | |
| Total beds | 50 | Multi-person rooms | 0 | | |

Fraser Hope Lodge QUICK FACTS continued

| Licensing (as of Dec 7, 2016) | | | | | | | | |
|-----------------------------------|--|-----------------|----------------------|-------------------------------------|-----------------|-----------------|----------------------|--|
| Date of last licensing inspection | | 02 Ma | y 2016 | Reason for licensing inspection | | Routine | | |
| Complaints 2015-16 Quan | | ntity | Complaints 2015-16 | | Quantity | | | |
| Number of licensing complaints | nplaints 0 Number substantiated licensing complaints | | (| 0 | | | | |
| Incidents 2015-16 | Total Number | Per 100 beds | BC Avg / 100 beds | | Total Number | Per 100 beds | BC Avg / 100 beds | |
| Disease outbreak or occurrence | 1 | 2.0 | 0.7 | Medication error with adverse event | 0 | 0.0 | 0.2 | |
| Abuse/neglect | 1 | 2.0 | 1.0 | Missing or wandering person | 0 | 0.0 | 1.6 | |
| Fall with injury/Adverse event | 1 | 2.0 | 11.9 | Other injury | 0 | 0.0 | 1.6 | |
| Food or other poisoning | 0 | 0.0 | 0.1 | Aggression between persons in care | 0 | 0.0 | 1.5 | |

Source: Health Authority

| Care Services & Quality (Oct 1, 2015-Sept 30, 2016) | Facility | BC Avg |
|---|----------|--------|
| % of residents receiving physical therapy | 40.8% | 13.2% |
| % of residents receiving recreation therapy | 61.6% | 27.9% |
| % of residents receiving occupational therapy | 3.8% | 7.6% |
| % of residents diagnosed with depression | 32.0% | 23.9% |
| % of residents receiving depression medication | 52.0% | 47.8% |
| Taken antipsychotics without a diagnosis of psychosis | 21.5% | 26.9% |
| Daily physical restraints | 0.6% | 9.1% |

Source: Canadian Institute for Health Information

| Facility Fees for Extra Services | | | | | | | |
|------------------------------------|----------|-----------------------------------|----------|--|--|--|--|
| Service | Included | Service | Included | | | | |
| Personal cable monthly service | No | Personal internet monthly service | No | | | | |
| Personal telephone monthly service | No | Other fees | | | | | |

Source: Facility

Link to web page

http://www.fraserhealth.ca/find-us/locations/our-locations?&site_id=1770



Fraserview Retirement Community QUICK FACTS as of January 2017

See the residential care survey results for this facility – https://surveybcseniors.org/carehomeresults/fraserview-retirement-community-vcha/



| Funding | |
|--|------|
| Funded nursing care hours per resident per day | 2.46 |
| Funded Allied Health hours per resident per day | 0.19 |
| Total 2015/16 funded direct care hours per resident per day | 2.65 |

Source: Health Authority

| Beds & Rooms | | | | | | | |
|---|----------|----------------------|----------|--|--|--|--|
| Beds* | Quantity | Room Configuration** | Quantity | | | | |
| Private beds (not publicly funded) | 4 | Private rooms | 33 | | | | |
| Publicly funded beds (short- and long-term) | 101 | Semi-private rooms | 37 | | | | |
| Total beds | 105 | Multi-person rooms | 0 | | | | |

Fraserview Retirement Community QUICK FACTS continued

| Licensing (as of Dec 7, 2016) | | | | | | | | |
|-----------------------------------|---|-----------------|----------------------|-------------------------------------|-----------------|-----------------|----------------------|--|
| Date of last licensing inspection | | 17 Feb 2016 | | Reason for licensing inspection | | Follow-up | | |
| Complaints 2 | 015-16 | 5-16 Quantity | | Complaints 2 | 015-16 | Quantity | | |
| Number of licensing complaints | ensing complaints 1 Number substantiated licensing complaints | | (|) | | | | |
| Incidents 2015-16 | Total Number | Per 100 beds | BC Avg / 100 beds | | Total Number | Per 100 beds | BC Avg / 100 beds | |
| Disease outbreak or occurrence | 2 | 1.9 | 0.7 | Medication error with adverse event | 0 | 0.0 | 0.2 | |
| Abuse/neglect | 1 | 0.9 | 1.0 | Missing or wandering person | 4 | 3.7 | 1.6 | |
| Fall with injury/Adverse event | 15 | 14.0 | 11.9 | Other injury | 1 | 0.9 | 1.6 | |
| Food or other poisoning | 0 | 0.0 | 0.1 | Aggression between persons in care | | 0.0 | 1.5 | |

Source: Health Authority

| Care Services & Quality (Oct 1, 2015-Sept 30, 2016) | Facility | BC Avg |
|---|----------|--------|
| % of residents receiving physical therapy | 0.0%* | 13.2% |
| % of residents receiving recreation therapy | 9.1% | 27.9% |
| % of residents receiving occupational therapy | 2.3% | 7.6% |
| % of residents diagnosed with depression | 13.6% | 23.9% |
| % of residents receiving depression medication | 22.7% | 47.8% |
| Taken antipsychotics without a diagnosis of psychosis | 12.6% | 26.9% |
| Daily physical restraints | 4.6% | 9.1% |

Source: Canadian Institute for Health Information; * Zero indicates service is either not provided, or facility is not reporting data.

| Facility Fees for Extra Services | | | | | | | |
|------------------------------------|----------|-----------------------------------|----------|--|--|--|--|
| Service | Included | Service | Included | | | | |
| Personal cable monthly service | No | Personal internet monthly service | N/A | | | | |
| Personal telephone monthly service | No | Other fees | | | | | |

Source: Facility

| Link to web page | |
|------------------|--|
| www.kaigo.ca | |

Gateway Lodge Complex Care QUICK FACTS as of January 2017

See the residential care survey results for this facility – https://surveybcseniors.org/carehomeresults/gateway-lodge-complex-care-nha/



| Funding | |
|--|-----------------------|
| Funded nursing care hours per resident per day | 3.08 |
| Funded Allied Health hours per resident per day | Info not available |
| Total 2015/16 funded direct care hours per resident per day | 3.13 |

Source: Health Authority

| Beds & Rooms | | | | | | | | |
|---|----------|----------------------|----------|--|--|--|--|--|
| Beds* | Quantity | Room Configuration** | Quantity | | | | | |
| Private beds (not publicly funded) | 0 | Private rooms | 120 | | | | | |
| Publicly funded beds (short- and long-term) | 120 | Semi-private rooms | 0 | | | | | |
| Total beds | 120 | Multi-person rooms | 0 | | | | | |

Gateway Lodge Complex Care QUICK FACTS continued

| Licensing (as of Dec 7, 2016) | | | | | | | | |
|-----------------------------------|---|-----------------|----------------------|-------------------------------------|-----------------|-----------------|----------------------|--|
| Date of last licensing inspection | | 21 Jar | າ 2014 | Reason for licensing inspection | | Rou | tine | |
| Complaints 2 | omplaints 2015-16 | | ntity | Complaints 2015-16 | | Qua | ntity | |
| Number of licensing complaints | nsing complaints Info not available Number substantiated licensing complaints | | | not lable | | | | |
| Incidents 2015-16 | Total Number | Per 100 beds | BC Avg / 100 beds | | Total Number | Per 100 beds | BC Avg / 100 beds | |
| Disease outbreak or occurrence | 0 | 0.0 | 0.7 | Medication error with adverse event | 0 | 0.0 | 0.2 | |
| Abuse/neglect | 1 | 0.8 | 1.0 | Missing or wandering person | 0 | 0.0 | 1.6 | |
| Fall with injury/Adverse event | 8 | 6.7 | 11.9 | Other injury | 8 | 6.7 | 1.6 | |
| Food or other poisoning | 0 | 0.0 | 0.1 | Aggression between persons in care | 1 | 0.8 | 1.5 | |

Source: Health Authority

| Care Services & Quality (Oct 1, 2015-Sept 30, 2016) | Facility | BC Avg |
|---|----------|--------|
| % of residents receiving physical therapy | 1.5% | 13.2% |
| % of residents receiving recreation therapy | 63.5% | 27.9% |
| % of residents receiving occupational therapy | 3.7% | 7.6% |
| % of residents diagnosed with depression | 35.5% | 23.9% |
| % of residents receiving depression medication | 59.8% | 47.8% |
| Taken antipsychotics without a diagnosis of psychosis | 36.6% | 26.9% |
| Daily physical restraints | 33.6% | 9.1% |

Source: Canadian Institute for Health Information

| Facility Fees for Extra Services | | | | | | | | |
|------------------------------------|----------|-----------------------------------|----------|--|--|--|--|--|
| Service | Included | Service | Included | | | | | |
| Personal cable monthly service | No | Personal internet monthly service | No | | | | | |
| Personal telephone monthly service | No | Other fees | | | | | | |

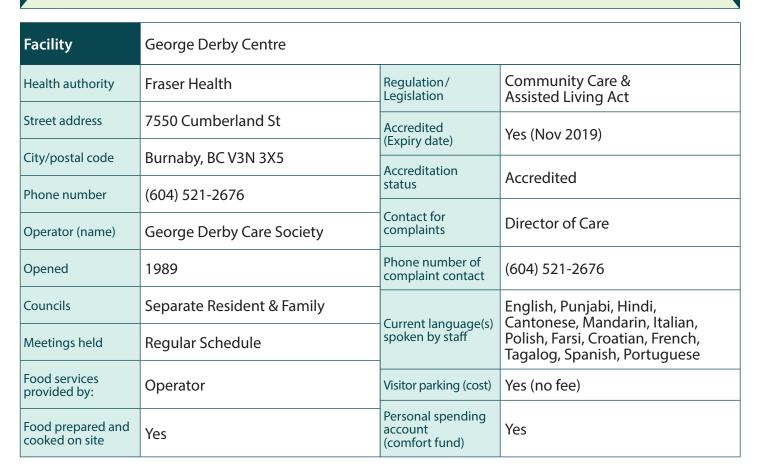
Source: Facility

Link to web page

https://northernhealth.ca/YourHealth/HomeandCommunityCare/HomeandCommunityCareServices/ResidentialCare/ResidentialCareFacilities.aspx#12880438-prince-george-gateway-lodge



See the residential care survey results for this facility – https://surveybcseniors.org/carehomeresults/george-derby-centre-fha/



| Funding | |
|--|------|
| Funded nursing care hours per resident per day | 2.54 |
| Funded Allied Health hours per resident per day | 0.33 |
| Total 2015/16 funded direct care hours per resident per day | 2.87 |

Source: Health Authority

| Beds & Rooms | | | | | | | |
|---|----------|----------------------|----------|--|--|--|--|
| Beds* | Quantity | Room Configuration** | Quantity | | | | |
| Private beds (not publicly funded) | 0 | Private rooms | 284 | | | | |
| Publicly funded beds (short- and long-term) | 300 | Semi-private rooms | 8 | | | | |
| Total beds | 300 | Multi-person rooms | 0 | | | | |

George Derby Centre QUICK FACTS *continued*

| Licensing (as of Dec 7, 2016) | | | | | | | |
|-----------------------------------|-----------------|-----------------|----------------------|---|-----------------|-----------------|----------------------|
| Date of last licensing inspection | | 28 Nov 2016 | | Reason for licensing inspection | | Follow-up | |
| Complaints 2 | 015-16 | Qua | ntity | Complaints 2015-16 | | 6 Quantity | |
| Number of licensing complaints | | | 1 | Number substantiated licensing complaints | | 0 | |
| Incidents 2015-16 | Total Number | Per 100 beds | BC Avg / 100 beds | | Total Number | Per 100 beds | BC Avg / 100 beds |
| Disease outbreak or occurrence | 3 | 1.0 | 0.7 | Medication error with adverse event | 0 | 0.0 | 0.2 |
| Abuse/neglect | 0 | 0.0 | 1.0 | Missing or wandering person | 3 | 1.0 | 1.6 |
| Fall with injury/Adverse event | 38 | 12.7 | 11.9 | Other injury | 3 | 1.0 | 1.6 |
| Food or other poisoning | 0 | 0.0 | 0.1 | Aggression between persons in care | 2 | 0.7 | 1.5 |

Source: Health Authority

| Care Services & Quality (Oct 1, 2015-Sept 30, 2016) | Facility | BC Avg |
|---|----------|--------|
| % of residents receiving physical therapy | 19.5% | 13.2% |
| % of residents receiving recreation therapy | 25.0% | 27.9% |
| % of residents receiving occupational therapy | 2.1% | 7.6% |
| % of residents diagnosed with depression | 14.5% | 23.9% |
| % of residents receiving depression medication | 38.7% | 47.8% |
| Taken antipsychotics without a diagnosis of psychosis | 26.7% | 26.9% |
| Daily physical restraints | 2.0% | 9.1% |

Source: Canadian Institute for Health Information

| Facility Fees for Extra Services | | | | | | | | |
|------------------------------------|----------|-----------------------------------|------------------------|--|--|--|--|--|
| Service | Included | Service | Included | | | | | |
| Personal cable monthly service | No | Personal internet monthly service | No | | | | | |
| Personal telephone monthly service | No | Other fees | Clothing labelling fee | | | | | |

Source: Facility

Link to web page

http://www.fraserhealth.ca/find-us/residential-care-facilities/residential-care---burnaby/george-derby-centre



See the residential care survey results for this facility – https://surveybcseniors.org/carehomeresults/george-pearson-vcha/

| Facility | George Pearson | | | | | | |
|----------------------------------|--------------------------|--|---|--|--|--|--|
| Health authority | Vancouver Coastal | Regulation/ Legislation | Hospital Act | | | | |
| Street address | 700 West 57th Ave. | Accredited | Yes (2016) | | | | |
| City/postal code | Vancouver, BC V6P 1S1 | (Expiry date) | 103 (2010) | | | | |
| Phone number | (604) 321-3231 | Accreditation status | Accredited | | | | |
| Operator (name) | Vancouver Coastal Health | Contact for complaints | Manager | | | | |
| Opened | 1980 | Phone number of complaint contact | (604) 322-8308 | | | | |
| Councils | Resident only | | English, Spanish, Mandarin, | | | | |
| Meetings held | Regular Schedule | Current language(s) spoken by staff | Cantonese, Hindi, Tagalog, French, Punjabi | | | | |
| Food services provided by: | Operator | Visitor parking (cost) | Yes (no fee) | | | | |
| Food prepared and cooked on site | Yes | Personal spending account (comfort fund) | Yes | | | | |

| Funding | |
|--|------|
| Funded nursing care hours per resident per day | 4.86 |
| Funded Allied Health hours per resident per day | 0.86 |
| Total 2015/16 funded direct care hours per resident per day | 5.72 |

Source: Health Authority

| Beds & Rooms | | | | | | |
|---|----------|----------------------|----------|--|--|--|
| Beds* | Quantity | Room Configuration** | Quantity | | | |
| Private beds (not publicly funded) | 0 | Private rooms | 54 | | | |
| Publicly funded beds (short- and long-term) | 114 | Semi-private rooms | 13 | | | |
| Total beds | 114 | Multi-person rooms | 7 | | | |

George Pearson QUICK FACTS continued

| Licensing (as of Dec 7, 2016) | | | | | | | |
|-----------------------------------|-----------------|-----------------|----------------------|---|-----------------|-----------------|----------------------|
| Date of last licensing inspection | | 04 Apr 2016 | | Reason for licensing inspection | | Routine | |
| Complaints 2 | 015-16 | Qua | ntity | Complaints 2015-10 | | Quantity | |
| Number of licensing complaints | | 2 | 2 | Number substantiated licensing complaints | | 2 | |
| Incidents 2015-16 | Total Number | Per 100 beds | BC Avg / 100 beds | | Total Number | Per 100 beds | BC Avg / 100 beds |
| Disease outbreak or occurrence | 0 | 0.0 | 0.7 | Medication error with adverse event | 3 | 2.6 | 0.2 |
| Abuse/neglect | 0 | 0.0 | 1.0 | Missing or wandering person | 1 | 0.9 | 1.6 |
| Fall with injury/Adverse event | 12 | 10.5 | 11.9 | Other injury | 3 | 2.6 | 1.6 |
| Food or other poisoning | 0 | 0.0 | 0.1 | Aggression between persons in care | 0 | 0.0 | 1.5 |

Source: Health Authority

| Care Services & Quality (Oct 1, 2015-Sept 30, 2016) | Facility | BC Avg |
|---|----------|--------|
| % of residents receiving physical therapy | 52.8% | 13.2% |
| % of residents receiving recreation therapy | 60.7% | 27.9% |
| % of residents receiving occupational therapy | 21.4% | 7.6% |
| % of residents diagnosed with depression | 8.9% | 23.9% |
| % of residents receiving depression medication | 43.6% | 47.8% |
| Taken antipsychotics without a diagnosis of psychosis | 36.8% | 26.9% |
| Daily physical restraints | 10.0% | 9.1% |

Source: Canadian Institute for Health Information

| Facility Fees for Extra Services | | | | | | | |
|------------------------------------|----------|-----------------------------------|----------|--|--|--|--|
| Service | Included | Service | Included | | | | |
| Personal cable monthly service | Yes | Personal internet monthly service | No | | | | |
| Personal telephone monthly service | No | Other fees | | | | | |

Source: Facility

Link to web page

http://www.vch.ca/locations-and-services/find-health-services/residential-care/vancouver-residential-care/george-pearson-centre/

Operator

Yes

German Canadian Care Home QUICK FACTS as of January 2017

Yes (no fee)

Yes

See the residential care survey results for this facility – https://surveybcseniors.org/carehomeresults/german-canadian-care-home-vcha/

| Facility | German Canadian Care Home | | | | | | |
|------------------|-------------------------------|--|---|--|--|--|--|
| Health authority | Vancouver Coastal | Regulation/ Legislation | Community Care & Assisted Living Act | | | | |
| Street address | 2010 Harrison Drive | Accredited | Yes (Nov 2016) | | | | |
| City/postal code | Vancouver, BC V5P 2P6 | (Expiry date) Accreditation | , | | | | |
| Phone number | (604) 713-6500 | status | Exemplary | | | | |
| Operator (name) | German Canadian Homes Society | Contact for complaints | CEO | | | | |
| Opened | 1979 | Phone number of complaint contact | (604) 713-6503 | | | | |
| Councils | Separate Resident & Family | (c | English, German, Polish, Hungarian, Mandarin, Cantonese, Tagalog, Farsi, Romanian, Bulgarian, Japanese, Russian, Punjabi | | | | |
| Meetings held | Regular Schedule | Current language(s) spoken by staff | | | | | |
| Food services | Operator | Visitor parking (cost) | Yes (no fee) | | | | |

| Funding | |
|--|------|
| Funded nursing care hours per resident per day | 2.52 |
| Funded Allied Health hours per resident per day | 0.28 |
| Total 2015/16 funded direct care hours per resident per day | 2.80 |

Visitor parking (cost)

Personal spending

(comfort fund)

account

Source: Health Authority

provided by:

cooked on site

Food prepared and

| Beds & Rooms | | | | | | |
|---|----------|----------------------|----------|--|--|--|
| Beds* | Quantity | Room Configuration** | Quantity | | | |
| Private beds (not publicly funded) | 2 | Private rooms | 76 | | | |
| Publicly funded beds (short- and long-term) | 132 | Semi-private rooms | 29 | | | |
| Total beds | 134 | Multi-person rooms | 0 | | | |

German Canadian Care Home QUICK FACTS continued

| Licensing (as of Dec 7, 2016) | | | | | | | |
|-----------------------------------|---|-----------------|----------------------|-------------------------------------|-----------------|-----------------|----------------------|
| Date of last licensing inspection | | 28 Sep 2016 | | Reason for licensing inspection | | Follow-up | |
| Complaints 2 | 015-16 | 6 Quantity | | Complaints 2 | 015-16 | Quantity | |
| Number of licensing complaints | licensing complaints Info not available Number substantiated licensing complaints | | olaints | Info not available | | | |
| Incidents 2015-16 | Total Number | Per 100 beds | BC Avg / 100 beds | | Total Number | Per 100 beds | BC Avg / 100 beds |
| Disease outbreak or occurrence | 1 | 0.7 | 0.7 | Medication error with adverse event | 0 | 0.0 | 0.2 |
| Abuse/neglect | 0 | 0.0 | 1.0 | Missing or wandering person | 4 | 3.0 | 1.6 |
| Fall with injury/Adverse event | 11 | 8.2 | 11.9 | Other injury | 0 | 0.0 | 1.6 |
| Food or other poisoning | 0 | 0.0 | 0.1 | Aggression between persons in care | 6 | 4.5 | 1.5 |

Source: Health Authority

| Care Services & Quality (Oct 1, 2015-Sept 30, 2016) | Facility | BC Avg |
|---|----------|--------|
| % of residents receiving physical therapy | 15.7% | 13.2% |
| % of residents receiving recreation therapy | 83.4% | 27.9% |
| % of residents receiving occupational therapy | 63.5% | 7.6% |
| % of residents diagnosed with depression | 16.3% | 23.9% |
| % of residents receiving depression medication | 44.2% | 47.8% |
| Taken antipsychotics without a diagnosis of psychosis | 45.1% | 26.9% |
| Daily physical restraints | 4.5% | 9.1% |

Source: Canadian Institute for Health Information

| Facility Fees for Extra Services | | | | | | | |
|------------------------------------|----------|-----------------------------------|------------------------|--|--|--|--|
| Service | Included | Service | Included | | | | |
| Personal cable monthly service | No | Personal internet monthly service | Yes | | | | |
| Personal telephone monthly service | Yes | Other fees | Clothing labelling fee | | | | |

Source: Facility

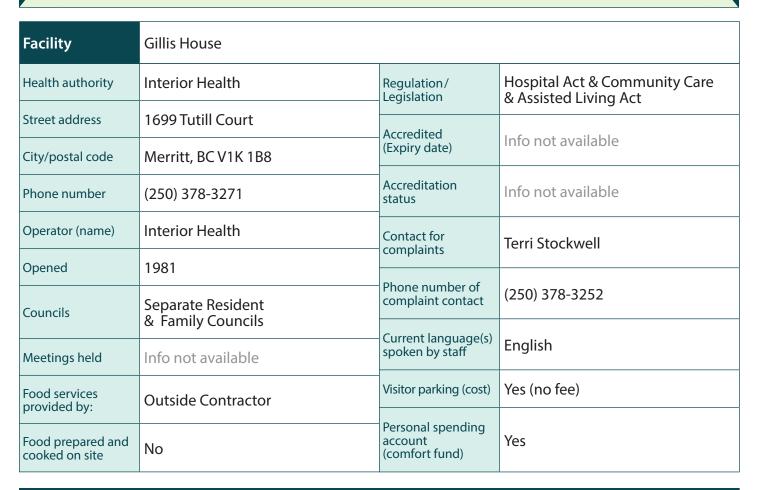
Link to web page

http://www.vch.ca/locations-and-services/find-health-services/residential-care/vancouver-residential-care/german-canadian-care-home/

http://www.gcch.ca/



See the residential care survey results for this facility – https://surveybcseniors.org/carehomeresults/gillis-house-iha/



| Funding | |
|--|------|
| Funded nursing care hours per resident per day | 2.88 |
| Funded Allied Health hours per resident per day | 0.33 |
| Total 2015/16 funded direct care hours per resident per day | 3.21 |

Source: Health Authority

| Beds & Rooms | | | | | | |
|---|----------|----------------------|----------|--|--|--|
| Beds* | Quantity | Room Configuration** | Quantity | | | |
| Private beds (not publicly funded) | 0 | Private rooms | 52 | | | |
| Publicly funded beds (short- and long-term) | 74 | Semi-private rooms | 7 | | | |
| Total beds | 74 | Multi-person rooms | 2 | | | |

Gillis House QUICK FACTS continued

| Licensing (as of Dec 7, 2016) | | | | | | | |
|-----------------------------------|--|-----------------|----------------------|-------------------------------------|-----------------|-----------------|----------------------|
| Date of last licensing inspection | | 17 Ma | y 2016 | Reason for licensing inspection | | Monit | toring |
| Complaints 2015-16 | | Qua | Quantity Complaints | | 015-16 | 15-16 Quanti | |
| Number of licensing complaints | complaints 2 Number substantiated licensing complaints | | 1 | | | | |
| Incidents 2015-16 | Total Number | Per 100 beds | BC Avg / 100 beds | | Total Number | Per 100 beds | BC Avg / 100 beds |
| Disease outbreak or occurrence | 0 | 0.0 | 0.7 | Medication error with adverse event | 0 | 0.0 | 0.2 |
| Abuse/neglect | 0 | 0.0 | 1.0 | Missing or wandering person | 2 | 2.7 | 1.6 |
| Fall with injury/Adverse event | 9 | 12.2 | 11.9 | Other injury | 1 | 1.4 | 1.6 |
| Food or other poisoning | 0 | 0.0 | 0.1 | Aggression between persons in care | 0 | 0.0 | 1.5 |

Source: Health Authority

| Care Services & Quality (Oct 1, 2015-Sept 30, 2016) | Facility | BC Avg |
|---|----------|--------|
| % of residents receiving physical therapy | 8.3% | 13.2% |
| % of residents receiving recreation therapy | 0.4% | 27.9% |
| % of residents receiving occupational therapy | 0.4% | 7.6% |
| % of residents diagnosed with depression | 17.7% | 23.9% |
| % of residents receiving depression medication | 50.7% | 47.8% |
| Taken antipsychotics without a diagnosis of psychosis | 48.0% | 26.9% |
| Daily physical restraints | 5.5% | 9.1% |

Source: Canadian Institute for Health Information

| Facility Fees for Extra Services | | | | | | | |
|------------------------------------|----------|-----------------------------------|----------|--|--|--|--|
| Service | Included | Service | Included | | | | |
| Personal cable monthly service | No | Personal internet monthly service | No | | | | |
| Personal telephone monthly service | No | Other fees | | | | | |

Source: Facility

Link to web page

https://www.interiorhealth.ca/FindUs/_layouts/FindUs/service.aspx?svcloc=Gillis%20House



See the residential care survey results for this facility – https://surveybcseniors.org/carehomeresults/glacier-view-lodge-island/



| Funding | |
|--|-----------------------|
| Funded nursing care hours per resident per day | Info not available |
| Funded Allied Health hours per resident per day | Info not available |
| Total 2015/16 funded direct care hours per resident per day | 3.11 |

Source: Health Authority

| Beds & Rooms | | | | | |
|---|----------|----------------------|----------|--|--|
| Beds* | Quantity | Room Configuration** | Quantity | | |
| Private beds (not publicly funded) | 0 | Private rooms | 102 | | |
| Publicly funded beds (short- and long-term) | 102 | Semi-private rooms | 0 | | |
| Total beds | 102 | Multi-person rooms | 0 | | |

Glacier View Lodge QUICK FACTS continued

| Licensing (as of Dec 7, 2016) | | | | | | | |
|-----------------------------------|----------------------------|-----------------|--|---|-----------------|-----------------|----------------------|
| Date of last licensing inspection | | 15 No | 5 Nov 2016 Reason for licensing inspection | | | Rou | tine |
| Complaints 2 | omplaints 2015-16 Quantity | | ntity | Complaints 2 | 015-16 | Qua | ntity |
| Number of licensing complaints | | 7 | 7 | Number substantiated licensing complaints | | 5 | |
| Incidents 2015-16 | Total Number | Per 100 beds | BC Avg / 100 beds | | Total Number | Per 100 beds | BC Avg / 100 beds |
| Disease outbreak or occurrence | 1 | 1.0 | 0.7 | Medication error with adverse event | 0 | 0.0 | 0.2 |
| Abuse/neglect | 3 | 2.9 | 1.0 | Missing or wandering person | 2 | 2.0 | 1.6 |
| Fall with injury/Adverse event | 10 | 9.8 | 11.9 | Other injury | 0 | 0.0 | 1.6 |
| Food or other poisoning | 0 | 0.0 | 0.1 | Aggression between persons in care | 0 | 0.0 | 1.5 |

Source: Health Authority

| Care Services & Quality (Oct 1, 2015-Sept 30, 2016) | Facility | BC Avg |
|---|----------|--------|
| % of residents receiving physical therapy | 9.8% | 13.2% |
| % of residents receiving recreation therapy | 8.1% | 27.9% |
| % of residents receiving occupational therapy | 3.4% | 7.6% |
| % of residents diagnosed with depression | 31.9% | 23.9% |
| % of residents receiving depression medication | 61.9% | 47.8% |
| Taken antipsychotics without a diagnosis of psychosis | 24.5% | 26.9% |
| Daily physical restraints | 19.1% | 9.1% |

Source: Canadian Institute for Health Information

| Facility Fees for Extra Services | | | | | |
|------------------------------------|----------|-----------------------------------|------------------------|--|--|
| Service | Included | Service | Included | | |
| Personal cable monthly service | No | Personal internet monthly service | Yes | | |
| Personal telephone monthly service | No | Other fees | Clothing labelling fee | | |

Source: Facility

Link to web page

http://www.viha.ca/hcc/residential/locations/glacier_view_lodge.htm

http://www.glacierviewlodge.ca/



See the residential care survey results for this facility – https://surveybcseniors.org/carehomeresults/glengarry-hospital-island/



| Facility | Glengarry Hospital | | | | |
|----------------------------------|-------------------------|--|--|--|--|
| Health authority | Vancouver Island | Regulation/ Legislation | Hospital Act | | |
| Street address | 1780 Fairfield Rd. | Accredited | Yes (Apr 2018) | | |
| City/postal code | Victoria, BC V8S 1G7 | (Expiry date) | 105 (7 (р. 2010) | | |
| Phone number | (250) 370-5736 | Accreditation status | Accredited | | |
| Operator (name) | Vancouver Island Health | Contact for complaints | Shelley Gurvey | | |
| Opened | 1965 | Phone number of complaint contact | (250) 370-5736 | | |
| Councils | Family only | | English, German, Farsi, French, | | |
| Meetings held | Regular Schedule | Current language(s) spoken by staff | Tagalog, Punjabi, Spanish, Mandarin, Korean | | |
| Food services provided by: | Outside Contractor | Visitor parking (cost) | Yes (fee charged) | | |
| Food prepared and cooked on site | Yes | Personal spending account (comfort fund) | Yes | | |

| Funding | |
|--|------|
| Funded nursing care hours per resident per day | 2.86 |
| Funded Allied Health hours per resident per day | 0.36 |
| Total 2015/16 funded direct care hours per resident per day | 3.22 |

Source: Health Authority

| Beds & Rooms | | | | | |
|---|----------|----------------------|----------|--|--|
| Beds* | Quantity | Room Configuration** | Quantity | | |
| Private beds (not publicly funded) | 0 | Private rooms | 10 | | |
| Publicly funded beds (short- and long-term) | 135 | Semi-private rooms | 18 | | |
| Total beds | 135 | Multi-person rooms | 34 | | |

Glengarry Hospital QUICK FACTS *continued*

| Licensing (as of Dec 7, 2016) | | | | | | |
|-------------------------------|-----------------------|---------------------------------|-----------------------|--|--|--|
| Date of last inspection | 08 Sep 2016 | Reason for inspection | Routine | | | |
| Incidents 2015-16 | Quantity | | | | | |
| Serious adverse events | 3 | | | | | |
| Complaints 2015-16 | Quantity | Complaints 2015-16 | Quantity | | | |
| Number of complaints | Info not available | Number substantiated complaints | Info not available | | | |

Source: Health Authority

| Care Services & Quality (Oct 1, 2015-Sept 30, 2016) | Facility | BC Avg |
|---|----------|--------|
| % of residents receiving physical therapy | 2.2% | 13.2% |
| % of residents receiving recreation therapy | 38.9% | 27.9% |
| % of residents receiving occupational therapy | 57.5% | 7.6% |
| % of residents diagnosed with depression | 30.0% | 23.9% |
| % of residents receiving depression medication | 52.9% | 47.8% |
| Taken antipsychotics without a diagnosis of psychosis | 21.9% | 26.9% |
| Daily physical restraints | 5.7% | 9.1% |

Source: Canadian Institute for Health Information

| Facility Fees for Extra Services | | | | | |
|------------------------------------|----------|-----------------------------------|----------|--|--|
| Service | Included | Service | Included | | |
| Personal cable monthly service | No | Personal internet monthly service | No | | |
| Personal telephone monthly service | No | Other fees | | | |

Source: Facility

Link to web page

http://www.viha.ca/hcc/residential/locations/glengarry.htm

Glenwarren Private Hospital QUICK FACTS as of January 2017

See the residential care survey results for this facility – https://surveybcseniors.org/carehomeresults/glenwarren-private-hospital-island/



| Funding | |
|--|-----------------------|
| Funded nursing care hours per resident per day | Info not available |
| Funded Allied Health hours per resident per day | Info not available |
| Total 2015/16 funded direct care hours per resident per day | 3.11 |

Source: Health Authority

| Beds & Rooms | | | |
|---|----------|----------------------|----------|
| Beds* | Quantity | Room Configuration** | Quantity |
| Private beds (not publicly funded) | 29 | Private rooms | 46 |
| Publicly funded beds (short- and long-term) | 101 | Semi-private rooms | 20 |
| Total beds | 130 | Multi-person rooms | 11 |

Glenwarren Private Hospital QUICK FACTS continued

| Licensing (as of Dec 7, 2016) | | | | | | | |
|-------------------------------|-----------------------|---------------------------------|-----------------------|--|--|--|--|
| Date of last inspection | 22 Nov 2016 | Reason for inspection | Routine | | | | |
| Incidents 2015-16 | Quantity | | | | | | |
| Serious adverse events | 0 | | | | | | |
| Complaints 2015-16 | Quantity | Complaints 2015-16 | Quantity | | | | |
| Number of complaints | Info not available | Number substantiated complaints | Info not available | | | | |

Source: Health Authority

| Care Services & Quality (Oct 1, 2015-Sept 30, 2016) | Facility | BC Avg |
|---|----------|--------|
| % of residents receiving physical therapy | 0.5% | 13.2% |
| % of residents receiving recreation therapy | 18.4% | 27.9% |
| % of residents receiving occupational therapy | 0.0%* | 7.6% |
| % of residents diagnosed with depression | 20.7% | 23.9% |
| % of residents receiving depression medication | 64.1% | 47.8% |
| Taken antipsychotics without a diagnosis of psychosis | 21.4% | 26.9% |
| Daily physical restraints | 2.1% | 9.1% |

Source: Canadian Institute for Health Information; * Zero indicates service is either not provided, or facility is not reporting data.

| Facility Fees for Extra Services | | | | | |
|------------------------------------|----------|-----------------------------------|----------|--|--|
| Service | Included | Service | Included | | |
| Personal cable monthly service | No | Personal internet monthly service | Yes | | |
| Personal telephone monthly service | No | Other fees | | | |

Source: Facility

Link to web page

http://www.viha.ca/hcc/residential/locations/glenwarren.htm

http://www.reveraliving.com/glenwarren



See the residential care survey results for this facility – https://surveybcseniors.org/carehomeresults/glenwood-care-centre-fha/



| Funding | |
|--|------|
| Funded nursing care hours per resident per day | 2.52 |
| Funded Allied Health hours per resident per day | 0.30 |
| Total 2015/16 funded direct care hours per resident per day | 2.82 |

Source: Health Authority

| Beds & Rooms | | | | | |
|---|----|--------------------|----|--|--|
| Beds* Quantity Room Configuration** | | | | | |
| Private beds (not publicly funded) | 8 | Private rooms | 37 | | |
| Publicly funded beds (short- and long-term) | 29 | Semi-private rooms | 0 | | |
| Total beds | 37 | Multi-person rooms | 0 | | |

Glenwood Care Centre QUICK FACTS continued

| Licensing (as of Dec 7, 2016) | | | | | | | |
|-----------------------------------|--------------------------|-----------------|---|-------------------------------------|-----------------|-----------------|----------------------|
| Date of last licensing inspection | | 09 Sep | o 2016 | Reason for licensing inspection | | Rou | tine |
| Complaints 2 | plaints 2015-16 Quantity | | ntity | Complaints 2 | 015-16 | Qua | ntity |
| Number of licensing complaints | | | Number substantiated licensing complaints | | olaints | 0 | |
| Incidents 2015-16 | Total Number | Per 100 beds | BC Avg / 100 beds | | Total Number | Per 100 beds | BC Avg / 100 beds |
| Disease outbreak or occurrence | 0 | 0.0 | 0.7 | Medication error with adverse event | 0 | 0.0 | 0.2 |
| Abuse/neglect | 0 | 0.0 | 1.0 | Missing or wandering person | 0 | 0.0 | 1.6 |
| Fall with injury/Adverse event | 0 | 0.0 | 11.9 | Other injury | 0 | 0.0 | 1.6 |
| Food or other poisoning | 0 | 0.0 | 0.1 | Aggression between persons in care | 0 | 0.0 | 1.5 |

Source: Health Authority

| Care Services & Quality (Oct 1, 2015-Sept 30, 2016) | Facility | BC Avg |
|---|----------|--------|
| % of residents receiving physical therapy | 0.0%* | 13.2% |
| % of residents receiving recreation therapy | 50.8% | 27.9% |
| % of residents receiving occupational therapy | 0.0%* | 7.6% |
| % of residents diagnosed with depression | 36.2% | 23.9% |
| % of residents receiving depression medication | 46.2% | 47.8% |
| Taken antipsychotics without a diagnosis of psychosis | 4.3% | 26.9% |
| Daily physical restraints | 0.0%* | 9.1% |

Source: Canadian Institute for Health Information; * Zero indicates service is either not provided, or facility is not reporting data.

| Facility Fees for Extra Services | | | | | |
|------------------------------------|----------|-----------------------------------|----------|--|--|
| Service | Included | Service | Included | | |
| Personal cable monthly service | No | Personal internet monthly service | No | | |
| Personal telephone monthly service | No | Other fees | | | |

Source: Facility

Link to web page

http://www.fraserhealth.ca/find-us/residential-care-facilities/residential-care---chilliwack, -agassiz/glenwood-care-centre

http://www.valleycare.info/glenwood.php



See the residential care survey results for this facility – https://surveybcseniors.org/carehomeresults/gorge-road-hospital-island/



| Funding | |
|--|------|
| Funded nursing care hours per resident per day | 2.85 |
| Funded Allied Health hours per resident per day | 0.32 |
| Total 2015/16 funded direct care hours per resident per day | 3.17 |

Source: Health Authority

| Beds & Rooms | | | | | |
|---|----------|----------------------|----------|--|--|
| Beds* | Quantity | Room Configuration** | Quantity | | |
| Private beds (not publicly funded) | 0 | Private rooms | 11 | | |
| Publicly funded beds (short- and long-term) | 111 | Semi-private rooms | 4 | | |
| Total beds | 111 | Multi-person rooms | 27 | | |

Gorge Road Hospital QUICK FACTS continued

| Licensing (as of Dec 7, 2016) | | | | | | | |
|-------------------------------|-----------------------|---------------------------------|-----------------------|--|--|--|--|
| Date of last inspection | 18 Apr 2016 | Reason for inspection | Follow-up | | | | |
| Incidents 2015-16 | Quantity | | | | | | |
| Serious adverse events | 1 | | | | | | |
| Complaints 2015-16 | Quantity | Complaints 2015-16 | Quantity | | | | |
| Number of complaints | Info not available | Number substantiated complaints | Info not available | | | | |

Source: Health Authority

| Care Services & Quality (Oct 1, 2015-Sept 30, 2016) | Facility | BC Avg |
|---|----------|--------|
| % of residents receiving physical therapy | 0.0%* | 13.2% |
| % of residents receiving recreation therapy | 49.1% | 27.9% |
| % of residents receiving occupational therapy | 41.8% | 7.6% |
| % of residents diagnosed with depression | 28.1% | 23.9% |
| % of residents receiving depression medication | 47.1% | 47.8% |
| Taken antipsychotics without a diagnosis of psychosis | 24.5% | 26.9% |
| Daily physical restraints | 9.5% | 9.1% |

Source: Canadian Institute for Health Information; * Zero indicates service is either not provided, or facility is not reporting data.

| Facility Fees for Extra Services | | | | | | |
|------------------------------------|----------|-----------------------------------|----------|--|--|--|
| Service | Included | Service | Included | | | |
| Personal cable monthly service | No | Personal internet monthly service | No | | | |
| Personal telephone monthly service | No | Other fees | | | | |

Source: Facility

Link to web page

http://www.viha.ca/hcc/residential/locations/gorge_road_hospital.htm

Greenwoods Eldercare Society QUICK FACTS *as of January 2017*

See the residential care survey results for this facility – https://surveybcseniors.org/carehomeresults/greenwoods-eldercare-society-island/



| Facility | Greenwoods Eldercare Society | | | | | |
|----------------------------------|-----------------------------------|--|---|--|--|--|
| Health authority | Vancouver Island | Regulation/ Legislation | Community Care & Assisted Living Act | | | |
| Street address | 133 Blain Road | Accredited | Scheduled Jun 2017 | | | |
| City/postal code | Salt Spring Island, BC V8K 1Z9 | (Expiry date) | Scrieduled Juli 2017 | | | |
| Phone number | (250) 537-5561 | Accreditation status | Pending | | | |
| Operator (name) | Greenwoods Elder Care Society | Contact for complaints | Paul Oliphant, Executive Director | | | |
| Opened | 1979 | Phone number of | (250) 537-5561 ext. 222 | | | |
| Councils | Family Council & Advisory Council | complaint contact | (230) 337-3301 ext. 222 | | | |
| Meetings held | Regular schedule | Current language(s) spoken by staff | Info not available | | | |
| Food services provided by: | Operator | Visitor parking (cost) | Yes (no cost) | | | |
| Food prepared and cooked on site | Yes | Personal spending account (comfort fund) | Info not available | | | |

| Funding | |
|--|-----------------------|
| Funded nursing care hours per resident per day | Info not available |
| Funded Allied Health hours per resident per day | Info not available |
| Total 2015/16 funded direct care hours per resident per day | 3.12 |

Source: Health Authority

| Beds & Rooms | | | | | | |
|---|----------|----------------------|----------|--|--|--|
| Beds* | Quantity | Room Configuration** | Quantity | | | |
| Private beds (not publicly funded) | 0 | Private rooms | 51 | | | |
| Publicly funded beds (short- and long-term) | 51 | Semi-private rooms | 0 | | | |
| Total beds | 51 | Multi-person rooms | 0 | | | |

Greenwoods Eldercare Society QUICK FACTS *continued*

| Licensing (as of Dec 7, 2016) | | | | | | | |
|-----------------------------------|-----------------|-----------------|----------------------|---|-----------------|-----------------|----------------------|
| Date of last licensing inspection | | 23 No | v 2016 | Reason for licensing inspection | | Follo | w-up |
| Complaints 2 | 015-16 | Qua | ntity | Complaints 2 | 015-16 | Qua | ntity |
| Number of licensing complaints | | 1 | 3 | Number substantiated licensing complaints | | 4 | |
| Incidents 2015-16 | Total Number | Per 100 beds | BC Avg / 100 beds | | Total Number | Per 100 beds | BC Avg / 100 beds |
| Disease outbreak or occurrence | 0 | 0.0 | 0.7 | Medication error with adverse event | 1 | 2.0 | 0.2 |
| Abuse/neglect | 1 | 2.0 | 1.0 | Missing or wandering person | 0 | 0.0 | 1.6 |
| Fall with injury/Adverse event | 4 | 7.8 | 11.9 | Other injury | 0 | 0.0 | 1.6 |
| Food or other poisoning | 0 | 0.0 | 0.1 | Aggression between persons in care | 2 | 3.9 | 1.5 |

Source: Health Authority

| Care Services & Quality (Oct 1, 2015-Sept 30, 2016) | Facility | BC Avg |
|---|----------|--------|
| % of residents receiving physical therapy | 1.6% | 13.2% |
| % of residents receiving recreation therapy | 0.0%* | 27.9% |
| % of residents receiving occupational therapy | 0.0%* | 7.6% |
| % of residents diagnosed with depression | 32.1% | 23.9% |
| % of residents receiving depression medication | 47.8% | 47.8% |
| Taken antipsychotics without a diagnosis of psychosis | 30.9% | 26.9% |
| Daily physical restraints | 9.8% | 9.1% |

Source: Canadian Institute for Health Information; * Zero indicates service is either not provided, or facility is not reporting data.

| Facility Fees for Extra Services | | | | | | | |
|------------------------------------|----------|-----------------------------------|----------|--|--|--|--|
| Service | Included | Service | Included | | | | |
| Personal cable monthly service | No | Personal internet monthly service | Yes | | | | |
| Personal telephone monthly service | No | Other fees | | | | | |

Source: Facility

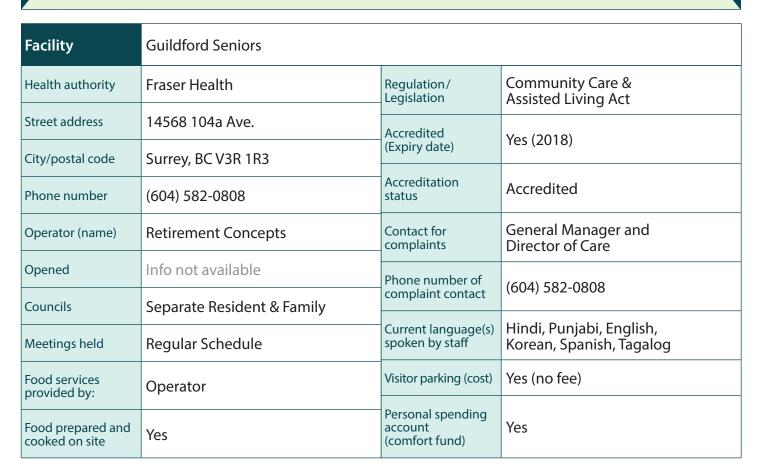
Link to web page

http://www.viha.ca/hcc/residential/locations/greenwoods.htm

http://www.greenwoodseldercare.org/



See the residential care survey results for this facility – https://surveybcseniors.org/carehomeresults/guildford-seniors-fha/



| Funding | |
|--|------|
| Funded nursing care hours per resident per day | 2.40 |
| Funded Allied Health hours per resident per day | 0.30 |
| Total 2015/16 funded direct care hours per resident per day | 2.70 |

Source: Health Authority

| Beds & Rooms | | | | | | |
|---|----------|----------------------|----------|--|--|--|
| Beds* | Quantity | Room Configuration** | Quantity | | | |
| Private beds (not publicly funded) | 38 | Private rooms | 98 | | | |
| Publicly funded beds (short- and long-term) | 82 | Semi-private rooms | 0 | | | |
| Total beds | 120 | Multi-person rooms | 0 | | | |

Guildford Seniors QUICK FACTS continued

| Licensing (as of Dec 7, 2016) | | | | | | | |
|-----------------------------------|-----------------|-----------------|----------------------|---|-----------------|-----------------|----------------------|
| Date of last licensing inspection | | 21 Ju | l 2016 | Reason for licensing inspection | | Rou | tine |
| Complaints 2 | 015-16 | Qua | ntity | Complaints 2 | 015-16 | Qua | ntity |
| Number of licensing complaints | | (|) | Number substantiated licensing complaints | | 0 | |
| Incidents 2015-16 | Total Number | Per 100 beds | BC Avg / 100 beds | | Total Number | Per 100 beds | BC Avg / 100 beds |
| Disease outbreak or occurrence | 1 | 0.8 | 0.7 | Medication error with adverse event | 0 | 0.0 | 0.2 |
| Abuse/neglect | 0 | 0.0 | 1.0 | Missing or wandering person | 0 | 0.0 | 1.6 |
| Fall with injury/Adverse event | 12 | 10.0 | 11.9 | Other injury | 0 | 0.0 | 1.6 |
| Food or other poisoning | 0 | 0.0 | 0.1 | Aggression between persons in care | 4 | 3.3 | 1.5 |

Source: Health Authority

| Care Services & Quality (Oct 1, 2015-Sept 30, 2016) | Facility | BC Avg |
|---|----------|--------|
| % of residents receiving physical therapy | 2.2% | 13.2% |
| % of residents receiving recreation therapy | 85.3% | 27.9% |
| % of residents receiving occupational therapy | 0.0%* | 7.6% |
| % of residents diagnosed with depression | 20.1% | 23.9% |
| % of residents receiving depression medication | 48.6% | 47.8% |
| Taken antipsychotics without a diagnosis of psychosis | 18.1% | 26.9% |
| Daily physical restraints | 20.6% | 9.1% |

Source: Canadian Institute for Health Information; * Zero indicates service is either not provided, or facility is not reporting data.

| Facility Fees for Extra Services | | | | | | | |
|------------------------------------|----------|-----------------------------------|----------|--|--|--|--|
| Service | Included | Service | Included | | | | |
| Personal cable monthly service | No | Personal internet monthly service | Yes | | | | |
| Personal telephone monthly service | No | Other fees | | | | | |

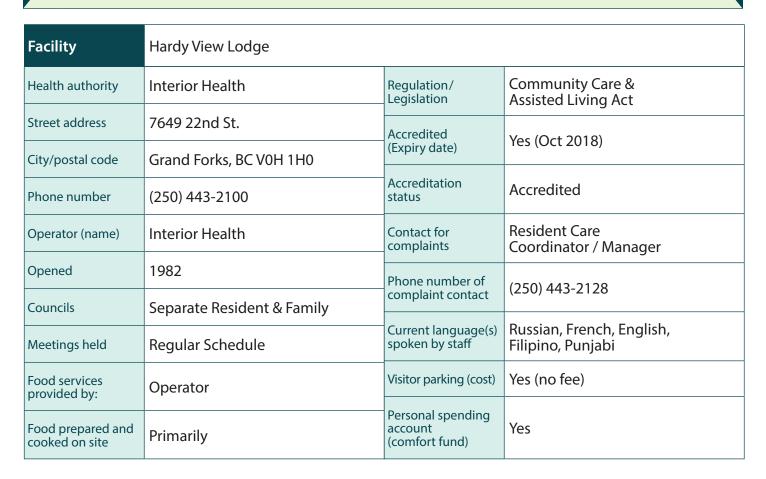
Source: Facility

Link to web page

http://www.fraserhealth.ca/find-us/residential-care-facilities/residential-care---surrey,-white-rock/guildford-seniors-village



See the residential care survey results for this facility – https://surveybcseniors.org/carehomeresults/hardy-view-lodge-iha/



| Funding | |
|--|------|
| Funded nursing care hours per resident per day | 2.97 |
| Funded Allied Health hours per resident per day | 0.34 |
| Total 2015/16 funded direct care hours per resident per day | 3.31 |

Source: Health Authority

| Beds & Rooms | | | | | | |
|---|----------|----------------------|----------|--|--|--|
| Beds* | Quantity | Room Configuration** | Quantity | | | |
| Private beds (not publicly funded) | 0 | Private rooms | 78 | | | |
| Publicly funded beds (short- and long-term) | 80 | Semi-private rooms | 2 | | | |
| Total beds | 80 | Multi-person rooms | 0 | | | |

Hardy View Lodge QUICK FACTS continued

| Licensing (as of Dec 7, 2016) | | | | | | | |
|-----------------------------------|-----------------|-----------------|----------------------|---|-----------------|-----------------|----------------------|
| Date of last licensing inspection | | 20 Oct 2016 | | Reason for licensing inspection | | Monitoring | |
| Complaints 2 | 015-16 | Qua | ntity | Complaints 2015-16 | | Quantity | |
| Number of licensing complaints | | (|) | Number substantiated licensing complaints | | 0 | |
| Incidents 2015-16 | Total Number | Per 100 beds | BC Avg / 100 beds | | Total Number | Per 100 beds | BC Avg / 100 beds |
| Disease outbreak or occurrence | 1 | 1.3 | 0.7 | Medication error with adverse event | 0 | 0.0 | 0.2 |
| Abuse/neglect | 2 | 2.5 | 1.0 | Missing or wandering person | 1 | 1.3 | 1.6 |
| Fall with injury/Adverse event | 2 | 2.5 | 11.9 | Other injury | 2 | 2.5 | 1.6 |
| Food or other poisoning | 0 | 0.0 | 0.1 | Aggression between persons in care | 0 | 0.0 | 1.5 |

Source: Health Authority

| Care Services & Quality (Oct 1, 2015-Sept 30, 2016) | Facility | BC Avg |
|---|----------|--------|
| % of residents receiving physical therapy | 0.0%* | 13.2% |
| % of residents receiving recreation therapy | 0.0%* | 27.9% |
| % of residents receiving occupational therapy | 0.0%* | 7.6% |
| % of residents diagnosed with depression | 21.4% | 23.9% |
| % of residents receiving depression medication | 29.2% | 47.8% |
| Taken antipsychotics without a diagnosis of psychosis | 29.8% | 26.9% |
| Daily physical restraints | 13.1% | 9.1% |

Source: Canadian Institute for Health Information; * Zero indicates service is either not provided, or facility is not reporting data.

| Facility Fees for Extra Services | | | | | | | |
|------------------------------------|----------|-----------------------------------|----------|--|--|--|--|
| Service | Included | Service | Included | | | | |
| Personal cable monthly service | No | Personal internet monthly service | Yes | | | | |
| Personal telephone monthly service | No | Other fees | | | | | |

Source: Facility

Link to web page

https://www.interiorhealth.ca/FindUs/_layouts/FindUs/service.aspx?svcloc=Hardy%20View%20Lodge



Harmony Court Care Centre QUICK FACTS as of January 2017

See the residential care survey results for this facility – https://surveybcseniors.org/carehomeresults/harmony-court-care-centre-fha/

| Facility | Harmony Court Care Centre | | | | | |
|----------------------------------|---------------------------|--|--|--|--|--|
| Health authority | Fraser Health | Regulation/ Legislation | Community Care & Assisted Living Act | | | |
| Street address | 7195 Canada Way | Accredited (Expiry date) | Yes (2017) | | | |
| City/postal code | Burnaby, BC V5E 3R7 | Accreditation | Exemplary | | | |
| Phone number | (604) 525-9444 | status | | | | |
| Operator (name) | Age Care Investment Ltd. | Contact for complaints | General Manager / Director of Care | | | |
| Opened | Info not available | Phone number of complaint contact | (604) 527-3300 | | | |
| Councils | Family only | - Current language(s) | English, French, Thai, Greek, Cantonese, Persian, Mandarin, | | | |
| Meetings held | Regular Schedule | spoken by staff | Hindi, Spanish, Italian, Vietnamese Hungarian, Tagalog, Punjabi, Farsi, Patwah | | | |
| Food services provided by: | Outside Contractor | Visitor parking (cost) | Yes (no fee) | | | |
| Food prepared and cooked on site | Yes | Personal spending account (comfort fund) | Yes | | | |

| Funding | |
|--|------|
| Funded nursing care hours per resident per day | 2.32 |
| Funded Allied Health hours per resident per day | 0.29 |
| Total 2015/16 funded direct care hours per resident per day | 2.61 |

Source: Health Authority

| Beds & Rooms | | | | | | |
|---|----------|----------------------|----------|--|--|--|
| Beds* | Quantity | Room Configuration** | Quantity | | | |
| Private beds (not publicly funded) | 0 | Private rooms | 57 | | | |
| Publicly funded beds (short- and long-term) | 55 | Semi-private rooms | 24 | | | |
| Special Care Plus Unit beds | 25 | Multi-person rooms | 0 | | | |
| Total beds | 80 | | | | | |

Harmony Court Care Centre QUICK FACTS continued

| Licensing (as of Dec 7, 2016) | | | | | | | |
|-----------------------------------|-----------------|-----------------|----------------------|---|-----------------|-----------------|----------------------|
| Date of last licensing inspection | | 27 May 2016 | | Reason for licensing inspection | | Follow-up | |
| Complaints 2 | 015-16 | Qua | ntity | Complaints 2015-16 | | Quantity | |
| Number of licensing complaints | | | 1 | Number substantiated licensing complaints | | 0 | |
| Incidents 2015-16 | Total Number | Per 100 beds | BC Avg / 100 beds | | Total Number | Per 100 beds | BC Avg / 100 beds |
| Disease outbreak or occurrence | 0 | 0.0 | 0.7 | Medication error with adverse event | 0 | 0.0 | 0.2 |
| Abuse/neglect | 1 | 1.8 | 1.0 | Missing or wandering person | 0 | 0.0 | 1.6 |
| Fall with injury/Adverse event | 23 | 41.8 | 11.9 | Other injury | 3 | 5.5 | 1.6 |
| Food or other poisoning | 0 | 0.0 | 0.1 | Aggression between persons in care | 5 | 9.1 | 1.5 |

Source: Health Authority

| Care Services & Quality (Oct 1, 2015-Sept 30, 2016) | Facility (not including special care unit) | Special Care Plus Unit | BC Avg |
|---|---|---------------------------|--------|
| % of residents receiving physical therapy | 0.0%* | 11.5% | 13.2% |
| % of residents receiving recreation therapy | 5.5% | 74.7% | 27.9% |
| % of residents receiving occupational therapy | 0.0%* | 1.3% | 7.6% |
| % of residents diagnosed with depression | 1.9% | 22.7% | 23.9% |
| % of residents receiving depression medication | 51.5% | 36.5% | 47.8% |
| Taken antipsychotics without a diagnosis of psychosis | 25.0% | 32.0% | 26.9% |
| Daily physical restraints | 0.0%* | 23.3% | 9.1% |

Source: Canadian Institute for Health Information; * Zero indicates service is either not provided, or facility is not reporting data.

| Facility Fees for Extra Services | | | | | | | |
|------------------------------------|----------|-----------------------------------|----------|--|--|--|--|
| Service | Included | Service | Included | | | | |
| Personal cable monthly service | No | Personal internet monthly service | No | | | | |
| Personal telephone monthly service | No | Other fees | | | | | |

Source: Facility

Link to web page

http://www.fraserhealth.ca/find-us/residential-care-facilities/residential-care---burnaby/harmony-court-care-centre

http://www.agecare.ca/



See the residential care survey results for this facility – https://surveybcseniors.org/carehomeresults/haro-park-centre-vcha/

| Facility | Haro Park Centre | | | | | |
|----------------------------------|--------------------------|--|---|--|--|--|
| Health authority | Vancouver Coastal | Regulation/ Legislation | Community Care & Assisted Living Act | | | |
| Street address | 1233 Haro Street | Accredited | Yes (Feb 2019) | | | |
| City/postal code | Vancouver, BC V6E 3Y5 | (Expiry date) | Tes (Feb 2019) | | | |
| Phone number | (604) 687-5584 | Accreditation status | Commendation | | | |
| Operator (name) | Haro Park Centre Society | Contact for complaints | Executive Director | | | |
| Opened | 1980 | Phone number of | (604) 687-5584 ext 224 | | | |
| Councils | Resident only | complaint contact | | | | |
| Meetings held | Regular Schedule | Current language(s) spoken by staff | English and other European & Asian languages | | | |
| Food services provided by: | Operator | Visitor parking (cost) | Yes (no fee) | | | |
| Food prepared and cooked on site | Yes | Personal spending account (comfort fund) | Yes | | | |

| Funding | |
|--|------|
| Funded nursing care hours per resident per day | 2.46 |
| Funded Allied Health hours per resident per day | 0.19 |
| Total 2015/16 funded direct care hours per resident per day | 2.65 |

Source: Health Authority

| Beds & Rooms | | | | | | |
|---|----------|----------------------|----------|--|--|--|
| Beds* | Quantity | Room Configuration** | Quantity | | | |
| Private beds (not publicly funded) | 0 | Private rooms | 154 | | | |
| Publicly funded beds (short- and long-term) | 154 | Semi-private rooms | 0 | | | |
| Total beds | 154 | Multi-person rooms | 0 | | | |

Haro Park Centre QUICK FACTS continued

| Licensing (as of Dec 7, 2016) | | | | | | | | |
|-----------------------------------|-----------------|-----------------|-------------------------|-------------------------------------|-----------------|-----------------|----------------------|--|
| Date of last licensing inspection | | | า 2016 | Reason for licensing inspection | | Rou | tine | |
| Complaints 2015-16 | | Qua | Quantity Complaints 201 | | 015-16 | Quantity | | |
| Number of licensing complaints | | 3 | 3 | Number substantiated licensing com | plaints | , | 1 | |
| Incidents 2015-16 | Total Number | Per 100 beds | BC Avg / 100 beds | | Total Number | Per 100 beds | BC Avg / 100 beds | |
| Disease outbreak or occurrence | 0 | 0.0 | 0.7 | Medication error with adverse event | 0 | 0.0 | 0.2 | |
| Abuse/neglect | 2 | 1.3 | 1.0 | Missing or wandering person | 4 | 2.6 | 1.6 | |
| Fall with injury/Adverse event | 23 | 14.9 | 11.9 | Other injury | 0 | 0.0 | 1.6 | |
| Food or other poisoning | 0 | 0.0 | 0.1 | Aggression between persons in care | 0 | 0.0 | 1.5 | |

Source: Health Authority

| Care Services & Quality (Oct 1, 2015-Sept 30, 2016) | Facility | BC Avg |
|---|----------|--------|
| % of residents receiving physical therapy | 4.7% | 13.2% |
| % of residents receiving recreation therapy | 52.0% | 27.9% |
| % of residents receiving occupational therapy | 1.9% | 7.6% |
| % of residents diagnosed with depression | 36.8% | 23.9% |
| % of residents receiving depression medication | 50.1% | 47.8% |
| Taken antipsychotics without a diagnosis of psychosis | 35.7% | 26.9% |
| Daily physical restraints | 6.9% | 9.1% |

Source: Canadian Institute for Health Information

| Facility Fees for Extra Services | | | | | | |
|---------------------------------------|----------|-----------------------------------|----------|--|--|--|
| Service | Included | Service | Included | | | |
| Personal cable monthly service | No | Personal internet monthly service | No | | | |
| Personal telephone monthly service | Yes | Other fees | | | | |

Source: Facility

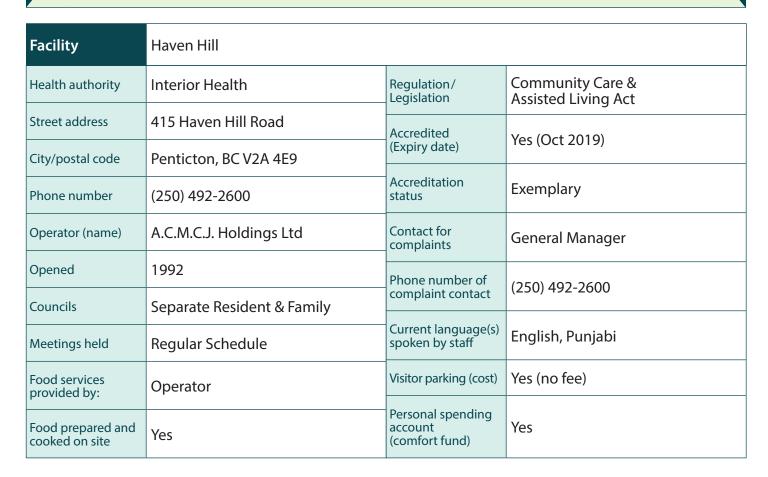
Link to web page

http://www.vch.ca/locations-and-services/find-health-services/residential-care/vancouver-residential-care/haro-park-centre-society/

http://www.haropark.org/



See the residential care survey results for this facility – https://surveybcseniors.org/carehomeresults/haven-hill-iha/



| Funding | |
|--|------|
| Funded nursing care hours per resident per day | 2.80 |
| Funded Allied Health hours per resident per day | 0.35 |
| Total 2015/16 funded direct care hours per resident per day | 3.15 |

Source: Health Authority

| Beds & Rooms | | | | | | |
|---|----------|----------------------|----------|--|--|--|
| Beds* | Quantity | Room Configuration** | Quantity | | | |
| Private beds (not publicly funded) | 4 | Private rooms | 152 | | | |
| Publicly funded beds (short- and long-term) | 148 | Semi-private rooms | 0 | | | |
| Total beds | 152 | Multi-person rooms | 0 | | | |

Haven Hill QUICK FACTS continued

| Licensing (as of Dec 7, 2016) | | | | | | | | |
|-----------------------------------|-----------------|-----------------|----------------------|-------------------------------------|-----------------|-----------------|----------------------|--|
| Date of last licensing inspection | | | r 2016 | Reason for licensing inspection | | Monitoring | | |
| Complaints 2015-16 | | Quantity Con | | Complaints 2 | 015-16 | Qua | ntity | |
| Number of licensing complaints | | 1 | 7 | Number substantiated licensing com | plaints | Ĩ | 5 | |
| Incidents 2015-16 | Total Number | Per 100 beds | BC Avg / 100 beds | | Total Number | Per 100 beds | BC Avg / 100 beds | |
| Disease outbreak or occurrence | 1 | 0.7 | 0.7 | Medication error with adverse event | 0 | 0.0 | 0.2 | |
| Abuse/neglect | 2 | 1.3 | 1.0 | Missing or wandering person | 0 | 0.0 | 1.6 | |
| Fall with injury/Adverse event | 9 | 5.9 | 11.9 | Other injury | 2 | 1.3 | 1.6 | |
| Food or other poisoning | 0 | 0.0 | 0.1 | Aggression between persons in care | 2 | 1.3 | 1.5 | |

Source: Health Authority

| Care Services & Quality (Oct 1, 2015-Sept 30, 2016) | Facility | BC Avg |
|---|----------|--------|
| % of residents receiving physical therapy | 12.0% | 13.2% |
| % of residents receiving recreation therapy | 23.4% | 27.9% |
| % of residents receiving occupational therapy | 0.2% | 7.6% |
| % of residents diagnosed with depression | 21.9% | 23.9% |
| % of residents receiving depression medication | 38.6% | 47.8% |
| Taken antipsychotics without a diagnosis of psychosis | 38.6% | 26.9% |
| Daily physical restraints | 16.1% | 9.1% |

Source: Canadian Institute for Health Information

| Facility Fees for Extra Services | | | | | | |
|------------------------------------|----------|-----------------------------------|----------|--|--|--|
| Service | Included | Service | Included | | | |
| Personal cable monthly service | No | Personal internet monthly service | Yes | | | |
| Personal telephone monthly service | N/A | Other fees | | | | |

Source: Facility

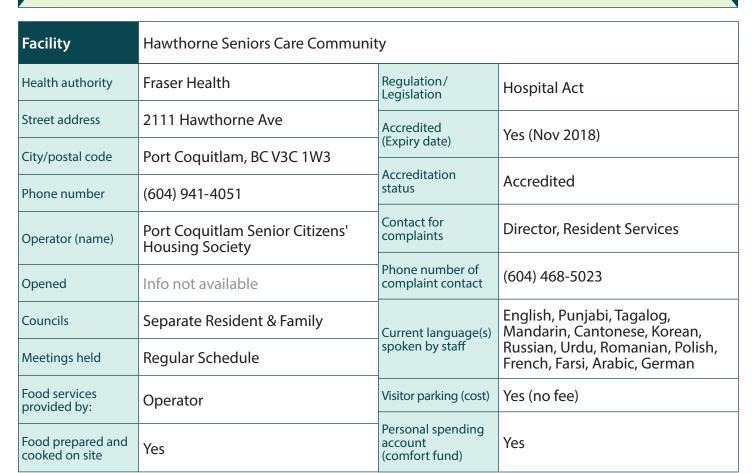
Link to web page

https://www.interiorhealth.ca/FindUs/_layouts/FindUs/service.aspx?svcloc=Haven%20Hill%20 Retirement%20Centre



Hawthorne Seniors Care Community QUICK FACTS as of January 2017

See the residential care survey results for this facility – https://surveybcseniors.org/carehomeresults/hawthorne-seniors-care-community-fha/



| Funding | |
|--|------|
| Funded nursing care hours per resident per day | 2.86 |
| Funded Allied Health hours per resident per day | 0.30 |
| Total 2015/16 funded direct care hours per resident per day | 3.16 |

Source: Health Authority

| Beds & Rooms | | | | | |
|---|----------|----------------------|----------|--|--|
| Beds* | Quantity | Room Configuration** | Quantity | | |
| Private beds (not publicly funded) | 0 | Private rooms | 73 | | |
| Publicly funded beds (short- and long-term) | 131 | Semi-private rooms | 29 | | |
| Total beds | 131 | Multi-person rooms | 0 | | |

Hawthorne Seniors Care Community QUICK FACTS continued

| Licensing (as of Dec 7, 2016) | | | | | | | |
|-----------------------------------|-----------------|-----------------|----------------------|---|-----------------|-----------------|----------------------|
| Date of last licensing inspection | | 31 Aug | g 2016 | Reason for licensing inspection | | Rou | tine |
| Complaints 2 | 015-16 | -16 Quantity | | Complaints 2 | 015-16 | Quantity | |
| Number of licensing complaints | | (|) | Number substantiated licensing complaints | | 0 | |
| Incidents 2015-16 | Total Number | Per 100 beds | BC Avg / 100 beds | | Total Number | Per 100 beds | BC Avg / 100 beds |
| Disease outbreak or occurrence | 0 | 0.0 | 0.7 | Medication error with adverse event | 0 | 0.0 | 0.2 |
| Abuse/neglect | 0 | 0.0 | 1.0 | Missing or wandering person | 0 | 0.0 | 1.6 |
| Fall with injury/Adverse event | 10 | 7.6 | 11.9 | Other injury | 2 | 1.5 | 1.6 |
| Food or other poisoning | 0 | 0.0 | 0.1 | Aggression between persons in care | 0 | 0.0 | 1.5 |

Source: Health Authority

| Care Services & Quality (Oct 1, 2015-Sept 30, 2016) | Facility | BC Avg |
|---|----------|--------|
| % of residents receiving physical therapy | 0.4% | 13.2% |
| % of residents receiving recreation therapy | 26.5% | 27.9% |
| % of residents receiving occupational therapy | 0.0%* | 7.6% |
| % of residents diagnosed with depression | 16.3% | 23.9% |
| % of residents receiving depression medication | 43.0% | 47.8% |
| Taken antipsychotics without a diagnosis of psychosis | 23.1% | 26.9% |
| Daily physical restraints | 1.0% | 9.1% |

Source: Canadian Institute for Health Information; * Zero indicates service is either not provided, or facility is not reporting data.

| Facility Fees for Extra Services | | | | | | |
|------------------------------------|----------|-----------------------------------|----------|--|--|--|
| Service | Included | Service | Included | | | |
| Personal cable monthly service | No | Personal internet monthly service | Yes | | | |
| Personal telephone monthly service | No | Other fees | | | | |

Source: Facility

Link to web page

http://www.fraserhealth.ca/find-us/residential-care-facilities/residential-care---tri-cities/hawthorne-care-centre

http://hawthornecare.com/



See the residential care survey results for this facility – https://surveybcseniors.org/carehomeresults/henry-durand-manor-iha/

| Facility | Henry Durand Manor | | | | | |
|----------------------------------|----------------------------|--|---|--|--|--|
| Health authority | Interior Health | Regulation/ Legislation | Community Care & Assisted Living Act | | | |
| Street address | 803 9th St South | Accredited | | | | |
| City/postal code | Golden, BC V0A 1H0 | (Expiry date) | Yes (Sep 2019) | | | |
| Phone number | (250) 344-3006 | Accreditation status | Pass | | | |
| Operator (name) | Interior Health | Contact for complaints | Residential Care Co-ordinator | | | |
| Opened | 1980 | Phone number of | (250) 344-3006 | | | |
| Councils | Combined Resident & Family | complaint contact | (250) 544-5000 | | | |
| Meetings held | Regular Schedule | Current language(s) spoken by staff | English | | | |
| Food services provided by: | Operator | Visitor parking (cost) | Yes (no fee) | | | |
| Food prepared and cooked on site | Yes | Personal spending account (comfort fund) | Yes | | | |

| Funding | |
|--|------|
| Funded nursing care hours per resident per day | 2.83 |
| Funded Allied Health hours per resident per day | 0.33 |
| Total 2015/16 funded direct care hours per resident per day | 3.16 |

Source: Health Authority

| Beds & Rooms | | | | | | |
|---|----------|----------------------|----------|--|--|--|
| Beds* | Quantity | Room Configuration** | Quantity | | | |
| Private beds (not publicly funded) | 0 | Private rooms | 28 | | | |
| Publicly funded beds (short- and long-term) | 28 | Semi-private rooms | 0 | | | |
| Total beds | 28 | Multi-person rooms | 0 | | | |

Henry Durand Manor QUICK FACTS continued

| Licensing (as of Dec 7, 2016) | | | | | | | |
|-----------------------------------|-----------------|-----------------|----------------------|---|-----------------|-----------------|----------------------|
| Date of last licensing inspection | | 10 Ma | y 2016 | Reason for licensing inspection | | Monit | toring |
| Complaints 2 | 015-16 | -16 Quantity | | Complaints 2 | 2015-16 Quar | | ntity |
| Number of licensing complaints | | (| 5 | Number substantiated licensing complaints | | 3 | |
| Incidents 2015-16 | Total Number | Per 100 beds | BC Avg / 100 beds | | Total Number | Per 100 beds | BC Avg / 100 beds |
| Disease outbreak or occurrence | 1 | 3.6 | 0.7 | Medication error with adverse event | 0 | 0.0 | 0.2 |
| Abuse/neglect | 3 | 10.7 | 1.0 | Missing or wandering person | 0 | 0.0 | 1.6 |
| Fall with injury/Adverse event | 6 | 21.4 | 11.9 | Other injury | 0 | 0.0 | 1.6 |
| Food or other poisoning | 0 | 0.0 | 0.1 | Aggression between persons in care | 0 | 0.0 | 1.5 |

Source: Health Authority

| Care Services & Quality (Oct 1, 2015-Sept 30, 2016) | Facility | BC Avg |
|---|----------|--------|
| % of residents receiving physical therapy | 1.2% | 13.2% |
| % of residents receiving recreation therapy | 16.0% | 27.9% |
| % of residents receiving occupational therapy | 0.0%* | 7.6% |
| % of residents diagnosed with depression | 52.9% | 23.9% |
| % of residents receiving depression medication | 51.9% | 47.8% |
| Taken antipsychotics without a diagnosis of psychosis | 16.7% | 26.9% |
| Daily physical restraints | 14.0% | 9.1% |

Source: Canadian Institute for Health Information; * Zero indicates service is either not provided, or facility is not reporting data.

| Facility Fees for Extra Services | | | | | | |
|------------------------------------|----------|-----------------------------------|----------|--|--|--|
| Service | Included | Service | Included | | | |
| Personal cable monthly service | No | Personal internet monthly service | Yes | | | |
| Personal telephone monthly service | No | Other fees | | | | |

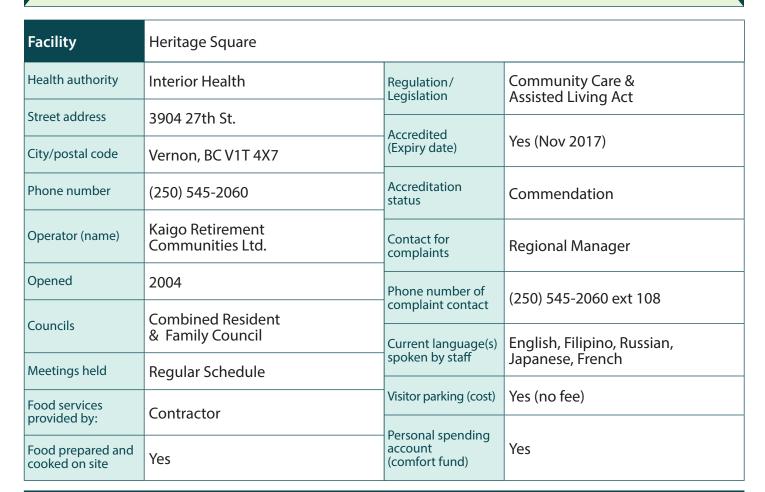
Source: Facility

Link to web page

https://www.interiorhealth.ca/FindUs/_layouts/FindUs/service.aspx?svcloc=Henry%20M.%20Durand%20 Manor



See the residential care survey results for this facility – https://surveybcseniors.org/carehomeresults/heritage-square-iha/



| Funding | |
|--|------|
| Funded nursing care hours per resident per day | 2.80 |
| Funded Allied Health hours per resident per day | 0.35 |
| Total 2015/16 funded direct care hours per resident per day | 3.15 |

Source: Health Authority

| Beds & Rooms | | | | | |
|---|----------|----------------------|----------|--|--|
| Beds* | Quantity | Room Configuration** | Quantity | | |
| Private beds (not publicly funded) | 0 | Private rooms | 50 | | |
| Publicly funded beds (short- and long-term) | 50 | Semi-private rooms | 0 | | |
| Total beds | 50 | Multi-person rooms | 0 | | |

Heritage Square QUICK FACTS continued

| Licensing (as of Dec 7, 2016) | | | | | | | |
|-----------------------------------|-----------------|-----------------|----------------------|---|-----------------|-----------------|----------------------|
| Date of last licensing inspection | | 30 Ap | r 2015 | Reason for licensing inspection | | Monitoring | |
| Complaints 2 | 015-16 | Quantity | | Complaints 2 | 2015-16 Qu | | ntity |
| Number of licensing complaints | | | 1 | Number substantiated licensing complaints | | , | 1 |
| Incidents 2015-16 | Total Number | Per 100 beds | BC Avg / 100 beds | | Total Number | Per 100 beds | BC Avg / 100 beds |
| Disease outbreak or occurrence | 1 | 2.0 | 0.7 | Medication error with adverse event | 0 | 0.0 | 0.2 |
| Abuse/neglect | 0 | 0.0 | 1.0 | Missing or wandering person | 0 | 0.0 | 1.6 |
| Fall with injury/Adverse event | 11 | 22.0 | 11.9 | Other injury | 5 | 10.0 | 1.6 |
| Food or other poisoning | 0 | 0.0 | 0.1 | Aggression between persons in care | 1 | 2.0 | 1.5 |

Source: Health Authority

| Care Services & Quality (Oct 1, 2015-Sept 30, 2016) | Facility | BC Avg |
|---|----------|--------|
| % of residents receiving physical therapy | 18.5% | 13.2% |
| % of residents receiving recreation therapy | 12.7% | 27.9% |
| % of residents receiving occupational therapy | 15.5% | 7.6% |
| % of residents diagnosed with depression | 45.2% | 23.9% |
| % of residents receiving depression medication | 61.7% | 47.8% |
| Taken antipsychotics without a diagnosis of psychosis | 39.7% | 26.9% |
| Daily physical restraints | 7.1% | 9.1% |

Source: Canadian Institute for Health Information

| Facility Fees for Extra Services | | | | | | | | |
|------------------------------------|----------|-----------------------------------|----------|--|--|--|--|--|
| Service | Included | Service | Included | | | | | |
| Personal cable monthly service | No | Personal internet monthly service | No | | | | | |
| Personal telephone monthly service | No | Other fees | | | | | | |

Source: Facility

Link to web page

https://www.interiorhealth.ca/FindUs/_layouts/FindUs/service.aspx?svcloc=Heritage%20Square http://www.kaigo.ca/



See the residential care survey results for this facility – https://surveybcseniors.org/carehomeresults/heritage-village-fha/



| Funding | |
|--|------|
| Funded nursing care hours per resident per day | 3.10 |
| Funded Allied Health hours per resident per day | 0.21 |
| Total 2015/16 funded direct care hours per resident per day | 3.31 |

Source: Health Authority

| Beds & Rooms | | | | | | | |
|---|----------|----------------------|----------|--|--|--|--|
| Beds* | Quantity | Room Configuration** | Quantity | | | | |
| Private beds (not publicly funded) | 0 | Private rooms | 64 | | | | |
| Publicly funded beds (short- and long-term) | 100 | Semi-private rooms | 12 | | | | |
| Total beds | 100 | Multi-person rooms | 3 | | | | |

Heritage Village QUICK FACTS continued

| Licensing (as of Dec 7, 2016) | | | | | | | |
|-----------------------------------|-----------------|-----------------|----------------------|---|-----------------|-----------------|----------------------|
| Date of last licensing inspection | | 15 Ju | l 2016 | Reason for licensing inspection | | Follow-up | |
| Complaints 2 | 015-16 | Quantity | | Complaints 2 | 015-16 | Qua | ntity |
| Number of licensing complaints | | (|) | Number substantiated licensing complaints | | (| 0 |
| Incidents 2015-16 | Total Number | Per 100 beds | BC Avg / 100 beds | | Total Number | Per 100 beds | BC Avg / 100 beds |
| Disease outbreak or occurrence | 2 | 2.0 | 0.7 | Medication error with adverse event | 0 | 0.0 | 0.2 |
| Abuse/neglect | 1 | 1.0 | 1.0 | Missing or wandering person | 1 | 1.0 | 1.6 |
| Fall with injury/Adverse event | 12 | 12.0 | 11.9 | Other injury | 3 | 3.0 | 1.6 |
| Food or other poisoning | 0 | 0.0 | 0.1 | Aggression between persons in care | 0 | 0.0 | 1.5 |

Source: Health Authority

| Care Services & Quality (Oct 1, 2015-Sept 30, 2016) | Facility | BC Avg |
|---|----------|--------|
| % of residents receiving physical therapy | 3.3% | 13.2% |
| % of residents receiving recreation therapy | 62.1% | 27.9% |
| % of residents receiving occupational therapy | 1.5% | 7.6% |
| % of residents diagnosed with depression | 20.8% | 23.9% |
| % of residents receiving depression medication | 56.6% | 47.8% |
| Taken antipsychotics without a diagnosis of psychosis | 17.2% | 26.9% |
| Daily physical restraints | 14.5% | 9.1% |

Source: Canadian Institute for Health Information

| Facility Fees for Extra Services | | | | | | | | |
|------------------------------------|----------|-----------------------------------|----------|--|--|--|--|--|
| Service | Included | Service | Included | | | | | |
| Personal cable monthly service | No | Personal internet monthly service | No | | | | | |
| Personal telephone monthly service | No | Other fees | | | | | | |

Source: Facility

Link to web page

http://www.fraserhealth.ca/find-us/residential-care-facilities/residential-care---chilliwack,-agassiz/heritage-village



See the residential care survey results for this facility – https://surveybcseniors.org/carehomeresults/heron-grove-iha/



| Funding | |
|--|------|
| Funded nursing care hours per resident per day | 2.80 |
| Funded Allied Health hours per resident per day | 0.35 |
| Total 2015/16 funded direct care hours per resident per day | 3.15 |

Source: Health Authority

| Beds & Rooms | | | | | | | |
|---|----------|----------------------|----------|--|--|--|--|
| Beds* | Quantity | Room Configuration** | Quantity | | | | |
| Private beds (not publicly funded) | 0 | Private rooms | 76 | | | | |
| Publicly funded beds (short- and long-term) | 76 | Semi-private rooms | 0 | | | | |
| Total beds | 76 | Multi-person rooms | 0 | | | | |

Heron Grove QUICK FACTS continued

| Licensing (as of Dec 7, 2016) | | | | | | | |
|-----------------------------------|-----------------|-----------------|----------------------|---|-----------------|-----------------|----------------------|
| Date of last licensing inspection | | 04 De | c 2015 | Reason for licensing inspection | | Monitoring | |
| Complaints 2 | 015-16 | Quantity | | Complaints 2 | 015-16 Qu | | ntity |
| Number of licensing complaints | | (|) | Number substantiated licensing complaints | | (|) |
| Incidents 2015-16 | Total Number | Per 100 beds | BC Avg / 100 beds | | Total Number | Per 100 beds | BC Avg / 100 beds |
| Disease outbreak or occurrence | 0 | 0.0 | 0.7 | Medication error with adverse event | 0 | 0.0 | 0.2 |
| Abuse/neglect | 0 | 0.0 | 1.0 | Missing or wandering person | 1 | 1.3 | 1.6 |
| Fall with injury/Adverse event | 21 | 27.6 | 11.9 | Other injury | 1 | 1.3 | 1.6 |
| Food or other poisoning | 0 | 0.0 | 0.1 | Aggression between persons in care | 0 | 0.0 | 1.5 |

Source: Health Authority

| Care Services & Quality (Oct 1, 2015-Sept 30, 2016) | Facility | BC Avg |
|---|----------|--------|
| % of residents receiving physical therapy | 9.1% | 13.2% |
| % of residents receiving recreation therapy | 13.4% | 27.9% |
| % of residents receiving occupational therapy | 5.9% | 7.6% |
| % of residents diagnosed with depression | 40.4% | 23.9% |
| % of residents receiving depression medication | 64.4% | 47.8% |
| Taken antipsychotics without a diagnosis of psychosis | 24.5% | 26.9% |
| Daily physical restraints | 15.9% | 9.1% |

Source: Canadian Institute for Health Information

| Facility Fees for Extra Services | | | | | | | |
|------------------------------------|----------|-----------------------------------|----------|--|--|--|--|
| Service | Included | Service | Included | | | | |
| Personal cable monthly service | No | Personal internet monthly service | No | | | | |
| Personal telephone monthly service | No | Other fees | | | | | |

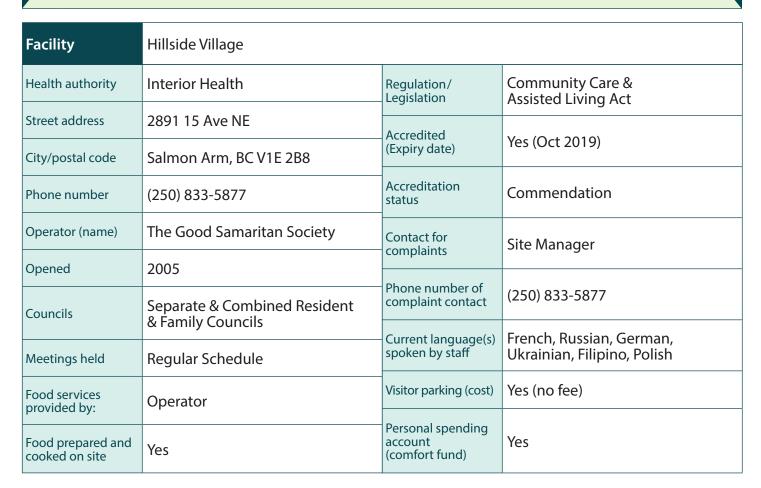
Source: Facility

Link to web page

https://www.interiorhealth.ca/FindUs/_layouts/FindUs/service.aspx?svcloc=Heron%20Grove https://gss.org/locations/heron-grove/



See the residential care survey results for this facility – https://surveybcseniors.org/carehomeresults/hillside-village-iha/



| Funding | |
|--|------|
| Funded nursing care hours per resident per day | 2.80 |
| Funded Allied Health hours per resident per day | 0.35 |
| Total 2015/16 funded direct care hours per resident per day | 3.15 |

Source: Health Authority

| Beds & Rooms | | | | | | |
|---|----------|----------------------|----------|--|--|--|
| Beds* | Quantity | Room Configuration** | Quantity | | | |
| Private beds (not publicly funded) | 0 | Private rooms | 112 | | | |
| Publicly funded beds (short- and long-term) | 112 | Semi-private rooms | 0 | | | |
| Total beds | 112 | Multi-person rooms | 0 | | | |

Hillside Village QUICK FACTS continued

| Licensing (as of Dec 7, 2016) | | | | | | | |
|-----------------------------------|-----------------|-----------------|----------------------|---|-----------------|-----------------|----------------------|
| Date of last licensing inspection | | 24 Oct 2016 | | Reason for licensing inspection | | Monitoring | |
| Complaints 2 | 015-16 | Qua | ntity | Complaints 2015-16 | | Quantity | |
| Number of licensing complaints | | (|) | Number substantiated licensing complaints | | 0 | |
| Incidents 2015-16 | Total Number | Per 100 beds | BC Avg / 100 beds | | Total Number | Per 100 beds | BC Avg / 100 beds |
| Disease outbreak or occurrence | 2 | 1.8 | 0.7 | Medication error with adverse event | 0 | 0.0 | 0.2 |
| Abuse/neglect | 4 | 3.6 | 1.0 | Missing or wandering person | 7 | 6.3 | 1.6 |
| Fall with injury/Adverse event | 27 | 24.1 | 11.9 | Other injury | 6 | 5.4 | 1.6 |
| Food or other poisoning | 1 | 0.9 | 0.1 | Aggression between persons in care | 2 | 1.8 | 1.5 |

Source: Health Authority

| Care Services & Quality (Oct 1, 2015-Sept 30, 2016) | Facility | BC Avg |
|---|----------|--------|
| % of residents receiving physical therapy | 0.9% | 13.2% |
| % of residents receiving recreation therapy | 11.8% | 27.9% |
| % of residents receiving occupational therapy | 6.7% | 7.6% |
| % of residents diagnosed with depression | 38.9% | 23.9% |
| % of residents receiving depression medication | 53.1% | 47.8% |
| Taken antipsychotics without a diagnosis of psychosis | 20.2% | 26.9% |
| Daily physical restraints | 14.1% | 9.1% |

Source: Canadian Institute for Health Information

| Facility Fees for Extra Services | | | | | | | |
|------------------------------------|----------|-----------------------------------|----------|--|--|--|--|
| Service | Included | Service | Included | | | | |
| Personal cable monthly service | No | Personal internet monthly service | No | | | | |
| Personal telephone monthly service | No | Other fees | | | | | |

Source: Facility

Link to web page

https://www.interiorhealth.ca/FindUs/_layouts/FindUs/service.aspx?svcloc=Hillside%20Village https://gss.org/locations/hillside-village/



See the residential care survey results for this facility – https://surveybcseniors.org/carehomeresults/hilltop-house-vcha/

| Facility | Hilltop House | | | | | | |
|----------------------------------|----------------------------|--|---|--|--|--|--|
| Health authority | Vancouver Coastal | Regulation/ Legislation | Community Care & Assisted Living Act | | | | |
| Street address | 38146 Behrner Drive | Accredited (Expiry date) | Yes (Sep 2016) | | | | |
| City/postal code | Squamish, BC V8B 0C8 | Accreditation | Accredited | | | | |
| Phone number | (604) 892-9337 | Contact for | Manager | | | | |
| Operator (name) | Vancouver Coastal Health | complaints | | | | | |
| Opened | 1984 | Phone number of complaint contact | (604) 892-6020 | | | | |
| Councils | Separate Resident & Family | | English, French, Dutch, Russian, Portuguese, Squamish Nation, Punjabi, Tagalog, Kenyan, Japanese, Hungarian, Iranian, Spanish, German, Arabic, Danish | | | | |
| Meetings held | Regular Schedule | Current language(s) spoken by staff | | | | | |
| Food services provided by: | Operator | Visitor parking (cost) | Yes (no fee) | | | | |
| Food prepared and cooked on site | Yes | Personal spending account (comfort fund) | Yes | | | | |

| Funding | | | | | |
|--|------|--|--|--|--|
| Funded nursing care hours per resident per day | 2.88 | | | | |
| Funded Allied Health hours per resident per day | 0.21 | | | | |
| Total 2015/16 funded direct care hours per resident per day | 3.09 | | | | |

Source: Health Authority

| Beds & Rooms | | | | | | |
|---|----------|----------------------|----------|--|--|--|
| Beds* | Quantity | Room Configuration** | Quantity | | | |
| Private beds (not publicly funded) | 0 | Private rooms | 82 | | | |
| Publicly funded beds (short- and long-term) | 86 | Semi-private rooms | 2 | | | |
| Total beds | 86 | Multi-person rooms | 0 | | | |

Hilltop House QUICK FACTS continued

| Licensing (as of Dec 7, 2016) | | | | | | | |
|-----------------------------------|-----------------|-----------------|----------------------|---|-----------------|-----------------|----------------------|
| Date of last licensing inspection | | 23 Sep 2016 | | Reason for licensing inspection | | Routine | |
| Complaints 2 | 015-16 | Qua | ntity | Complaints 2015-16 | | 6 Quantity | |
| Number of licensing complaints | | 4 | 4 | Number substantiated licensing complaints | | 3 | |
| Incidents 2015-16 | Total Number | Per 100 beds | BC Avg / 100 beds | | Total Number | Per 100 beds | BC Avg / 100 beds |
| Disease outbreak or occurrence | 0 | 0.0 | 0.7 | Medication error with adverse event | 0 | 0.0 | 0.2 |
| Abuse/neglect | 0 | 0.0 | 1.0 | Missing or wandering person | 0 | 0.0 | 1.6 |
| Fall with injury/Adverse event | 4 | 5.1 | 11.9 | Other injury | 0 | 0.0 | 1.6 |
| Food or other poisoning | 1 | 1.3 | 0.1 | Aggression between persons in care | 0 | 0.0 | 1.5 |

Source: Health Authority

| Care Services & Quality (Oct 1, 2015-Sept 30, 2016) | Facility | BC Avg |
|---|----------|--------|
| % of residents receiving physical therapy | 18.1% | 13.2% |
| % of residents receiving recreation therapy | 20.6% | 27.9% |
| % of residents receiving occupational therapy | 3.8% | 7.6% |
| % of residents diagnosed with depression | 22.2% | 23.9% |
| % of residents receiving depression medication | 50.8% | 47.8% |
| Taken antipsychotics without a diagnosis of psychosis | 16.4% | 26.9% |
| Daily physical restraints | 17.2% | 9.1% |

Source: Canadian Institute for Health Information

| Facility Fees for Extra Services | | | | | | | |
|------------------------------------|----------|-----------------------------------|----------|--|--|--|--|
| Service | Included | Service | Included | | | | |
| Personal cable monthly service | No | Personal internet monthly service | Yes | | | | |
| Personal telephone monthly service | No | Other fees | | | | | |

Source: Facility

Link to web page

http://www.vch.ca/locations-and-services/find-health-services/residential-care/sea-to-sky-residential-care/hilltop-house/



See the residential care survey results for this facility – https://surveybcseniors.org/carehomeresults/hilton-villa-fha/



| Funding | |
|--|------|
| Funded nursing care hours per resident per day | 2.32 |
| Funded Allied Health hours per resident per day | 0.30 |
| Total 2015/16 funded direct care hours per resident per day | 2.61 |

Source: Health Authority

| Beds & Rooms | | | | | |
|---|----------|----------------------|----------|--|--|
| Beds* | Quantity | Room Configuration** | Quantity | | |
| Private beds (not publicly funded) | 20 | Private rooms | 83 | | |
| Publicly funded beds (short- and long-term) | 154 | Semi-private rooms | 36 | | |
| Total beds | 174 | Multi-person rooms | 0 | | |

Hilton Villa QUICK FACTS continued

| Licensing (as of Dec 7, 2016) | | | | | | | |
|-----------------------------------|-----------------|---|----------------------|-------------------------------------|-----------------|-----------------|----------------------|
| Date of last licensing inspection | | 10 Mar 2016 Rea | | Reason for licensing inspection | | Rou | tine |
| Complaints 2015-16 | | Qua | ntity | Complaints 2015-16 | | Qua | ntity |
| Number of licensing complaints | | 1 Number substantiated licensing complaints | | 1 Numl | | (|) |
| Incidents 2015-16 | Total Number | Per 100 beds | BC Avg / 100 beds | | Total Number | Per 100 beds | BC Avg / 100 beds |
| Disease outbreak or occurrence | 2 | 1.1 | 0.7 | Medication error with adverse event | 0 | 0.0 | 0.2 |
| Abuse/neglect | 0 | 0.0 | 1.0 | Missing or wandering person | 2 | 1.1 | 1.6 |
| Fall with injury/Adverse event | 28 | 16.1 | 11.9 | Other injury | 0 | 0.0 | 1.6 |
| Food or other poisoning | 0 | 0.0 | 0.1 | Aggression between persons in care | 1 | 0.6 | 1.5 |

Source: Health Authority

| Care Services & Quality (Oct 1, 2015-Sept 30, 2016) | Facility | BC Avg |
|---|----------|--------|
| % of residents receiving physical therapy | 58.8% | 13.2% |
| % of residents receiving recreation therapy | 88.6% | 27.9% |
| % of residents receiving occupational therapy | 0.2% | 7.6% |
| % of residents diagnosed with depression | 20.5% | 23.9% |
| % of residents receiving depression medication | 43.4% | 47.8% |
| Taken antipsychotics without a diagnosis of psychosis | 16.9% | 26.9% |
| Daily physical restraints | 19.4% | 9.1% |

Source: Canadian Institute for Health Information

| Facility Fees for Extra Services | | | | | | |
|------------------------------------|----------|-----------------------------------|----------|--|--|--|
| Service | Included | Service | Included | | | |
| Personal cable monthly service | No | Personal internet monthly service | No | | | |
| Personal telephone monthly service | No | Other fees | | | | |

Source: Facility

Link to web page

http://www.fraserhealth.ca/find-us/residential-care-facilities/residential-care---surrey,-white-rock/hilton-villa-care-centre

http://www.parkplaceseniorsliving.com/hilton-villa



See the residential care survey results for this facility – https://surveybcseniors.org/carehomeresults/holy-family-hospital-vcha/

| Facility | Holy Family Hospital | | | | | |
|----------------------------------|--|--|---|--|--|--|
| Health authority | Vancouver Coastal | Regulation/ Legislation | Hospital Act | | | |
| Street address | 7801 Argyle St | Accredited | Yes (Nov 2017) | | | |
| City/postal code | Vancouver, BC V5P 3L6 | (Expiry date) | , | | | |
| Phone number | (604) 321-2661 | Accreditation status | Exemplary | | | |
| Operator (name) | Providence Health Care Society | Contact for complaints | Operations Leader | | | |
| Opened | 1980 | Phone number of complaint contact | (604) 322-2650 | | | |
| Councils | Combined Resident & Family Councils | Current language(s) | English, Punjabi, Hindi, Cantonese, Italian, Mandarin, Czech, Polish, Tagalog, French, Greek, Spanish, Dutch, German, Croatian | | | |
| Meetings held | Regular Schedule | spoken by staff | | | | |
| Food services provided by: | Outside Contractor | Visitor parking (cost) | Yes (no fee) | | | |
| Food prepared and cooked on site | Yes | Personal spending account (comfort fund) | Yes | | | |

| Funding | |
|--|------|
| Funded nursing care hours per resident per day | 2.94 |
| Funded Allied Health hours per resident per day | 0.26 |
| Total 2015/16 funded direct care hours per resident per day | 3.20 |

Source: Health Authority

| Beds & Rooms | | | | | |
|---|----------|----------------------|----------|--|--|
| Beds* | Quantity | Room Configuration** | Quantity | | |
| Private beds (not publicly funded) | 0 | Private rooms | 9 | | |
| Publicly funded beds (short- and long-term) | 142 | Semi-private rooms | 6 | | |
| Total beds | 142 | Multi-person rooms | 21 | | |

Holy Family Hospital QUICK FACTS continued

| Licensing (as of Dec 7, 2016) | | | | | | | |
|-----------------------------------|-----------------|-----------------------|----------------------|---|-----------------|-----------------|----------------------|
| Date of last licensing inspection | | 26 Jan 2016 | | Reason for licensing inspection | | Routine | |
| Complaints 2 | 015-16 | 6 Quantity | | Complaints 2 | 2015-16 | | ntity |
| Number of licensing complaints | | Info not available | | Number substantiated licensing complaints | | | not lable |
| Incidents 2015-16 | Total Number | Per 100 beds | BC Avg / 100 beds | | Total Number | Per 100 beds | BC Avg / 100 beds |
| Disease outbreak or occurrence | 0 | 0.0 | 0.7 | Medication error with adverse event | 0 | 0.0 | 0.2 |
| Abuse/neglect | 0 | 0.0 | 1.0 | Missing or wandering person | 0 | 0.0 | 1.6 |
| Fall with injury/Adverse event | 6 | 4.2 | 11.9 | Other injury | 1 | 0.7 | 1.6 |
| Food or other poisoning | 0 | 0.0 | 0.1 | Aggression between persons in care | 0 | 0.0 | 1.5 |

Source: Health Authority

| Care Services & Quality (Oct 1, 2015-Sept 30, 2016) | Facility | BC Avg |
|---|----------|--------|
| % of residents receiving physical therapy | 70.5% | 13.2% |
| % of residents receiving recreation therapy | 47.4% | 27.9% |
| % of residents receiving occupational therapy | 70.0% | 7.6% |
| % of residents diagnosed with depression | 19.9% | 23.9% |
| % of residents receiving depression medication | 43.4% | 47.8% |
| Taken antipsychotics without a diagnosis of psychosis | 17.8% | 26.9% |
| Daily physical restraints | 7.9% | 9.1% |

Source: Canadian Institute for Health Information

| Facility Fees for Extra Services | | | | | | |
|------------------------------------|----------|-----------------------------------|----------|--|--|--|
| Service | Included | Service | Included | | | |
| Personal cable monthly service | No | Personal internet monthly service | Yes | | | |
| Personal telephone monthly service | No | Other fees | | | | |

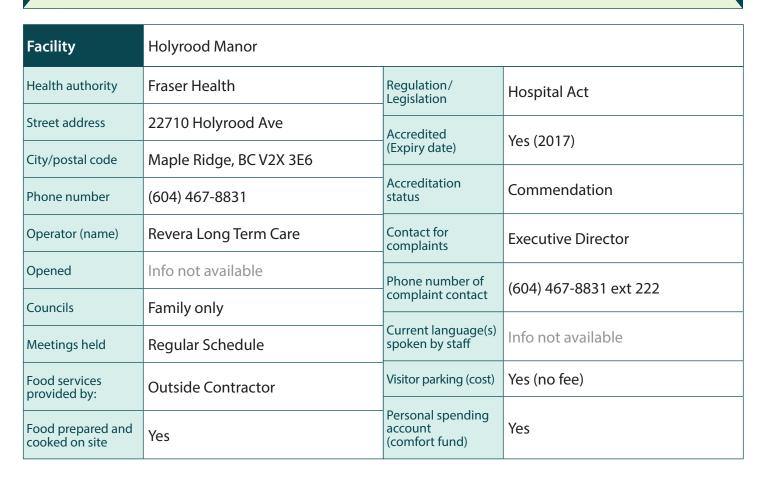
Source: Facility

Link to web page

http://www.vch.ca/locations-and-services/find-health-services/residential-care/vancouver-residential-care/holy-family-hospital/



See the residential care survey results for this facility – https://surveybcseniors.org/carehomeresults/holyrood-manor-fha/



| Funding | |
|--|------|
| Funded nursing care hours per resident per day | 2.78 |
| Funded Allied Health hours per resident per day | 0.35 |
| Total 2015/16 funded direct care hours per resident per day | 3.12 |

Source: Health Authority

| Beds & Rooms | | | | | |
|---|----------|----------------------|-----------------------|--|--|
| Beds* | Quantity | Room Configuration** | Quantity | | |
| Private beds (not publicly funded) | 0 | Private rooms | Info not available | | |
| Publicly funded beds (short- and long-term) | 123 | Semi-private rooms | Info not available | | |
| Total beds | 123 | Multi-person rooms | Info not available | | |

Holyrood Manor QUICK FACTS continued

| Licensing (as of Dec 7, 2016) | | | | | | | |
|-----------------------------------|--------------------------------------|-----------------|----------------------|---|-----------------|-----------------|----------------------|
| Date of last licensing inspection | | 10 Aug | g 2015 | Reason for licensing inspection | | Rou | itine |
| Complaints 2 | Complaints 2015-16 Quantity Complain | | Complaints 2 | 015-16 | Qua | ntity | |
| Number of licensing complaints | | (|) | Number substantiated licensing complaints | | (| 0 |
| Incidents 2015-16 | Total Number | Per 100 beds | BC Avg / 100 beds | | Total Number | Per 100 beds | BC Avg / 100 beds |
| Disease outbreak or occurrence | 0 | 0.0 | 0.7 | Medication error with adverse event | 0 | 0.0 | 0.2 |
| Abuse/neglect | 0 | 0.0 | 1.0 | Missing or wandering person | 0 | 0.0 | 1.6 |
| Fall with injury/Adverse event | 15 | 12.2 | 11.9 | Other injury | 0 | 0.0 | 1.6 |
| Food or other poisoning | 0 | 0.0 | 0.1 | Aggression between persons in care | 0 | 0.0 | 1.5 |

Source: Health Authority

| Care Services & Quality (Oct 1, 2015-Sept 30, 2016) | Facility | BC Avg |
|---|----------|--------|
| % of residents receiving physical therapy | 0.2% | 13.2% |
| % of residents receiving recreation therapy | 63.9% | 27.9% |
| % of residents receiving occupational therapy | 0.0%* | 7.6% |
| % of residents diagnosed with depression | 24.5% | 23.9% |
| % of residents receiving depression medication | 46.7% | 47.8% |
| Taken antipsychotics without a diagnosis of psychosis | 15.6% | 26.9% |
| Daily physical restraints | 0.7% | 9.1% |

Source: Canadian Institute for Health Information; * Zero indicates service is either not provided, or facility is not reporting data.

| Facility Fees for Extra Services | | | | | | |
|------------------------------------|----------|-----------------------------------|----------|--|--|--|
| Service | Included | Service | Included | | | |
| Personal cable monthly service | No | Personal internet monthly service | No | | | |
| Personal telephone monthly service | No | Other fees | | | | |

Source: Facility

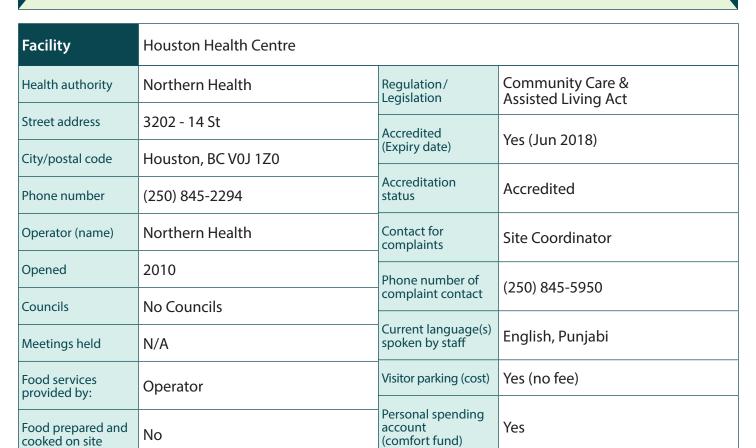
Link to web page

http://www.fraserhealth.ca/find-us/residential-care-facilities/residential-care---maple-ridge/holyrood-manor

http://www.reveraliving.com/holyrood

Houston Health Centre QUICK FACTS as of January 2017

Resident survey feedback on this facility – (Facility-level results for facilities with fewer than 10 respondents are not accessible)



| Funding | |
|--|-----------------------|
| Funded nursing care hours per resident per day | 5.53 |
| Funded Allied Health hours per resident per day | Info not available |
| Total 2015/16 funded direct care hours per resident per day | 5.53 |

Source: Health Authority

| Beds & Rooms | | | | | | |
|---|----------|----------------------|----------|--|--|--|
| Beds* | Quantity | Room Configuration** | Quantity | | | |
| Private beds (not publicly funded) | 0 | Private rooms | 6 | | | |
| Publicly funded beds (short- and long-term) | 6 | Semi-private rooms | 0 | | | |
| Total beds | 6 | Multi-person rooms | 0 | | | |

Houston Health Centre QUICK FACTS continued

| Licensing (as of Dec 7, 2016) | | | | | | | | | |
|-----------------------------------|-----------------------------------|-----------------|--|-------------------------------------|-----------------------------------|---------------------------------|----------------------|---------|--|
| Date of last licensing inspection | Pate of last licensing inspection | | 29 Apr 201 | | r 2015 | Reason for licensing inspection | | Routine | |
| Complaints 2 | 015-16 | Quantity | | Complaints 2 | 015-16 | Qua | ntity | | |
| Number of licensing complaints | | | Info not available Number substantiated licensing complaints | | CHRCTANTIATED HEADCING COMPLAINTS | | not lable | | |
| Incidents 2015-16 | Total Number | Per 100 beds | BC Avg / 100 beds | | Total Number | Per 100 beds | BC Avg / 100 beds | | |
| Disease outbreak or occurrence | 0 | 0.0 | 0.7 | Medication error with adverse event | 0 | 0.0 | 0.2 | | |
| Abuse/neglect | 0 | 0.0 | 1.0 | Missing or wandering person | 0 | 0.0 | 1.6 | | |
| Fall with injury/Adverse event | 0 | 0.0 | 11.9 | Other injury | 0 | 0.0 | 1.6 | | |
| Food or other poisoning | 0 | 0.0 | 0.1 | Aggression between persons in care | 0 | 0.0 | 1.5 | | |

Source: Health Authority

| Care Services & Quality (Oct 1, 2015-Sept 30, 2016) | Facility | BC Avg |
|---|-----------------------|--------|
| % of residents receiving physical therapy | 8.3% | 13.2% |
| % of residents receiving recreation therapy | 21.7% | 27.9% |
| % of residents receiving occupational therapy | 0.0%* | 7.6% |
| % of residents diagnosed with depression | 31.7% | 23.9% |
| % of residents receiving depression medication | 85.0% | 47.8% |
| Taken antipsychotics without a diagnosis of psychosis | Info not available | 26.9% |
| Daily physical restraints | Info not available | 9.1% |

Source: Canadian Institute for Health Information; * Zero indicates service is either not provided, or facility is not reporting data.

| Facility Fees for Extra Services | | | | | | |
|------------------------------------|----------|-----------------------------------|----------|--|--|--|
| Service | Included | Service | Included | | | |
| Personal cable monthly service | Yes | Personal internet monthly service | Yes | | | |
| Personal telephone monthly service | No | Other fees | | | | |

Source: Facility

Link to web page

https://northernhealth.ca/YourHealth/HomeandCommunityCare/HomeandCommunityCareServices/ResidentialCare/ResidentialCareFacilities.aspx#12880433-houston-houston-health-care-centre



See the residential care survey results for this facility – https://surveybcseniors.org/carehomeresults/inglewood-care-centre-vcha/

| Facility | Inglewood Care Centre | | | | | |
|----------------------------------|----------------------------|--|--|--|--|--|
| Health authority | Vancouver Coastal | Regulation/ Legislation | Hospital Act & Community Care & Assisted Living Act | | | |
| Street address | 725 Inglewood Avenue | Accredited | Voc (Apr 2010) | | | |
| City/postal code | West Vancouver, BC V7T 1X5 | (Expiry date) | Yes (Apr 2018) | | | |
| Phone number | (604) 922-9394 | Accreditation status | Accredited | | | |
| Operator (name) | Unicare | Contact for complaints | Administrator | | | |
| Opened | 1963 | Phone number of | (604) 913-4703 | | | |
| Councils | Separate Resident & Family | complaint contact | (004) 913-4703 | | | |
| Meetings held | Regular Schedule | Current language(s) spoken by staff | English, Tagalog, Ilocano, Farsi, Cantonese | | | |
| Food services provided by: | Operator | Visitor parking (cost) | Yes (no fee) | | | |
| Food prepared and cooked on site | Yes | Personal spending account (comfort fund) | Yes | | | |

| Funding | |
|--|------|
| Funded nursing care hours per resident per day | 2.55 |
| Funded Allied Health hours per resident per day | 0.23 |
| Total 2015/16 funded direct care hours per resident per day | 2.78 |

Source: Health Authority

| Beds & Rooms | | | | | |
|---|----------|----------------------|----------|--|--|
| Beds* | Quantity | Room Configuration** | Quantity | | |
| Private beds (not publicly funded) | 0 | Private rooms | 196 | | |
| Publicly funded beds (short- and long-term) | 230 | Semi-private rooms | 17 | | |
| Total beds | 230 | Multi-person rooms | 0 | | |

Inglewood Care Centre QUICK FACTS continued

| Licensing (as of Dec 7, 2016) | | | | | | | | |
|-----------------------------------|-----------------|-----------------|----------------------|-------------------------------------|-----------------|-----------------|----------------------|--|
| Date of last licensing inspection | | 28 Ju | l 2016 | Reason for licensing inspection | | Routine | | |
| Complaints 2 | 015-16 | -16 Quantity | | Complaints 2 | 2015-16 | | ntity | |
| Number of licensing complaints | | | 1 | Number substantiated licensing com | plaints | (|) | |
| Incidents 2015-16 | Total Number | Per 100 beds | BC Avg / 100 beds | | Total Number | Per 100 beds | BC Avg / 100 beds | |
| Disease outbreak or occurrence | 2 | 0.9 | 0.7 | Medication error with adverse event | 0 | 0.0 | 0.2 | |
| Abuse/neglect | 0 | 0.0 | 1.0 | Missing or wandering person | 7 | 3.0 | 1.6 | |
| Fall with injury/Adverse event | 71 | 30.9 | 11.9 | Other injury | 10 | 4.3 | 1.6 | |
| Food or other poisoning | 1 | 0.4 | 0.1 | Aggression between persons in care | 12 | 5.2 | 1.5 | |

Source: Health Authority

| Care Services & Quality (Oct 1, 2015-Sept 30, 2016) | Facility | BC Avg |
|---|----------|--------|
| % of residents receiving physical therapy | 5.1% | 13.2% |
| % of residents receiving recreation therapy | 14.6% | 27.9% |
| % of residents receiving occupational therapy | 0.0%* | 7.6% |
| % of residents diagnosed with depression | 27.7% | 23.9% |
| % of residents receiving depression medication | 52.4% | 47.8% |
| Taken antipsychotics without a diagnosis of psychosis | 31.5% | 26.9% |
| Daily physical restraints | 7.7% | 9.1% |

Source: Canadian Institute for Health Information; * Zero indicates service is either not provided, or facility is not reporting data.

| Facility Fees for Extra Services | | | | | | | | |
|------------------------------------|----------|-----------------------------------|------------------------|--|--|--|--|--|
| Service | Included | Service | Included | | | | | |
| Personal cable monthly service | No | Personal internet monthly service | No | | | | | |
| Personal telephone monthly service | No | Other fees | Clothing labelling fee | | | | | |

Source: Facility

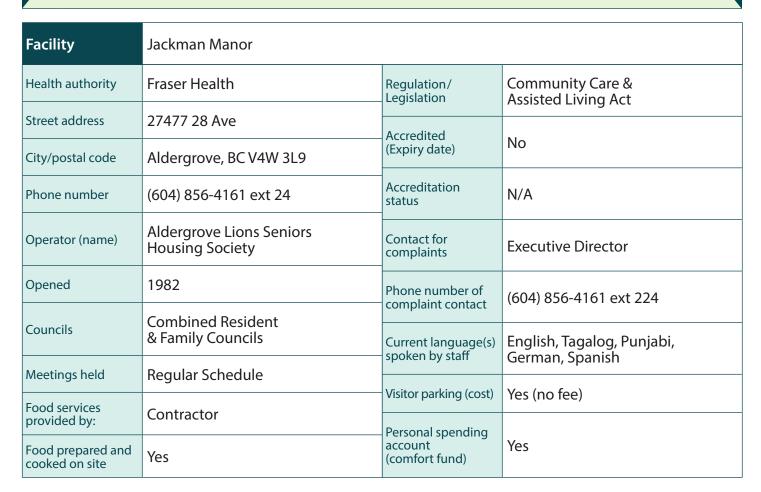
Link to web page

http://www.vch.ca/locations-and-services/find-health-services/residential-care/north-and-west-vancouver-residential-care/inglewood-care-centre/inglewood-care-centre

http://www.inglewoodcarecentre.com/



See the residential care survey results for this facility – https://surveybcseniors.org/carehomeresults/jackman-manor-fha/



| Funding | |
|--|------|
| Funded nursing care hours per resident per day | 2.48 |
| Funded Allied Health hours per resident per day | 0.31 |
| Total 2015/16 funded direct care hours per resident per day | 2.79 |

Source: Health Authority

| Beds & Rooms | | | | | | |
|---|----------|----------------------|----------|--|--|--|
| Beds* | Quantity | Room Configuration** | Quantity | | | |
| Private beds (not publicly funded) | 1 | Private rooms | 88 | | | |
| Publicly funded beds (short- and long-term) | 87 | Semi-private rooms | 0 | | | |
| Total beds | 88 | Multi-person rooms | 0 | | | |

Jackman Manor QUICK FACTS continued

| Licensing (as of Dec 7, 2016) | | | | | | | | |
|-----------------------------------|-----------------|-----------------|----------------------|-------------------------------------|-----------------|-----------------|----------------------|--|
| Date of last licensing inspection | | 29 Feb 2016 | | Reason for licensing inspection | | Routine | | |
| Complaints 2 | 015-16 | 5-16 Quantity | | Complaints 2 | 2015-16 | | ntity | |
| Number of licensing complaints | | (|) | Number substantiated licensing com | plaints | (| 0 | |
| Incidents 2015-16 | Total Number | Per 100 beds | BC Avg / 100 beds | | Total Number | Per 100 beds | BC Avg / 100 beds | |
| Disease outbreak or occurrence | 1 | 1.1 | 0.7 | Medication error with adverse event | 0 | 0.0 | 0.2 | |
| Abuse/neglect | 0 | 0.0 | 1.0 | Missing or wandering person | 0 | 0.0 | 1.6 | |
| Fall with injury/Adverse event | 14 | 15.7 | 11.9 | Other injury | 3 | 3.4 | 1.6 | |
| Food or other poisoning | 0 | 0.0 | 0.1 | Aggression between persons in care | 0 | 0.0 | 1.5 | |

Source: Health Authority

| Care Services & Quality (Oct 1, 2015-Sept 30, 2016) | Facility | BC Avg |
|---|----------|--------|
| % of residents receiving physical therapy | 7.1% | 13.2% |
| % of residents receiving recreation therapy | 40.6% | 27.9% |
| % of residents receiving occupational therapy | 1.1% | 7.6% |
| % of residents diagnosed with depression | 18.8% | 23.9% |
| % of residents receiving depression medication | 46.9% | 47.8% |
| Taken antipsychotics without a diagnosis of psychosis | 31.3% | 26.9% |
| Daily physical restraints | 33.8% | 9.1% |

Source: Canadian Institute for Health Information

| Facility Fees for Extra Services | | | | | | | |
|------------------------------------|----------|-----------------------------------|--|--|--|--|--|
| Service | Included | Service | Included | | | | |
| Personal cable monthly service | No | Personal internet monthly service | No | | | | |
| Personal telephone monthly service | No | Other fees | Hair salon, podiatry, pharmacy, specialized services | | | | |

Source: Facility

Link to web page

http://www.fraserhealth.ca/find-us/residential-care-facilities/residential-care---langley/jackman-manor

Jackson House Long Term Care QUICK FACTS as of January 2017

See the residential care survey results for this facility – https://surveybcseniors.org/carehomeresults/jackson-house-long-term-care-iha/



| Facility | Jackson House Long Term Care | | | | | |
|----------------------------------|--|--|---------------------------|--|--|--|
| Health authority | Interior Health | Regulation/ Legislation | Hospital Act | | | |
| Street address | 700 Elm St. Box 488 | Accredited | N. (2 . 22.2) | | | |
| City/postal code | Ashcroft, BC V0K 1A0 | (Expiry date) | Yes (Oct 2019) | | | |
| Phone number | (250) 453-2211 | Accreditation status | Accredited | | | |
| Operator (name) | Interior Health | Contact for complaints | Resident Care Coordinator | | | |
| Opened | 1979 | Complaints | | | | |
| Councils | Combined Resident & Family Councils | Phone number of complaint contact | (250) 453-1902 | | | |
| Meetings held | Regular Schedule | Current language(s) spoken by staff | French, English, Spanish | | | |
| Food services provided by: | Operator | Visitor parking (cost) | Yes (no fee) | | | |
| Food prepared and cooked on site | Yes | Personal spending account (comfort fund) | Yes | | | |

| Funding | |
|--|------|
| Funded nursing care hours per resident per day | 2.96 |
| Funded Allied Health hours per resident per day | 0.41 |
| Total 2015/16 funded direct care hours per resident per day | 3.37 |

Source: Health Authority

| Beds & Rooms | | | | | | | |
|---|----------|----------------------|----------|--|--|--|--|
| Beds* | Quantity | Room Configuration** | Quantity | | | | |
| Private beds (not publicly funded) | 0 | Private rooms | 20 | | | | |
| Publicly funded beds (short- and long-term) | 22 | Semi-private rooms | 1 | | | | |
| Total beds | 22 | Multi-person rooms | 1 | | | | |

Jackson House Long Term Care QUICK FACTS continued

| Licensing (as of Dec 7, 2016) | | | | | | | | |
|-----------------------------------|-----------------|-----------------|---------------------------------------|-------------------------------------|-----------------|-----------------|----------------------|--|
| Date of last licensing inspection | | 29 Fel | 2016 | Reason for licensing inspection | | Rou | tine | |
| Complaints 2 | 015-16 | 5-16 Quantity | | Complaints 2 | 2015-16 | | Quantity | |
| Number of licensing complaints | | (| 0 Number substantiated licensing comp | | nplaints 0 | |) | |
| Incidents 2015-16 | Total Number | Per 100 beds | BC Avg / 100 beds | | Total Number | Per 100 beds | BC Avg / 100 beds | |
| Disease outbreak or occurrence | 1 | 0.0 | 0.7 | Medication error with adverse event | 0 | 4.5 | 0.2 | |
| Abuse/neglect | 1 | 0.0 | 1.0 | Missing or wandering person | 0 | 0.0 | 1.6 | |
| Fall with injury/Adverse event | 14 | 4.5 | 11.9 | Other injury | 3 | 0.0 | 1.6 | |
| Food or other poisoning | 0 | 0.0 | 0.1 | Aggression between persons in care | 0 | 0.0 | 1.5 | |

Source: Health Authority

| Care Services & Quality (Oct 1, 2015-Sept 30, 2016) | Facility | BC Avg |
|---|----------|--------|
| % of residents receiving physical therapy | 7.1% | 13.2% |
| % of residents receiving recreation therapy | 40.6% | 27.9% |
| % of residents receiving occupational therapy | 1.1% | 7.6% |
| % of residents diagnosed with depression | 18.8% | 23.9% |
| % of residents receiving depression medication | 46.9% | 47.8% |
| Taken antipsychotics without a diagnosis of psychosis | 31.3% | 26.9% |
| Daily physical restraints | 33.8% | 9.1% |

Source: Canadian Institute for Health Information

| Facility Fees for Extra Services | | | | | | | |
|------------------------------------|----------|-----------------------------------|----------|--|--|--|--|
| Service | Included | Service | Included | | | | |
| Personal cable monthly service | N/A | Personal internet monthly service | N/A | | | | |
| Personal telephone monthly service | N/A | Other fees | | | | | |

Source: Facility

Link to web page

http://www.fraserhealth.ca/find-us/residential-care-facilities/residential-care---langley/jackman-manor



See the residential care survey results for this facility – https://surveybcseniors.org/carehomeresults/james-bay-care-centre-island/



| Facility | James Bay Care Centre | | | | | |
|----------------------------------|----------------------------|--|--|--|--|--|
| Health authority | Vancouver Island | Regulation/ Legislation | Community Care & Assisted Living Act | | | |
| Street address | 336 Simcoe St | Accredited | Yes (Sep 2017) | | | |
| City/postal code | Victoria, BC V8V 1L2 | (Expiry date) | res (sep 2017) | | | |
| Phone number | (250) 388-6457 | Accreditation status | Commendation | | | |
| Operator (name) | Revera Long Term Care Inc. | Contact for complaints | Executive Director | | | |
| Opened | 1971 | Phone number of | 250-388-6457 ext 238 | | | |
| Councils | Resident only | complaint contact | 230-360-0 4 37 EXT 236 | | | |
| Meetings held | Regular Schedule | Current language(s) spoken by staff | English, Tagalog, German, Cantonese, Korean | | | |
| Food services provided by: | Outside Contractor | Visitor parking (cost) | Yes (no fee) | | | |
| Food prepared and cooked on site | Yes | Personal spending account (comfort fund) | Yes | | | |

| Funding | |
|--|-----------------------|
| Funded nursing care hours per resident per day | Info not available |
| Funded Allied Health hours per resident per day | Info not available |
| Total 2015/16 funded direct care hours per resident per day | 3.11 |

Source: Health Authority

| Beds & Rooms | | | |
|---|----------|----------------------|----------|
| Beds* | Quantity | Room Configuration** | Quantity |
| Private beds (not publicly funded) | 0 | Private rooms | 95 |
| Publicly funded beds (short- and long-term) | 115 | Semi-private rooms | 10 |
| Total beds | 115 | Multi-person rooms | 0 |

James Bay Care Centre QUICK FACTS continued

| Licensing (as of Dec 7, 2016) | | | | | | | |
|-----------------------------------|-----------------|-----------------|----------------------|---|-----------------|-----------------|----------------------|
| Date of last licensing inspection | | 13 Ap | r 2016 | Reason for licensing inspection | | Follo | w-up |
| Complaints 2 | 015-16 | Qua | ntity | Complaints 2 | 015-16 | Qua | ntity |
| Number of licensing complaints | | 2 | 2 | Number substantiated licensing complaints | | 1 | |
| Incidents 2015-16 | Total Number | Per 100 beds | BC Avg / 100 beds | | Total Number | Per 100 beds | BC Avg / 100 beds |
| Disease outbreak or occurrence | 0 | 0.0 | 0.7 | Medication error with adverse event | 0 | 0.0 | 0.2 |
| Abuse/neglect | 0 | 0.0 | 1.0 | Missing or wandering person | 4 | 3.5 | 1.6 |
| Fall with injury/Adverse event | 14 | 12.2 | 11.9 | Other injury | 0 | 0.0 | 1.6 |
| Food or other poisoning | 0 | 0.0 | 0.1 | Aggression between persons in care | 1 | 0.9 | 1.5 |

Source: Health Authority

| Care Services & Quality (Oct 1, 2015-Sept 30, 2016) | Facility | BC Avg |
|---|----------|--------|
| % of residents receiving physical therapy | 0.0%* | 13.2% |
| % of residents receiving recreation therapy | 62.2% | 27.9% |
| % of residents receiving occupational therapy | 0.0%* | 7.6% |
| % of residents diagnosed with depression | 30.8% | 23.9% |
| % of residents receiving depression medication | 51.1% | 47.8% |
| Taken antipsychotics without a diagnosis of psychosis | 18.7% | 26.9% |
| Daily physical restraints | 3.2% | 9.1% |

Source: Canadian Institute for Health Information; * Zero indicates service is either not provided, or facility is not reporting data.

| Facility Fees for Extra Services | | | | | | | |
|------------------------------------|----------|-----------------------------------|------------------------|--|--|--|--|
| Service | Included | Service | Included | | | | |
| Personal cable monthly service | No | Personal internet monthly service | No | | | | |
| Personal telephone monthly service | No | Other fees | Clothing labelling fee | | | | |

Source: Facility

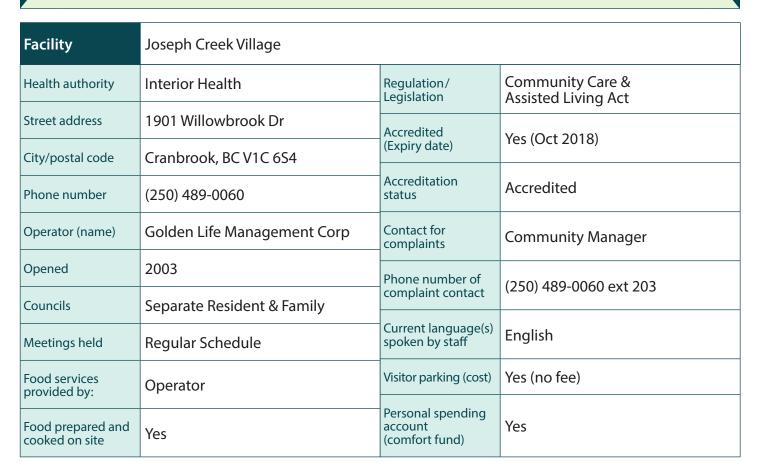
Link to web page

http://www.viha.ca/hcc/residential/locations/james_bay_care_centre.htm

http://www.reveraliving.com/jamesbay



See the residential care survey results for this facility – https://surveybcseniors.org/carehomeresults/joseph-creek-village-iha/



| Funding | |
|--|------|
| Funded nursing care hours per resident per day | 2.80 |
| Funded Allied Health hours per resident per day | 0.35 |
| Total 2015/16 funded direct care hours per resident per day | 3.15 |

Source: Health Authority

| Beds & Rooms | | | | | | |
|---|----------|----------------------|----------|--|--|--|
| Beds* | Quantity | Room Configuration** | Quantity | | | |
| Private beds (not publicly funded) | 2 | Private rooms | 102 | | | |
| Publicly funded beds (short- and long-term) | 100 | Semi-private rooms | 0 | | | |
| Total beds | 102 | Multi-person rooms | 0 | | | |

Joseph Creek Village QUICK FACTS continued

| Licensing (as of Dec 7, 2016) | | | | | | | |
|-----------------------------------|-----------------|-----------------|----------------------|---|-----------------|-----------------|----------------------|
| Date of last licensing inspection | | 22 No | v 2016 | Reason for licensing inspection | | Monitoring | |
| Complaints 2 | 015-16 | Qua | ntity | Complaints 2 | 015-16 | Qua | ntity |
| Number of licensing complaints | | 2 | 2 | Number substantiated licensing complaints | | 0 | |
| Incidents 2015-16 | Total Number | Per 100 beds | BC Avg / 100 beds | | Total Number | Per 100 beds | BC Avg / 100 beds |
| Disease outbreak or occurrence | 0 | 0.0 | 0.7 | Medication error with adverse event | 0 | 0.0 | 0.2 |
| Abuse/neglect | 0 | 0.0 | 1.0 | Missing or wandering person | 0 | 0.0 | 1.6 |
| Fall with injury/Adverse event | 14 | 13.7 | 11.9 | Other injury | 2 | 2.0 | 1.6 |
| Food or other poisoning | 0 | 0.0 | 0.1 | Aggression between persons in care | 0 | 0.0 | 1.5 |

Source: Health Authority

| Care Services & Quality (Oct 1, 2015-Sept 30, 2016) | Facility | BC Avg | |
|---|----------|--------|--|
| % of residents receiving physical therapy | 32.0% | 13.2% | |
| % of residents receiving recreation therapy | 66.8% | 27.9% | |
| % of residents receiving occupational therapy | 44.6% | 7.6% | |
| % of residents diagnosed with depression | 23.7% | 23.9% | |
| % of residents receiving depression medication | 49.3% | 47.8% | |
| Taken antipsychotics without a diagnosis of psychosis | 32.1% | 26.9% | |
| Daily physical restraints | 8.0% | 9.1% | |

Source: Canadian Institute for Health Information

| Facility Fees for Extra Services | | | |
|------------------------------------|----------|-----------------------------------|----------|
| Service | Included | Service | Included |
| Personal cable monthly service | No | Personal internet monthly service | No |
| Personal telephone monthly service | No | Other fees | |

Source: Facility

Link to web page

https://www.interiorhealth.ca/FindUs/_layouts/FindUs/service.aspx?svcloc=Joseph%20Creek%20Village http://goldenlifemanagement.ca/index.php/villages/joseph-creek-village/overview-5



See the residential care survey results for this facility – https://surveybcseniors.org/carehomeresults/jubilee-lodge-nha/



| Funding | |
|--|-----------------------|
| Funded nursing care hours per resident per day | 2.84 |
| Funded Allied Health hours per resident per day | Info not available |
| Total 2015/16 funded direct care hours per resident per day | 2.84 |

Source: Health Authority

| Beds & Rooms | | | | | |
|---|----------|----------------------|----------|--|--|
| Beds* | Quantity | Room Configuration** | Quantity | | |
| Private beds (not publicly funded) | 0 | Private rooms | 4 | | |
| Publicly funded beds (short- and long-term) | 66 | Semi-private rooms | 3 | | |
| Total beds | 66 | Multi-person rooms | 14 | | |

Jubilee Lodge QUICK FACTS continued

| Licensing (as of Dec 7, 2016) | | | | | | | |
|-----------------------------------|---|-----------------|----------------------|---|-----------------|--------------------|----------------------|
| Date of last licensing inspection | | 15 Ma | r 2012 | Reason for licensing inspection | | Rou | itine |
| Complaints 2 | plaints 2015-16 Quantity Complaints 2015-16 | | Quantity | | | | |
| Number of licensing complaints | | | not lable | Number substantiated licensing complaints | | Info not available | |
| Incidents 2015-16 | Total Number | Per 100 beds | BC Avg / 100 beds | | Total Number | Per 100 beds | BC Avg / 100 beds |
| Disease outbreak or occurrence | 0 | 0.0 | 0.7 | Medication error with adverse event | 1 | 1.5 | 0.2 |
| Abuse/neglect | 1 | 1.5 | 1.0 | Missing or wandering person | 6 | 9.1 | 1.6 |
| Fall with injury/Adverse event | 5 | 7.6 | 11.9 | Other injury | 0 | 0.0 | 1.6 |
| Food or other poisoning | 0 | 0.0 | 0.1 | Aggression between persons in care | 2 | 3.0 | 1.5 |

Source: Health Authority

| Care Services & Quality (Oct 1, 2015-Sept 30, 2016) | Facility | BC Avg |
|---|----------|--------|
| % of residents receiving physical therapy | 0.0%* | 13.2% |
| % of residents receiving recreation therapy | 69.7% | 27.9% |
| % of residents receiving occupational therapy | 0.0%* | 7.6% |
| % of residents diagnosed with depression | 17.6% | 23.9% |
| % of residents receiving depression medication | 37.6% | 47.8% |
| Taken antipsychotics without a diagnosis of psychosis | 12.7% | 26.9% |
| Daily physical restraints | 11.6% | 9.1% |

Source: Canadian Institute for Health Information; * Zero indicates service is either not provided, or facility is not reporting data.

| Facility Fees for Extra Services | | | | | |
|------------------------------------|----------|-----------------------------------|----------|--|--|
| Service | Included | Service | Included | | |
| Personal cable monthly service | No | Personal internet monthly service | No | | |
| Personal telephone monthly service | No | Other fees | | | |

Source: Facility

Link to web page

https://northernhealth.ca/YourHealth/HomeandCommunityCare/HomeandCommunityCareServices/ResidentialCare/ResidentialCareFacilities.aspx#12880439-prince-george-jubilee-lodge



See the residential care survey results for this facility – https://surveybcseniors.org/carehomeresults/kamloops-seniors-village-iha/



| Funding | |
|--|------|
| Funded nursing care hours per resident per day | 2.80 |
| Funded Allied Health hours per resident per day | 0.35 |
| Total 2015/16 funded direct care hours per resident per day | 3.15 |

Source: Health Authority

| Beds & Rooms | | | | | |
|---|----------|----------------------|----------|--|--|
| Beds* | Quantity | Room Configuration** | Quantity | | |
| Private beds (not publicly funded) | 14 | Private rooms | 115 | | |
| Publicly funded beds (short- and long-term) | 100 | Semi-private rooms | 2 | | |
| Total beds | 114 | Multi-person rooms | 0 | | |

Kamloops Seniors Village QUICK FACTS continued

| Licensing (as of Dec 7, 2016) | | | | | | | |
|-----------------------------------|---|-----------------|----------------------|---|-----------------|-----------------|----------------------|
| Date of last licensing inspection | | 17 Aug 2016 | | Reason for licensing inspection | | Monitoring | |
| Complaints 2 | plaints 2015-16 Quantity Complaints 2015-16 | | Quantity | | | | |
| Number of licensing complaints | | 3 | 3 | Number substantiated licensing complaints | | 1 | |
| Incidents 2015-16 | Total Number | Per 100 beds | BC Avg / 100 beds | | Total Number | Per 100 beds | BC Avg / 100 beds |
| Disease outbreak or occurrence | 0 | 0.0 | 0.7 | Medication error with adverse event | 0 | 0.0 | 0.2 |
| Abuse/neglect | 5 | 4.4 | 1.0 | Missing or wandering person | 2 | 1.8 | 1.6 |
| Fall with injury/Adverse event | 20 | 17.5 | 11.9 | Other injury | 8 | 7.0 | 1.6 |
| Food or other poisoning | 0 | 0.0 | 0.1 | Aggression between persons in care | 0 | 0.0 | 1.5 |

Source: Health Authority

| Care Services & Quality (Oct 1, 2015-Sept 30, 2016) | Facility | BC Avg |
|---|----------|--------|
| % of residents receiving physical therapy | 1.2% | 13.2% |
| % of residents receiving recreation therapy | 24.0% | 27.9% |
| % of residents receiving occupational therapy | 6.8% | 7.6% |
| % of residents diagnosed with depression | 17.7% | 23.9% |
| % of residents receiving depression medication | 44.9% | 47.8% |
| Taken antipsychotics without a diagnosis of psychosis | 41.5% | 26.9% |
| Daily physical restraints | 1.1% | 9.1% |

Source: Canadian Institute for Health Information

| Facility Fees for Extra Services | | | | | |
|------------------------------------|----------|-----------------------------------|----------|--|--|
| Service | Included | Service | Included | | |
| Personal cable monthly service | No | Personal internet monthly service | Yes | | |
| Personal telephone monthly service | No | Other fees | | | |

Source: Facility

Link to web page

https://www.interiorhealth.ca/FindUs/_layouts/FindUs/service.aspx?svcloc=Kamloops%20Seniors%20Village

Kimberley Special Care Home QUICK FACTS as of January 2017

https://surveybcseniors.org/carehomeresults/kimberley-special-care-home-iha/



| Facility | Kimberley Special Care Home | | | |
|----------------------------------|---|--|--|--|
| Health authority | Interior Health | Regulation/ Legislation | Community Care & Assisted Living Act | |
| Street address | 386 2nd Ave | Accredited | , and the second | |
| City/postal code | Kimberley, BC V1A 2Z8 | (Expiry date) | Yes (Oct 2019) | |
| Phone number | (250) 427-4807 | Accreditation status | Accredited | |
| Operator (name) | Interior Health | Contact for | Assistant Manager | |
| Opened | 1979 | complaints | | |
| Councils | Separate & Combined Resident & Family Councils | Phone number of complaint contact | (250) 427-4807 | |
| | a ranning Councils | Current language(s) | Italian, English, French, | |
| Meetings held | Regular Schedule | spoken by staff | Mandarin, Czech, German | |
| Food services provided by: | Operator | Visitor parking (cost) | Yes (no fee) | |
| Food prepared and cooked on site | No | Personal spending account (comfort fund) | Yes | |

| Funding | |
|--|------|
| Funded nursing care hours per resident per day | 2.82 |
| Funded Allied Health hours per resident per day | 0.36 |
| Total 2015/16 funded direct care hours per resident per day | 3.18 |

Source: Health Authority

| Beds & Rooms | | | | | | | |
|---|----------|----------------------|----------|--|--|--|--|
| Beds* | Quantity | Room Configuration** | Quantity | | | | |
| Private beds (not publicly funded) | 0 | Private rooms | 51 | | | | |
| Publicly funded beds (short- and long-term) | 55 | Semi-private rooms | 2 | | | | |
| Total beds | 55 | Multi-person rooms | 0 | | | | |

Kimberley Special Care Home QUICK FACTS continued

| Licensing (as of Dec 7, 2016) | | | | | | | | |
|-----------------------------------|--------------------------------|-----------------|----------------------|---|-----------------|-----------------|----------------------|--|
| Date of last licensing inspection | | 03 Nov 2016 | | Reason for licensing inspection | | Monitoring | | |
| Complaints 2 | 015-16 | 015-16 Quantity | | Complaints 2 | 015-16 | Quantity | | |
| Number of licensing complaints | Number of licensing complaints | |) | Number substantiated licensing complaints | | 0 | | |
| Incidents 2015-16 | Total Number | Per 100 beds | BC Avg / 100 beds | | Total Number | Per 100 beds | BC Avg / 100 beds | |
| Disease outbreak or occurrence | 1 | 1.8 | 0.7 | Medication error with adverse event | 0 | 0.0 | 0.2 | |
| Abuse/neglect | 0 | 0.0 | 1.0 | Missing or wandering person | 0 | 0.0 | 1.6 | |
| Fall with injury/Adverse event | 3 | 5.5 | 11.9 | Other injury | 0 | 0.0 | 1.6 | |
| Food or other poisoning | 0 | 0.0 | 0.1 | Aggression between persons in care | 0 | 0.0 | 1.5 | |

Source: Health Authority

| Care Services & Quality (Oct 1, 2015-Sept 30, 2016) | Facility | BC Avg |
|---|----------|--------|
| % of residents receiving physical therapy | 28.0% | 13.2% |
| % of residents receiving recreation therapy | 0.5% | 27.9% |
| % of residents receiving occupational therapy | 10.9% | 7.6% |
| % of residents diagnosed with depression | 18.7% | 23.9% |
| % of residents receiving depression medication | 39.8% | 47.8% |
| Taken antipsychotics without a diagnosis of psychosis | 30.3% | 26.9% |
| Daily physical restraints | 5.3% | 9.1% |

Source: Canadian Institute for Health Information

| Facility Fees for Extra Services | | | | | | | |
|------------------------------------|----------|-----------------------------------|----------|--|--|--|--|
| Service | Included | Service | Included | | | | |
| Personal cable monthly service | No | Personal internet monthly service | No | | | | |
| Personal telephone monthly service | No | Other fees | | | | | |

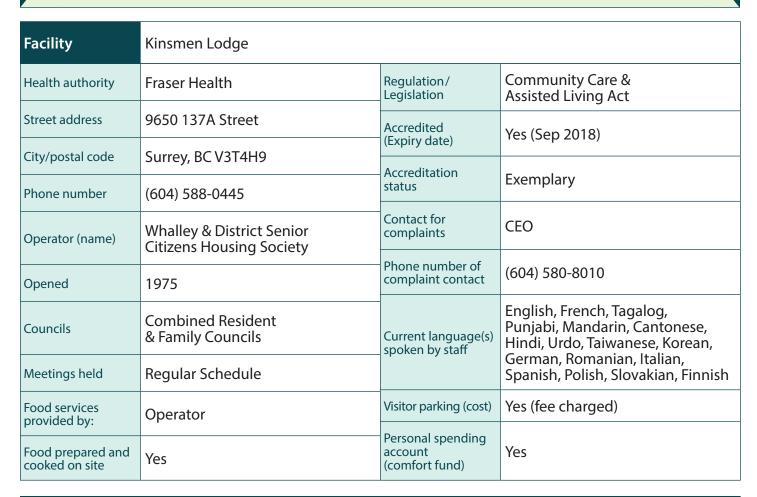
Source: Facility

Link to web page

https://www.interiorhealth.ca/FindUs/_layouts/FindUs/service.aspx?svcloc=Kimberley%20Special%20Care%20Home



See the residential care survey results for this facility – https://surveybcseniors.org/carehomeresults/kinsmen-lodge-fha/



| Funding | |
|--|------|
| Funded nursing care hours per resident per day | 2.59 |
| Funded Allied Health hours per resident per day | 0.21 |
| Total 2015/16 funded direct care hours per resident per day | 2.80 |

Source: Health Authority

| Beds & Rooms | | | | | | | |
|---|----------|----------------------|----------|--|--|--|--|
| Beds* | Quantity | Room Configuration** | Quantity | | | | |
| Private beds (not publicly funded) | 2 | Private rooms | 143 | | | | |
| Publicly funded beds (short- and long-term) | 155 | Semi-private rooms | 7 | | | | |
| Total beds | 157 | Multi-person rooms | 0 | | | | |

Kinsmen Lodge QUICK FACTS continued

| Licensing (as of Dec 7, 2016) | | | | | | | | |
|-----------------------------------|--------------------------------|-----------------|------------------------|---|-----------------|-----------------|----------------------|--|
| Date of last licensing inspection | | 26 Sep 2016 | | Reason for licensing inspection | | Follow-up | | |
| Complaints 2015-16 | | Qua | Quantity Complaints 20 | | 015-16 | Quantity | | |
| Number of licensing complaints | Number of licensing complaints | |) | Number substantiated licensing complaints | | 0 | | |
| Incidents 2015-16 | Total Number | Per 100 beds | BC Avg / 100 beds | | Total Number | Per 100 beds | BC Avg / 100 beds | |
| Disease outbreak or occurrence | 0 | 0.0 | 0.7 | Medication error with adverse event | 0 | 0.0 | 0.2 | |
| Abuse/neglect | 0 | 0.0 | 1.0 | Missing or wandering person | 1 | 0.6 | 1.6 | |
| Fall with injury/Adverse event | 14 | 8.3 | 11.9 | Other injury | 0 | 0.0 | 1.6 | |
| Food or other poisoning | 0 | 0.0 | 0.1 | Aggression between persons in care | 0 | 0.0 | 1.5 | |

Source: Health Authority

| Care Services & Quality (Oct 1, 2015-Sept 30, 2016) | Facility | BC Avg |
|---|----------|--------|
| % of residents receiving physical therapy | 41.1% | 13.2% |
| % of residents receiving recreation therapy | 89.2% | 27.9% |
| % of residents receiving occupational therapy | 0.2% | 7.6% |
| % of residents diagnosed with depression | 24.8% | 23.9% |
| % of residents receiving depression medication | 52.2% | 47.8% |
| Taken antipsychotics without a diagnosis of psychosis | 35.5% | 26.9% |
| Daily physical restraints | 18.2% | 9.1% |

Source: Canadian Institute for Health Information

| Facility Fees for Extra Services | | | | | | | |
|------------------------------------|----------|-----------------------------------|----------|--|--|--|--|
| Service | Included | Service | Included | | | | |
| Personal cable monthly service | No | Personal internet monthly service | Yes | | | | |
| Personal telephone monthly service | No | Other fees | | | | | |

Source: Facility

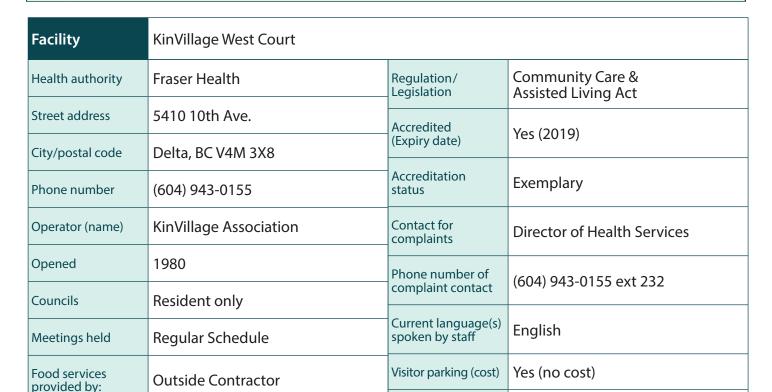
Link to web page

http://www.fraserhealth.ca/find-us/residential-care-facilities/residential-care---surrey,-white-rock/kinsmenlodge

https://www.kinsmenlodge.ca/



See the residential care survey results for this facility – https://surveybcseniors.org/carehomeresults/kinvillage-west-court-fha/



| Funding | |
|--|------|
| Funded nursing care hours per resident per day | 2.57 |
| Funded Allied Health hours per resident per day | 0.32 |
| Total 2015/16 funded direct care hours per resident per day | 2.89 |

Personal spending

(comfort fund)

account

Yes

Source: Health Authority

Food prepared and

cooked on site

Yes

| Beds & Rooms | | | | | | | |
|---|----------|----------------------|----------|--|--|--|--|
| Beds* | Quantity | Room Configuration** | Quantity | | | | |
| Private beds (not publicly funded) | 0 | Private rooms | 100 | | | | |
| Publicly funded beds (short- and long-term) | 100 | Semi-private rooms | 0 | | | | |
| Total beds | 100 | Multi-person rooms | 0 | | | | |

KinVillage West Court QUICK FACTS continued

| Licensing (as of Dec 7, 2016) | | | | | | | | |
|-----------------------------------|---|-----------------|---|-------------------------------------|-----------------|-----------------|----------------------|--|
| Date of last licensing inspection | | 20 Jar | า 2016 | Reason for licensing inspection | | Routine | | |
| Complaints 2 | 015-16 | 6 Quantity | | Complaints 2 | 015-16 |)15-16 Quanti | | |
| Number of licensing complaints | omplaints 1 Number substantiated licensing complaints | | Number substantiated licensing complaints 1 | | 1 | | | |
| Incidents 2015-16 | Total Number | Per 100 beds | BC Avg / 100 beds | | Total Number | Per 100 beds | BC Avg / 100 beds | |
| Disease outbreak or occurrence | 0 | 0.0 | 0.7 | Medication error with adverse event | 0 | 0.0 | 0.2 | |
| Abuse/neglect | 1 | 1.0 | 1.0 | Missing or wandering person | 4 | 4.0 | 1.6 | |
| Fall with injury/Adverse event | 8 | 8.0 | 11.9 | Other injury | 0 | 0.0 | 1.6 | |
| Food or other poisoning | 0 | 0.0 | 0.1 | Aggression between persons in care | 1 | 1.0 | 1.5 | |

Source: Health Authority

| Care Services & Quality (Oct 1, 2015-Sept 30, 2016) | Facility | BC Avg |
|---|----------|--------|
| % of residents receiving physical therapy | 20.1% | 13.2% |
| % of residents receiving recreation therapy | 73.5% | 27.9% |
| % of residents receiving occupational therapy | 0.6% | 7.6% |
| % of residents diagnosed with depression | 19.0% | 23.9% |
| % of residents receiving depression medication | 40.6% | 47.8% |
| Taken antipsychotics without a diagnosis of psychosis | 15.2% | 26.9% |
| Daily physical restraints | 12.8% | 9.1% |

Source: Canadian Institute for Health Information

| Facility Fees for Extra Services | | | | | | | |
|------------------------------------|----------|-----------------------------------|----------|--|--|--|--|
| Service | Included | Service | Included | | | | |
| Personal cable monthly service | No | Personal internet monthly service | No | | | | |
| Personal telephone monthly service | No | Other fees | | | | | |

Source: Facility

Link to web page

http://www.fraserhealth.ca/find-us/residential-care-facilities/residential-care---delta/kinvillage-west-court http://kinvillage.org/



Kiwanis Care Centre (North Vancouver) QUICK FACTS as of January 2017

See the residential care survey results for this facility – https://surveybcseniors.org/carehomeresults/kiwanis-care-centre-vcha/



| Facility | Kiwanis Care Centre (North Vancouver) | | | | | |
|----------------------------------|---------------------------------------|--|--|--|--|--|
| Health authority | Vancouver Coastal | Regulation/ Legislation | Community Care & Assisted Living Act | | | |
| Street address | 2444 Burr Place | Accredited (Expiry date) | Yes (2016) | | | |
| City/postal code | North Vancouver, BC V7H 3A5 | Accreditation | Accredited | | | |
| Phone number | (604) 924-8300 | status | Accredited | | | |
| Operator (name) | Vancouver Coastal Health | Contact for complaints | Manager | | | |
| Opened | 1998 | Phone number of complaint contact | (604) 762-5847 | | | |
| Councils | Separate Resident & Family | Current language(s) | English, Farsi, Tagalog, French, Spanish, Korean, | | | |
| Meetings held | Regular Schedule | spoken by staff | Polish, Taiiwanese, Greek, Italian, Cantonese | | | |
| Food services provided by: | Operator | Visitor parking (cost) | Yes (no fee) | | | |
| Food prepared and cooked on site | Yes | Personal spending account (comfort fund) | Yes | | | |

| Funding | |
|--|------|
| Funded nursing care hours per resident per day | 3.05 |
| Funded Allied Health hours per resident per day | 0.24 |
| Total 2015/16 funded direct care hours per resident per day | 3.29 |

Source: Health Authority

| Beds & Rooms | | | | | | |
|--|----------|----------------------|----------|--|--|--|
| Beds* | Quantity | Room Configuration** | Quantity | | | |
| Private beds (not publicly funded) | 0 | Private rooms | 183 | | | |
| Publicly funded beds (short- and long-term) | 177 | Semi-private rooms | 9 | | | |
| Special Care Plus Unit beds | 12 | Multi-person rooms | 0 | | | |
| Total beds | 189 | | | | | |

Kiwanis Care Centre (North Vancouver) QUICK FACTS continued

| Licensing (as of Dec 7, 2016) | | | | | | | |
|-----------------------------------|-----------------|-----------------|----------------------|---|-----------------|-----------------|----------------------|
| Date of last licensing inspection | | 25 Ma | r 2013 | Reason for licensing inspection | | Routine | |
| Complaints 2 | 015-16 | Qua | ntity | Complaints 2015-1 | | 6 Quantity | |
| Number of licensing complaints | | 3 | 3 | Number substantiated licensing complaints | | 1 | |
| Incidents 2015-16 | Total Number | Per 100 beds | BC Avg / 100 beds | | Total Number | Per 100 beds | BC Avg / 100 beds |
| Disease outbreak or occurrence | 0 | 0.0 | 0.7 | Medication error with adverse event | 2 | 1.1 | 0.2 |
| Abuse/neglect | 0 | 0.0 | 1.0 | Missing or wandering person | 2 | 1.1 | 1.6 |
| Fall with injury/Adverse event | 20 | 10.6 | 11.9 | Other injury | 2 | 1.1 | 1.6 |
| Food or other poisoning | 0 | 0.0 | 0.1 | Aggression between persons in care | 22 | 11.6 | 1.5 |

Source: Health Authority

| Care Services & Quality (Oct 1, 2015-Sept 30, 2016) | Facility (not including special care unit) | Special Care Plus Unit | BC Avg |
|---|---|---------------------------|--------|
| % of residents receiving physical therapy | 13.6% | Info not available | 13.2% |
| % of residents receiving recreation therapy | 66.7% | 49.1% | 27.9% |
| % of residents receiving occupational therapy | 8.3% | Info not available | 7.6% |
| % of residents diagnosed with depression | 32.0% | 37.9% | 23.9% |
| % of residents receiving depression medication | 58.3% | 83.7% | 47.8% |
| Taken antipsychotics without a diagnosis of psychosis | 38.3% | 77.4% | 26.9% |
| Daily physical restraints | 18.3% | 33.6% | 9.1% |

Source: Canadian Institute for Health Information; * Zero indicates service is either not provided, or facility is not reporting data.

| Facility Fees for Extra Services | | | | | | | |
|------------------------------------|----------|-----------------------------------|------------------------|--|--|--|--|
| Service | Included | Service | Included | | | | |
| Personal cable monthly service | No | Personal internet monthly service | No | | | | |
| Personal telephone monthly service | No | Other fees | Clothing labelling fee | | | | |

Source: Facility

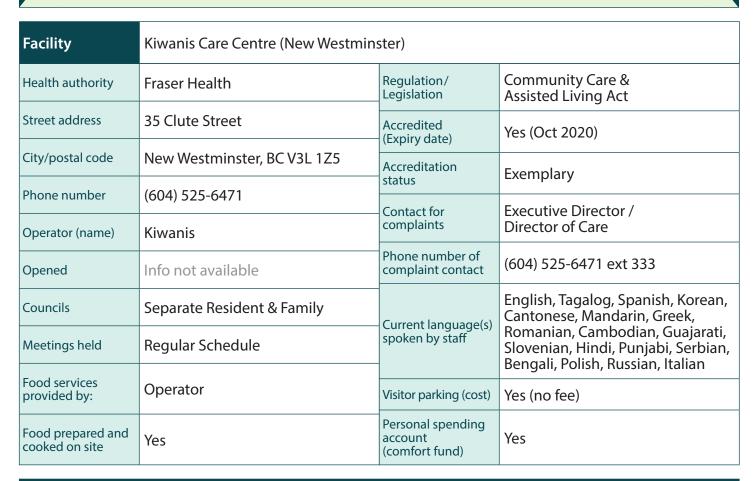
Link to web page

http://www.vch.ca/locations-and-services/find-health-services/residential-care/north-and-west-vancouver-residential-care/kiwanis-care-centre/kiwanis-care-centre



Kiwanis Care Centre (New Westminster) QUICK FACTS as of January 2017

See the residential care survey results for this facility – https://surveybcseniors.org/carehomeresults/kiwanis-care-centre-new-westminster-fha/



| Funding | |
|--|------|
| Funded nursing care hours per resident per day | 2.48 |
| Funded Allied Health hours per resident per day | 0.31 |
| Total 2015/16 funded direct care hours per resident per day | 2.79 |

Source: Health Authority

| Beds & Rooms | | | | | | | |
|---|----------|----------------------|----------|--|--|--|--|
| Beds* | Quantity | Room Configuration** | Quantity | | | | |
| Private beds (not publicly funded) | 0 | Private rooms | 59 | | | | |
| Publicly funded beds (short- and long-term) | 75 | Semi-private rooms | 8 | | | | |
| Total beds | 75 | Multi-person rooms | 0 | | | | |

Kiwanis Care Centre (New Westminster) QUICK FACTS continued

| Licensing (as of Dec 7, 2016) | | | | | | | |
|-----------------------------------|-----------------|-----------------|----------------------|---|-----------------|-----------------|----------------------|
| Date of last licensing inspection | | 31 Oc | t 2016 | Reason for licensing inspection | | Routine | |
| Complaints 2 | 015-16 | Qua | ntity | Complaints 2015-16 | | Quantity | |
| Number of licensing complaints | | | 1 | Number substantiated licensing complaints | | s 1 | |
| Incidents 2015-16 | Total Number | Per 100 beds | BC Avg / 100 beds | | Total Number | Per 100 beds | BC Avg / 100 beds |
| Disease outbreak or occurrence | 0 | 0.0 | 0.7 | Medication error with adverse event | 0 | 0.0 | 0.2 |
| Abuse/neglect | 0 | 0.0 | 1.0 | Missing or wandering person | 0 | 0.0 | 1.6 |
| Fall with injury/Adverse event | 10 | 13.3 | 11.9 | Other injury | 0 | 0.0 | 1.6 |
| Food or other poisoning | 0 | 0.0 | 0.1 | Aggression between persons in care | 0 | 0.0 | 1.5 |

Source: Health Authority

| Care Services & Quality (Oct 1, 2015-Sept 30, 2016) | Facility | BC Avg |
|---|----------|--------|
| % of residents receiving physical therapy | 65.9% | 13.2% |
| % of residents receiving recreation therapy | 83.6% | 27.9% |
| % of residents receiving occupational therapy | 39.5% | 7.6% |
| % of residents diagnosed with depression | 10.6% | 23.9% |
| % of residents receiving depression medication | 37.1% | 47.8% |
| Taken antipsychotics without a diagnosis of psychosis | 25.4% | 26.9% |
| Daily physical restraints | 6.4% | 9.1% |

Source: Canadian Institute for Health Information

| Facility Fees for Extra Services | | | | | | | |
|---------------------------------------|----------|-----------------------------------|----------|--|--|--|--|
| Service | Included | Service | Included | | | | |
| Personal cable monthly service | No | Personal internet monthly service | No | | | | |
| Personal telephone monthly service | No | Other fees | | | | | |

Source: Facility

Link to web page

http://www.fraserhealth.ca/find-us/residential-care-facilities/residential-care---new-wesminster/kiwanis-care-centre

http://kiwaniscarecentre.com/



See the residential care survey results for this facility – https://surveybcseniors.org/carehomeresults/kiwanis-village-lodge-island/

| Facility | Kiwanis Village Lodge | | | | | | | |
|----------------------------------|--|--|--|--|--|--|--|--|
| Health authority | Vancouver Island | Regulation/ Legislation | Community Care & Assisted Living Act | | | | | |
| Street address | 1233 Nelson St | Accredited | | | | | | |
| City/postal code | Nanaimo, BC V9S 5J4 | (Expiry date) | Yes (Oct 2018) | | | | | |
| Phone number | (250) 753-6471 | Accreditation status | Accredited | | | | | |
| Operator (name) | Nanaimo District Sen Citizens Housing Dev Society | Contact for complaints | Executive Director | | | | | |
| Opened | 1991 | Phone number of complaint contact | (250) 753-6471 | | | | | |
| Councils | Separate Resident & Family | | Facility Facility | | | | | |
| Meetings held | Regular Schedule | Current language(s) spoken by staff | English, French, Tagalog, Mandarin, Dutch, German | | | | | |
| Food services provided by: | Operator | Visitor parking (cost) | Yes (no fee) | | | | | |
| Food prepared and cooked on site | Yes | Personal spending account (comfort fund) | Yes | | | | | |

| Funding | |
|--|-----------------------|
| Funded nursing care hours per resident per day | Info not available |
| Funded Allied Health hours per resident per day | Info not available |
| Total 2015/16 funded direct care hours per resident per day | 3.19 |

Source: Health Authority

| Beds & Rooms | | | | | | | |
|---|----------|----------------------|----------|--|--|--|--|
| Beds* | Quantity | Room Configuration** | Quantity | | | | |
| Private beds (not publicly funded) | 0 | Private rooms | 75 | | | | |
| Publicly funded beds (short- and long-term) | 75 | Semi-private rooms | 0 | | | | |
| Total beds | 75 | Multi-person rooms | 0 | | | | |

Kiwanis Village Lodge QUICK FACTS continued

| Licensing (as of Dec 7, 2016) | | | | | | | |
|-----------------------------------|-----------------|-----------------|----------------------|---|-----------------|-----------------|----------------------|
| Date of last licensing inspection | | 25 Aug 2016 | | Reason for licensing inspection | | Routine | |
| Complaints 2 | 015-16 | Qua | ntity | y Complaints 2015-1 | | Quantity | |
| Number of licensing complaints | | (| 5 | Number substantiated licensing complaints | | 5 | |
| Incidents 2015-16 | Total Number | Per 100 beds | BC Avg / 100 beds | | Total Number | Per 100 beds | BC Avg / 100 beds |
| Disease outbreak or occurrence | 0 | 0.0 | 0.7 | Medication error with adverse event | 0 | 0.0 | 0.2 |
| Abuse/neglect | 0 | 0.0 | 1.0 | Missing or wandering person | 2 | 2.7 | 1.6 |
| Fall with injury/Adverse event | 18 | 24.0 | 11.9 | Other injury | 0 | 0.0 | 1.6 |
| Food or other poisoning | 0 | 0.0 | 0.1 | Aggression between persons in care | 0 | 0.0 | 1.5 |

Source: Health Authority

| Care Services & Quality (Oct 1, 2015-Sept 30, 2016) | Facility | BC Avg |
|---|----------|--------|
| % of residents receiving physical therapy | 0.7% | 13.2% |
| % of residents receiving recreation therapy | 0.0%* | 27.9% |
| % of residents receiving occupational therapy | 0.0%* | 7.6% |
| % of residents diagnosed with depression | 24.2% | 23.9% |
| % of residents receiving depression medication | 39.5% | 47.8% |
| Taken antipsychotics without a diagnosis of psychosis | 39.5% | 26.9% |
| Daily physical restraints | 21.8% | 9.1% |

Source: Canadian Institute for Health Information; * Zero indicates service is either not provided, or facility is not reporting data.

| Facility Fees for Extra Services | | | | | | | | |
|------------------------------------|----------|-----------------------------------|------------------------|--|--|--|--|--|
| Service | Included | Service | Included | | | | | |
| Personal cable monthly service | No | Personal internet monthly service | No | | | | | |
| Personal telephone monthly service | No | Other fees | Clothing labelling fee | | | | | |

Source: Facility

Link to web page

http://www.viha.ca/hcc/residential/locations/kiwanis_village_lodge.htm



See the residential care survey results for this facility – https://surveybcseniors.org/carehomeresults/kopernik-lodge-vcha/

| Facility | Kopernik Lodge | | | | | | | |
|----------------------------------|---|--|---|--|--|--|--|--|
| Health authority | Vancouver Coastal | Regulation/ Legislation | Community Care & Assisted Living Act | | | | | |
| Street address | 3150 Rosemont Drive | Accredited | | | | | | |
| City/postal code | Vancouver, BC V5S 2C9 | (Expiry date) | No | | | | | |
| Phone number | (604) 438-2474 | Accreditation status | N/A | | | | | |
| Operator (name) | M. Kopernik (Nicolaus Copernicus) Foundation | Contact for complaints | Director of Care | | | | | |
| Opened | 1979 | Phone number of complaint contact | (604) 438-2474 ext 233 | | | | | |
| Councils | Separate Resident & Family | Current language(s) | English, Serbian, Punjabi, Polish, Czech, Filipino, Russian, Spanish, Croatian, Cantonese | | | | | |
| Meetings held | Scheduled as needed | spoken by staff | | | | | | |
| Food services provided by: | Operator | Visitor parking (cost) | No | | | | | |
| Food prepared and cooked on site | Yes | Personal spending account (comfort fund) | Yes | | | | | |

| Funding | |
|--|------|
| Funded nursing care hours per resident per day | 2.41 |
| Funded Allied Health hours per resident per day | 0.33 |
| Total 2015/16 funded direct care hours per resident per day | 2.74 |

Source: Health Authority

| Beds & Rooms | | | | | | |
|---|----------|----------------------|----------|--|--|--|
| Beds* | Quantity | Room Configuration** | Quantity | | | |
| Private beds (not publicly funded) | 2 | Private rooms | 45 | | | |
| Publicly funded beds (short- and long-term) | 85 | Semi-private rooms | 21 | | | |
| Total beds | 87 | Multi-person rooms | 0 | | | |

Kopernik Lodge QUICK FACTS continued

| Licensing (as of Dec 7, 2016) | | | | | | | |
|-----------------------------------|-----------------|-----------------|-----------------------------|---|-----------------|-----------------------|----------------------|
| Date of last licensing inspection | | 28 Sep 2016 | | Reason for licensing inspection | | Routine | |
| Complaints 2 | 015-16 | Qua | Quantity Complaints 2015-16 | | 015-16 | Quantity | |
| Number of licensing complaints | | | not lable | Number substantiated licensing complaints | | Info not available | |
| Incidents 2015-16 | Total Number | Per 100 beds | BC Avg / 100 beds | | Total Number | Per 100 beds | BC Avg / 100 beds |
| Disease outbreak or occurrence | 0 | 0.0 | 0.7 | Medication error with adverse event | 0 | 0.0 | 0.2 |
| Abuse/neglect | 0 | 0.0 | 1.0 | Missing or wandering person | 1 | 1.1 | 1.6 |
| Fall with injury/Adverse event | 17 | 19.5 | 11.9 | Other injury | 2 | 2.3 | 1.6 |
| Food or other poisoning | 0 | 0.0 | 0.1 | Aggression between persons in care | 0 | 0.0 | 1.5 |

Source: Health Authority

| Care Services & Quality (Oct 1, 2015-Sept 30, 2016) | Facility | BC Avg |
|---|----------|--------|
| % of residents receiving physical therapy | 0.6% | 13.2% |
| % of residents receiving recreation therapy | 15.7% | 27.9% |
| % of residents receiving occupational therapy | 0.0%* | 7.6% |
| % of residents diagnosed with depression | 26.0% | 23.9% |
| % of residents receiving depression medication | 39.7% | 47.8% |
| Taken antipsychotics without a diagnosis of psychosis | 30.4% | 26.9% |
| Daily physical restraints | 15.0% | 9.1% |

Source: Canadian Institute for Health Information; * Zero indicates service is either not provided, or facility is not reporting data.

| Facility Fees for Extra Services | | | | | |
|------------------------------------|----------|-----------------------------------|------------------------|--|--|
| Service | Included | Service | Included | | |
| Personal cable monthly service | Yes | Personal internet monthly service | No | | |
| Personal telephone monthly service | No | Other fees | Clothing labelling fee | | |

Source: Facility

Link to web page

http://www.vch.ca/locations-and-services/find-health-services/residential-care/vancouver-residential-care/kopernik-lodge/

http://kopernik-foundation.org/



See the residential care survey results for this facility – https://surveybcseniors.org/carehomeresults/lady-minto-hospital-island/



| Funding | |
|--|------|
| Funded nursing care hours per resident per day | 2.73 |
| Funded Allied Health hours per resident per day | 0.47 |
| Total 2015/16 funded direct care hours per resident per day | 3.20 |

Source: Health Authority

| Beds & Rooms | | | | | | |
|---|----------|----------------------|----------|--|--|--|
| Beds* | Quantity | Room Configuration** | Quantity | | | |
| Private beds (not publicly funded) | 0 | Private rooms | 1 | | | |
| Publicly funded beds (short- and long-term) | 29 | Semi-private rooms | 4 | | | |
| Total beds | 29 | Multi-person rooms | 5 | | | |

Lady Minto Hospital QUICK FACTS continued

| Licensing (as of Dec 7, 2016) | | | | | | | |
|-------------------------------|-----------------------|---------------------------------|-----------------------|--|--|--|--|
| Date of last inspection | 08 Jan 2016 | Reason for inspection | Follow-up | | | | |
| Incidents 2015-16 | Quantity | | | | | | |
| Serious adverse events | 0 | | | | | | |
| Complaints 2015-16 | Quantity | Complaints 2015-16 | Quantity | | | | |
| Number of complaints | Info not available | Number substantiated complaints | Info not available | | | | |

Source: Health Authority

| Care Services & Quality (Oct 1, 2015-Sept 30, 2016) | Facility | BC Avg |
|---|----------|--------|
| % of residents receiving physical therapy | 2.7% | 13.2% |
| % of residents receiving recreation therapy | 0.0%* | 27.9% |
| % of residents receiving occupational therapy | 0.0%* | 7.6% |
| % of residents diagnosed with depression | 5.7% | 23.9% |
| % of residents receiving depression medication | 18.4% | 47.8% |
| Taken antipsychotics without a diagnosis of psychosis | 5.9% | 26.9% |
| Daily physical restraints | 5.3% | 9.1% |

Source: Canadian Institute for Health Information; * Zero indicates service is either not provided, or facility is not reporting data.

| Facility Fees for Extra Services | | | | | |
|------------------------------------|----|-----------------------------------|----|--|--|
| Service Included Service Included | | | | | |
| Personal cable monthly service | No | Personal internet monthly service | No | | |
| Personal telephone monthly service | No | Other fees | | | |

Source: Facility

Link to web page

http://www.viha.ca/hcc/residential/locations/lady_minto.htm



See the residential care survey results for this facility – https://surveybcseniors.org/carehomeresults/lake-country-lodge-iha/

| Facility | Lake Country Lodge | | | | | |
|----------------------------------|---|--|---|--|--|--|
| Health authority | Interior Health | Regulation/ Legislation | Community Care & Assisted Living Act | | | |
| Street address | 100-10163 Konschuh Rd | Accredited | Yes (Jun 2018) | | | |
| City/postal code | Winfield, BC V4V 2M2 | (Expiry date) | res (Juli 2016) | | | |
| Phone number | (250) 766-3121 | Accreditation status | Commendation | | | |
| Operator (name) | Lake Country Lodge Ltd. | Contact for complaints | Clinical Lead / Director of Care / General Manager | | | |
| Opened | 1987 | Phone number of | (250) 766-3007 ext 5 | | | |
| Councils | Separate & Combined Resident & Family Councils | Current language(s) | English, German, Russian, | | | |
| Meetings held | Regular Schedule | spoken by staff | Tagalog, Punjabi, French | | | |
| Food services provided by: | Operator | Visitor parking (cost) Personal spending | Yes (no fee) | | | |
| Food prepared and cooked on site | Yes | account (comfort fund) | Yes | | | |

| Funding | | | |
|--|------|--|--|
| Funded nursing care hours per resident per day | 2.80 | | |
| Funded Allied Health hours per resident per day | 0.35 | | |
| Total 2015/16 funded direct care hours per resident per day | 3.15 | | |

Source: Health Authority

| Beds & Rooms | | | | | | |
|---|----------|----------------------|----------|--|--|--|
| Beds* | Quantity | Room Configuration** | Quantity | | | |
| Private beds (not publicly funded) | 4 | Private rooms | 41 | | | |
| Publicly funded beds (short- and long-term) | 45 | Semi-private rooms | 4 | | | |
| Total beds | 49 | Multi-person rooms | 0 | | | |

Lake Country Lodge QUICK FACTS continued

| Licensing (as of Dec 7, 2016) | | | | | | | |
|-----------------------------------|-----------------|-----------------|---|-------------------------------------|-----------------|-----------------|----------------------|
| Date of last licensing inspection | | 24 Sep | o 2015 | Reason for licensing inspection | | Monit | toring |
| Complaints 2015-16 | | Qua | ntity | Complaints 2 | 015-16 | Qua | ntity |
| Number of licensing complaints | | | Number substantiated licensing complaints | | 0 | | |
| Incidents 2015-16 | Total Number | Per 100 beds | BC Avg / 100 beds | | Total Number | Per 100 beds | BC Avg / 100 beds |
| Disease outbreak or occurrence | 1 | 2.0 | 0.7 | Medication error with adverse event | 0 | 0.0 | 0.2 |
| Abuse/neglect | 4 | 8.2 | 1.0 | Missing or wandering person | 3 | 6.1 | 1.6 |
| Fall with injury/Adverse event | 6 | 12.2 | 11.9 | Other injury | 2 | 4.1 | 1.6 |
| Food or other poisoning | 0 | 0.0 | 0.1 | Aggression between persons in care | 1 | 2.0 | 1.5 |

Source: Health Authority

| Care Services & Quality (Oct 1, 2015-Sept 30, 2016) | Facility | BC Avg |
|---|----------|--------|
| % of residents receiving physical therapy | 0.0%* | 13.2% |
| % of residents receiving recreation therapy | 0.0%* | 27.9% |
| % of residents receiving occupational therapy | 25.0% | 7.6% |
| % of residents diagnosed with depression | 27.7% | 23.9% |
| % of residents receiving depression medication | 47.4% | 47.8% |
| Taken antipsychotics without a diagnosis of psychosis | 15.4% | 26.9% |
| Daily physical restraints | 8.4% | 9.1% |

Source: Canadian Institute for Health Information; * Zero indicates service is either not provided, or facility is not reporting data.

| Facility Fees for Extra Services | | | | | | |
|------------------------------------|----|-----------------------------------|----|--|--|--|
| Service Included Service Included | | | | | | |
| Personal cable monthly service | No | Personal internet monthly service | No | | | |
| Personal telephone monthly service | No | Other fees | | | | |

Source: Facility

Link to web page

https://www.interiorhealth.ca/FindUs/_layouts/FindUs/service.aspx?svcloc=Lake%20Country%20Lodge http://www.balticproperties.ca/index.php?option=com_content&view=article&id=32&Itemid=26



See the residential care survey results for this facility – https://surveybcseniors.org/carehomeresults/lake-view-care-centre-vcha/

| Facility | Lake View Care Centre | | | | | | |
|----------------------------------|---|--|---|--|--|--|--|
| Health authority | Vancouver Coastal | Regulation/ Legislation | Hospital Act | | | | |
| Street address | 3490 Porter Street/ 3499 Porter Street | Accredited (Expiry date) | Yes (Sep 2017) | | | | |
| City/postal code | Vancouver, BC V5N 5W4 | Accreditation | Commendation | | | | |
| Phone number | (604) 874-2803 | status | | | | | |
| Operator (name) | Revera Long Term Care Inc | Contact for complaints | Executive Director / Director of Care | | | | |
| Opened | 1993 | Phone number of complaint contact | (604) 874-2803 ext 2228 / (604) 874-2803 ext 2321 | | | | |
| Councils | Separate Resident & Family | C | English, Cantonese, Mandarin, Korean, Tagalog, Hindi, Spanish, Vietnamese | | | | |
| Meetings held | Regular Schedule | Current language(s) spoken by staff | | | | | |
| Food services provided by: | Operator | Visitor parking (cost) | No | | | | |
| Food prepared and cooked on site | Yes | Personal spending account (comfort fund) | Yes | | | | |

| Funding | |
|--|------|
| Funded nursing care hours per resident per day | 2.53 |
| Funded Allied Health hours per resident per day | 0.19 |
| Total 2015/16 funded direct care hours per resident per day | 2.72 |

Source: Health Authority

| Beds & Rooms | | | | | | |
|---|----------|----------------------|----------|--|--|--|
| Beds* | Quantity | Room Configuration** | Quantity | | | |
| Private beds (not publicly funded) | 0 | Private rooms | 101 | | | |
| Publicly funded beds (short- and long-term) | 165 | Semi-private rooms | 32 | | | |
| Total beds | 165 | Multi-person rooms | 0 | | | |

Lake View Care Centre QUICK FACTS continued

| Licensing (as of Dec 7, 2016) | | | | | | | | |
|-----------------------------------|-----------------|-----------------|----------------------|---|-----------------|-----------------|----------------------|--|
| Date of last licensing inspection | | | t 2016 | Reason for licensing inspection | | Follow-up | | |
| Complaints 2015-16 | | Quantity | | Complaints 2015-16 | | Quantity | | |
| Number of licensing complaints | | 1 | | Number substantiated licensing complaints | | 1 | | |
| Incidents 2015-16 | Total Number | Per 100 beds | BC Avg / 100 beds | | Total Number | Per 100 beds | BC Avg / 100 beds | |
| Disease outbreak or occurrence | 1 | 0.6 | 0.7 | Medication error with adverse event | 0 | 0.0 | 0.2 | |
| Abuse/neglect | 0 | 0.0 | 1.0 | Missing or wandering person | 0 | 0.0 | 1.6 | |
| Fall with injury/Adverse event | 18 | 10.9 | 11.9 | Other injury | 2 | 1.2 | 1.6 | |
| Food or other poisoning | 0 | 0.0 | 0.1 | Aggression between persons in care | 0 | 0.0 | 1.5 | |

Source: Health Authority

| Care Services & Quality (Oct 1, 2015-Sept 30, 2016) | Facility | BC Avg |
|---|----------|--------|
| % of residents receiving physical therapy | 0.6% | 13.2% |
| % of residents receiving recreation therapy | 0.8% | 27.9% |
| % of residents receiving occupational therapy | 0.0%* | 7.6% |
| % of residents diagnosed with depression | 22.4% | 23.9% |
| % of residents receiving depression medication | 30.0% | 47.8% |
| Taken antipsychotics without a diagnosis of psychosis | 16.0% | 26.9% |
| Daily physical restraints | 2.3% | 9.1% |

Source: Canadian Institute for Health Information; * Zero indicates service is either not provided, or facility is not reporting data.

| Facility Fees for Extra Services | | | | | | | |
|------------------------------------|----------|-----------------------------------|----------|--|--|--|--|
| Service | Included | Service | Included | | | | |
| Personal cable monthly service | No | Personal internet monthly service | Yes | | | | |
| Personal telephone monthly service | No | Other fees | | | | | |

Source: Facility

Link to web page

http://www.vch.ca/locations-and-services/find-health-services/residential-care/vancouver-residential-care/lakeview-care-centre/

http://www.reveraliving.com/long-term-care/locations/lakeview



See the residential care survey results for this facility – https://surveybcseniors.org/carehomeresults/lakeshore-care-centre-fha/

| Facility | Lakeshore Care Centre | | | | | | | |
|----------------------------------|----------------------------------|--|-----------------------------------|--|--|--|--|--|
| Health authority | Fraser Health | Regulation/ Legislation | Hospital Act | | | | | |
| Street address | 657 Gatenbury Street | Accredited | | | | | | |
| City/postal code | Coquitlam, BC V3J 5G9 | (Expiry date) | No | | | | | |
| Phone number | (604) 939-9277 | Accreditation status | N/A | | | | | |
| Operator (name) | Dunblane Estates Partnership Ltd | Contact for | Resident Care Coordinator / | | | | | |
| Opened | Info not available | complaints | Director of Care | | | | | |
| Councils | Separate & Combined Resident | Phone number of complaint contact | (604) 939-9277 ext 103 | | | | | |
| | & Family Councils | Current language(s) | Filipino, English, Korean, Greek, | | | | | |
| Meetings held | Regular Schedule | spoken by staff | Punjabi, Persian | | | | | |
| Food services provided by: | Operator | Visitor parking (cost) | Yes (no fee) | | | | | |
| Food prepared and cooked on site | No | Personal spending account (comfort fund) | Yes | | | | | |

| Funding | | | | | |
|--|------|--|--|--|--|
| Funded nursing care hours per resident per day | 2.61 | | | | |
| Funded Allied Health hours per resident per day | 0.32 | | | | |
| Total 2015/16 funded direct care hours per resident per day | 2.94 | | | | |

Source: Health Authority

| Beds & Rooms | | | | | | |
|---|----------|----------------------|----------|--|--|--|
| Beds* | Quantity | Room Configuration** | Quantity | | | |
| Private beds (not publicly funded) | 3 | Private rooms | 42 | | | |
| Publicly funded beds (short- and long-term) | 53 | Semi-private rooms | 7 | | | |
| Total beds | 56 | Multi-person rooms | 0 | | | |

Lakeshore Care Centre QUICK FACTS continued

| Licensing (as of Dec 7, 2016) | | | | | | | | |
|-----------------------------------|-----------------|-----------------|----------------------|---|-----------------|-----------------|----------------------|--|
| Date of last licensing inspection | | 02 May 2016 | | Reason for licensing inspection | | Routine | | |
| Complaints 2015-16 | | Quantity | | Complaints 2015-16 | | Quantity | | |
| Number of licensing complaints | | 0 | | Number substantiated licensing complaints | | 0 | | |
| Incidents 2015-16 | Total Number | Per 100 beds | BC Avg / 100 beds | | Total Number | Per 100 beds | BC Avg / 100 beds | |
| Disease outbreak or occurrence | 0 | 0.0 | 0.7 | Medication error with adverse event | 0 | 0.0 | 0.2 | |
| Abuse/neglect | 0 | 0.0 | 1.0 | Missing or wandering person | 0 | 0.0 | 1.6 | |
| Fall with injury/Adverse event | 1 | 1.8 | 11.9 | Other injury | 0 | 0.0 | 1.6 | |
| Food or other poisoning | 0 | 0.0 | 0.1 | Aggression between persons in care | 0 | 0.0 | 1.5 | |

Source: Health Authority

| Care Services & Quality (Oct 1, 2015-Sept 30, 2016) | Facility | BC Avg |
|---|----------|--------|
| % of residents receiving physical therapy | 1.0% | 13.2% |
| % of residents receiving recreation therapy | 33.4% | 27.9% |
| % of residents receiving occupational therapy | 0.0%* | 7.6% |
| % of residents diagnosed with depression | 13.6% | 23.9% |
| % of residents receiving depression medication | 24.1% | 47.8% |
| Taken antipsychotics without a diagnosis of psychosis | 16.9% | 26.9% |
| Daily physical restraints | 6.6% | 9.1% |

Source: Canadian Institute for Health Information; * Zero indicates service is either not provided, or facility is not reporting data.

| Facility Fees for Extra Services | | | | | | | |
|------------------------------------|----------|-----------------------------------|----------|--|--|--|--|
| Service | Included | Service | Included | | | | |
| Personal cable monthly service | No | Personal internet monthly service | No | | | | |
| Personal telephone monthly service | No | Other fees | | | | | |

Source: Facility

Link to web page

http://www.fraserhealth.ca/find-us/residential-care-facilities/residential-care---tri-cities/lakeshore-care-centre

http://tcgcare.com/lakeshore-care-centre-2/



See the residential care survey results for this facility – https://surveybcseniors.org/carehomeresults/lakeview-lodge-iha/



| Funding | |
|--|------|
| Funded nursing care hours per resident per day | 2.80 |
| Funded Allied Health hours per resident per day | 0.35 |
| Total 2015/16 funded direct care hours per resident per day | 3.15 |

Source: Health Authority

| Beds & Rooms | | | | | |
|---|----------|----------------------|----------|--|--|
| Beds* | Quantity | Room Configuration** | Quantity | | |
| Private beds (not publicly funded) | 14 | Private rooms | 114 | | |
| Publicly funded beds (short- and long-term) | 100 | Semi-private rooms | 0 | | |
| Total beds | 114 | Multi-person rooms | 0 | | |

Lakeview Lodge QUICK FACTS continued

| Licensing (as of Dec 7, 2016) | | | | | | | |
|-----------------------------------|-----------------|-----------------|----------------------|---|-----------------|-----------------|----------------------|
| Date of last licensing inspection | | 26 Sep 2016 | | Reason for licensing inspection | | Monitoring | |
| Complaints 2015-16 | | Qua | ntity | Complaints 2015-16 | | Qua | ntity |
| Number of licensing complaints | | 2 | | Number substantiated licensing complaints | | (| 0 |
| Incidents 2015-16 | Total Number | Per 100 beds | BC Avg / 100 beds | | Total Number | Per 100 beds | BC Avg / 100 beds |
| Disease outbreak or occurrence | 1 | 0.9 | 0.7 | Medication error with adverse event | 0 | 0.0 | 0.2 |
| Abuse/neglect | 0 | 0.0 | 1.0 | Missing or wandering person | 0 | 0.0 | 1.6 |
| Fall with injury/Adverse event | 25 | 21.9 | 11.9 | Other injury | 14 | 12.3 | 1.6 |
| Food or other poisoning | 0 | 0.0 | 0.1 | Aggression between persons in care | 3 | 2.6 | 1.5 |

Source: Health Authority

| Care Services & Quality (Oct 1, 2015-Sept 30, 2016) | Facility | BC Avg |
|---|----------|--------|
| % of residents receiving physical therapy | 21.8% | 13.2% |
| % of residents receiving recreation therapy | 49.4% | 27.9% |
| % of residents receiving occupational therapy | 0.2% | 7.6% |
| % of residents diagnosed with depression | 16.7% | 23.9% |
| % of residents receiving depression medication | 39.4% | 47.8% |
| Taken antipsychotics without a diagnosis of psychosis | 23.2% | 26.9% |
| Daily physical restraints | 12.1% | 9.1% |

Source: Canadian Institute for Health Information

| Facility Fees for Extra Services | | | | | |
|------------------------------------|----------|-----------------------------------|----------|--|--|
| Service | Included | Service | Included | | |
| Personal cable monthly service | No | Personal internet monthly service | No | | |
| Personal telephone monthly service | No | Other fees | | | |

Source: Facility

Link to web page

http://www.balticproperties.ca/index.php?option=com_content&view=article&id=39&Itemid=65



See the residential care survey results for this facility – https://surveybcseniors.org/carehomeresults/langley-gardens-fha/



| Facility | Langley Gardens | | |
|----------------------------------|----------------------------|--|---|
| Health authority | Fraser Health | Regulation/ Legislation | Community Care & Assisted Living Act |
| Street address | 8888 202nd Street | Accredited | Vos (Nov. 2019) |
| City/postal code | Langley, BC V1M 4A7 | (Expiry date) | Yes (Nov 2018) |
| Phone number | (604) 888-0228 | Accreditation status | Accredited |
| Operator (name) | Chartwell Retirement Homes | Contact for complaints | Director of Care |
| Opened | 2008 | Phone number of | (604) 881-8107 |
| Councils | Separate Resident & Family | complaint contact | (004) 661-6107 |
| Meetings held | Regular Schedule | Current language(s) spoken by staff | English, Tagalog, Croatian, Ukrainian, Spanish, Punjabi, Hindi |
| Food services provided by: | Operator | Visitor parking (cost) | Yes (no fee) |
| Food prepared and cooked on site | Yes | Personal spending account (comfort fund) | Yes |

| Funding | |
|--|------|
| Funded nursing care hours per resident per day | 2.43 |
| Funded Allied Health hours per resident per day | 0.31 |
| Total 2015/16 funded direct care hours per resident per day | 2.74 |

Source: Health Authority

| Beds & Rooms | | | |
|---|----------|----------------------|----------|
| Beds* | Quantity | Room Configuration** | Quantity |
| Private beds (not publicly funded) | 19 | Private rooms | 86 |
| Publicly funded beds (short- and long-term) | 73 | Semi-private rooms | 6 |
| Total beds | 92 | Multi-person rooms | 0 |

Langley Gardens QUICK FACTS continued

| Licensing (as of Dec 7, 2016) | | | | | | | |
|-----------------------------------|-----------------|-----------------|----------------------|---|-----------------|-----------------|----------------------|
| Date of last licensing inspection | | 26 Sep 2016 | | Reason for licensing inspection | | Routine | |
| Complaints 2 | 2015-16 | | ntity | Complaints 2015-1 | | Qua | ntity |
| Number of licensing complaints | ts | | 5 | Number substantiated licensing complaints | | 2 | 4 |
| Incidents 2015-16 | Total Number | Per 100 beds | BC Avg / 100 beds | | Total Number | Per 100 beds | BC Avg / 100 beds |
| Disease outbreak or occurrence | 0 | 0.0 | 0.7 | Medication error with adverse event | 0 | 0.0 | 0.2 |
| Abuse/neglect | 1 | 1.1 | 1.0 | Missing or wandering person | 1 | 1.1 | 1.6 |
| Fall with injury/Adverse event | 10 | 10.9 | 11.9 | Other injury | 2 | 2.2 | 1.6 |
| Food or other poisoning | 1 | 1.1 | 0.1 | Aggression between persons in care | 0 | 0.0 | 1.5 |

Source: Health Authority

| Care Services & Quality (Oct 1, 2015-Sept 30, 2016) | Facility | BC Avg |
|---|----------|--------|
| % of residents receiving physical therapy | 37.7% | 13.2% |
| % of residents receiving recreation therapy | 70.4% | 27.9% |
| % of residents receiving occupational therapy | 0.3% | 7.6% |
| % of residents diagnosed with depression | 12.4% | 23.9% |
| % of residents receiving depression medication | 33.0% | 47.8% |
| Taken antipsychotics without a diagnosis of psychosis | 18.2% | 26.9% |
| Daily physical restraints | 1.7% | 9.1% |

Source: Canadian Institute for Health Information

| Facility Fees for Extra Services | | | | | |
|------------------------------------|----------|-----------------------------------|----------|--|--|
| Service | Included | Service | Included | | |
| Personal cable monthly service | No | Personal internet monthly service | No | | |
| Personal telephone monthly service | No | Other fees | | | |

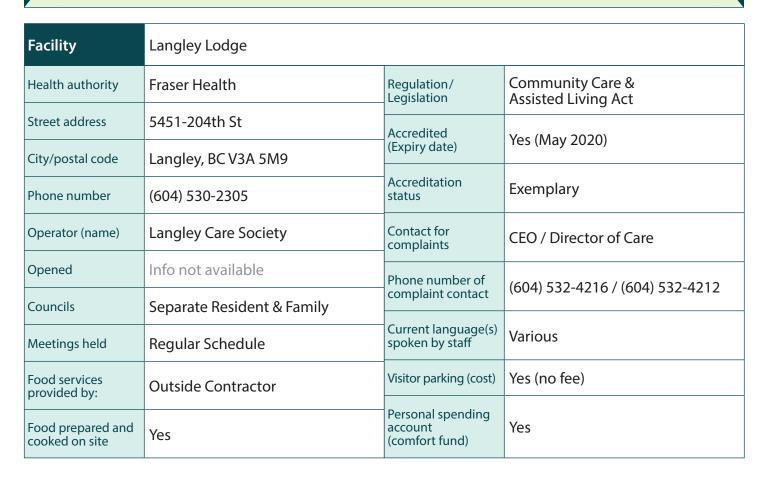
Source: Facility

Link to web page

http://www.fraserhealth.ca/find-us/residential-care-facilities/residential-care---langley/langley-gardens http://chartwell.com/index



See the residential care survey results for this facility – https://surveybcseniors.org/carehomeresults/langley-lodge-fha/



| Funding | |
|--|------|
| Funded nursing care hours per resident per day | 2.51 |
| Funded Allied Health hours per resident per day | 0.29 |
| Total 2015/16 funded direct care hours per resident per day | 2.80 |

Source: Health Authority

| Beds & Rooms | | | | | | |
|---|----------|----------------------|----------|--|--|--|
| Beds* | Quantity | Room Configuration** | Quantity | | | |
| Private beds (not publicly funded) | 27 | Private rooms | 127 | | | |
| Publicly funded beds (short- and long-term) | 112 | Semi-private rooms | 6 | | | |
| Total beds | 139 | Multi-person rooms | 0 | | | |

Langley Lodge QUICK FACTS continued

| Licensing (as of Dec 7, 2016) | | | | | | | |
|-----------------------------------|-----------------|-----------------|----------------------|-------------------------------------|-----------------|-----------------|----------------------|
| Date of last licensing inspection | | 25 Ap | r 2016 | Reason for licensing inspection | | Rou | tine |
| Complaints 2 | 015-16 | 16 Quantity | | Complaints 2 | 015-16 | Quantity | |
| Number of licensing complaints | | (|) | Number substantiated licensing com | plaints | (|) |
| Incidents 2015-16 | Total Number | Per 100 beds | BC Avg / 100 beds | | Total Number | Per 100 beds | BC Avg / 100 beds |
| Disease outbreak or occurrence | 0 | 0.0 | 0.7 | Medication error with adverse event | 0 | 0.0 | 0.2 |
| Abuse/neglect | 1 | 0.7 | 1.0 | Missing or wandering person | 0 | 0.0 | 1.6 |
| Fall with injury/Adverse event | 11 | 7.9 | 11.9 | Other injury | 0 | 0.0 | 1.6 |
| Food or other poisoning | 0 | 0.0 | 0.1 | Aggression between persons in care | 2 | 1.4 | 1.5 |

Source: Health Authority

| Care Services & Quality (Oct 1, 2015-Sept 30, 2016) | Facility | BC Avg |
|---|----------|--------|
| % of residents receiving physical therapy | 21.9% | 13.2% |
| % of residents receiving recreation therapy | 20.6% | 27.9% |
| % of residents receiving occupational therapy | 0.2% | 7.6% |
| % of residents diagnosed with depression | 24.0% | 23.9% |
| % of residents receiving depression medication | 51.4% | 47.8% |
| Taken antipsychotics without a diagnosis of psychosis | 18.5% | 26.9% |
| Daily physical restraints | 3.7% | 9.1% |

Source: Canadian Institute for Health Information

| Facility Fees for Extra Services | | | | | | |
|---------------------------------------|----------|-----------------------------------|----------|--|--|--|
| Service | Included | Service | Included | | | |
| Personal cable monthly service | No | Personal internet monthly service | No | | | |
| Personal telephone monthly service | No | Other fees | | | | |

Source: Facility

Link to web page

http://www.fraserhealth.ca/find-us/residential-care-facilities/residential-care---langley/langley-lodge http://langleylodge.org/



Langley Memorial Hospital ECU QUICK FACTS as of January 2017

See the residential care survey results for this facility – https://surveybcseniors.org/carehomeresults/langley-memorial-hospital-ecu-fha/



| Funding | |
|--|------|
| Funded nursing care hours per resident per day | 3.06 |
| Funded Allied Health hours per resident per day | 0.31 |
| Total 2015/16 funded direct care hours per resident per day | 3.37 |

Visitor parking (cost)

Personal spending

(comfort fund)

account

Yes (no fee)

Yes

Source: Health Authority

Food services

provided by:

cooked on site

Food prepared and

Operator

No

| Beds & Rooms | | | | | | |
|---|----------|----------------------|----------|--|--|--|
| Beds* | Quantity | Room Configuration** | Quantity | | | |
| Private beds (not publicly funded) | 0 | Private rooms | 8 | | | |
| Publicly funded beds (short- and long-term) | 220 | Semi-private rooms | 4 | | | |
| Total beds | 220 | Multi-person rooms | 44 | | | |

Langley Memorial Hospital ECU QUICK FACTS continued

| Licensing (as of Dec 7, 2016) | | | | | | | |
|-----------------------------------|-----------------|-----------------|----------------------|-------------------------------------|-----------------|-----------------|----------------------|
| Date of last licensing inspection | | 11 Ju | l 2016 | Reason for licensing inspection | | Follo | w-up |
| Complaints 2 | 015-16 | 16 Quantity | | Complaints 2 | 2015-16 | | ntity |
| Number of licensing complaints | | | 1 | Number substantiated licensing com | plaints | (|) |
| Incidents 2015-16 | Total Number | Per 100 beds | BC Avg / 100 beds | | Total Number | Per 100 beds | BC Avg / 100 beds |
| Disease outbreak or occurrence | 0 | 0.0 | 0.7 | Medication error with adverse event | 0 | 0.0 | 0.2 |
| Abuse/neglect | 2 | 0.9 | 1.0 | Missing or wandering person | 1 | 0.5 | 1.6 |
| Fall with injury/Adverse event | 3 | 1.4 | 11.9 | Other injury | 0 | 0.0 | 1.6 |
| Food or other poisoning | 0 | 0.0 | 0.1 | Aggression between persons in care | 3 | 1.4 | 1.5 |

Source: Health Authority

| Care Services & Quality (Oct 1, 2015-Sept 30, 2016) | Facility | BC Avg |
|---|----------|--------|
| % of residents receiving physical therapy | 7.8% | 13.2% |
| % of residents receiving recreation therapy | 30.9% | 27.9% |
| % of residents receiving occupational therapy | 3.2% | 7.6% |
| % of residents diagnosed with depression | 9.5% | 23.9% |
| % of residents receiving depression medication | 41.0% | 47.8% |
| Taken antipsychotics without a diagnosis of psychosis | 15.9% | 26.9% |
| Daily physical restraints | 2.2% | 9.1% |

Source: Canadian Institute for Health Information

| Facility Fees for Extra Services | | | | | | |
|------------------------------------|----------|-----------------------------------|----------|--|--|--|
| Service | Included | Service | Included | | | |
| Personal cable monthly service | No | Personal internet monthly service | No | | | |
| Personal telephone monthly service | No | Other fees | | | | |

Source: Facility

Link to web page

http://www.fraserhealth.ca/find-us/residential-care-facilities/residential-care---langley/langley-memorial-hospital



See the residential care survey results for this facility – https://surveybcseniors.org/carehomeresults/laurel-place-fha/

| Facility | Laurel Place | | | | | |
|----------------------------------|----------------------------|--|---|--|--|--|
| Health authority | Fraser Health | Regulation/ Legislation | Community Care & Assisted Living Act | | | |
| Street address | 9688 137A St | Accredited | No | | | |
| City/postal code | Surrey, BC V3T 4H9 | (Expiry date) | INO | | | |
| Phone number | (604) 582-6336 | Accreditation status | N/A | | | |
| Operator (name) | Ahmon Group | Contact for complaints | Director of Care | | | |
| Opened | 2008 | Phone number of | (604) 582-6336 ext 1116 | | | |
| Councils | Separate Resident & Family | complaint contact | (004) 302-0330 EXC1110 | | | |
| Meetings held | Regular Schedule | Current language(s) spoken by staff | English | | | |
| Food services provided by: | Outside Contractor | Visitor parking (cost) | Yes (fee charged) | | | |
| Food prepared and cooked on site | Yes | Personal spending account (comfort fund) | Yes | | | |

| Funding | |
|--|------|
| Funded nursing care hours per resident per day | 2.63 |
| Funded Allied Health hours per resident per day | 0.22 |
| Total 2015/16 funded direct care hours per resident per day | 2.85 |

Source: Health Authority

| Beds & Rooms | | | | | | |
|---|----------|----------------------|----------|--|--|--|
| Beds* | Quantity | Room Configuration** | Quantity | | | |
| Private beds (not publicly funded) | 33 | Private rooms | 171 | | | |
| Publicly funded beds (short- and long-term) | 190 | Semi-private rooms | 6 | | | |
| Total beds | 223 | Multi-person rooms | 0 | | | |

Laurel Place QUICK FACTS continued

| Licensing (as of Dec 7, 2016) | | | | | | | | |
|-----------------------------------|-----------------|-----------------|----------------------|---|-----------------|-----------------|----------------------|--|
| Date of last licensing inspection | | | v 2016 | Reason for licensing inspection | | Routine | | |
| Complaints 2 | 015-16 | Qua | ntity | Complaints 2 | 015-16 | Qua | ntity | |
| Number of licensing complaints | | 4 | | Number substantiated licensing complaints | | 0 | | |
| Incidents 2015-16 | Total Number | Per 100 beds | BC Avg / 100 beds | | Total Number | Per 100 beds | BC Avg / 100 beds | |
| Disease outbreak or occurrence | 0 | 0.0 | 0.7 | Medication error with adverse event | 0 | 0.0 | 0.2 | |
| Abuse/neglect | 1 | 0.4 | 1.0 | Missing or wandering person | 2 | 0.9 | 1.6 | |
| Fall with injury/Adverse event | 5 | 2.2 | 11.9 | Other injury | 2 | 0.9 | 1.6 | |
| Food or other poisoning | 0 | 0.0 | 0.1 | Aggression between persons in care | 0 | 0.0 | 1.5 | |

Source: Health Authority

| Care Services & Quality (Oct 1, 2015-Sept 30, 2016) | Facility | BC Avg |
|---|----------|--------|
| % of residents receiving physical therapy | 28.0% | 13.2% |
| % of residents receiving recreation therapy | 21.5% | 27.9% |
| % of residents receiving occupational therapy | 0.4% | 7.6% |
| % of residents diagnosed with depression | 23.0% | 23.9% |
| % of residents receiving depression medication | 48.8% | 47.8% |
| Taken antipsychotics without a diagnosis of psychosis | 28.7% | 26.9% |
| Daily physical restraints | 29.9% | 9.1% |

Source: Canadian Institute for Health Information

| Facility Fees for Extra Services | | | | | | | |
|------------------------------------|----------|-----------------------------------|----------|--|--|--|--|
| Service | Included | Service | Included | | | | |
| Personal cable monthly service | No | Personal internet monthly service | No | | | | |
| Personal telephone monthly service | No | Other fees | | | | | |

Source: Facility

Link to web page

http://www.fraserhealth.ca/find-us/residential-care-facilities/residential-care---surrey,-white-rock/laurel-place

http://laurelplace.ca/



See the residential care survey results for this facility – https://surveybcseniors.org/carehomeresults/little-mountain-place-vcha/

| Facility | Little Mountain Place | | | | | |
|----------------------------------|--|--|---|--|--|--|
| Health authority | Vancouver Coastal | Regulation/ Legislation | Community Care & Assisted Living Act | | | |
| Street address | 330 East 36th Avenue | Accredited | 5 | | | |
| City/postal code | Vancouver, BC V5W 3Z4 | (Expiry date) | No | | | |
| Phone number | (604) 325-2298 | Accreditation status | N/A | | | |
| Operator (name) | Little Mountain Residential Care and Housing Society | Contact for complaints | Senior Operations Leader / Director of Care | | | |
| Opened | 1987 | Phone number of complaint contact | (604) 325-2298 | | | |
| Councils | Combined Resident & Family | - Current language(s) | Tagalog, English, French, Cantonese, Mandarin, Italian, Punjabi, Japanese, Korean | | | |
| Meetings held | Regular Schedule | spoken by staff | | | | |
| Food services provided by: | Operator | Visitor parking (cost) | Yes (no fee) Yes | | | |
| Food prepared and cooked on site | Yes | Personal spending account (comfort fund) | | | | |

| Funding | |
|--|------|
| Funded nursing care hours per resident per day | 2.47 |
| Funded Allied Health hours per resident per day | 0.21 |
| Total 2015/16 funded direct care hours per resident per day | 2.68 |

Source: Health Authority

| Beds & Rooms | | | | | | | |
|---|----------|----------------------|----------|--|--|--|--|
| Beds* | Quantity | Room Configuration** | Quantity | | | | |
| Private beds (not publicly funded) | 0 | Private rooms | 117 | | | | |
| Publicly funded beds (short- and long-term) | 117 | Semi-private rooms | 0 | | | | |
| Total beds | 117 | Multi-person rooms | 0 | | | | |

Little Mountain Place QUICK FACTS continued

| Licensing (as of Dec 7, 2016) | | | | | | | | |
|-----------------------------------|-----------------|-----------------|-------------------------|-------------------------------------|-----------------|-----------------|----------------------|--|
| Date of last licensing inspection | | | y 2016 | Reason for licensing inspection | | Rou | tine | |
| Complaints 2015-16 | | Qua | Quantity Complaints 201 | | 015-16 | Quantity | | |
| Number of licensing complaints | | | 1 | Number substantiated licensing com | plaints | , | 1 | |
| Incidents 2015-16 | Total Number | Per 100 beds | BC Avg / 100 beds | | Total Number | Per 100 beds | BC Avg / 100 beds | |
| Disease outbreak or occurrence | 0 | 0.0 | 0.7 | Medication error with adverse event | 0 | 0.0 | 0.2 | |
| Abuse/neglect | 0 | 0.0 | 1.0 | Missing or wandering person | 1 | 0.9 | 1.6 | |
| Fall with injury/Adverse event | 22 | 18.8 | 11.9 | Other injury | 4 | 3.4 | 1.6 | |
| Food or other poisoning | 0 | 0.0 | 0.1 | Aggression between persons in care | 2 | 1.7 | 1.5 | |

Source: Health Authority

| Care Services & Quality 2015-16 | Facility | ВС |
|---|----------|-------|
| % of residents receiving physical therapy | 0.2% | 13.2% |
| % of residents receiving recreation therapy | 0.0%* | 27.9% |
| % of residents receiving occupational therapy | 0.0%* | 7.6% |
| % of residents diagnosed with depression | 18.6% | 23.9% |
| % of residents receiving depression medication | 32.6% | 47.8% |
| Taken antipsychotics without a diagnosis of psychosis | 23.0% | 26.9% |
| Daily physical restraints | 6.0% | 9.1% |

Source: Canadian Institute for Health Information; * Zero indicates service is either not provided, or facility is not reporting data.

| Facility Fees for Extra Services | | | | | | |
|------------------------------------|----------|-----------------------------------|------------------------|--|--|--|
| Service | Included | Service | Included | | | |
| Personal cable monthly service | No | Personal internet monthly service | Yes | | | |
| Personal telephone monthly service | No | Other fees | Clothing labelling fee | | | |

Source: Facility

Link to web page

http://www.vch.ca/locations-and-services/find-health-services/residential-care/vancouver-residential-care/little-mountain-place/

Louis Brier Home and Hospital QUICK FACTS as of January 2017

See the residential care survey results for this facility – https://surveybcseniors.org/carehomeresults/louis-brier-home-and-hospital-vcha/



| Funding | |
|--|------|
| Funded nursing care hours per resident per day | 2.38 |
| Funded Allied Health hours per resident per day | 0.37 |
| Total 2015/16 funded direct care hours per resident per day | 2.75 |

Source: Health Authority

| Beds & Rooms | | | | | | |
|---|----------|----------------------|----------|--|--|--|
| Beds* | Quantity | Room Configuration** | Quantity | | | |
| Private beds (not publicly funded) | 0 | Private rooms | 149 | | | |
| Publicly funded beds (short- and long-term) | 215 | Semi-private rooms | 33 | | | |
| Total beds | 215 | Multi-person rooms | 0 | | | |

Louis Brier Home and Hospital QUICK FACTS continued

| Licensing (as of Dec 7, 2016) | | | | | | | | |
|-----------------------------------|-----------------|-----------------|---------------------------|-------------------------------------|-----------------|-----------------|----------------------|--|
| Date of last licensing inspection | | | t 2016 | Reason for licensing inspection | | Rou | tine | |
| Complaints 2015-16 | | Qua | Quantity Complaints 2015- | | 015-16 | Quantity | | |
| Number of licensing complaints | | 4 | 4 | Number substantiated licensing com | plaints | (| 0 | |
| Incidents 2015-16 | Total Number | Per 100 beds | BC Avg / 100 beds | | Total Number | Per 100 beds | BC Avg / 100 beds | |
| Disease outbreak or occurrence | 0 | 0.0 | 0.7 | Medication error with adverse event | 0 | 0.0 | 0.2 | |
| Abuse/neglect | 0 | 0.0 | 1.0 | Missing or wandering person | 0 | 0.0 | 1.6 | |
| Fall with injury/Adverse event | 11 | 5.1 | 11.9 | Other injury | 3 | 1.4 | 1.6 | |
| Food or other poisoning | 0 | 0.0 | 0.1 | Aggression between persons in care | 9 | 4.2 | 1.5 | |

Source: Health Authority

| Care Services & Quality (Oct 1, 2015-Sept 30, 2016) | Facility | BC Avg |
|---|----------|--------|
| % of residents receiving physical therapy | 34.3% | 13.2% |
| % of residents receiving recreation therapy | 1.1% | 27.9% |
| % of residents receiving occupational therapy | 10.3% | 7.6% |
| % of residents diagnosed with depression | 16.2% | 23.9% |
| % of residents receiving depression medication | 48.1% | 47.8% |
| Taken antipsychotics without a diagnosis of psychosis | 40.8% | 26.9% |
| Daily physical restraints | 3.7% | 9.1% |

Source: Canadian Institute for Health Information

| Facility Fees for Extra Services | | | | | | |
|------------------------------------|----------|-----------------------------------|----------|--|--|--|
| Service | Included | Service | Included | | | |
| Personal cable monthly service | No | Personal internet monthly service | Yes | | | |
| Personal telephone monthly service | No | Other fees | | | | |

Source: Facility

Link to web page

http://www.vch.ca/locations-and-services/find-health-services/residential-care/vancouver-residential-care/the-louis-brier-home-and-hospital/

http://louisbrier.com/



See the residential care survey results for this facility – https://surveybcseniors.org/carehomeresults/luther-court-island/



| Funding | |
|--|-----------------------|
| Funded nursing care hours per resident per day | Info not available |
| Funded Allied Health hours per resident per day | Info not available |
| Total 2015/16 funded direct care hours per resident per day | 3.12 |

Source: Health Authority

| Beds & Rooms | | | | | | |
|---|----------|----------------------|----------|--|--|--|
| Beds* | Quantity | Room Configuration** | Quantity | | | |
| Private beds (not publicly funded) | 0 | Private rooms | 60 | | | |
| Publicly funded beds (short- and long-term) | 60 | Semi-private rooms | 0 | | | |
| Total beds | 60 | Multi-person rooms | 0 | | | |

Luther Court QUICK FACTS continued

| Licensing (as of Dec 7, 2016) | | | | | | | |
|-----------------------------------|----------------------------|-----------------|----------------------|-------------------------------------|-----------------|-----------------|----------------------|
| Date of last licensing inspection | | 11 Aug 2015 | | Reason for licensing inspection | | Routine | |
| Complaints 2 | omplaints 2015-16 Quantity | | Complaints 2015-16 | | Quantity | | |
| Number of licensing complaints | | (| 5 | Number substantiated licensing com | plaints | (|) |
| Incidents 2015-16 | Total Number | Per 100 beds | BC Avg / 100 beds | | Total Number | Per 100 beds | BC Avg / 100 beds |
| Disease outbreak or occurrence | 0 | 0.0 | 0.7 | Medication error with adverse event | 0 | 0.0 | 0.2 |
| Abuse/neglect | 0 | 0.0 | 1.0 | Missing or wandering person | 1 | 1.7 | 1.6 |
| Fall with injury/Adverse event | 9 | 15.0 | 11.9 | Other injury | 0 | 0.0 | 1.6 |
| Food or other poisoning | 0 | 0.0 | 0.1 | Aggression between persons in care | 9 | 15.0 | 1.5 |

Source: Health Authority

| Care Services & Quality (Oct 1, 2015-Sept 30, 2016) | Facility | BC Avg |
|---|----------|--------|
| % of residents receiving physical therapy | 3.7% | 13.2% |
| % of residents receiving recreation therapy | 0.0%* | 27.9% |
| % of residents receiving occupational therapy | 0.4% | 7.6% |
| % of residents diagnosed with depression | 29.0% | 23.9% |
| % of residents receiving depression medication | 46.9% | 47.8% |
| Taken antipsychotics without a diagnosis of psychosis | 15.8% | 26.9% |
| Daily physical restraints | 0.0%* | 9.1% |

Source: Canadian Institute for Health Information; * Zero indicates service is either not provided, or facility is not reporting data.

| Facility Fees for Extra Services | | | | | |
|---------------------------------------|----------|-----------------------------------|---|--|--|
| Service | Included | Service | Included | | |
| Personal cable monthly service | No | Personal internet monthly service | No | | |
| Personal telephone monthly service | No | Other fees | Oral health, foot care wheelchair & walker cleaning | | |

Source: Facility

Link to web page

http://www.viha.ca/hcc/assisted/locations/luther_court.htm

http://www.luthercourt.org/index.php?option=com_content&task=view&id=50&Itemid=87



See the residential care survey results for this facility – https://surveybcseniors.org/carehomeresults/lynn-valley-care-centre-vcha/

| Facility | Lynn Valley Care Centre | | | | | | |
|----------------------------------|--|--|--|--|--|--|--|
| Health authority | Vancouver Coastal | Regulation/ Legislation | Hospital Act & Community Care & Assisted Living Act | | | | |
| Street address | 1070 Lynn Valley Rd | Accredited | 3 | | | | |
| City/postal code | North Vancouver, BC V7J 1Z8 | (Expiry date) | Yes (Oct 2019) | | | | |
| Phone number | (604) 982-3710 | Accreditation status | Accredited | | | | |
| Operator (name) | North Shore Private Hospital (1985) Ltd | Contact for complaints | Director of Care / Assistant Director of Care | | | | |
| Opened | 1985 | Phone number of complaint contact | (604) 982-3700 / (604) 982-3712 | | | | |
| Councils | Separate Resident & Family | | English Franch Spanish Gorman | | | | |
| Meetings held | Regular Schedule | Current language(s) spoken by staff | English, French, Spanish, German, Polish, Farsi, Punjabi, Tagalog | | | | |
| Food services provided by: | Operator | Visitor parking (cost) | Yes (no fee) | | | | |
| Food prepared and cooked on site | Yes | Personal spending account (comfort fund) | Yes | | | | |

| Funding | |
|--|------|
| Funded nursing care hours per resident per day | 2.86 |
| Funded Allied Health hours per resident per day | 0.22 |
| Total 2015/16 funded direct care hours per resident per day | 3.08 |

Source: Health Authority

| Beds & Rooms | | | | | | |
|---|----------|----------------------|----------|--|--|--|
| Beds* | Quantity | Room Configuration** | Quantity | | | |
| Private beds (not publicly funded) | 65 | Private rooms | 178 | | | |
| Publicly funded beds (short- and long-term) | 139 | Semi-private rooms | 13 | | | |
| Total beds | 204 | Multi-person rooms | 0 | | | |

Lynn Valley Care Centre QUICK FACTS continued

| Licensing (as of Dec 7, 2016) | | | | | | | |
|--|-----------------|------------------------------------|----------------------|-------------------------------------|-----------------|-----------------|----------------------|
| Date of last licensing inspection | | 16 Fek | 2016 | Reason for licensing inspection | | Rou | tine |
| Complaints 2015-16 | | Quantity | | Complaints 2015-16 | | Quantity | |
| Number of licensing complaints 5 Number substantiated lice | | Number substantiated licensing com | plaints | 3 | 3 | | |
| Incidents 2015-16 | Total Number | Per 100 beds | BC Avg / 100 beds | | Total Number | Per 100 beds | BC Avg / 100 beds |
| Disease outbreak or occurrence | 0 | 0.0 | 0.7 | Medication error with adverse event | 0 | 0.0 | 0.2 |
| Abuse/neglect | 0 | 0.0 | 1.0 | Missing or wandering person | 0 | 0.0 | 1.6 |
| Fall with injury/Adverse event | 21 | 10.3 | 11.9 | Other injury | 1 | 0.5 | 1.6 |
| Food or other poisoning | 0 | 0.0 | 0.1 | Aggression between persons in care | 0 | 0.0 | 1.5 |

Source: Health Authority

| Care Services & Quality (Oct 1, 2015-Sept 30, 2016) | Facility | BC Avg |
|---|----------|--------|
| % of residents receiving physical therapy | 8.7% | 13.2% |
| % of residents receiving recreation therapy | 0.6% | 27.9% |
| % of residents receiving occupational therapy | 0.0%* | 7.6% |
| % of residents diagnosed with depression | 16.4% | 23.9% |
| % of residents receiving depression medication | 56.8% | 47.8% |
| Taken antipsychotics without a diagnosis of psychosis | 51.1% | 26.9% |
| Daily physical restraints | 16.6% | 9.1% |

Source: Canadian Institute for Health Information; * Zero indicates service is either not provided, or facility is not reporting data.

| Facility Fees for Extra Services | | | | | |
|------------------------------------|----------|-----------------------------------|----------|--|--|
| Service | Included | Service | Included | | |
| Personal cable monthly service | No | Personal internet monthly service | No | | |
| Personal telephone monthly service | No | Other fees | | | |

Source: Facility

Link to web page

http://www.vch.ca/locations-and-services/find-health-services/residential-care/north-and-west-vancouver-residential-care/lynn-valley-care-centre/



Resident survey feedback on this facility – (Facility-level results for facilities with fewer than 10 respondents are not accessible)

| Facility | Mackenzie & District Hospital and Health Centre | | | | | | |
|----------------------------------|---|--|------------------------------|--|--|--|--|
| Health authority | Northern Health | Regulation/ Legislation | Hospital Act | | | | |
| Street address | 45 Centennial Drive | Accredited | Vos (lun 2019) | | | | |
| City/postal code | Mackenzie, BC V0J 2C0 | (Expiry date) | Yes (Jun 2018) | | | | |
| Phone number | (250) 997-3263 | Accreditation status | Accredited | | | | |
| Operator (name) | Northern Health | Contact for complaints | Health Service Administrator | | | | |
| Opened | 2009 | Phone number of complaint contact | (250) 997-8500 English | | | | |
| Councils | No Councils | | | | | | |
| Meetings held | No Meetings | Current language(s) spoken by staff | | | | | |
| Food services provided by: | Operator | Visitor parking (cost) | Yes (no fee) | | | | |
| Food prepared and cooked on site | No | Personal spending account (comfort fund) | Yes | | | | |

| Funding | |
|--|-----------------------|
| Funded nursing care hours per resident per day | Info not available |
| Funded Allied Health hours per resident per day | Info not available |
| Total 2015/16 funded direct care hours per resident per day | Info not available |

Source: Health Authority

| Beds & Rooms | | | | | | | |
|---|----------|----------------------|----------|--|--|--|--|
| Beds* | Quantity | Room Configuration** | Quantity | | | | |
| Private beds (not publicly funded) | 0 | Private rooms | 4 | | | | |
| Publicly funded beds (short- and long-term) | 4 | Semi-private rooms | 0 | | | | |
| Total beds | 4 | Multi-person rooms | 0 | | | | |

Mackenzie & District Hospital and Health Centre QUICK FACTS continued

| Licensing (as of Dec 7, 2016) | | | | | | | | |
|-----------------------------------|-----------------|-----------------|----------------------|-------------------------------------|-----------------|-----------------|----------------------|--|
| Date of last licensing inspection | | 13 Apr 2012 | | Reason for licensing inspection | | Routine | | |
| Complaints 2 | 015-16 Quantity | | ntity | Complaints 2 | 015-16 | Qua | ntity | |
| Number of licensing complaints | | Suppressed | | Number substantiated licensing com | plaints | Suppi | ressed | |
| Incidents 2015-16 | Total Number | Per 100 beds | BC Avg / 100 beds | | Total Number | Per 100 beds | BC Avg / 100 beds | |
| Disease outbreak or occurrence | Suppressed | | 0.7 | Medication error with adverse event | Suppr | essed | 0.2 | |
| Abuse/neglect | Suppressed | | 1.0 | Missing or wandering person | Suppr | essed | 1.6 | |
| Fall with injury/Adverse event | Suppressed | | 11.9 | Other injury | Suppr | essed | 1.6 | |
| Food or other poisoning | Suppi | ressed | 0.1 | Aggression between persons in care | Suppr | essed | 1.5 | |

Source: Health Authority

| Care Services & Quality (Oct 1, 2015-Sept 30, 2016) | Facility | BC Avg |
|---|------------|--------|
| % of residents receiving physical therapy | Suppressed | 13.2% |
| % of residents receiving recreation therapy | Suppressed | 27.9% |
| % of residents receiving occupational therapy | Suppressed | 7.6% |
| % of residents diagnosed with depression | Suppressed | 23.9% |
| % of residents receiving depression medication | Suppressed | 47.8% |
| Taken antipsychotics without a diagnosis of psychosis | Suppressed | 26.9% |
| Daily physical restraints | Suppressed | 9.1% |

Source: Canadian Institute for Health Information

| Facility Fees for Extra Services | | | | | | | | |
|---------------------------------------|----------|-----------------------------------|----------|--|--|--|--|--|
| Service | Included | Service | Included | | | | | |
| Personal cable monthly service | Yes | Personal internet monthly service | No | | | | | |
| Personal telephone monthly service | No | Other fees | | | | | | |

Source: Facility

Link to web page

https://northernhealth.ca/YourHealth/HomeandCommunityCare/HomeandCommunityCareServices/ResidentialCare/ResidentialCareFacilities.aspx#12880436-mackenzie-mackenzie-and-district-hospital-and-health-centre



See the residential care survey results for this facility – https://surveybcseniors.org/carehomeresults/madison-care-centre-fha/



| Funding | |
|--|------|
| Funded nursing care hours per resident per day | 2.64 |
| Funded Allied Health hours per resident per day | 0.16 |
| Total 2015/16 funded direct care hours per resident per day | 2.80 |

account

(comfort fund)

Yes

Source: Health Authority

Food prepared and

cooked on site

Yes

| Beds & Rooms | | | | | | | |
|---|----------|----------------------|----------|--|--|--|--|
| Beds* | Quantity | Room Configuration** | Quantity | | | | |
| Private beds (not publicly funded) | 41 | Private rooms | 128 | | | | |
| Publicly funded beds (short- and long-term) | 96 | Semi-private rooms | 9 | | | | |
| Total beds | 137 | Multi-person rooms | 0 | | | | |

Madison Care Centre QUICK FACTS continued

| Licensing (as of Dec 7, 2016) | | | | | | | | |
|-----------------------------------|---|-----------------|----------------------|-------------------------------------|-----------------|-----------------|----------------------|--|
| Date of last licensing inspection | | 2 May | 2016 | Reason for licensing inspection | | Routine | | |
| Complaints 2 | 015-16 | Quantity | | Complaints 2 | 015-16 | Quantity | | |
| Number of licensing complaints | of licensing complaints 0 Number substantiated licensing complaints | | olaints | 0 | | | | |
| Incidents 2015-16 | Total Number | Per 100 beds | BC Avg / 100 beds | | Total Number | Per 100 beds | BC Avg / 100 beds | |
| Disease outbreak or occurrence | 0 | 0.0 | 0.7 | Medication error with adverse event | 0 | 0.0 | 0.2 | |
| Abuse/neglect | 0 | 0.0 | 1.0 | Missing or wandering person | 2 | 1.5 | 1.6 | |
| Fall with injury/Adverse event | 8 | 5.8 | 11.9 | Other injury | 2 | 1.5 | 1.6 | |
| Food or other poisoning | 0 | 0.0 | 0.1 | Aggression between persons in care | 1 | 0.7 | 1.5 | |

Source: Health Authority

| Care Services & Quality (Oct 1, 2015-Sept 30, 2016) | Facility | BC Avg |
|---|----------|--------|
| % of residents receiving physical therapy | 1.3% | 13.2% |
| % of residents receiving recreation therapy | 3.4% | 27.9% |
| % of residents receiving occupational therapy | 0.0%* | 7.6% |
| % of residents diagnosed with depression | 25.1% | 23.9% |
| % of residents receiving depression medication | 47.8% | 47.8% |
| Taken antipsychotics without a diagnosis of psychosis | 22.2% | 26.9% |
| Daily physical restraints | 24.5% | 9.1% |

Source: Canadian Institute for Health Information; * Zero indicates service is either not provided, or facility is not reporting data.

| Facility Fees for Extra Services | | | | | | | |
|---------------------------------------|----------|-----------------------------------|--|--|--|--|--|
| Service | Included | Service | Included | | | | |
| Personal cable monthly service | No | Personal internet monthly service | No | | | | |
| Personal telephone monthly service | No | Other fees | Clothing labelling fee, hairdresser, pharmacy | | | | |

Source: Facility

Link to web page

http://www.fraserhealth.ca/find-us/residential-care-facilities/residential-care---tri-cities/the-madison



See the residential care survey results for this facility – https://surveybcseniors.org/carehomeresults/malaspina-gardens-island/



| Funding | |
|--|-----------------------|
| Funded nursing care hours per resident per day | Info not available |
| Funded Allied Health hours per resident per day | Info not available |
| Total 2015/16 funded direct care hours per resident per day | 3.11 |

Source: Health Authority

| Beds & Rooms | | | | | | | | |
|---|----------|----------------------|----------|--|--|--|--|--|
| Beds* | Quantity | Room Configuration** | Quantity | | | | | |
| Private beds (not publicly funded) | 34 | Private rooms | 103 | | | | | |
| Publicly funded beds (short- and long-term) | 135 | Semi-private rooms | 16 | | | | | |
| Total beds | 169 | Multi-person rooms | 0 | | | | | |

Malaspina Gardens QUICK FACTS continued

| Licensing (as of Dec 7, 2016) | | | | | | | | |
|-----------------------------------|--|-----------------|---|-------------------------------------|-----------------|-----------------|----------------------|--|
| Date of last licensing inspection | | 22 Sep 2016 | | Reason for licensing inspection | | Follow-up | | |
| Complaints 2 | 015-16 | 16 Quantity | | Complaints 2 | 015-16 | 015-16 Quant | | |
| Number of licensing complaints | sing complaints 4 Number substantiated licensing complaints | | Number substantiated licensing complaints | | | 1 | | |
| Incidents 2015-16 | Total Number | Per 100 beds | BC Avg / 100 beds | | Total Number | Per 100 beds | BC Avg / 100 beds | |
| Disease outbreak or occurrence | 0 | 0.0 | 0.7 | Medication error with adverse event | 0 | 0.0 | 0.2 | |
| Abuse/neglect | 1 | 0.6 | 1.0 | Missing or wandering person | 1 | 0.6 | 1.6 | |
| Fall with injury/Adverse event | 17 | 10.1 | 11.9 | Other injury | 0 | 0.0 | 1.6 | |
| Food or other poisoning | 0 | 0.0 | 0.1 | Aggression between persons in care | 1 | 0.6 | 1.5 | |

Source: Health Authority

| Care Services & Quality (Oct 1, 2015-Sept 30, 2016) | Facility | BC Avg | |
|---|----------|--------|--|
| % of residents receiving physical therapy | 2.2% | 13.2% | |
| % of residents receiving recreation therapy | 0.4% | 27.9% | |
| % of residents receiving occupational therapy | 1.2% | 7.6% | |
| % of residents diagnosed with depression | 23.3% | 23.9% | |
| % of residents receiving depression medication | 49.5% | 47.8% | |
| Taken antipsychotics without a diagnosis of psychosis | 26.2% | 26.9% | |
| Daily physical restraints | 14.6% | 9.1% | |

Source: Canadian Institute for Health Information

| Facility Fees for Extra Services | | | | | | | |
|------------------------------------|----------|-----------------------------------|----------|--|--|--|--|
| Service | Included | Service | Included | | | | |
| Personal cable monthly service | No | Personal internet monthly service | No | | | | |
| Personal telephone monthly service | No | Other fees | | | | | |

Source: Facility

Link to web page

http://www.viha.ca/hcc/residential/locations/malaspina_gardens.htm

http://chartwell.com/long-term-care-homes/chartwell-malaspina-gardens-care-residence

Maple Ridge Seniors Village QUICK FACTS as of January 2017

Filipino dialects, German

Yes (no fee)

Yes

See the residential care survey results for this facility https://surveybcseniors.org/carehomeresults/maple-ridge-seniors-village-fha/



spoken by staff

Visitor parking (cost)

Personal spending

(comfort fund)

account

| Funding | |
|--|------|
| Funded nursing care hours per resident per day | 2.65 |
| Funded Allied Health hours per resident per day | 0.24 |
| Total 2015/16 funded direct care hours per resident per day | 2.89 |

Source: Health Authority

Meetings held

Food services

provided by:

cooked on site

Food prepared and

Regular Schedule

Operator

Yes

| Beds & Rooms | | | | | | |
|---|----------|----------------------|----------|--|--|--|
| Beds* | Quantity | Room Configuration** | Quantity | | | |
| Private beds (not publicly funded) | 0 | Private rooms | 108 | | | |
| Publicly funded beds (short- and long-term) | 90 | Semi-private rooms | 0 | | | |
| Total beds | 90 | Multi-person rooms | 0 | | | |

Maple Ridge Seniors Village QUICK FACTS continued

| Licensing (as of Dec 7, 2016) | | | | | | | |
|-----------------------------------|-----------------|-----------------|----------------------|---|-----------------|-----------------|----------------------|
| Date of last licensing inspection | | 10 Au | g 2016 | Reason for licensing inspection | | Rou | tine |
| Complaints 2 | 015-16 | Qua | ntity | Complaints 2 | 015-16 | Qua | ntity |
| Number of licensing complaints | | | 1 | Number substantiated licensing complaints | | 0 | |
| Incidents 2015-16 | Total Number | Per 100 beds | BC Avg / 100 beds | | Total Number | Per 100 beds | BC Avg / 100 beds |
| Disease outbreak or occurrence | 1 | 1.1 | 0.7 | Medication error with adverse event | 0 | 0.0 | 0.2 |
| Abuse/neglect | 3 | 3.3 | 1.0 | Missing or wandering person | 0 | 0.0 | 1.6 |
| Fall with injury/Adverse event | 22 | 24.4 | 11.9 | Other injury | 1 | 1.1 | 1.6 |
| Food or other poisoning | 0 | 0.0 | 0.1 | Aggression between persons in care | 0 | 0.0 | 1.5 |

Source: Health Authority

| Care Services & Quality (Oct 1, 2015-Sept 30, 2016) | Facility | BC Avg |
|---|----------|--------|
| % of residents receiving physical therapy | 19.9% | 13.2% |
| % of residents receiving recreation therapy | 7.2% | 27.9% |
| % of residents receiving occupational therapy | 0.0%* | 7.6% |
| % of residents diagnosed with depression | 14.7% | 23.9% |
| % of residents receiving depression medication | 38.6% | 47.8% |
| Taken antipsychotics without a diagnosis of psychosis | 23.4% | 26.9% |
| Daily physical restraints | 4.5% | 9.1% |

Source: Canadian Institute for Health Information; * Zero indicates service is either not provided, or facility is not reporting data.

| Facility Fees for Extra Services | | | | | | | |
|------------------------------------|----------|-----------------------------------|----------|--|--|--|--|
| Service | Included | Service | Included | | | | |
| Personal cable monthly service | No | Personal internet monthly service | No | | | | |
| Personal telephone monthly service | No | Other fees | | | | | |

Source: Facility

Link to web page

http://www.fraserhealth.ca/find-us/residential-care-facilities/residential-care---maple-ridge/maple-ridge-seniors-village



See the residential care survey results for this facility – https://surveybcseniors.org/carehomeresults/maplewood-house-fha/



| Funding | |
|--|------|
| Funded nursing care hours per resident per day | 2.48 |
| Funded Allied Health hours per resident per day | 0.31 |
| Total 2015/16 funded direct care hours per resident per day | 2.79 |

Source: Health Authority

| Beds & Rooms | | | | | | |
|---|----------|----------------------|----------|--|--|--|
| Beds* | Quantity | Room Configuration** | Quantity | | | |
| Private beds (not publicly funded) | 2 | Private rooms | 78 | | | |
| Publicly funded beds (short- and long-term) | 76 | Semi-private rooms | 0 | | | |
| Total beds | 78 | Multi-person rooms | 0 | | | |

Maplewood House QUICK FACTS continued

| Licensing (as of Dec 7, 2016) | | | | | | | |
|-----------------------------------|-----------------|-----------------|----------------------|---|-----------------|-----------------|----------------------|
| Date of last licensing inspection | | 08 Nov 2016 | | Reason for licensing inspection | | Routine | |
| Complaints 2 | 015-16 | Qua | ntity | Complaints 2 | 015-16 | Qua | ntity |
| Number of licensing complaints | | (|) | Number substantiated licensing complaints | | 0 | |
| Incidents 2015-16 | Total Number | Per 100 beds | BC Avg / 100 beds | | Total Number | Per 100 beds | BC Avg / 100 beds |
| Disease outbreak or occurrence | 0 | 0.0 | 0.7 | Medication error with adverse event | 0 | 0.0 | 0.2 |
| Abuse/neglect | 0 | 0.0 | 1.0 | Missing or wandering person | 2 | 2.5 | 1.6 |
| Fall with injury/Adverse event | 9 | 11.4 | 11.9 | Other injury | 1 | 1.3 | 1.6 |
| Food or other poisoning | 0 | 0.0 | 0.1 | Aggression between persons in care | 2 | 2.5 | 1.5 |

Source: Health Authority

| Care Services & Quality (Oct 1, 2015-Sept 30, 2016) | Facility | BC Avg |
|---|----------|--------|
| % of residents receiving physical therapy | 0.4% | 13.2% |
| % of residents receiving recreation therapy | 61.9% | 27.9% |
| % of residents receiving occupational therapy | 0.0%* | 7.6% |
| % of residents diagnosed with depression | 20.7% | 23.9% |
| % of residents receiving depression medication | 48.5% | 47.8% |
| Taken antipsychotics without a diagnosis of psychosis | 32.2% | 26.9% |
| Daily physical restraints | 12.4% | 9.1% |

Source: Canadian Institute for Health Information; * Zero indicates service is either not provided, or facility is not reporting data.

| Facility Fees for Extra Services | | | | | | | |
|------------------------------------|----------|-----------------------------------|----------|--|--|--|--|
| Service | Included | Service | Included | | | | |
| Personal cable monthly service | No | Personal internet monthly service | No | | | | |
| Personal telephone monthly service | No | Other fees | | | | | |

Source: Facility

Link to web page

http://www.fraserhealth.ca/find-us/residential-care-facilities/residential-care---abbotsford-and-mission/maplewood-house

http://maplewood.bc.ca/



See the residential care survey results for this facility – https://surveybcseniors.org/carehomeresults/mariposa-gardens-iha/



| Funding | |
|--|------|
| Funded nursing care hours per resident per day | 2.80 |
| Funded Allied Health hours per resident per day | 0.35 |
| Total 2015/16 funded direct care hours per resident per day | 3.15 |

Source: Health Authority

| Beds & Rooms | | | | | |
|---|----------|----------------------|----------|--|--|
| Beds* | Quantity | Room Configuration** | Quantity | | |
| Private beds (not publicly funded) | 5 | Private rooms | 97 | | |
| Publicly funded beds (short- and long-term) | 104 | Semi-private rooms | 6 | | |
| Total beds | 109 | Multi-person rooms | 0 | | |

Mariposa Gardens QUICK FACTS continued

| Licensing (as of Dec 7, 2016) | | | | | | | | |
|-----------------------------------|-----------------|-----------------|---|---|-----------------|-----------------|----------------------|--|
| Date of last licensing inspection | | 31 Oc | 31 Oct 2016 Reason for licensing inspection | | | Monit | Monitoring | |
| Complaints 2 | 015-16 | Quantity | | Complaints 2 | 015-16 | Qua | ntity | |
| Number of licensing complaints | | 7 | 7 | Number substantiated licensing complaints | | 3 | | |
| Incidents 2015-16 | Total Number | Per 100 beds | BC Avg / 100 beds | | Total Number | Per 100 beds | BC Avg / 100 beds | |
| Disease outbreak or occurrence | 0 | 0.0 | 0.7 | Medication error with adverse event | 0 | 0.0 | 0.2 | |
| Abuse/neglect | 2 | 1.8 | 1.0 | Missing or wandering person | 1 | 0.9 | 1.6 | |
| Fall with injury/Adverse event | 15 | 13.8 | 11.9 | Other injury | 6 | 5.5 | 1.6 | |
| Food or other poisoning | 0 | 0.0 | 0.1 | Aggression between persons in care | 0 | 0.0 | 1.5 | |

Source: Health Authority

| Care Services & Quality (Oct 1, 2015-Sept 30, 2016) | Facility | BC Avg |
|---|----------|--------|
| % of residents receiving physical therapy | 2.6% | 13.2% |
| % of residents receiving recreation therapy | 21.2% | 27.9% |
| % of residents receiving occupational therapy | 0.2% | 7.6% |
| % of residents diagnosed with depression | 18.9% | 23.9% |
| % of residents receiving depression medication | 45.9% | 47.8% |
| Taken antipsychotics without a diagnosis of psychosis | 32.3% | 26.9% |
| Daily physical restraints | 5.8% | 9.1% |

Source: Canadian Institute for Health Information

| Facility Fees for Extra Services | | | | | |
|------------------------------------|----------|-----------------------------------|----------|--|--|
| Service | Included | Service | Included | | |
| Personal cable monthly service | No | Personal internet monthly service | No | | |
| Personal telephone monthly service | No | Other fees | | | |

Source: Facility

Link to web page

https://www.interiorhealth.ca/FindUs/_layouts/FindUs/service.aspx?svcloc=Mariposa%20Gardens http://www.balticproperties.ca/index.php?option=com_content&view=article&id=14<emid=23

McBride & District Hospital QUICK FACTS as of January 2017

Resident survey feedback on this facility – (Facility-level results for facilities with fewer than 10 respondents are not accessible)



| Funding | |
|--|-----------------------|
| Funded nursing care hours per resident per day | Info not available |
| Funded Allied Health hours per resident per day | Info not available |
| Total 2015/16 funded direct care hours per resident per day | Info not available |

Personal spending

(comfort fund)

Yes

account

Source: Health Authority

Food prepared and

cooked on site

Info not available

| Beds & Rooms | | | | | |
|---|----------|----------------------|----------|--|--|
| Beds* | Quantity | Room Configuration** | Quantity | | |
| Private beds (not publicly funded) | 0 | Private rooms | 7 | | |
| Publicly funded beds (short- and long-term) | 8 | Semi-private rooms | 1 | | |
| Total beds | 8 | Multi-person rooms | 0 | | |

McBride & District Hospital QUICK FACTS continued

| Licensing (as of Dec 7, 2016) | | | | | | | |
|-----------------------------------|-----------------|--------------------|---|---|-----------------|------------------------|----------------------|
| Date of last licensing inspection | | 22 Ma | 22 Mar 2012 Reason for licensing inspection | | | Routine | |
| Complaints 2 | 015-16 | 15-16 Quantity Con | | Complaints 2 | 2015-16 | | ntity |
| Number of licensing complaints | | | not lable | Number substantiated licensing complaints | | Info not a vailable | |
| Incidents 2015-16 | Total Number | Per 100 beds | BC Avg / 100 beds | | Total Number | Per 100 beds | BC Avg / 100 beds |
| Disease outbreak or occurrence | 0 | 0.0 | 0.7 | Medication error with adverse event | 0 | 0.0 | 0.2 |
| Abuse/neglect | 0 | 0.0 | 1.0 | Missing or wandering person | 0 | 0.0 | 1.6 |
| Fall with injury/Adverse event | 0 | 0.0 | 11.9 | Other injury | 0 | 0.0 | 1.6 |
| Food or other poisoning | 0 | 0.0 | 0.1 | Aggression between persons in care | 0 | 0.0 | 1.5 |

Source: Health Authority

| Care Services & Quality (Oct 1, 2015-Sept 30, 2016) | Facility | BC Avg |
|---|----------|--------|
| % of residents receiving physical therapy | 6.7% | 13.2% |
| % of residents receiving recreation therapy | 0.0%* | 27.9% |
| % of residents receiving occupational therapy | 0.0%* | 7.6% |
| % of residents diagnosed with depression | 15.6% | 23.9% |
| % of residents receiving depression medication | 47.3% | 47.8% |
| Taken antipsychotics without a diagnosis of psychosis | 20.0% | 26.9% |
| Daily physical restraints | 75.5% | 9.1% |

Source: Canadian Institute for Health Information; * Zero indicates service is either not provided, or facility is not reporting data.

| Facility Fees for Extra Services | | | | | |
|------------------------------------|----------|-----------------------------------|----------|--|--|
| Service | Included | Service | Included | | |
| Personal cable monthly service | N/A | Personal internet monthly service | N/A | | |
| Personal telephone monthly service | N/A | Other fees | | | |

Source: Facility

Link to web page

https://northernhealth.ca/YourHealth/HomeandCommunityCare/HomeandCommunityCareServices/ResidentialCare/ResidentialCareFacilities.aspx #12880435-mcbride-mcbride-and-district-hospital



See the residential care survey results for this facility – https://surveybcseniors.org/carehomeresults/mckinney-place-south-okanagan-general-hospital-iha/

| Facility McKinney Place – South Okanagan General Hospital | | | | | |
|---|---|--|---------------------------------------|--|--|
| Health authority | Interior Health | Regulation/ Legislation | Hospital Act | | |
| Street address | 911 McKinney Road | Accredited | | | |
| City/postal code | Oliver, BC V0H 1T0 | (Expiry date) | Yes | | |
| Phone number | (250) 498-5040 | Accreditation status | Accredited | | |
| Operator (name) | Interior Health | Contact for complaints | Manager (250) 485-8477 | | |
| Opened | 1980 | · | | | |
| Councils | Separate & Combined Resident & Family Councils | Phone number of complaint contact | | | |
| | & Fairing Couriens | Current language(s) | English, French, German, Hindi | | |
| Meetings held | Regular Schedule | spoken by staff | Liigiisii, Fiericii, Gerinali, filiul | | |
| Food services provided by: | Operator | Visitor parking (cost) | Yes (no fee) | | |
| Food prepared and cooked on site | Yes | Personal spending account (comfort fund) | Yes | | |

| Funding | |
|--|------|
| Funded nursing care hours per resident per day | 2.87 |
| Funded Allied Health hours per resident per day | 0.37 |
| Total 2015/16 funded direct care hours per resident per day | 3.24 |

Source: Health Authority

| Beds & Rooms | | | | | | | |
|---|----------|----------------------|----------|--|--|--|--|
| Beds* | Quantity | Room Configuration** | Quantity | | | | |
| Private beds (not publicly funded) | 0 | Private rooms | 7 | | | | |
| Publicly funded beds (short- and long-term) | 75 | Semi-private rooms | 4 | | | | |
| Total beds | 75 | Multi-person rooms | 15 | | | | |

McKinney Place QUICK FACTS continued

| Licensing (as of Dec 7, 2016) | | | | | | | | |
|-----------------------------------|--------------------------------|-----------------|----------------------|---|-----------------|-----------------|----------------------|--|
| Date of last licensing inspection | | 15 Nov 2016 | | Reason for licensing inspection | | Monitoring | | |
| Complaints 2 | 015-16 | 5-16 Quantity | | Complaints 2 | 015-16 | 015-16 Qua | | |
| Number of licensing complaints | Number of licensing complaints | |) | Number substantiated licensing complaints | | 0 | | |
| Incidents 2015-16 | Total Number | Per 100 beds | BC Avg / 100 beds | | Total Number | Per 100 beds | BC Avg / 100 beds | |
| Disease outbreak or occurrence | 1 | 1.3 | 0.7 | Medication error with adverse event | 1 | 1.3 | 0.2 | |
| Abuse/neglect | 0 | 0.0 | 1.0 | Missing or wandering person | 1 | 1.3 | 1.6 | |
| Fall with injury/Adverse event | 13 | 17.3 | 11.9 | Other injury | 0 | 0.0 | 1.6 | |
| Food or other poisoning | 0 | 0.0 | 0.1 | Aggression between persons in care | 0 | 0.0 | 1.5 | |

Source: Health Authority

| Care Services & Quality (Oct 1, 2015-Sept 30, 2016) | Facility | BC Avg |
|---|----------|--------|
| % of residents receiving physical therapy | 2.8% | 13.2% |
| % of residents receiving recreation therapy | 12.0% | 27.9% |
| % of residents receiving occupational therapy | 2.4% | 7.6% |
| % of residents diagnosed with depression | 31.4% | 23.9% |
| % of residents receiving depression medication | 33.7% | 47.8% |
| Taken antipsychotics without a diagnosis of psychosis | 13.5% | 26.9% |
| Daily physical restraints | 1.1% | 9.1% |

Source: Canadian Institute for Health Information

| Facility Fees for Extra Services | | | | | | | |
|------------------------------------|----|-----------------------------------|----|--|--|--|--|
| Service Included Service Include | | | | | | | |
| Personal cable monthly service | No | Personal internet monthly service | No | | | | |
| Personal telephone monthly service | No | Other fees | | | | | |

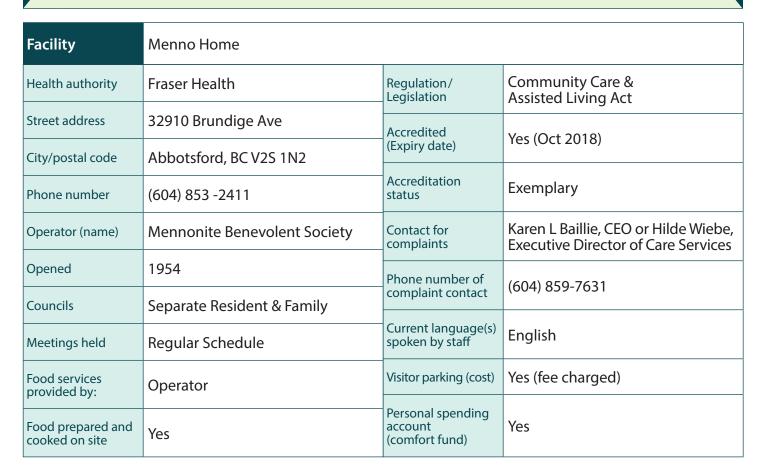
Source: Facility

Link to web page

https://www.interiorhealth.ca/FindUs/_layouts/FindUs/service.aspx?svcloc=McKinney%20Place



See the residential care survey results for this facility – https://surveybcseniors.org/carehomeresults/menno-home-fha/



| Funding | |
|--|------|
| Funded nursing care hours per resident per day | 2.48 |
| Funded Allied Health hours per resident per day | 0.31 |
| Total 2015/16 funded direct care hours per resident per day | 2.79 |

Source: Health Authority

| Beds & Rooms | | | | | | | |
|---|----------|----------------------|----------|--|--|--|--|
| Beds* | Quantity | Room Configuration** | Quantity | | | | |
| Private beds (not publicly funded) | 0 | Private rooms | 186 | | | | |
| Publicly funded beds (short- and long-term) | 196 | Semi-private rooms | 5 | | | | |
| Total beds | 196 | Multi-person rooms | 0 | | | | |

Menno Home QUICK FACTS continued

| Licensing (as of Dec 7, 2016) | | | | | | | | |
|-----------------------------------|---|-----------------|----------------------|-------------------------------------|-----------------|-----------------|----------------------|--|
| Date of last licensing inspection | | 05 Jar | า 2016 | Reason for licensing inspection | | Routine | | |
| Complaints 2 | 015-16 | 015-16 Quantity | | Complaints 2 | 015-16 | Quantity | | |
| Number of licensing complaints | ensing complaints 2 Number substantiated licensing complaints | | 1 | | | | | |
| Incidents 2015-16 | Total Number | Per 100 beds | BC Avg / 100 beds | | Total Number | Per 100 beds | BC Avg / 100 beds | |
| Disease outbreak or occurrence | 8 | 4.1 | 0.7 | Medication error with adverse event | 0 | 0.0 | 0.2 | |
| Abuse/neglect | 1 | 0.5 | 1.0 | Missing or wandering person | 2 | 1.0 | 1.6 | |
| Fall with injury/Adverse event | 21 | 10.7 | 11.9 | Other injury | 1 | 0.5 | 1.6 | |
| Food or other poisoning | 0 | 0.0 | 0.1 | Aggression between persons in care | 0 | 0.0 | 1.5 | |

Source: Health Authority

| Care Services & Quality (Oct 1, 2015-Sept 30, 2016) | Facility | BC Avg |
|---|----------|--------|
| % of residents receiving physical therapy | 7.2% | 13.2% |
| % of residents receiving recreation therapy | 88.3% | 27.9% |
| % of residents receiving occupational therapy | 0.4% | 7.6% |
| % of residents diagnosed with depression | 23.3% | 23.9% |
| % of residents receiving depression medication | 61.7% | 47.8% |
| Taken antipsychotics without a diagnosis of psychosis | 28.6% | 26.9% |
| Daily physical restraints | 4.3% | 9.1% |

Source: Canadian Institute for Health Information

| Facility Fees for Extra Services | | | | | | | |
|---------------------------------------|----------|-----------------------------------|---------------------------------|--|--|--|--|
| Service | Included | Service | Included | | | | |
| Personal cable monthly service | No | Personal internet monthly service | No | | | | |
| Personal telephone monthly service | No | Other fees | Minor 3rd party billing fees | | | | |

Source: Facility

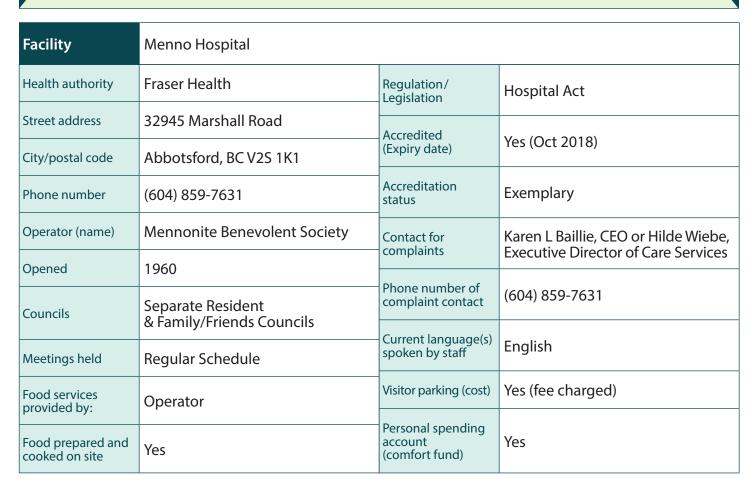
Link to web page

http://www.fraserhealth.ca/find-us/residential-care-facilities/residential-care---abbotsford-and-mission/menno-home

https://mennoplace.ca/



See the residential care survey results for this facility – https://surveybcseniors.org/carehomeresults/menno-hospital-fha/



| Funding | |
|--|------|
| Funded nursing care hours per resident per day | 2.99 |
| Funded Allied Health hours per resident per day | 0.38 |
| Total 2015/16 funded direct care hours per resident per day | 3.37 |

Source: Health Authority

| Beds & Rooms | | | | | | | |
|---|----------|----------------------|----------|--|--|--|--|
| Beds* | Quantity | Room Configuration** | Quantity | | | | |
| Private beds (not publicly funded) | 0 | Private rooms | 59 | | | | |
| Publicly funded beds (short- and long-term) | 151 | Semi-private rooms | 43 | | | | |
| Total beds | 151 | Multi-person rooms | 2 | | | | |

Menno Hospital QUICK FACTS continued

| Licensing (as of Dec 7, 2016) | | | | | | | | |
|-----------------------------------|-------------------------------|-----------------|----------------------|-------------------------------------|-----------------|-----------------|----------------------|--|
| Date of last licensing inspection | | 13 May 2016 | | Reason for licensing inspection | | Follow-up | | |
| Complaints 2 | 2015-16 Quantity | | ntity | Complaints 2 | 015-16 | Quantity | | |
| Number of licensing complaints | umber of licensing complaints | | 3 | Number substantiated licensing com | plaints | , | 1 | |
| Incidents 2015-16 | Total Number | Per 100 beds | BC Avg / 100 beds | | Total Number | Per 100 beds | BC Avg / 100 beds | |
| Disease outbreak or occurrence | 0 | 0.0 | 0.7 | Medication error with adverse event | 0 | 0.0 | 0.2 | |
| Abuse/neglect | 2 | 1.3 | 1.0 | Missing or wandering person | 5 | 3.3 | 1.6 | |
| Fall with injury/Adverse event | 12 | 7.9 | 11.9 | Other injury | 0 | 0.0 | 1.6 | |
| Food or other poisoning | 0 | 0.0 | 0.1 | Aggression between persons in care | 1 | 0.7 | 1.5 | |

Source: Health Authority

| Care Services & Quality (Oct 1, 2015-Sept 30, 2016) | Facility | BC Avg |
|---|----------|--------|
| % of residents receiving physical therapy | 3.4% | 13.2% |
| % of residents receiving recreation therapy | 65.0% | 27.9% |
| % of residents receiving occupational therapy | 0.7% | 7.6% |
| % of residents diagnosed with depression | 23.2% | 23.9% |
| % of residents receiving depression medication | 51.7% | 47.8% |
| Taken antipsychotics without a diagnosis of psychosis | 35.5% | 26.9% |
| Daily physical restraints | 10.4% | 9.1% |

Source: Canadian Institute for Health Information

| Facility Fees for Extra Services | | | | | | |
|------------------------------------|----------|-----------------------------------|----------|--|--|--|
| Service | Included | Service | Included | | | |
| Personal cable monthly service | No | Personal internet monthly service | No | | | |
| Personal telephone monthly service | No | Other fees | | | | |

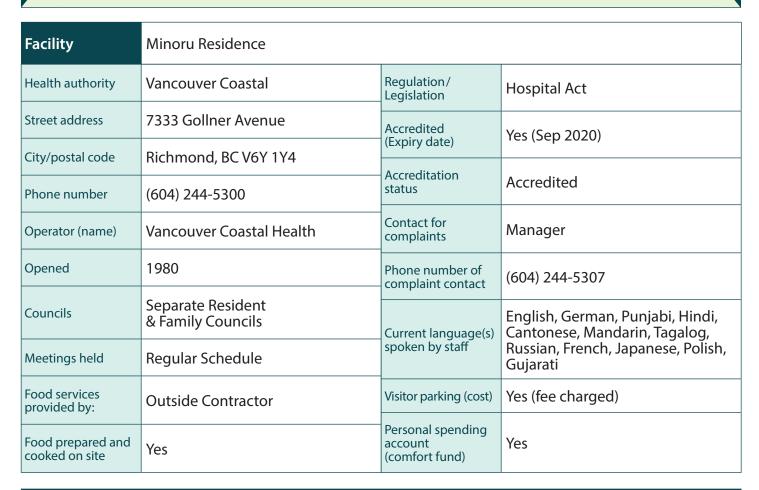
Source: Facility

Link to web page

http://www.fraserhealth.ca/find-us/residential-care-facilities/residential-care---abbotsford-and-mission/menno-hospital



See the residential care survey results for this facility – https://surveybcseniors.org/carehomeresults/minoru-residence-vcha/



| Funding | |
|--|------|
| Funded nursing care hours per resident per day | 2.92 |
| Funded Allied Health hours per resident per day | 0.27 |
| Total 2015/16 funded direct care hours per resident per day | 3.19 |

Source: Health Authority

| Beds & Rooms | | | | | | |
|---|----------|----------------------|----------|--|--|--|
| Beds* | Quantity | Room Configuration** | Quantity | | | |
| Private beds (not publicly funded) | 0 | Private rooms | 70 | | | |
| Publicly funded beds (short- and long-term) | 250 | Semi-private rooms | 90 | | | |
| Total beds | 250 | Multi-person rooms | 0 | | | |

Minoru Residence QUICK FACTS continued

| Licensing (as of Dec 7, 2016) | | | | | | | |
|-----------------------------------|-----------------|-----------------|----------------------|---|-----------------|-----------------------|----------------------|
| Date of last licensing inspection | | 25 Jul 2016 | | Reason for licensing inspection | | Routine | |
| Complaints 2 | 015-16 | Qua | ntity | Complaints 2 | 015-16 | Qua | ntity |
| Number of licensing complaints | | | not lable | Number substantiated licensing complaints | | Info not available | |
| Incidents 2015-16 | Total Number | Per 100 beds | BC Avg / 100 beds | | Total Number | Per 100 beds | BC Avg / 100 beds |
| Disease outbreak or occurrence | 0 | 0.0 | 0.7 | Medication error with adverse event | 0 | 0.0 | 0.2 |
| Abuse/neglect | 2 | 0.8 | 1.0 | Missing or wandering person | 0 | 0.0 | 1.6 |
| Fall with injury/Adverse event | 4 | 1.6 | 11.9 | Other injury | 0 | 0.0 | 1.6 |
| Food or other poisoning | 0 | 0.0 | 0.1 | Aggression between persons in care | 0 | 0.0 | 1.5 |

Source: Health Authority

| Care Services & Quality (Oct 1, 2015-Sept 30, 2016) | Facility | BC Avg |
|---|----------|--------|
| % of residents receiving physical therapy | 34.8% | 13.2% |
| % of residents receiving recreation therapy | 24.7% | 27.9% |
| % of residents receiving occupational therapy | 25.0% | 7.6% |
| % of residents diagnosed with depression | 14.0% | 23.9% |
| % of residents receiving depression medication | 37.3% | 47.8% |
| Taken antipsychotics without a diagnosis of psychosis | 32.7% | 26.9% |
| Daily physical restraints | 2.6% | 9.1% |

Source: Canadian Institute for Health Information

| Facility Fees for Extra Services | | | | | | |
|------------------------------------|----------|-----------------------------------|----------|--|--|--|
| Service | Included | Service | Included | | | |
| Personal cable monthly service | No | Personal internet monthly service | No | | | |
| Personal telephone monthly service | No | Other fees | | | | |

Source: Facility

Link to web page

http://www.vch.ca/locations-and-services/find-health-services/residential-care/richmond-residential-care/minoru-residence/



See the residential care survey results for this facility – https://surveybcseniors.org/carehomeresults/monashee-mews-iha/



| Funding | |
|--|------|
| Funded nursing care hours per resident per day | 2.80 |
| Funded Allied Health hours per resident per day | 0.35 |
| Total 2015/16 funded direct care hours per resident per day | 3.15 |

Source: Health Authority

| Beds & Rooms | | | | | | |
|---|----------|----------------------|----------|--|--|--|
| Beds* | Quantity | Room Configuration** | Quantity | | | |
| Private beds (not publicly funded) | 0 | Private rooms | 46 | | | |
| Publicly funded beds (short- and long-term) | 46 | Semi-private rooms | 0 | | | |
| Total beds | 46 | Multi-person rooms | 0 | | | |

Monashee Mews QUICK FACTS continued

| Licensing (as of Dec 7, 2016) | | | | | | | |
|-----------------------------------|-----------------|---|----------------------|-------------------------------------|-----------------|-----------------|----------------------|
| Date of last licensing inspection | | 17 Aug 2016 | | Reason for licensing inspection | | Monitoring | |
| Complaints 2 | 015-16 | Qua | ntity | Complaints 2 | 015-16 | Qua | ntity |
| Number of licensing complaints | | 0 Number substantiated licensing complaints | | 0 | | | |
| Incidents 2015-16 | Total Number | Per 100 beds | BC Avg / 100 beds | | Total Number | Per 100 beds | BC Avg / 100 beds |
| Disease outbreak or occurrence | 0 | 0.0 | 0.7 | Medication error with adverse event | 0 | 0.0 | 0.2 |
| Abuse/neglect | 0 | 0.0 | 1.0 | Missing or wandering person | 2 | 4.3 | 1.6 |
| Fall with injury/Adverse event | 8 | 17.4 | 11.9 | Other injury | 3 | 6.5 | 1.6 |
| Food or other poisoning | 0 | 0.0 | 0.1 | Aggression between persons in care | 1 | 2.2 | 1.5 |

Source: Health Authority

| Care Services & Quality (Oct 1, 2015-Sept 30, 2016) | Facility | BC Avg |
|---|----------|--------|
| % of residents receiving physical therapy | 16.2% | 13.2% |
| % of residents receiving recreation therapy | 11.3% | 27.9% |
| % of residents receiving occupational therapy | 0.5% | 7.6% |
| % of residents diagnosed with depression | 50.0% | 23.9% |
| % of residents receiving depression medication | 68.8% | 47.8% |
| Taken antipsychotics without a diagnosis of psychosis | 29.2% | 26.9% |
| Daily physical restraints | 33.2% | 9.1% |

Source: Canadian Institute for Health Information

| Facility Fees for Extra Services | | | | | | |
|------------------------------------|----------|-----------------------------------|----------|--|--|--|
| Service | Included | Service | Included | | | |
| Personal cable monthly service | No | Personal internet monthly service | No | | | |
| Personal telephone monthly service | No | Other fees | | | | |

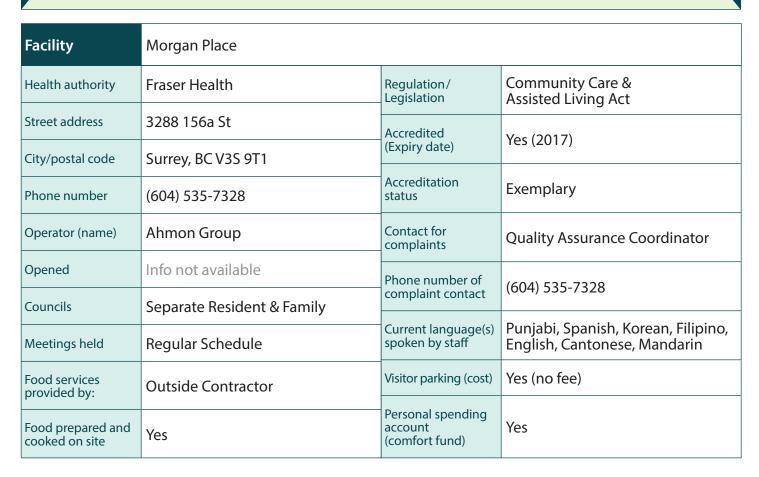
Source: Facility

Link to web page

https://www.insiteseniorcare.com/about-our-communities/monashee-mews-lumby/



See the residential care survey results for this facility – https://surveybcseniors.org/carehomeresults/morgan-place-fha/



| Funding | |
|--|------|
| Funded nursing care hours per resident per day | 2.48 |
| Funded Allied Health hours per resident per day | 0.31 |
| Total 2015/16 funded direct care hours per resident per day | 2.79 |

Source: Health Authority

| Beds & Rooms | | | | | | |
|---|----------|----------------------|----------|--|--|--|
| Beds* | Quantity | Room Configuration** | Quantity | | | |
| Private beds (not publicly funded) | 13 | Private rooms | 111 | | | |
| Publicly funded beds (short- and long-term) | 128 | Semi-private rooms | 5 | | | |
| Total beds | 141 | Multi-person rooms | 0 | | | |

Morgan Place QUICK FACTS continued

| Licensing (as of Dec 7, 2016) | | | | | | | | | |
|-----------------------------------|-------------------------------------|-----------------|----------------------|---|-----------------|---|----------------------|---|---|
| Date of last licensing inspection | | 14 Jur | า 2016 | Reason for licensing inspection | | Rou | tine | | |
| Complaints 2 | 2015-16 Quantity Complaints 2015-16 | | 015-16 | 6 Quantity | | | | | |
| Number of licensing complaints | | 2 | | Number substantiated licensing complaints | | Number substantiated licensing complaints | | (|) |
| Incidents 2015-16 | Total Number | Per 100 beds | BC Avg / 100 beds | | Total Number | Per 100 beds | BC Avg / 100 beds | | |
| Disease outbreak or occurrence | 0 | 0.0 | 0.7 | Medication error with adverse event | 0 | 0.0 | 0.2 | | |
| Abuse/neglect | 0 | 0.0 | 1.0 | Missing or wandering person | 0 | 0.0 | 1.6 | | |
| Fall with injury/Adverse event | 4 | 2.8 | 11.9 | Other injury | 0 | 0.0 | 1.6 | | |
| Food or other poisoning | 0 | 0.0 | 0.1 | Aggression between persons in care | 0 | 0.0 | 1.5 | | |

Source: Health Authority

| Care Services & Quality (Oct 1, 2015-Sept 30, 2016) | Facility | BC Avg |
|---|----------|--------|
| % of residents receiving physical therapy | 37.8% | 13.2% |
| % of residents receiving recreation therapy | 67.0% | 27.9% |
| % of residents receiving occupational therapy | 5.6% | 7.6% |
| % of residents diagnosed with depression | 16.3% | 23.9% |
| % of residents receiving depression medication | 57.7% | 47.8% |
| Taken antipsychotics without a diagnosis of psychosis | 16.4% | 26.9% |
| Daily physical restraints | 19.3% | 9.1% |

Source: Canadian Institute for Health Information

| Facility Fees for Extra Services | | | | | | |
|------------------------------------|----------|-----------------------------------|----------|--|--|--|
| Service | Included | Service | Included | | | |
| Personal cable monthly service | No | Personal internet monthly service | Yes | | | |
| Personal telephone monthly service | No | Other fees | | | | |

Source: Facility

Link to web page

http://www.fraserhealth.ca/find-us/residential-care-facilities/residential-care---surrey,-white-rock/morgan-place



Mount Cartier Court (Queen Victoria Hospital) QUICK FACTS as of January 2017

See the residential care survey results for this facility – https://surveybcseniors.org/carehomeresults/mount-cartier-court-queen-victoria-hospital-iha/

| Facility | Mount Cartier Court (Queen Victoria Hospital) | | | | | |
|----------------------------------|---|--|---|--|--|--|
| Health authority | Interior Health | Regulation/ Legislation | Community Care & Assisted Living Act | | | |
| Street address | 1200 Newlands Rd | Accredited | 3 | | | |
| City/postal code | Revelstoke, BC V0E 2S1 | (Expiry date) | Yes (Sep 2015) | | | |
| Phone number | (250) 837-2131 | Accreditation status | Commendation | | | |
| Operator (name) | Interior Health | Contact for | Manager | | | |
| Opened | 2006 | complaints | | | | |
| Councils | Separate & Combined Resident & Family Councils | Phone number of complaint contact | (250) 814-2224 | | | |
| | a ranning Councils | Current language(s) | English, translators available | | | |
| Meetings held | Regular Schedule | spoken by staff | | | | |
| Food services provided by: | Operator | Visitor parking (cost) | Yes (no fee) | | | |
| Food prepared and cooked on site | Yes | Personal spending account (comfort fund) | Yes | | | |

| Funding | |
|--|------|
| Funded nursing care hours per resident per day | 3.06 |
| Funded Allied Health hours per resident per day | 0.39 |
| Total 2015/16 funded direct care hours per resident per day | 3.45 |

Source: Health Authority

| Beds & Rooms | | | | | |
|---|----------|----------------------|----------|--|--|
| Beds* | Quantity | Room Configuration** | Quantity | | |
| Private beds (not publicly funded) | 0 | Private rooms | 38 | | |
| Publicly funded beds (short- and long-term) | 44 | Semi-private rooms | 6 | | |
| Total beds | 44 | Multi-person rooms | 0 | | |

Mount Cartier Court (Queen Victoria Hospital) QUICK FACTS continued

| Licensing (as of Dec 7, 2016) | | | | | | | | |
|-----------------------------------|-----------------|-----------------|----------------------|---|-----------------|-----------------|----------------------|--|
| Date of last licensing inspection | | 28 Sep | o 2016 | Reason for licensing inspection | | Monit | toring | |
| Complaints 2 | 015-16 | Quantity | | Complaints 2015- | | Qua | ntity | |
| Number of licensing complaints | | 0 | | Number substantiated licensing complaints | | aints 0 | | |
| Incidents 2015-16 | Total Number | Per 100 beds | BC Avg / 100 beds | | Total Number | Per 100 beds | BC Avg / 100 beds | |
| Disease outbreak or occurrence | 1 | 2.3 | 0.7 | Medication error with adverse event | 0 | 0.0 | 0.2 | |
| Abuse/neglect | 1 | 2.3 | 1.0 | Missing or wandering person | 1 | 2.3 | 1.6 | |
| Fall with injury/Adverse event | 4 | 9.1 | 11.9 | Other injury | 1 | 2.3 | 1.6 | |
| Food or other poisoning | 0 | 0.0 | 0.1 | Aggression between persons in care | 0 | 0.0 | 1.5 | |

Source: Health Authority

| Care Services & Quality (Oct 1, 2015-Sept 30, 2016) | Facility | BC Avg |
|---|----------|--------|
| % of residents receiving physical therapy | 0.6% | 13.2% |
| % of residents receiving recreation therapy | 60.9% | 27.9% |
| % of residents receiving occupational therapy | 0.0%* | 7.6% |
| % of residents diagnosed with depression | 20.4% | 23.9% |
| % of residents receiving depression medication | 51.5% | 47.8% |
| Taken antipsychotics without a diagnosis of psychosis | 31.3% | 26.9% |
| Daily physical restraints | 5.3% | 9.1% |

Source: Canadian Institute for Health Information; * Zero indicates service is either not provided, or facility is not reporting data.

| Facility Fees for Extra Services | | | | | | |
|---------------------------------------|----------|-----------------------------------|-----------------------------------|--|--|--|
| Service | Included | Service | Included | | | |
| Personal cable monthly service | No | Personal internet monthly service | No | | | |
| Personal telephone monthly service | No | Other fees | Clothing labeling, ID bracelet | | | |

Source: Facility

Link to web page

 $https://www.interiorhealth.ca/FindUs/_layouts/FindUs/service.aspx?svcloc=Mt.\%20 Cartier\%20 Court$



See the residential care survey results for this facility – https://surveybcseniors.org/carehomeresults/mount-ida-mews-iha/

| Facility | Mount Ida Mews | | | | | |
|----------------------------------|--|--|--|--|--|--|
| Health authority | Interior Health | Regulation/ Legislation | Community Care & Assisted Living Act | | | |
| Street address | 100 5th Avenue | Accredited | , and the second | | | |
| City/postal code | Salmon Arm, BC V1E 4H4 | (Expiry date) | Info not available | | | |
| Phone number | (778) 484-5415 | Accreditation status | Info not available | | | |
| Operator (name) | InSite Housing & Hospitality & Health Services Inc. | Contact for complaints | Info not available | | | |
| Opened | 2012 | Phone number of complaint contact | Info not available | | | |
| Councils | Info not available | Compart language (a) | | | | |
| Meetings held | Info not available | Current language(s) spoken by staff | Info not available | | | |
| Food services provided by: | Info not available | Visitor parking (cost) | Info not available | | | |
| Food prepared and cooked on site | Info not available | Personal spending account (comfort fund) | Info not available | | | |

| Funding | |
|--|------|
| Funded nursing care hours per resident per day | 2.80 |
| Funded Allied Health hours per resident per day | 0.35 |
| Total 2015/16 funded direct care hours per resident per day | 3.15 |

Source: Health Authority

| Beds & Rooms | | | | | | |
|---|----------|----------------------|-----------------------|--|--|--|
| Beds* | Quantity | Room Configuration** | Quantity | | | |
| Private beds (not publicly funded) | 1 | Private rooms | Info not available | | | |
| Publicly funded beds (short- and long-term) | 71 | Semi-private rooms | Info not available | | | |
| Total beds | 72 | Multi-person rooms | Info not available | | | |

Mount Ida Mews QUICK FACTS continued

| Licensing (as of Dec 7, 2016) | | | | | | | | |
|-----------------------------------|-----------------|-----------------|----------------------|-------------------------------------|-----------------|-----------------|----------------------|--|
| Date of last licensing inspection | | 07 Mar 2016 | | Reason for licensing inspection | | Monitoring | | |
| Complaints 2015-16 | | Quantity | | Complaints 2 | 015-16 | Quantity | | |
| Number of licensing complaints | | 2 | 2 | Number substantiated licensing com | olaints | (|) | |
| Incidents 2015-16 | Total Number | Per 100 beds | BC Avg / 100 beds | | Total Number | Per 100 beds | BC Avg / 100 beds | |
| Disease outbreak or occurrence | 0 | 0.0 | 0.7 | Medication error with adverse event | 0 | 0.0 | 0.2 | |
| Abuse/neglect | 0 | 0.0 | 1.0 | Missing or wandering person | 0 | 0.0 | 1.6 | |
| Fall with injury/Adverse event | 20 | 27.8 | 11.9 | Other injury | 6 | 8.3 | 1.6 | |
| Food or other poisoning | 1 | 1.4 | 0.1 | Aggression between persons in care | 2 | 2.8 | 1.5 | |

Source: Health Authority

| Care Services & Quality (Oct 1, 2015-Sept 30, 2016) | Facility | BC Avg |
|---|----------|--------|
| % of residents receiving physical therapy | 33.9% | 13.2% |
| % of residents receiving recreation therapy | 45.8% | 27.9% |
| % of residents receiving occupational therapy | 4.9% | 7.6% |
| % of residents diagnosed with depression | 25.0% | 23.9% |
| % of residents receiving depression medication | 50.0% | 47.8% |
| Taken antipsychotics without a diagnosis of psychosis | 33.4% | 26.9% |
| Daily physical restraints | 24.5% | 9.1% |

Source: Canadian Institute for Health Information

| Facility Fees for Extra Services | | | | | | | |
|------------------------------------|----------|-----------------------------------|----------|--|--|--|--|
| Service | Included | Service | Included | | | | |
| Personal cable monthly service | N/A | Personal internet monthly service | N/A | | | | |
| Personal telephone monthly service | N/A | Other fees | | | | | |

Source: Facility

Link to web page

https://www.insiteseniorcare.com/about-our-communities/mount-ida-mews-salmon-arm/



See the residential care survey results for this facility – https://surveybcseniors.org/carehomeresults/mount-st-joseph-hospital-vcha/

| Facility | Mount St Joseph Hospital | | | | | | |
|----------------------------------|---|--|---|--|--|--|--|
| Health authority | Vancouver Coastal | Regulation/ Legislation | Hospital Act | | | | |
| Street address | 3080 Prince Edward | Accredited | V (N 2016) | | | | |
| City/postal code | Vancouver, BC V5T 3N4 | (Expiry date) | Yes (Nov 2016) | | | | |
| Phone number | (604) 874-1141 | Accreditation status | Exemplary | | | | |
| Operator (name) | Providence Health Care | Contact for | Clinical Nurse Leader / Social Worker / Operations Leader/ Resident Relation Leader | | | | |
| Opened | 2004 | complaints | | | | | |
| Councils | Resident & Combined Resident & Family Councils | Phone number of complaint contact | (604) 877-8520 / (604) 877-8541 / (604) 877-8542 / (604) 806-8264 | | | | |
| Meetings held | Regular Schedule | Current language(s) spoken by staff | English, Tagalog, Punjabi, Hindi, Cantonese, Mandarin, Polish | | | | |
| Food services provided by: | Outside Contractor | Visitor parking (cost) | Yes (fee charged) Yes | | | | |
| Food prepared and cooked on site | Yes | Personal spending account (comfort fund) | | | | | |

| Funding | | | | | |
|--|------|--|--|--|--|
| Funded nursing care hours per resident per day | 2.88 | | | | |
| Funded Allied Health hours per resident per day | 0.28 | | | | |
| Total 2015/16 funded direct care hours per resident per day | 3.16 | | | | |

Source: Health Authority

| 951 Murray St. Box 249 | | | | | | | |
|---|----------|----------------------|----------|--|--|--|--|
| Beds* | Quantity | Room Configuration** | Quantity | | | | |
| Private beds (not publicly funded) | 0 | Private rooms | 16 | | | | |
| Publicly funded beds (short- and long-term) | 99 | Semi-private rooms | 8 | | | | |
| Total beds | 99 | Multi-person rooms | 17 | | | | |

Mount St Joseph Hospital QUICK FACTS continued

| Licensing (as of Dec 7, 2016) | | | | | | | | |
|-----------------------------------|-----------------|-----------------------|----------------------|---|-----------------|-----------------------|----------------------|--|
| Date of last licensing inspection | | | r 2016 | Reason for licensing inspection | | Follow-up | | |
| Complaints 2015-16 | | Quantity | | Complaints 2 | 015-16 | Quantity | | |
| Number of licensing complaints | | Info not available | | Number substantiated licensing complaints | | Info not available | | |
| Incidents 2015-16 | Total Number | Per 100 beds | BC Avg / 100 beds | | Total Number | Per 100 beds | BC Avg / 100 beds | |
| Disease outbreak or occurrence | 0 | 0.0 | 0.7 | Medication error with adverse event | 0 | 0.0 | 0.2 | |
| Abuse/neglect | 0 | 0.0 | 1.0 | Missing or wandering person | 0 | 0.0 | 1.6 | |
| Fall with injury/Adverse event | 6 | 6.1 | 11.9 | Other injury | 0 | 0.0 | 1.6 | |
| Food or other poisoning | 0 | 0.0 | 0.1 | Aggression between persons in care | 0 | 0.0 | 1.5 | |

Source: Health Authority

| Care Services & Quality (Oct 1, 2015-Sept 30, 2016) | Facility | BC Avg |
|---|----------|--------|
| % of residents receiving physical therapy | 72.5% | 13.2% |
| % of residents receiving recreation therapy | 8.0% | 27.9% |
| % of residents receiving occupational therapy | 76.3% | 7.6% |
| % of residents diagnosed with depression | 25.1% | 23.9% |
| % of residents receiving depression medication | 33.5% | 47.8% |
| Taken antipsychotics without a diagnosis of psychosis | 12.5% | 26.9% |
| Daily physical restraints | 1.6% | 9.1% |

Source: Canadian Institute for Health Information

| Facility Fees for Extra Services | | | | | | | |
|------------------------------------|----------|-----------------------------------|--------------------|--|--|--|--|
| Service | Included | Service | Included | | | | |
| Personal cable monthly service | No | Personal internet monthly service | No | | | | |
| Personal telephone monthly service | No | Other fees | Haircuts, podiatry | | | | |

Source: Facility

Link to web page

http://www.vch.ca/locations-and-services/find-health-services/residential-care/vancouver-residential-care/mount-st.-joseph-hospital/

http://www.providencehealthcare.org/hospitals-residences



See the residential care survey results for this facility – https://surveybcseniors.org/carehomeresults/mount-st-mary-hospital-island/

| Facility | Mount St. Mary Hospital | | | | |
|----------------------------------|--|--|---|--|--|
| Health authority | Vancouver Island | Regulation/ Legislation | Hospital Act | | |
| Street address | 861 Fairfield Rd. | Accredited | V (D 2016) | | |
| City/postal code | Victoria, BC V8V 5A9 | (Expiry date) | Yes (Dec 2016) | | |
| Phone number | (250) 480-3103 | Accreditation status | Exemplary | | |
| Operator (name) | Marie Esther Society | Contact for complaints | Director of Care | | |
| Opened | 2003 | Phone number of | (250) 400 2111 | | |
| Councils | Combined Resident & Family Councils | complaint contact Current language(s) | (250) 480-3111 German, Cantonese, French, | | |
| Meetings held | Regular Schedule | spoken by staff | Filipino, Polish, Cantonese, Spanish, Croatian, Japanese | | |
| Food services provided by: | Operator | Visitor parking (cost) | Yes (no fee) | | |
| Food prepared and cooked on site | Yes | Personal spending account (comfort fund) | Yes | | |

| Funding | |
|--|-----------------------|
| Funded nursing care hours per resident per day | Info not available |
| Funded Allied Health hours per resident per day | Info not available |
| Total 2015/16 funded direct care hours per resident per day | 3.26 |

Source: Health Authority

| Beds & Rooms | | | | | | |
|---|----------|----------------------|----------|--|--|--|
| Beds* | Quantity | Room Configuration** | Quantity | | | |
| Private beds (not publicly funded) | 0 | Private rooms | 184 | | | |
| Publicly funded beds (short- and long-term) | 200 | Semi-private rooms | 8 | | | |
| Total beds | 200 | Multi-person rooms | 0 | | | |

Mount St. Mary Hospital QUICK FACTS continued

| Licensing (as of Dec 7, 2016) | | | | | | | |
|-------------------------------|-----------------------|---------------------------------|-----------------------|--|--|--|--|
| Date of last inspection | 15 Mar 2016 | Reason for inspection | Routine | | | | |
| Incidents 2015-16 | Quantity | | | | | | |
| Serious adverse events | 4 | | | | | | |
| Complaints 2015-16 | Quantity | Complaints 2015-16 | Quantity | | | | |
| Number of complaints | Info not available | Number substantiated complaints | Info not available | | | | |

Source: Health Authority

| Care Services & Quality (Oct 1, 2015-Sept 30, 2016) | Facility | BC Avg |
|---|----------|--------|
| % of residents receiving physical therapy | 0.6% | 13.2% |
| % of residents receiving recreation therapy | 13.4% | 27.9% |
| % of residents receiving occupational therapy | 64.6% | 7.6% |
| % of residents diagnosed with depression | 26.9% | 23.9% |
| % of residents receiving depression medication | 58.3% | 47.8% |
| Taken antipsychotics without a diagnosis of psychosis | 23.4% | 26.9% |
| Daily physical restraints | 1.9% | 9.1% |

Source: Canadian Institute for Health Information

| Facility Fees for Extra Services | | | | | | |
|------------------------------------|----------|-----------------------------------|-------------------|--|--|--|
| Service | Included | Service | Included | | | |
| Personal cable monthly service | No | Personal internet monthly service | Yes | | | |
| Personal telephone monthly service | No | Other fees | Monthly admin fee | | | |

Source: Facility

Link to web page

http://www.viha.ca/hcc/residential/locations/mount_st_mary_hospital.htm

http://www.mtstmary.victoria.bc.ca/



Mountain Lake Seniors' Community Ltd. QUICK FACTS as of January 2017

See the residential care survey results for this facility – https://surveybcseniors.org/carehomeresults/mountain-lake-seniors-community-ltd-iha/

| Facility | Mountain Lake Seniors' Community Ltd. | | | | |
|----------------------------------|---------------------------------------|--|--|--|--|
| Health authority | Interior Health | Regulation/ Legislation | Community Care & Assisted Living Act | | |
| Street address | 908 11th St | Accredited | | | |
| City/postal code | Nelson, BC V1L 7A6 | (Expiry date) | Yes (May 2018) | | |
| Phone number | (250) 352-2600 | Accreditation status | Accredited | | |
| Operator (name) | Park Place Seniors Living Inc. | Contact for | Program Manager / Community Administrator | | |
| Opened | 2005 | complaints | | | |
| Councils | Separate & Combined Resident | Phone number of complaint contact | (250) 352-2600 ext 126 / (250) 352-2600 ext 103 | | |
| | & Family Councils | Current language(s) | English | | |
| Meetings held | Regular Schedule | spoken by staff | English | | |
| Food services provided by: | Operator | Visitor parking (cost) | Yes (no fee) | | |
| Food prepared and cooked on site | Yes | Personal spending account (comfort fund) | Yes | | |

| Funding | |
|--|------|
| Funded nursing care hours per resident per day | 2.80 |
| Funded Allied Health hours per resident per day | 0.35 |
| Total 2015/16 funded direct care hours per resident per day | 3.15 |

Source: Health Authority

| Beds & Rooms | | | | | |
|---|----------|----------------------|----------|--|--|
| Beds* | Quantity | Room Configuration** | Quantity | | |
| Private beds (not publicly funded) | 7 | Private rooms | 92 | | |
| Publicly funded beds (short- and long-term) | 85 | Semi-private rooms | 0 | | |
| Total beds | 92 | Multi-person rooms | 0 | | |

Mountain Lake Seniors' Community Ltd. QUICK FACTS continued

| Licensing (as of Dec 7, 2016) | | | | | | | | |
|-----------------------------------|-----------------|-----------------|----------------------|-------------------------------------|-----------------|-----------------|----------------------|--|
| Date of last licensing inspection | | 14 Ma | r 2016 | Reason for licensing inspection | | Follo | Follow-up | |
| Complaints 2015-16 | | Qua | ntity | Complaints 2 | 015-16 | Qua | ntity | |
| Number of licensing complaints | | (|) | Number substantiated licensing com | plaints | (|) | |
| Incidents 2015-16 | Total Number | Per 100 beds | BC Avg / 100 beds | | Total Number | Per 100 beds | BC Avg / 100 beds | |
| Disease outbreak or occurrence | 0 | 0.0 | 0.7 | Medication error with adverse event | 0 | 0.0 | 0.2 | |
| Abuse/neglect 0 | | 0.0 | 1.0 | Missing or wandering person | 0 | 0.0 | 1.6 | |
| Fall with injury/Adverse event 10 | | 10.9 | 11.9 | Other injury | 0 | 0.0 | 1.6 | |
| Food or other poisoning | 0 | 0.0 | 0.1 | Aggression between persons in care | 1 | 1.1 | 1.5 | |

Source: Health Authority

| Care Services & Quality (Oct 1, 2015-Sept 30, 2016) | Facility | BC Avg | |
|---|----------|--------|--|
| % of residents receiving physical therapy | 28.2% | 13.2% | |
| % of residents receiving recreation therapy | 0.0%* | 27.9% | |
| % of residents receiving occupational therapy | 0.0%* | 7.6% | |
| % of residents diagnosed with depression | 19.6% | 23.9% | |
| % of residents receiving depression medication | 50.8% | 47.8% | |
| Taken antipsychotics without a diagnosis of psychosis | 19.5% | 26.9% | |
| Daily physical restraints | 0.0%* | 9.1% | |

Source: Canadian Institute for Health Information; * Zero indicates service is either not provided, or facility is not reporting data.

| Facility Fees for Extra Services | | | | | | |
|------------------------------------|----------|-----------------------------------|----------|--|--|--|
| Service | Included | Service | Included | | | |
| Personal cable monthly service | No | Personal internet monthly service | No | | | |
| Personal telephone monthly service | No | Other fees | | | | |

Source: Facility

Link to web page

 $https://www.interiorhealth.ca/FindUs/_layouts/FindUs/service.aspx?svcloc=Mountain\%20Lake\%20\\ Seniors\%20Community$

http://www.parkplaceseniorsliving.com/mountain-lake



Mountain View Lodge (Lillooet Hosp HCtr) QUICK FACTS as of January 2017

See the residential care survey results for this facility – https://surveybcseniors.org/carehomeresults/mountain-view-lodge-lillooet-hosp-hctr-iha/

| Facility | Mountain View Lodge (Lillooet Hosp HCtr) | | | | | |
|----------------------------------|--|--|---|--|--|--|
| Health authority | Interior Health | Regulation/ Legislation | Community Care & Assisted Living Act | | | |
| Street address | 951 Murray St. Box 249 | Accredited | 5 | | | |
| City/postal code | Lillooet, BC V0K 1V0 | (Expiry date) | Yes (Oct 2019) | | | |
| Phone number | (250) 256-1312 | Accreditation status | Accredited | | | |
| Operator (name) | Interior Health | Contact for | Resident Care Coordinator | | | |
| Opened | 1980 | complaints | | | | |
| Councils | Combined Resident & Family Council | Phone number of complaint contact | (250) 256-1346 | | | |
| Meetings held | Regular Schedule | Current language(s) spoken by staff | English | | | |
| Food services provided by: | Operator | Visitor parking (cost) | Yes (no fee) | | | |
| Food prepared and cooked on site | No | Personal spending account (comfort fund) | Yes | | | |

| Funding | |
|--|------|
| Funded nursing care hours per resident per day | 2.90 |
| Funded Allied Health hours per resident per day | 0.45 |
| Total 2015/16 funded direct care hours per resident per day | 3.35 |

Source: Health Authority

| Beds & Rooms | | | | | | |
|---|----------|----------------------|----------|--|--|--|
| Beds* | Quantity | Room Configuration** | Quantity | | | |
| Private beds (not publicly funded) | 0 | Private rooms | 20 | | | |
| Publicly funded beds (short- and long-term) | 22 | Semi-private rooms | 1 | | | |
| Total beds | 22 | Multi-person rooms | 0 | | | |

Mountain View Lodge (Lillooet Hosp HCtr) QUICK FACTS continued

| Licensing (as of Dec 7, 2016) | | | | | | | | |
|-----------------------------------|-----------------|-----------------|----------------------|-------------------------------------|-----------------|-----------------|----------------------|--|
| Date of last licensing inspection | | | y 2016 | Reason for licensing inspection | | Monit | toring | |
| Complaints 2015-16 | | Quantity | | Complaints 2 | 015-16 | Qua | ntity | |
| Number of licensing complaints | | (|) | Number substantiated licensing com | plaints | (| 0 | |
| Incidents 2015-16 | Total Number | Per 100 beds | BC Avg / 100 beds | | Total Number | Per 100 beds | BC Avg / 100 beds | |
| Disease outbreak or occurrence | 1 | 4.5 | 0.7 | Medication error with adverse event | 0 | 0.0 | 0.2 | |
| Abuse/neglect | 0 | 0.0 | 1.0 | Missing or wandering person | 0 | 0.0 | 1.6 | |
| Fall with injury/Adverse event | 4 | 18.2 | 11.9 | Other injury | 0 | 0.0 | 1.6 | |
| Food or other poisoning | 0 | 0.0 | 0.1 | Aggression between persons in care | 1 | 4.5 | 1.5 | |

Source: Health Authority

| Care Services & Quality (Oct 1, 2015-Sept 30, 2016) | Facility | BC Avg |
|---|----------|--------|
| % of residents receiving physical therapy | 30.8% | 13.2% |
| % of residents receiving recreation therapy | 3.4% | 27.9% |
| % of residents receiving occupational therapy | 0.0%* | 7.6% |
| % of residents diagnosed with depression | 35.6% | 23.9% |
| % of residents receiving depression medication | 56.3% | 47.8% |
| Taken antipsychotics without a diagnosis of psychosis | 20.7% | 26.9% |
| Daily physical restraints | 3.3% | 9.1% |

Source: Canadian Institute for Health Information; * Zero indicates service is either not provided, or facility is not reporting data.

| Facility Fees for Extra Services | | | | | | | |
|------------------------------------|----------|-----------------------------------|----------|--|--|--|--|
| Service | Included | Service | Included | | | | |
| Personal cable monthly service | No | Personal internet monthly service | No | | | | |
| Personal telephone monthly service | No | Other fees | | | | | |

Source: Facility

Link to web page

https://www.interiorhealth.ca/FindUs/_layouts/FindUs/service.aspx?svcloc=Mountain%20View%20Lodge



Mountain View Manor at Delta Hospital QUICK FACTS as of January 2017

See the residential care survey results for this facility – https://surveybcseniors.org/carehomeresults/mountain-view-manor-at-delta-hospital-fha/

| Facility | Mountain View Manor at Delta Hospital | | | | | | |
|----------------------------------|---------------------------------------|--|---|--|--|--|--|
| Health authority | Fraser Health | Regulation/ Legislation | Hospital Act | | | | |
| Street address | 5800 Mountainview | Accredited | Yes (Oct 2018) | | | | |
| City/postal code | Delta, BC V4K 3V6 | (Expiry date) | 105 (0 66 20 10) | | | | |
| Phone number | (604) 946-1121 | Accreditation status | Accredited | | | | |
| Operator (name) | Fraser Health | Contact for complaints | Manager / Resident Care Coordinator | | | | |
| Opened | Info not available | Phone number of complaint contact | (604) 946-1121 ext 783299 | | | | |
| Councils | Separate Resident & Family | | Portuguese, English, Italian, | | | | |
| Meetings held | Regular Schedule | Current language(s) spoken by staff | Mandarin, Cantonese, Punjabi, German, Dutch, Tagalog | | | | |
| Food services provided by: | Operator | Visitor parking (cost) | Yes (no fee) | | | | |
| Food prepared and cooked on site | Yes | Personal spending account (comfort fund) | Yes | | | | |

| Funding | | | | | |
|--|------|--|--|--|--|
| Funded nursing care hours per resident per day | 3.12 | | | | |
| Funded Allied Health hours per resident per day | 0.37 | | | | |
| Total 2015/16 funded direct care hours per resident per day | 3.49 | | | | |

Source: Health Authority

| Beds & Rooms | | | | | | |
|---|----------|----------------------|----------|--|--|--|
| Beds* | Quantity | Room Configuration** | Quantity | | | |
| Private beds (not publicly funded) | 0 | Private rooms | 12 | | | |
| Publicly funded beds (short- and long-term) | 92 | Semi-private rooms | 4 | | | |
| Total beds | 92 | Multi-person rooms | 18 | | | |

Mountain View Manor at Delta Hospital QUICK FACTS continued

| Licensing (as of Dec 7, 2016) | | | | | | | | |
|-----------------------------------|-----------------|-----------------|----------------------|-------------------------------------|-----------------|-----------------|----------------------|--|
| Date of last licensing inspection | | | า 2016 | Reason for licensing inspection | | Monit | toring | |
| Complaints 2015-16 | | Quantity | | Complaints 2 | 015-16 | Qua | ntity | |
| Number of licensing complaints | | (|) | Number substantiated licensing com | olaints | (|) | |
| Incidents 2015-16 | Total Number | Per 100 beds | BC Avg / 100 beds | | Total Number | Per 100 beds | BC Avg / 100 beds | |
| Disease outbreak or occurrence | 0 | 0.0 | 0.7 | Medication error with adverse event | 0 | 0.0 | 0.2 | |
| Abuse/neglect | 1 | 1.1 | 1.0 | Missing or wandering person | 1 | 1.1 | 1.6 | |
| Fall with injury/Adverse event | 4 | 4.3 | 11.9 | Other injury | 0 | 0.0 | 1.6 | |
| Food or other poisoning | 0 | 0.0 | 0.1 | Aggression between persons in care | 0 | 0.0 | 1.5 | |

Source: Health Authority

| Care Services & Quality (Oct 1, 2015-Sept 30, 2016) | Facility | BC Avg |
|---|----------|--------|
| % of residents receiving physical therapy | 23.0% | 13.2% |
| % of residents receiving recreation therapy | 82.0% | 27.9% |
| % of residents receiving occupational therapy | 3.1% | 7.6% |
| % of residents diagnosed with depression | 11.1% | 23.9% |
| % of residents receiving depression medication | 43.2% | 47.8% |
| Taken antipsychotics without a diagnosis of psychosis | 26.1% | 26.9% |
| Daily physical restraints | 12.5% | 9.1% |

Source: Canadian Institute for Health Information

| Facility Fees for Extra Services | | | | | | | |
|------------------------------------|----------|-----------------------------------|----------|--|--|--|--|
| Service | Included | Service | Included | | | | |
| Personal cable monthly service | Yes | Personal internet monthly service | Yes | | | | |
| Personal telephone monthly service | Yes | Other fees | | | | | |

Source: Facility

Link to web page

http://www.fraserhealth.ca/find-us/residential-care-facilities/residential-care---delta/mountain-view-manor

Mountainview Lodge – Kitimat General Hospital QUICK FACTS as of January 2017

See the residential care survey results for this facility – https://surveybcseniors.org/carehomeresults/mountainview-lodge-kitimat-general-hospital-nha/

| Facility | Mountainview Lodge – Kitimat General Hospital | | | | | | |
|----------------------------------|---|--|---|--|--|--|--|
| Health authority | Northern Health | Regulation/ Legislation | Hospital Act | | | | |
| Street address | 920 Lahakas Blvd. | Accredited | | | | | |
| City/postal code | Kitimat, BC V8C 2S3 | (Expiry date) | Yes (Jun 2018) | | | | |
| Phone number | (250) 632-8357 | Accreditation status | Accredited | | | | |
| Operator (name) | Northern Health | Contact for | Linda Tendland – Care Coordinator (250) 632-8337 | | | | |
| Opened | 2002 | complaints | | | | | |
| Councils | Separate & Combined Resident & Family Councils | Phone number of complaint contact | | | | | |
| | & Family Councils | Current language(s) | English, Portuguese, | | | | |
| Meetings held | Regular Schedule | spoken by staff | Tagalog, Punjabi | | | | |
| Food services provided by: | Operator | Visitor parking (cost) | Yes (no fee) Yes | | | | |
| Food prepared and cooked on site | No | Personal spending account (comfort fund) | | | | | |

| Funding | | | | | |
|--|-----------------------|--|--|--|--|
| Funded nursing care hours per resident per day | 2.94 | | | | |
| Funded Allied Health hours per resident per day | Info not available | | | | |
| Total 2015/16 funded direct care hours per resident per day | 3.10 | | | | |

Source: Health Authority

| Beds & Rooms | | | | | | |
|---|----------|----------------------|----------|--|--|--|
| Beds* | Quantity | Room Configuration** | Quantity | | | |
| Private beds (not publicly funded) | 0 | Private rooms | 32 | | | |
| Publicly funded beds (short- and long-term) | 36 | Semi-private rooms | 2 | | | |
| Total beds | 36 | Multi-person rooms | 0 | | | |

Mountainview Lodge – Kitimat General Hospital QUICK FACTS continued

| Licensing (as of Dec 7, 2016) | | | | | | | | |
|-----------------------------------|-----------------|-----------------------|----------------------|---|-----------------|-----------------------|----------------------|--|
| Date of last licensing inspection | | | o 2016 | Reason for licensing inspection | | Follow-up | | |
| Complaints 2015-16 | | Quantity | | Complaints 2 | 015-16 | Quantity | | |
| Number of licensing complaints | | Info not available | | Number substantiated licensing complaints | | Info not available | | |
| Incidents 2015-16 | Total Number | Per 100 beds | BC Avg / 100 beds | | Total Number | Per 100 beds | BC Avg / 100 beds | |
| Disease outbreak or occurrence | 1 | 2.8 | 0.7 | Medication error with adverse event | 0 | 0.0 | 0.2 | |
| Abuse/neglect | 4 | 11.1 | 1.0 | Missing or wandering person | 0 | 0.0 | 1.6 | |
| Fall with injury/Adverse event | 1 | 2.8 | 11.9 | Other injury | 0 | 0.0 | 1.6 | |
| Food or other poisoning | 0 | 0.0 | 0.1 | Aggression between persons in care | 0 | 0.0 | 1.5 | |

Source: Health Authority

| Care Services & Quality (Oct 1, 2015-Sept 30, 2016) | Facility | BC Avg |
|---|----------|--------|
| % of residents receiving physical therapy | 1.2% | 13.2% |
| % of residents receiving recreation therapy | 3.3% | 27.9% |
| % of residents receiving occupational therapy | 0.0%* | 7.6% |
| % of residents diagnosed with depression | 44.6% | 23.9% |
| % of residents receiving depression medication | 52.3% | 47.8% |
| Taken antipsychotics without a diagnosis of psychosis | 36.0% | 26.9% |
| Daily physical restraints | 9.7% | 9.1% |

Source: Canadian Institute for Health Information; * Zero indicates service is either not provided, or facility is not reporting data.

| Facility Fees for Extra Services | | | | | | | |
|------------------------------------|----------|-----------------------------------|------------------------|--|--|--|--|
| Service | Included | Service | Included | | | | |
| Personal cable monthly service | No | Personal internet monthly service | Yes | | | | |
| Personal telephone monthly service | No | Other fees | Clothing labelling fee | | | | |

Source: Facility

Link to web page

https://northernhealth.ca/Your Health/Home and Community Care/Home and Community Care/Fervices/Residential Care/Residential Care/Facilities. as px # 12880434-kitimat-mountain view-lodge



See the residential care survey results for this facility – https://surveybcseniors.org/carehomeresults/mountainview-village-iha/

| Facility | Mountainview Village | | | | | | |
|----------------------------------|----------------------------|--|---|--|--|--|--|
| Health authority | Interior Health | Regulation/ Legislation | Community Care & Assisted Living Act | | | | |
| Street address | 1540 K.L.O. Road | Accredited | | | | | |
| City/postal code | Kelowna, BC V1W 3P6 | (Expiry date) | Yes (Nov 2020) | | | | |
| Phone number | (250) 762-2192 | Accreditation status | Commendation | | | | |
| Operator (name) | The Good Samaritan Society | Contact for complaints | Site Manager | | | | |
| Opened | 2007 | Phone number of | (250) 717-4022 | | | | |
| Councils | Combined Resident & Family | complaint contact | | | | | |
| Meetings held | Regular Schedule | Current language(s) spoken by staff | English, Filipino | | | | |
| Food services provided by: | Operator | Visitor parking (cost) | Yes (no fee) | | | | |
| Food prepared and cooked on site | Yes | Personal spending account (comfort fund) | Yes | | | | |

| Funding | |
|--|------|
| Funded nursing care hours per resident per day | 2.80 |
| Funded Allied Health hours per resident per day | 0.35 |
| Total 2015/16 funded direct care hours per resident per day | 3.15 |

Source: Health Authority

| Beds & Rooms | | | | | | |
|---|----------|----------------------|----------|--|--|--|
| Beds* | Quantity | Room Configuration** | Quantity | | | |
| Private beds (not publicly funded) | 0 | Private rooms | 90 | | | |
| Publicly funded beds (short- and long-term) | 90 | Semi-private rooms | 0 | | | |
| Total beds | 90 | Multi-person rooms | 0 | | | |

Mountainview Village QUICK FACTS continued

| Licensing (as of Dec 7, 2016) | | | | | | | | |
|-----------------------------------|-----------------|-----------------|----------------------|-------------------------------------|-----------------|-----------------|----------------------|--|
| Date of last licensing inspection | | | t 2016 | Reason for licensing inspection | | Rou | tine | |
| Complaints 2015-16 C | | Qua | ntity | Complaints 2 | 015-16 | Qua | ntity | |
| Number of licensing complaints | | Ġ | 9 | Number substantiated licensing com | plaints | 3 | 3 | |
| Incidents 2015-16 | Total Number | Per 100 beds | BC Avg / 100 beds | | Total Number | Per 100 beds | BC Avg / 100 beds | |
| Disease outbreak or occurrence | 0 | 0.0 | 0.7 | Medication error with adverse event | 1 | 1.1 | 0.2 | |
| Abuse/neglect | 5 | 5.6 | 1.0 | Missing or wandering person | 5 | 5.6 | 1.6 | |
| Fall with injury/Adverse event | 11 | 12.2 | 11.9 | Other injury | 2 | 2.2 | 1.6 | |
| Food or other poisoning | 1 | 1.1 | 0.1 | Aggression between persons in care | 1 | 1.1 | 1.5 | |

Source: Health Authority

| Care Services & Quality (Oct 1, 2015-Sept 30, 2016) | Facility | BC Avg |
|---|----------|--------|
| % of residents receiving physical therapy | 3.6% | 13.2% |
| % of residents receiving recreation therapy | 9.8% | 27.9% |
| % of residents receiving occupational therapy | 1.1% | 7.6% |
| % of residents diagnosed with depression | 25.5% | 23.9% |
| % of residents receiving depression medication | 54.1% | 47.8% |
| Taken antipsychotics without a diagnosis of psychosis | 30.4% | 26.9% |
| Daily physical restraints | 13.2% | 9.1% |

Source: Canadian Institute for Health Information

| Facility Fees for Extra Services | | | | | | | |
|------------------------------------|----------|-----------------------------------|----------|--|--|--|--|
| Service | Included | Service | Included | | | | |
| Personal cable monthly service | No | Personal internet monthly service | No | | | | |
| Personal telephone monthly service | No | Other fees | | | | | |

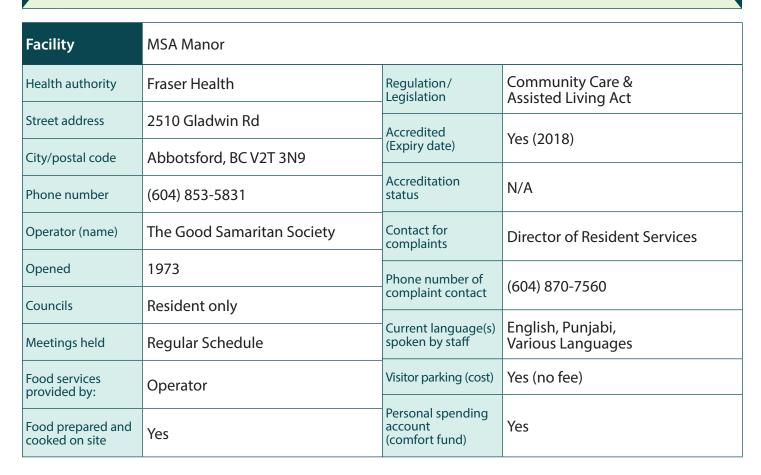
Source: Facility

Link to web page

https://www.interiorhealth.ca/FindUs/_layouts/FindUs/service.aspx?svcloc=Mountainview%20Village



See the residential care survey results for this facility – https://surveybcseniors.org/carehomeresults/msa-manor-fha/



| Funding | |
|--|------|
| Funded nursing care hours per resident per day | 2.43 |
| Funded Allied Health hours per resident per day | 0.29 |
| Total 2015/16 funded direct care hours per resident per day | 2.72 |

Source: Health Authority

| Beds & Rooms | | | | |
|---|----------|----------------------|----------|--|
| Beds* | Quantity | Room Configuration** | Quantity | |
| Private beds (not publicly funded) | 0 | Private rooms | 34 | |
| Publicly funded beds (short- and long-term) | 34 | Semi-private rooms | 0 | |
| Total beds | 34 | Multi-person rooms | 0 | |

MSA Manor QUICK FACTS continued

| Licensing (as of Dec 7, 2016) | | | | | | | |
|-----------------------------------|--|-----------------|----------------------|-------------------------------------|-----------------|-----------------|----------------------|
| Date of last licensing inspection | | 04 Oc | t 2016 | Reason for licensing inspection | | Rou | tine |
| Complaints 2 | 015-16 | Qua | ntity | Complaints 2 | 015-16 | Qua | ntity |
| Number of licensing complaints | ts Number substantiated licensing complaints | | 1 | | | | |
| Incidents 2015-16 | Total Number | Per 100 beds | BC Avg / 100 beds | | Total Number | Per 100 beds | BC Avg / 100 beds |
| Disease outbreak or occurrence | 0 | 0.0 | 0.7 | Medication error with adverse event | 0 | 0.0 | 0.2 |
| Abuse/neglect | 0 | 0.0 | 1.0 | Missing or wandering person | 0 | 0.0 | 1.6 |
| Fall with injury/Adverse event | 6 | 17.6 | 11.9 | Other injury | 0 | 0.0 | 1.6 |
| Food or other poisoning | 0 | 0.0 | 0.1 | Aggression between persons in care | 0 | 0.0 | 1.5 |

Source: Health Authority

| Care Services & Quality (Oct 1, 2015-Sept 30, 2016) | Facility | BC Avg |
|---|----------|--------|
| % of residents receiving physical therapy | 8.5% | 13.2% |
| % of residents receiving recreation therapy | 75.6% | 27.9% |
| % of residents receiving occupational therapy | 4.1% | 7.6% |
| % of residents diagnosed with depression | 25.7% | 23.9% |
| % of residents receiving depression medication | 64.0% | 47.8% |
| Taken antipsychotics without a diagnosis of psychosis | 42.2% | 26.9% |
| Daily physical restraints | 0.0%* | 9.1% |

Source: Canadian Institute for Health Information; * Zero indicates service is either not provided, or facility is not reporting data.

| Facility Fees for Extra Services | | | | |
|------------------------------------|----------|-----------------------------------|----------|--|
| Service | Included | Service | Included | |
| Personal cable monthly service | No | Personal internet monthly service | No | |
| Personal telephone monthly service | No | Other fees | | |

Source: Facility

Link to web page

http://www.fraserhealth.ca/find-us/residential-care-facilities/residential-care---abbotsford-and-mission/msa-manor

http://maplewood.bc.ca/care-services/



See the residential care survey results for this facility – https://surveybcseniors.org/carehomeresults/mt-tolmie-hospital-island/



| Funding | |
|--|------|
| Funded nursing care hours per resident per day | 2.90 |
| Funded Allied Health hours per resident per day | 0.28 |
| Total 2015/16 funded direct care hours per resident per day | 3.18 |

Source: Health Authority

| Beds & Rooms | | | | |
|---|----------|----------------------|----------|--|
| Beds* | Quantity | Room Configuration** | Quantity | |
| Private beds (not publicly funded) | 0 | Private rooms | 8 | |
| Publicly funded beds (short- and long-term) | 72 | Semi-private rooms | 14 | |
| Total beds | 72 | Multi-person rooms | 9 | |

Mt Tolmie Hospital QUICK FACTS continued

| Licensing (as of Dec 7, 2016) | | | | | | |
|-------------------------------|-----------------------|---------------------------------|-----------------------|--|--|--|
| Date of last inspection | 04 Oct 2016 | Reason for inspection | Routine | | | |
| Incidents 2015-1 | Quantity | | | | | |
| Serious adverse events | 1 | | | | | |
| Complaints 2015-1 | Quantity | Complaints 2015-16 | Quantity | | | |
| Number of complaints | Info not available | Number substantiated complaints | Info not available | | | |

Source: Health Authority

| Care Services & Quality (Oct 1, 2015-Sept 30, 2016) | Facility | BC Avg |
|---|----------|--------|
| % of residents receiving physical therapy | 0.0%* | 13.2% |
| % of residents receiving recreation therapy | 43.2% | 27.9% |
| % of residents receiving occupational therapy | 28.7% | 7.6% |
| % of residents diagnosed with depression | 27.0% | 23.9% |
| % of residents receiving depression medication | 43.8% | 47.8% |
| Taken antipsychotics without a diagnosis of psychosis | 22.1% | 26.9% |
| Daily physical restraints | 1.4% | 9.1% |

Source: Canadian Institute for Health Information; * Zero indicates service is either not provided, or facility is not reporting data.

| Facility Fees for Extra Services | | | | |
|------------------------------------|----------|-----------------------------------|----------|--|
| Service | Included | Service | Included | |
| Personal cable monthly service | No | Personal internet monthly service | No | |
| Personal telephone monthly service | No | Other fees | | |

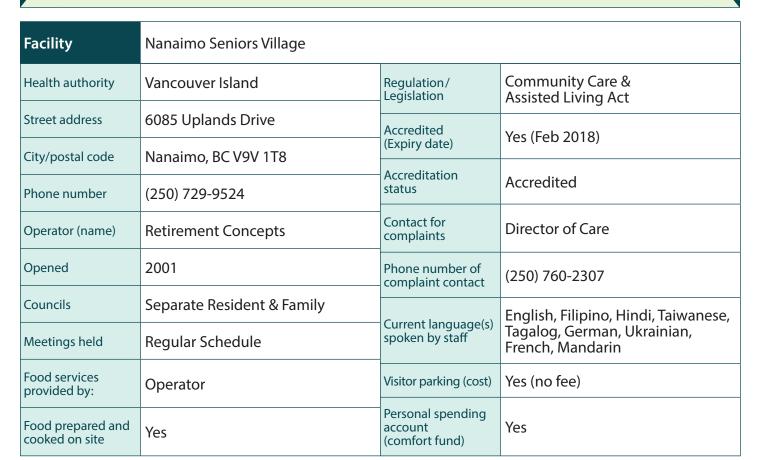
Source: Facility

Link to web page

http://www.viha.ca/hcc/residential/locations/mount_tolmie.htm

Nanaimo Seniors Village QUICK FACTS as of January 2017

See the residential care survey results for this facility – https://surveybcseniors.org/carehomeresults/nanaimo-seniors-village-island/



| Funding | |
|--|-----------------------|
| Funded nursing care hours per resident per day | Info not available |
| Funded Allied Health hours per resident per day | Info not available |
| Total 2015/16 funded direct care hours per resident per day | 3.11 |

Source: Health Authority

| Beds & Rooms | | | | |
|---|----------|----------------------|----------|--|
| Beds* | Quantity | Room Configuration** | Quantity | |
| Private beds (not publicly funded) | 20 | Private rooms | 150 | |
| Publicly funded beds (short- and long-term) | 130 | Semi-private rooms | 0 | |
| Total beds | 150 | Multi-person rooms | 0 | |

Nanaimo Seniors Village QUICK FACTS continued

| Licensing (as of Dec 7, 2016) | | | | | | | | |
|-----------------------------------|-----------------|-----------------|----------------------|---|-----------------|-----------------|----------------------|--|
| Date of last licensing inspection | | 25 No | v 2016 | Reason for licensing inspection | | Routine | | |
| Complaints 2 | 015-16 | Quantity | | Complaints 2 | 015-16 | Quantity | | |
| Number of licensing complaints | | Ġ | 9 | Number substantiated licensing complaints | | 5 | | |
| Incidents 2015-16 | Total Number | Per 100 beds | BC Avg / 100 beds | | Total Number | Per 100 beds | BC Avg / 100 beds | |
| Disease outbreak or occurrence | 0 | 0.0 | 0.7 | Medication error with adverse event | 0 | 0.0 | 0.2 | |
| Abuse/neglect | 1 | 0.7 | 1.0 | Missing or wandering person | 9 | 6.0 | 1.6 | |
| Fall with injury/Adverse event | 30 | 20.0 | 11.9 | Other injury | 0 | 0.0 | 1.6 | |
| Food or other poisoning | 0 | 0.0 | 0.1 | Aggression between persons in care | 18 | 12.0 | 1.5 | |

Source: Health Authority

| Care Services & Quality (Oct 1, 2015-Sept 30, 2016) | Facility | BC Avg |
|---|----------|--------|
| % of residents receiving physical therapy | 1.3% | 13.2% |
| % of residents receiving recreation therapy | 2.0% | 27.9% |
| % of residents receiving occupational therapy | 0.7% | 7.6% |
| % of residents diagnosed with depression | 24.7% | 23.9% |
| % of residents receiving depression medication | 44.0% | 47.8% |
| Taken antipsychotics without a diagnosis of psychosis | 30.8% | 26.9% |
| Daily physical restraints | 11.9% | 9.1% |

Source: Canadian Institute for Health Information

| Facility Fees for Extra Services | | | | | | | |
|---------------------------------------|----------|-----------------------------------|------------------------|--|--|--|--|
| Service | Included | Service | Included | | | | |
| Personal cable monthly service | No | Personal internet monthly service | No | | | | |
| Personal telephone monthly service | No | Other fees | Clothing labelling fee | | | | |

Source: Facility

Link to web page

http://www.viha.ca/hcc/residential/locations/nanaimo_seniors_village.htm

Nanaimo Traveller's Lodge QUICK FACTS as of January 2017

See the residential care survey results for this facility – https://surveybcseniors.org/com/carehomeresults/nanaimo-travellers-lodge-island/



| Facility | Nanaimo Traveller's Lodge | | |
|----------------------------------|----------------------------------|--|---|
| Health authority | Vancouver Island | Regulation/ Legislation | Community Care & Assisted Living Act |
| Street address | 1298 Nelson St | Accredited | Yes (May 2019) |
| City/postal code | Nanaimo, BC V9S 2K5 | (Expiry date) | Tes (May 2019) |
| Phone number | (250) 758-4676 | Accreditation status | Commendation |
| Operator (name) | Nanaimo Travellers Lodge Society | Contact for complaints | Director of Care / Finance Administrator |
| Opened | 1964 | Phone number of complaint contact | (250) 760-2630 / (250) 760-2644 |
| Councils | Separate Resident & Family | · | English, French, Tagalog, Punjabi, |
| Meetings held | Regular Schedule | Current language(s) spoken by staff | Korean, Spanish, Cantonese, Japanese, German |
| Food services provided by: | Operator | Visitor parking (cost) | Yes (no fee) |
| Food prepared and cooked on site | Yes | Personal spending account (comfort fund) | Yes |

| Funding | |
|--|-----------------------|
| Funded nursing care hours per resident per day | Info not available |
| Funded Allied Health hours per resident per day | Info not available |
| Total 2015/16 funded direct care hours per resident per day | 3.11 |

Source: Health Authority

| Beds & Rooms | | | |
|---|----------|----------------------|----------|
| Beds* | Quantity | Room Configuration** | Quantity |
| Private beds (not publicly funded) | 0 | Private rooms | 90 |
| Publicly funded beds (short- and long-term) | 90 | Semi-private rooms | 0 |
| Total beds | 90 | Multi-person rooms | 0 |

Nanaimo Traveller's Lodge QUICK FACTS continued

| Licensing (as of Dec 7, 2016) | | | | | | | | |
|-----------------------------------|-----------------|-----------------|----------------------|---|-----------------|-----------------|----------------------|--|
| Date of last licensing inspection | | 30 Sep | 2016 | Reason for licensing inspection | | Rou | tine | |
| Complaints 2 | 015-16 | Qua | ntity | Complaints 2 | 015-16 | Qua | ntity | |
| Number of licensing complaints | | | | Number substantiated licensing complaints | | | | |
| Incidents 2015-16 | Total Number | Per 100 beds | BC Avg / 100 beds | | Total Number | Per 100 beds | BC Avg / 100 beds | |
| Disease outbreak or occurrence | 1 | 1.1 | 0.7 | Medication error with adverse event | 0 | 0.0 | 0.2 | |
| Abuse/neglect | 0 | 0.0 | 1.0 | Missing or wandering person | 2 | 2.2 | 1.6 | |
| Fall with injury/Adverse event | 13 | 14.4 | 11.9 | Other injury | 0 | 0.0 | 1.6 | |
| Food or other poisoning | 0 | 0.0 | 0.1 | Aggression between persons in care | 17 | 18.9 | 1.5 | |

Source: Health Authority

| Care Services & Quality (Oct 1, 2015-Sept 30, 2016) | Facility | BC Avg |
|---|----------|--------|
| % of residents receiving physical therapy | 0.8% | 13.2% |
| % of residents receiving recreation therapy | 0.3% | 27.9% |
| % of residents receiving occupational therapy | 0.0%* | 7.6% |
| % of residents diagnosed with depression | 27.2% | 23.9% |
| % of residents receiving depression medication | 54.7% | 47.8% |
| Taken antipsychotics without a diagnosis of psychosis | 45.6% | 26.9% |
| Daily physical restraints | 20.7% | 9.1% |

Source: Canadian Institute for Health Information; * Zero indicates service is either not provided, or facility is not reporting data.

| Facility Fees for Extra Services | | | | | | | |
|------------------------------------|----------|-----------------------------------|------------------------|--|--|--|--|
| Service | Included | Service | Included | | | | |
| Personal cable monthly service | No | Personal internet monthly service | Yes | | | | |
| Personal telephone monthly service | No | Other fees | Clothing labelling fee | | | | |

Source: Facility

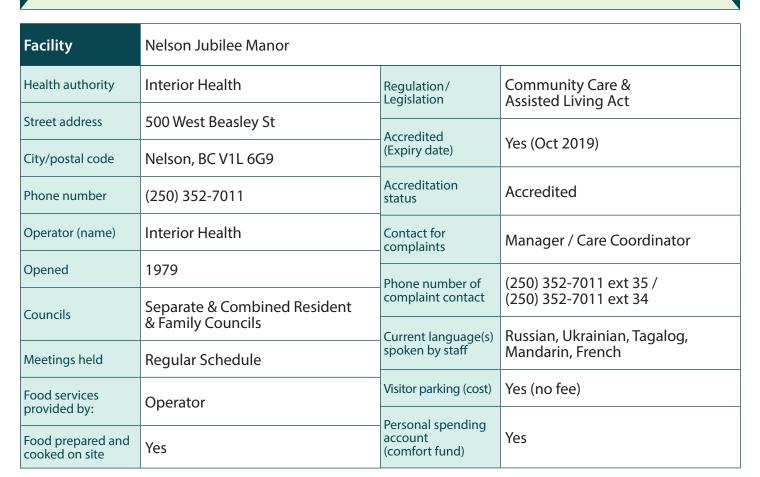
Link to web page

http://www.viha.ca/hcc/residential/locations/nanaimo_travellers_lodge.htm

http://www.nanaimotravellerslodge.com/



See the residential care survey results for this facility – https://surveybcseniors.org/carehomeresults/nelson-jubilee-manor-iha/



| Funding | |
|--|------|
| Funded nursing care hours per resident per day | 2.84 |
| Funded Allied Health hours per resident per day | 0.35 |
| Total 2015/16 funded direct care hours per resident per day | 3.19 |

Source: Health Authority

| Beds & Rooms | | | |
|---|----------|----------------------|----------|
| Beds* | Quantity | Room Configuration** | Quantity |
| Private beds (not publicly funded) | 0 | Private rooms | 39 |
| Publicly funded beds (short- and long-term) | 40 | Semi-private rooms | 0 |
| Total beds | 40 | Multi-person rooms | 0 |

Nelson Jubilee Manor QUICK FACTS continued

| Licensing (as of Dec 7, 2016) | | | | | | | | |
|-----------------------------------|-----------------|-----------------|----------------------|---|-----------------|-----------------|----------------------|--|
| Date of last licensing inspection | | 03 Fek | 2016 | Reason for licensing inspection | | Monit | toring | |
| Complaints 2 | 015-16 | Quantity | | Complaints 2 | 2015-16 | | ntity | |
| Number of licensing complaints | | (|) | Number substantiated licensing complaints | | 0 | | |
| Incidents 2015-16 | Total Number | Per 100 beds | BC Avg / 100 beds | | Total Number | Per 100 beds | BC Avg / 100 beds | |
| Disease outbreak or occurrence | 2 | 5.0 | 0.7 | Medication error with adverse event | 0 | 0.0 | 0.2 | |
| Abuse/neglect | 0 | 0.0 | 1.0 | Missing or wandering person | 1 | 2.5 | 1.6 | |
| Fall with injury/Adverse event | 2 | 5.0 | 11.9 | Other injury | 0 | 0.0 | 1.6 | |
| Food or other poisoning | 0 | 0.0 | 0.1 | Aggression between persons in care | 0 | 0.0 | 1.5 | |

Source: Health Authority

| Care Services & Quality (Oct 1, 2015-Sept 30, 2016) | Facility | BC Avg |
|---|----------|--------|
| % of residents receiving physical therapy | 10.7% | 13.2% |
| % of residents receiving recreation therapy | 0.0%* | 27.9% |
| % of residents receiving occupational therapy | 7.5% | 7.6% |
| % of residents diagnosed with depression | 17.4% | 23.9% |
| % of residents receiving depression medication | 45.4% | 47.8% |
| Taken antipsychotics without a diagnosis of psychosis | 15.5% | 26.9% |
| Daily physical restraints | 9.0% | 9.1% |

Source: Canadian Institute for Health Information; * Zero indicates service is either not provided, or facility is not reporting data.

| Facility Fees for Extra Services | | | | | | |
|------------------------------------|----------|-----------------------------------|----------|--|--|--|
| Service | Included | Service | Included | | | |
| Personal cable monthly service | No | Personal internet monthly service | No | | | |
| Personal telephone monthly service | No | Other fees | | | | |

Link to web page

 $https://www.interiorhealth.ca/FindUs/_layouts/FindUs/service.aspx?svcloc=Nelson\%20Jubilee\%20Manorial for the control of the$

New Horizons Community of Care QUICK FACTS as of January 2017

See the residential care survey results for this facility – https://surveybcseniors.org/carehomeresults/new-horizons-community-of-care-island/



| Facility | New Horizons Community of Care | | | | | | |
|----------------------------------|---|--|--|--|--|--|--|
| Health authority | Vancouver Island | Regulation/ Legislation | Community Care & Assisted Living Act | | | | |
| Street address | 850 14th Avenue | | Noorsted Living Net | | | | |
| City/postal code | Campbell River, BC V9W 4H4 | Accredited (Expiry date) | Yes (May 2018) | | | | |
| Phone number | (250) 287-7166 | Accreditation status | Accredited | | | | |
| Operator (name) | New Horizons Care Centre Partnership | Contact for complaints | Site Leader / Director of Care | | | | |
| Opened | 2008 | Phone number of complaint contact | (250) 287-7166 ext 228 | | | | |
| Councils | Separate & Combined Resident & Family Councils | Current language(s) | English, French, Spanish, Filipino, | | | | |
| Meetings held | Regular Schedule | spoken by staff | Punjabi, Indonesian, Bosnian, German, Italian | | | | |
| Food services provided by: | Outside Contractor | Visitor parking (cost) | Yes (no fee) | | | | |
| Food prepared and cooked on site | Yes | Personal spending account (comfort fund) | Yes | | | | |

| Funding | |
|--|-----------------------|
| Funded nursing care hours per resident per day | Info not available |
| Funded Allied Health hours per resident per day | Info not available |
| Total 2015/16 funded direct care hours per resident per day | 3.15 |

Source: Health Authority

| Beds & Rooms | | | | | | |
|---|----------|----------------------|----------|--|--|--|
| Beds* | Quantity | Room Configuration** | Quantity | | | |
| Private beds (not publicly funded) | 2 | Private rooms | 90 | | | |
| Publicly funded beds (short- and long-term) | 86 | Semi-private rooms | 4 | | | |
| Total beds | 88 | Multi-person rooms | 0 | | | |

New Horizons Community of Care QUICK FACTS *continued*

| Licensing (as of Dec 7, 2016) | | | | | | | |
|-----------------------------------|-----------------|-----------------|----------------------|---|-----------------|-----------------|----------------------|
| Date of last licensing inspection | | 09 Sep | o 2016 | Reason for licensing inspection | | Com | olaint |
| Complaints 2 | 015-16 | Qua | ntity | Complaints 2 | 015-16 | Qua | ntity |
| Number of licensing complaints | | 8 | 3 | Number substantiated licensing complaints | | 4 | |
| Incidents 2015-16 | Total Number | Per 100 beds | BC Avg / 100 beds | | Total Number | Per 100 beds | BC Avg / 100 beds |
| Disease outbreak or occurrence | 0 | 0.0 | 0.7 | Medication error with adverse event | 0 | 0.0 | 0.2 |
| Abuse/neglect | 0 | 0.0 | 1.0 | Missing or wandering person | 1 | 1.1 | 1.6 |
| Fall with injury/Adverse event | 18 | 20.5 | 11.9 | Other injury | 0 | 0.0 | 1.6 |
| Food or other poisoning | 0 | 0.0 | 0.1 | Aggression between persons in care | 3 | 3.4 | 1.5 |

Source: Health Authority

| Care Services & Quality (Oct 1, 2015-Sept 30, 2016) | Facility | BC Avg |
|---|----------|--------|
| % of residents receiving physical therapy | 6.4% | 13.2% |
| % of residents receiving recreation therapy | 14.0% | 27.9% |
| % of residents receiving occupational therapy | 0.0%* | 7.6% |
| % of residents diagnosed with depression | 21.9% | 23.9% |
| % of residents receiving depression medication | 58.4% | 47.8% |
| Taken antipsychotics without a diagnosis of psychosis | 34.0% | 26.9% |
| Daily physical restraints | 21.2% | 9.1% |

Source: Canadian Institute for Health Information; * Zero indicates service is either not provided, or facility is not reporting data.

| Facility Fees for Extra Services | | | | | | | |
|------------------------------------|----------|-----------------------------------|----------|--|--|--|--|
| Service | Included | Service | Included | | | | |
| Personal cable monthly service | No | Personal internet monthly service | Yes | | | | |
| Personal telephone monthly service | No | Other fees | | | | | |

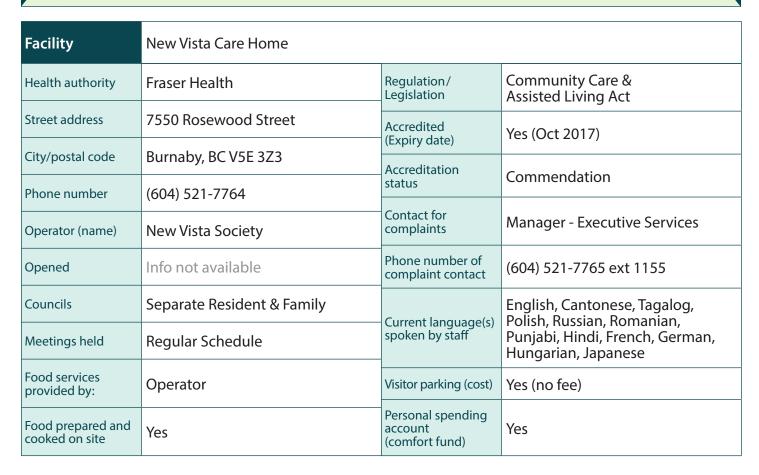
Source: Facility

Link to web page

http://www.viha.ca/hcc/residential/locations/new_horizons.htm



See the residential care survey results for this facility – https://surveybcseniors.org/carehomeresults/new-vista-care-home-fha/



| Funding | |
|--|------|
| Funded nursing care hours per resident per day | 2.41 |
| Funded Allied Health hours per resident per day | 0.31 |
| Total 2015/16 funded direct care hours per resident per day | 2.72 |

Source: Health Authority

| Beds & Rooms | | | | | | |
|---|----------|----------------------|----------|--|--|--|
| Beds* | Quantity | Room Configuration** | Quantity | | | |
| Private beds (not publicly funded) | 0 | Private rooms | 236 | | | |
| Publicly funded beds (short- and long-term) | 236 | Semi-private rooms | 0 | | | |
| Total beds | 236 | Multi-person rooms | 0 | | | |

New Vista Care Home QUICK FACTS continued

| Licensing (as of Dec 7, 2016) | | | | | | | |
|-----------------------------------|-----------------|-----------------|----------------------|---|-----------------|-----------------|----------------------|
| Date of last licensing inspection | | 21 Oc | t 2016 | Reason for licensing inspection | | Follo | w-up |
| Complaints 2 | 015-16 | Qua | ntity | Complaints 2 | 015-16 | Qua | ntity |
| Number of licensing complaints | | 4 | 4 | Number substantiated licensing complaints | | 0 | |
| Incidents 2015-16 | Total Number | Per 100 beds | BC Avg / 100 beds | | Total Number | Per 100 beds | BC Avg / 100 beds |
| Disease outbreak or occurrence | 0 | 0.0 | 0.7 | Medication error with adverse event | 0 | 0.0 | 0.2 |
| Abuse/neglect | 0 | 0.0 | 1.0 | Missing or wandering person | 3 | 1.3 | 1.6 |
| Fall with injury/Adverse event | 27 | 11.4 | 11.9 | Other injury | 3 | 1.3 | 1.6 |
| Food or other poisoning | 0 | 0.0 | 0.1 | Aggression between persons in care | 8 | 3.4 | 1.5 |

Source: Health Authority

| Care Services & Quality (Oct 1, 2015-Sept 30, 2016) | Facility | BC Avg |
|---|----------|--------|
| % of residents receiving physical therapy | 1.3% | 13.2% |
| % of residents receiving recreation therapy | 1.8% | 27.9% |
| % of residents receiving occupational therapy | 0.0%* | 7.6% |
| % of residents diagnosed with depression | 14.3% | 23.9% |
| % of residents receiving depression medication | 50.6% | 47.8% |
| Taken antipsychotics without a diagnosis of psychosis | 29.8% | 26.9% |
| Daily physical restraints | 11.2% | 9.1% |

Source: Canadian Institute for Health Information; * Zero indicates service is either not provided, or facility is not reporting data.

| Facility Fees for Extra Services | | | | | | | |
|------------------------------------|----------|-----------------------------------|----------|--|--|--|--|
| Service | Included | Service | Included | | | | |
| Personal cable monthly service | No | Personal internet monthly service | No | | | | |
| Personal telephone monthly service | No | Other fees | | | | | |

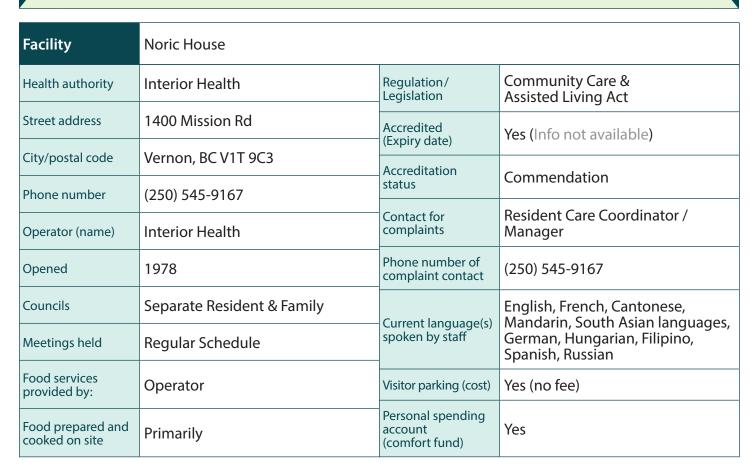
Source: Facility

Link to web page

http://www.fraserhealth.ca/find-us/residential-care-facilities/residential-care---burnaby/new-vista-care-home http://newvista.bc.ca/



See the residential care survey results for this facility – https://surveybcseniors.org/carehomeresults/noric-house-iha/



| Funding | |
|--|------|
| Funded nursing care hours per resident per day | 2.85 |
| Funded Allied Health hours per resident per day | 0.34 |
| Total 2015/16 funded direct care hours per resident per day | 3.19 |

Source: Health Authority

| Beds & Rooms | | | | | | |
|---|----------|----------------------|----------|--|--|--|
| Beds* | Quantity | Room Configuration** | Quantity | | | |
| Private beds (not publicly funded) | 0 | Private rooms | 85 | | | |
| Publicly funded beds (short- and long-term) | 85 | Semi-private rooms | 0 | | | |
| Total beds | 85 | Multi-person rooms | 0 | | | |

Noric House QUICK FACTS continued

| Licensing (as of Dec 7, 2016) | | | | | | | |
|-----------------------------------|-----------------|-----------------|----------------------|---|-----------------|-----------------|----------------------|
| Date of last licensing inspection | | 06 Jan 2016 | | Reason for licensing inspection | | Monitoring | |
| Complaints 2 | 015-16 | Qua | ntity | Complaints 2015-16 | | Quantity | |
| Number of licensing complaints | | (|) | Number substantiated licensing complaints | | 0 | |
| Incidents 2015-16 | Total Number | Per 100 beds | BC Avg / 100 beds | | Total Number | Per 100 beds | BC Avg / 100 beds |
| Disease outbreak or occurrence | 0 | 0.0 | 0.7 | Medication error with adverse event | 0 | 0.0 | 0.2 |
| Abuse/neglect | 1 | 1.2 | 1.0 | Missing or wandering person | 3 | 3.5 | 1.6 |
| Fall with injury/Adverse event | 14 | 16.5 | 11.9 | Other injury | 1 | 1.2 | 1.6 |
| Food or other poisoning | 0 | 0.0 | 0.1 | Aggression between persons in care | 0 | 0.0 | 1.5 |

Source: Health Authority

| Care Services & Quality (Oct 1, 2015-Sept 30, 2016) | Facility | BC Avg |
|---|----------|--------|
| % of residents receiving physical therapy | 36.1% | 13.2% |
| % of residents receiving recreation therapy | 59.0% | 27.9% |
| % of residents receiving occupational therapy | 46.7% | 7.6% |
| % of residents diagnosed with depression | 37.3% | 23.9% |
| % of residents receiving depression medication | 63.8% | 47.8% |
| Taken antipsychotics without a diagnosis of psychosis | 41.8% | 26.9% |
| Daily physical restraints | 7.6% | 9.1% |

Source: Canadian Institute for Health Information

| Facility Fees for Extra Services | | | | | | | |
|------------------------------------|----------|-----------------------------------|----------|--|--|--|--|
| Service | Included | Service | Included | | | | |
| Personal cable monthly service | No | Personal internet monthly service | No | | | | |
| Personal telephone monthly service | No | Other fees | | | | | |

Source: Facility

Link to web page

https://www.interiorhealth.ca/FindUs/_layouts/FindUs/service.aspx?svcloc=Noric%20House



See the residential care survey results for this facility – https://surveybcseniors.org/carehomeresults/normanna-fha/

| Facility | Normanna | | | | | | |
|----------------------------------|---|--|---|--|--|--|--|
| Health authority | Fraser Health | Regulation/ Legislation | Community Care & Assisted Living Act | | | | |
| Street address | 7725-4th St | Accredited | - | | | | |
| City/postal code | Burnaby, BC V3N 5B6 | (Expiry date) | Yes (Nov 2018) | | | | |
| Phone number | (604) 522-5812 | Accreditation status | Exemplary | | | | |
| Operator (name) | Norwegian Old Peoples Association | Contact for complaints | Margaret Douglas-Matthews | | | | |
| Opened | 2000 | Phone number of complaint contact | (604) 515-3330 | | | | |
| Councils | Separate & Combined Resident & Family Councils | Current language(s) | Filipino, Punjabi, Cantonese, | | | | |
| Meetings held | Regular Schedule | spoken by staff | Mandarin, English, Guajarati, Hindi, Polish, Swahili | | | | |
| Food services provided by: | Outside Contractor | Visitor parking (cost) | Yes (no fee) | | | | |
| Food prepared and cooked on site | Yes | Personal spending account (comfort fund) | Yes | | | | |

| Funding | |
|--|------|
| Funded nursing care hours per resident per day | 2.65 |
| Funded Allied Health hours per resident per day | 0.33 |
| Total 2015/16 funded direct care hours per resident per day | 2.98 |

Source: Health Authority

| Beds & Rooms | | | | | | |
|---|----------|----------------------|----------|--|--|--|
| Beds* | Quantity | Room Configuration** | Quantity | | | |
| Private beds (not publicly funded) | 0 | Private rooms | 90 | | | |
| Publicly funded beds (short- and long-term) | 100 | Semi-private rooms | 5 | | | |
| Total beds | 100 | Multi-person rooms | 0 | | | |

Normanna QUICK FACTS continued

| Licensing (as of Dec 7, 2016) | | | | | | | |
|-----------------------------------|-----------------|-----------------|----------------------|---|-----------------|-----------------|----------------------|
| Date of last licensing inspection | | 01 Ma | r 2016 | Reason for licensing inspection | | 01 Ma | r 2016 |
| Complaints 2 | 015-16 | Qua | ntity | Complaints 2 | 015-16 | Qua | ntity |
| Number of licensing complaints | | 2 | 2 | Number substantiated licensing complaints | | 1 | |
| Incidents 2015-16 | Total Number | Per 100 beds | BC Avg / 100 beds | | Total Number | Per 100 beds | BC Avg / 100 beds |
| Disease outbreak or occurrence | 1 | 1.0 | 0.7 | Medication error with adverse event | 0 | 0.0 | 0.2 |
| Abuse/neglect | 0 | 0.0 | 1.0 | Missing or wandering person | 0 | 0.0 | 1.6 |
| Fall with injury/Adverse event | 13 | 13.0 | 11.9 | Other injury | 2 | 2.0 | 1.6 |
| Food or other poisoning | 0 | 0.0 | 0.1 | Aggression between persons in care | 3 | 3.0 | 1.5 |

Source: Health Authority

| Care Services & Quality (Oct 1, 2015-Sept 30, 2016) | Facility | BC Avg |
|---|----------|--------|
| % of residents receiving physical therapy | 1.7% | 13.2% |
| % of residents receiving recreation therapy | 1.0% | 27.9% |
| % of residents receiving occupational therapy | 0.0%* | 7.6% |
| % of residents diagnosed with depression | 19.8% | 23.9% |
| % of residents receiving depression medication | 44.0% | 47.8% |
| Taken antipsychotics without a diagnosis of psychosis | 18.8% | 26.9% |
| Daily physical restraints | 9.8% | 9.1% |

Source: Canadian Institute for Health Information; * Zero indicates service is either not provided, or facility is not reporting data.

| Facility Fees for Extra Services | | | | | | | |
|---------------------------------------|----------|-----------------------------------|--|--|--|--|--|
| Service | Included | Service | Included | | | | |
| Personal cable monthly service | No | Personal internet monthly service | No | | | | |
| Personal telephone monthly service | No | Other fees | Drugs & specialty services, transportation not otherwise covered | | | | |

Source: Facility

Link to web page

http://www.fraserhealth.ca/find-us/residential-care-facilities/residential-care---burnaby/normanna-rest-home

Northcrest Care Centre QUICK FACTS as of January 2017

See the residential care survey results for this facility – https://surveybcseniors.org/carehomeresults/northcrest-care-centre-fha/



| Funding | |
|--|------|
| Funded nursing care hours per resident per day | 2.88 |
| Funded Allied Health hours per resident per day | 0.37 |
| Total 2015/16 funded direct care hours per resident per day | 3.24 |

Source: Health Authority

| Beds & Rooms | | | | |
|---|----------|----------------------|----------|--|
| Beds* | Quantity | Room Configuration** | Quantity | |
| Private beds (not publicly funded) | 0 | Private rooms | 90 | |
| Publicly funded beds (short- and long-term) | 106 | Semi-private rooms | 8 | |
| Total beds | 106 | Multi-person rooms | 0 | |

Northcrest Care Centre QUICK FACTS continued

| Licensing (as of Dec 7, 2016) | | | | | | | |
|-----------------------------------|-----------------|-----------------|----------------------|---|-----------------|-----------------|----------------------|
| Date of last licensing inspection | | 24 Nov 2015 | | Reason for licensing inspection | | Routine | |
| Complaints 2 | 015-16 | Qua | ntity | Complaints 2 | 015-16 | Qua | ntity |
| Number of licensing complaints | | 1 | | Number substantiated licensing complaints | | 0 | |
| Incidents 2015-16 | Total Number | Per 100 beds | BC Avg / 100 beds | | Total Number | Per 100 beds | BC Avg / 100 beds |
| Disease outbreak or occurrence | 1 | 0.9 | 0.7 | Medication error with adverse event | 0 | 0.0 | 0.2 |
| Abuse/neglect | 0 | 0.0 | 1.0 | Missing or wandering person | 0 | 0.0 | 1.6 |
| Fall with injury/Adverse event | 8 | 7.5 | 11.9 | Other injury | 0 | 0.0 | 1.6 |
| Food or other poisoning | 0 | 0.0 | 0.1 | Aggression between persons in care | 1 | 0.9 | 1.5 |

Source: Health Authority

| Care Services & Quality (Oct 1, 2015-Sept 30, 2016) | Facility | BC Avg |
|---|----------|--------|
| % of residents receiving physical therapy | 13.9% | 13.2% |
| % of residents receiving recreation therapy | 74.9% | 27.9% |
| % of residents receiving occupational therapy | 0.9% | 7.6% |
| % of residents diagnosed with depression | 17.5% | 23.9% |
| % of residents receiving depression medication | 56.9% | 47.8% |
| Taken antipsychotics without a diagnosis of psychosis | 17.3% | 26.9% |
| Daily physical restraints | 33.3% | 9.1% |

Source: Canadian Institute for Health Information

| Facility Fees for Extra Services | | | | | |
|------------------------------------|----------|-----------------------------------|----------|--|--|
| Service | Included | Service | Included | | |
| Personal cable monthly service | No | Personal internet monthly service | Yes | | |
| Personal telephone monthly service | No | Other fees | | | |

Source: Facility

Link to web page

http://www.fraserhealth.ca/find-us/residential-care-facilities/residential-care---delta/northcrest-care-centre http://www.northcrestcare.ca/



Resident survey feedback on this facility – (Facility-level results for facilities with fewer than 10 respondents are not accessible)

| Facility | Northern Haida Gwaii Hospital & Health Centre | | | | | |
|----------------------------------|---|--|--------------------|--|--|--|
| Health authority | Northern Health | Regulation/ Legislation | Hospital Act | | | |
| Street address | 2520 Harrison Avenue | Accredited | Vos (Juno 2019) | | | |
| City/postal code | Masset, BC V0T 1M0 | (Expiry date) | Yes (June 2018) | | | |
| Phone number | (250) 626-4700 | Accreditation status | Info not available | | | |
| Operator (name) | Northern Health | Contact for complaints | Nurse Manager | | | |
| Opened | 2008 | Phone number of | (250) 626-4726 | | | |
| Councils | No Councils | complaint contact | (230) 020-4720 | | | |
| Meetings held | N/A | Current language(s) spoken by staff | English | | | |
| Food services provided by: | Operator | Visitor parking (cost) | Yes (no fee) | | | |
| Food prepared and cooked on site | Yes | Personal spending account (comfort fund) | Yes | | | |

| Funding | |
|--|-----------------------|
| Funded nursing care hours per resident per day | Info not available |
| Funded Allied Health hours per resident per day | Info not available |
| Total 2015/16 funded direct care hours per resident per day | Info not available |

Source: Health Authority

| Beds & Rooms | | | | | | |
|---|----------|----------------------|----------|--|--|--|
| Beds* | Quantity | Room Configuration** | Quantity | | | |
| Private beds (not publicly funded) | 0 | Private rooms | 4 | | | |
| Publicly funded beds (short- and long-term) | 5 | Semi-private rooms | 0 | | | |
| Total beds | 5 | Multi-person rooms | 0 | | | |

Northern Haida Gwaii Hospital & Health Centre QUICK FACTS continued

| Licensing (as of Dec 7, 2016) | | | | | | | |
|-----------------------------------|-------------------|-----------------|----------------------|-------------------------------------|-----------------|-----------------|----------------------|
| Date of last licensing inspection | | 11 Apr 2012 | | Reason for licensing inspection | | Routine | |
| Complaints 2 | 2015-16 Quantity | | ntity | Complaints 2 | 015-16 | Quantity | |
| Number of licensing complaints | | Supp | ressed | Number substantiated licensing com | plaints | Suppi | ressed |
| Incidents 2015-16 | Total Number | Per 100 beds | BC Avg / 100 beds | | Total Number | Per 100 beds | BC Avg / 100 beds |
| Disease outbreak or occurrence | Suppr | ressed | 0.7 | Medication error with adverse event | Suppr | essed | 0.2 |
| Abuse/neglect | 'neglect Suppress | | 1.0 | Missing or wandering person | Suppr | essed | 1.6 |
| Fall with injury/Adverse event | Suppressed | | 11.9 | Other injury | Suppr | essed | 1.6 |
| Food or other poisoning | Suppr | ressed | 0.1 | Aggression between persons in care | Suppr | essed | 1.5 |

Source: Health Authority

| Care Services & Quality (Oct 1, 2015-Sept 30, 2016) | Facility | BC Avg |
|---|------------|--------|
| % of residents receiving physical therapy | Suppressed | 13.2% |
| % of residents receiving recreation therapy | Suppressed | 27.9% |
| % of residents receiving occupational therapy | Suppressed | 7.6% |
| % of residents diagnosed with depression | Suppressed | 23.9% |
| % of residents receiving depression medication | Suppressed | 47.8% |
| Taken antipsychotics without a diagnosis of psychosis | Suppressed | 26.9% |
| Daily physical restraints | Suppressed | 9.1% |

Source: Canadian Institute for Health Information

| Facility Fees for Extra Services | | | | | | | |
|------------------------------------|----------|-----------------------------------|----------|--|--|--|--|
| Service | Included | Service | Included | | | | |
| Personal cable monthly service | N/A | Personal internet monthly service | N/A | | | | |
| Personal telephone monthly service | N/A | Other fees | | | | | |

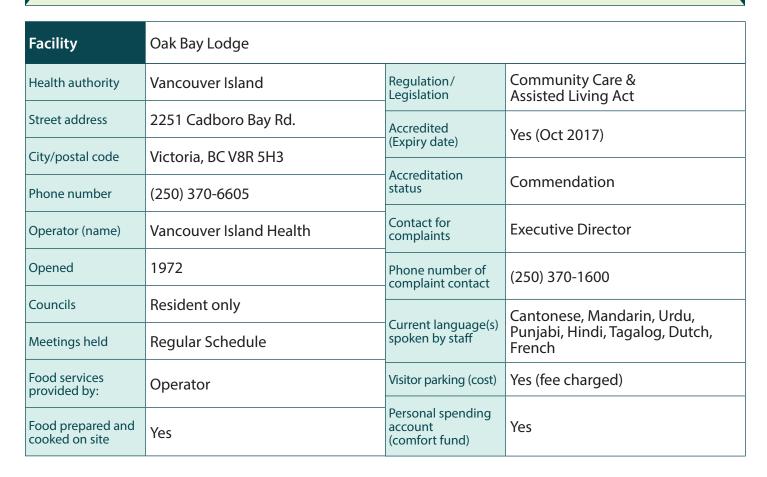
Source: Facility

Link to web page

https://northernhealth.ca/Your Health/Home and Community Care/Home and Community Care Services/Residential Care/Residential Care Facilities. as px #12880437-masset-northern-haida-gwaii-hospital-and-health-centre



See the residential care survey results for this facility – https://surveybcseniors.org/carehomeresults/oak-bay-lodge-island/



| Funding | | | | |
|--|------|--|--|--|
| Funded nursing care hours per resident per day | 2.80 | | | |
| Funded Allied Health hours per resident per day | 0.37 | | | |
| Total 2015/16 funded direct care hours per resident per day | 3.16 | | | |

Source: Health Authority

| Beds & Rooms | | | | | | |
|---|----------|----------------------|----------|--|--|--|
| Beds* | Quantity | Room Configuration** | Quantity | | | |
| Private beds (not publicly funded) | 0 | Private rooms | 88 | | | |
| Publicly funded beds (short- and long-term) | 235 | Semi-private rooms | 69 | | | |
| Total beds | 235 | Multi-person rooms | 0 | | | |

Oak Bay Lodge QUICK FACTS continued

| Licensing (as of Dec 7, 2016) | | | | | | | |
|-----------------------------------|-----------------|-----------------|----------------------|---|-----------------|-----------------|----------------------|
| Date of last licensing inspection | | | r 2016 | Reason for licensing inspection | | Follow-up | |
| Complaints 2015-16 | | Quantity | | Complaints 2015-16 | | Quantity | |
| Number of licensing complaints | | 29 | | Number substantiated licensing complaints | | 1 | |
| Incidents 2015-16 | Total Number | Per 100 beds | BC Avg / 100 beds | | Total Number | Per 100 beds | BC Avg / 100 beds |
| Disease outbreak or occurrence | 2 | 0.9 | 0.7 | Medication error with adverse event | 1 | 0.4 | 0.2 |
| Abuse/neglect | 0 | 0.0 | 1.0 | Missing or wandering person | 15 | 6.4 | 1.6 |
| Fall with injury/Adverse event | 46 | 19.6 | 11.9 | Other injury | 0 | 0.0 | 1.6 |
| Food or other poisoning | 0 | 0.0 | 0.1 | Aggression between persons in care | 21 | 8.9 | 1.5 |

Source: Health Authority

| Care Services & Quality (Oct 1, 2015-Sept 30, 2016) | Facility | BC Avg |
|---|----------|--------|
| % of residents receiving physical therapy | 0.0%* | 13.2% |
| % of residents receiving recreation therapy | 0.0%* | 27.9% |
| % of residents receiving occupational therapy | 1.5% | 7.6% |
| % of residents diagnosed with depression | 39.8% | 23.9% |
| % of residents receiving depression medication | 52.8% | 47.8% |
| Taken antipsychotics without a diagnosis of psychosis | 39.1% | 26.9% |
| Daily physical restraints | 8.5% | 9.1% |

Source: Canadian Institute for Health Information; * Zero indicates service is either not provided, or facility is not reporting data.

| Facility Fees for Extra Services | | | | | | | |
|------------------------------------|----------|-----------------------------------|----------|--|--|--|--|
| Service | Included | Service | Included | | | | |
| Personal cable monthly service | No | Personal internet monthly service | N/A | | | | |
| Personal telephone monthly service | No | Other fees | | | | | |

Source: Facility

Link to web page

http://www.viha.ca/hcc/residential/locations/oak_bay_lodge.htm



Orchard Haven (South Similkameen Health Centre) QUICK FACTS as of January 2017

See the residential care survey results for this facility – https://surveybcseniors.org/carehomeresults/orchard-haven-south-similkameen-health-centre-iha/

| Facility | Orchard Haven (South Similkameen Health Centre) | | | | | | |
|----------------------------------|---|--|---|--|--|--|--|
| Health authority | Interior Health | Regulation/ Legislation | Community Care & Assisted Living Act | | | | |
| Street address | 700 3rd St | Accredited | | | | | |
| City/postal code | Keremeos, BC V0X 1N0 | (Expiry date) | Yes (Oct 2019) | | | | |
| Phone number | (250) 499-3030 | Accreditation status | Accredited | | | | |
| Operator (name) | Interior Health | Contact for | Care Coordinator / Manager | | | | |
| Opened | 2001 | complaints | | | | | |
| Councils | Separate & Combined Resident | Phone number of complaint contact | (250) 499-3000 / (250) 499-3036 | | | | |
| | & Family Councils | Current language(s) | Frantish Dunish: | | | | |
| Meetings held | Regular Schedule | spoken by staff | English, Punjabi | | | | |
| Food services provided by: | Operator | Visitor parking (cost) | Yes (no fee) | | | | |
| Food prepared and cooked on site | Yes | Personal spending account (comfort fund) | Yes | | | | |

| Funding | |
|--|------|
| Funded nursing care hours per resident per day | 2.94 |
| Funded Allied Health hours per resident per day | 0.45 |
| Total 2015/16 funded direct care hours per resident per day | 3.39 |

Source: Health Authority

| Beds & Rooms | | | | | |
|---|----------|----------------------|----------|--|--|
| Beds* | Quantity | Room Configuration** | Quantity | | |
| Private beds (not publicly funded) | 0 | Private rooms | 38 | | |
| Publicly funded beds (short- and long-term) | 38 | Semi-private rooms | 0 | | |
| Total beds | 38 | Multi-person rooms | 0 | | |

Orchard Haven (South Similkameen Health Centre) QUICK FACTS continued

| Licensing (as of Dec 7, 2016) | | | | | | | |
|-----------------------------------|-----------------|-----------------|----------------------|---|-----------------|-----------------|----------------------|
| Date of last licensing inspection | | 13 Jun 2016 | | Reason for licensing inspection | | Monitoring | |
| Complaints 2 | 015-16 | Quantity | | Complaints 2 | 015-16 | 5-16 Quantity | |
| Number of licensing complaints | | 7 | 7 | Number substantiated licensing complaints | | 4 | |
| Incidents 2015-16 | Total Number | Per 100 beds | BC Avg / 100 beds | | Total Number | Per 100 beds | BC Avg / 100 beds |
| Disease outbreak or occurrence | 0 | 0.0 | 0.7 | Medication error with adverse event | 0 | 0.0 | 0.2 |
| Abuse/neglect | 0 | 0.0 | 1.0 | Missing or wandering person | 1 | 2.6 | 1.6 |
| Fall with injury/Adverse event | 3 | 7.9 | 11.9 | Other injury | 0 | 0.0 | 1.6 |
| Food or other poisoning | 0 | 0.0 | 0.1 | Aggression between persons in care | 0 | 0.0 | 1.5 |

Source: Health Authority

| Care Services & Quality (Oct 1, 2015-Sept 30, 2016) | Facility | BC Avg |
|---|----------|--------|
| % of residents receiving physical therapy | 12.2% | 13.2% |
| % of residents receiving recreation therapy | 0.0%* | 27.9% |
| % of residents receiving occupational therapy | 8.8% | 7.6% |
| % of residents diagnosed with depression | 38.1% | 23.9% |
| % of residents receiving depression medication | 55.8% | 47.8% |
| Taken antipsychotics without a diagnosis of psychosis | 33.8% | 26.9% |
| Daily physical restraints | 17.3% | 9.1% |

Source: Canadian Institute for Health Information; * Zero indicates service is either not provided, or facility is not reporting data.

| Facility Fees for Extra Services | | | | |
|------------------------------------|----------|-----------------------------------|----------|--|
| Service | Included | Service | Included | |
| Personal cable monthly service | No | Personal internet monthly service | No | |
| Personal telephone monthly service | No | Other fees | | |

Source: Facility

Link to web page

https://www.interiorhealth.ca/FindUs/_layouts/FindUs/service.aspx?svcloc=Orchard%20Haven



See the residential care survey results for this facility – https://surveybcseniors.org/carehomeresults/overlander-iha/



| Funding | |
|--|------|
| Funded nursing care hours per resident per day | 2.87 |
| Funded Allied Health hours per resident per day | 0.36 |
| Total 2015/16 funded direct care hours per resident per day | 3.23 |

Source: Health Authority

| Beds & Rooms | | | | | |
|---|----------|----------------------|----------|--|--|
| Beds* | Quantity | Room Configuration** | Quantity | | |
| Private beds (not publicly funded) | 0 | Private rooms | 35 | | |
| Publicly funded beds (short- and long-term) | 183 | Semi-private rooms | 14 | | |
| Total beds | 183 | Multi-person rooms | 30 | | |

Overlander QUICK FACTS continued

| Licensing (as of Dec 7, 2016) | | | | | | | |
|-----------------------------------|---|-----------------|----------------------|-------------------------------------|-----------------|-----------------|----------------------|
| Date of last licensing inspection | | 13 Jun 2016 | | Reason for licensing inspection | | Monitoring | |
| Complaints 2015-16 | | Qua | ntity | Complaints 2015-16 | | Quantity | |
| Number of licensing complaints | 0 Number substantiated licensing complaints | | 0 | | | | |
| Incidents 2015-16 | Total Number | Per 100 beds | BC Avg / 100 beds | | Total Number | Per 100 beds | BC Avg / 100 beds |
| Disease outbreak or occurrence | 5 | 2.7 | 0.7 | Medication error with adverse event | 1 | 0.5 | 0.2 |
| Abuse/neglect | 3 | 1.6 | 1.0 | Missing or wandering person | 5 | 2.7 | 1.6 |
| Fall with injury/Adverse event | 21 | 11.5 | 11.9 | Other injury | 2 | 1.1 | 1.6 |
| Food or other poisoning | 0 | 0.0 | 0.1 | Aggression between persons in care | 1 | 0.5 | 1.5 |

Source: Health Authority

| Care Services & Quality (Oct 1, 2015-Sept 30, 2016) | Facility | BC Avg |
|---|----------|--------|
| % of residents receiving physical therapy | 28.1% | 13.2% |
| % of residents receiving recreation therapy | 62.3% | 27.9% |
| % of residents receiving occupational therapy | 7.4% | 7.6% |
| % of residents diagnosed with depression | 34.5% | 23.9% |
| % of residents receiving depression medication | 58.9% | 47.8% |
| Taken antipsychotics without a diagnosis of psychosis | 28.8% | 26.9% |
| Daily physical restraints | 6.4% | 9.1% |

Source: Canadian Institute for Health Information

| Facility Fees for Extra Services | | | | | |
|------------------------------------|----------|-----------------------------------|----------|--|--|
| Service | Included | Service | Included | | |
| Personal cable monthly service | No | Personal internet monthly service | No | | |
| Personal telephone monthly service | No | Other fees | | | |

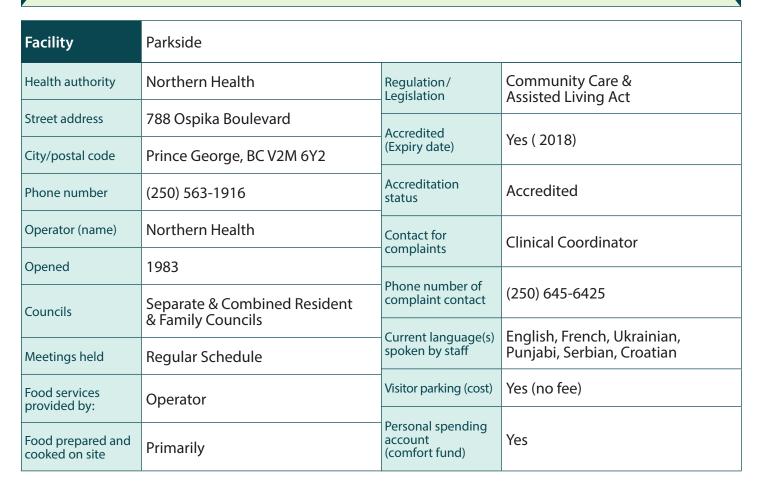
Source: Facility

Link to web page

https://www.interiorhealth.ca/FindUs/_layouts/FindUs/service.aspx?svcloc=Overlander%20Residential %20Care



See the residential care survey results for this facility – https://surveybcseniors.org/carehomeresults/parkside-nha/



| Funding | |
|--|-----------------------|
| Funded nursing care hours per resident per day | 2.82 |
| Funded Allied Health hours per resident per day | Info not available |
| Total 2015/16 funded direct care hours per resident per day | 2.89 |

Source: Health Authority

| Beds & Rooms | | | | | |
|---|----------|----------------------|----------|--|--|
| Beds* | Quantity | Room Configuration** | Quantity | | |
| Private beds (not publicly funded) | 0 | Private rooms | 58 | | |
| Publicly funded beds (short- and long-term) | 58 | Semi-private rooms | 0 | | |
| Total beds | 58 | Multi-person rooms | 0 | | |

Parkside QUICK FACTS continued

| Licensing (as of Dec 7, 2016) | | | | | | | | |
|-----------------------------------|-----------------|-----------------|----------------------|-------------------------------------|-----------------|-----------------|----------------------|--|
| Date of last licensing inspection | | 18 Fek | 2016 | Reason for licensing inspection | | Routine | | |
| Complaints 2 | 015-16 | 15-16 Quantity | | Complaints 2 | plaints 2015-16 | | ntity | |
| Number of licensing complaints | | | 1 | Number substantiated licensing com | olaints | (| 0 | |
| Incidents 2015-16 | Total Number | Per 100 beds | BC Avg / 100 beds | | Total Number | Per 100 beds | BC Avg / 100 beds | |
| Disease outbreak or occurrence | 1 | 1.7 | 0.7 | Medication error with adverse event | 0 | 0.0 | 0.2 | |
| Abuse/neglect | 0 | 0.0 | 1.0 | Missing or wandering person | 0 | 0.0 | 1.6 | |
| Fall with injury/Adverse event | 3 | 5.2 | 11.9 | Other injury | 5 | 8.6 | 1.6 | |
| Food or other poisoning | 0 | 0.0 | 0.1 | Aggression between persons in care | 4 | 6.9 | 1.5 | |

Source: Health Authority

| Care Services & Quality (Oct 1, 2015-Sept 30, 2016) | Facility | BC Avg |
|---|----------|--------|
| % of residents receiving physical therapy | 0.0%* | 13.2% |
| % of residents receiving recreation therapy | 73.8% | 27.9% |
| % of residents receiving occupational therapy | 1.9% | 7.6% |
| % of residents diagnosed with depression | 29.1% | 23.9% |
| % of residents receiving depression medication | 48.6% | 47.8% |
| Taken antipsychotics without a diagnosis of psychosis | 19.9% | 26.9% |
| Daily physical restraints | 21.4% | 9.1% |

Source: Canadian Institute for Health Information; * Zero indicates service is either not provided, or facility is not reporting data.

| Facility Fees for Extra Services | | | | | | | |
|---------------------------------------|----------|-----------------------------------|-----------------------------|--|--|--|--|
| Service | Included | Service | Included | | | | |
| Personal cable monthly service | No | Personal internet monthly service | No | | | | |
| Personal telephone monthly service | No | Other fees | Drugs not covered elsewhere | | | | |

Source: Facility

Link to web page

https://northernhealth.ca/Your Health/Home and Community Care/Home and Community Care/Fervices/Residential Care/Residential Care/Facilities. as px # 12880440-prince-george-parks ide-care



See the residential care survey results for this facility – https://surveybcseniors.org/carehomeresults/parkview-place-iha/



| Funding | |
|--|------|
| Funded nursing care hours per resident per day | 2.80 |
| Funded Allied Health hours per resident per day | 0.38 |
| Total 2015/16 funded direct care hours per resident per day | 3.18 |

Source: Health Authority

| Beds & Rooms | | | |
|---|----------|----------------------|----------|
| Beds* | Quantity | Room Configuration** | Quantity |
| Private beds (not publicly funded) | 0 | Private rooms | 31 |
| Publicly funded beds (short- and long-term) | 31 | Semi-private rooms | 0 |
| Total beds | 31 | Multi-person rooms | 0 |

Parkview Place QUICK FACTS continued

| Licensing (as of Dec 7, 2016) | | | | | | | | |
|-----------------------------------|-----------------|-----------------|----------------------|-------------------------------------|-----------------|-----------------|----------------------|--|
| Date of last licensing inspection | | 08 Jar | า 2016 | Reason for licensing inspection | | Monitoring | | |
| Complaints 2 | 015-16 | 15-16 Quantity | | Complaints 2 | nts 2015-16 | | ntity | |
| Number of licensing complaints | | | 1 | Number substantiated licensing comp | olaints | (|) | |
| Incidents 2015-16 | Total Number | Per 100 beds | BC Avg / 100 beds | | Total Number | Per 100 beds | BC Avg / 100 beds | |
| Disease outbreak or occurrence | 1 | 3.2 | 0.7 | Medication error with adverse event | 0 | 0.0 | 0.2 | |
| Abuse/neglect | 1 | 3.2 | 1.0 | Missing or wandering person | 1 | 3.2 | 1.6 | |
| Fall with injury/Adverse event | 5 | 16.1 | 11.9 | Other injury | 3 | 9.7 | 1.6 | |
| Food or other poisoning | 0 | 0.0 | 0.1 | Aggression between persons in care | 0 | 0.0 | 1.5 | |

Source: Health Authority

| Care Services & Quality (Oct 1, 2015-Sept 30, 2016) | Facility | BC Avg |
|---|----------|--------|
| % of residents receiving physical therapy | 0.0%* | 13.2% |
| % of residents receiving recreation therapy | 41.3% | 27.9% |
| % of residents receiving occupational therapy | 0.0%* | 7.6% |
| % of residents diagnosed with depression | 28.3% | 23.9% |
| % of residents receiving depression medication | 47.5% | 47.8% |
| Taken antipsychotics without a diagnosis of psychosis | 22.3% | 26.9% |
| Daily physical restraints | 5.6% | 9.1% |

Source: Canadian Institute for Health Information; * Zero indicates service is either not provided, or facility is not reporting data.

| Facility Fees for Extra Services | | | | | | | |
|------------------------------------|----------|-----------------------------------|----------|--|--|--|--|
| Service | Included | Service | Included | | | | |
| Personal cable monthly service | No | Personal internet monthly service | No | | | | |
| Personal telephone monthly service | No | Other fees | | | | | |

Source: Facility

Link to web page

 $https://www.interiorhealth.ca/FindUs/_layouts/FindUs/service.aspx?svcloc=Parkview\%20Place$



Peace Arch ECU-Hogg & Weatherby Pavilions QUICK FACTS as of January 2017

See the residential care survey results for this facility – https://surveybcseniors.org/carehomeresults/peace-arch-ecu-hogg-weatherby-pavilions-fha/

| Facility | Peace Arch ECU-Hogg & Weatherby Pavilions | | | | | | |
|----------------------------------|---|--|---|--|--|--|--|
| Health authority | Fraser Health | Regulation/ Legislation | Hospital Act | | | | |
| Street address | 15521 Russell Ave | Accredited (Expiry date) | Yes (Oct 2018) | | | | |
| City/postal code | White Rock, BC V4B 2R4 | Accreditation | | | | | |
| Phone number | (604) 531-5512 | status | Accredited | | | | |
| Operator (name) | Fraser Health | Contact for complaints | Patient Care Quality Office | | | | |
| Opened | Info not available | Phone number of complaint contact | (877) 880-8823 | | | | |
| Councils | Separate Resident & Family | | English, Tagalog, Punjabi, Hindi, | | | | |
| Meetings held | Regular Schedule | Current language(s) spoken by staff | Spanish, Farsi, Vietnamese, Korean, French, Spanish, Cantonese, Mandarin, Italian | | | | |
| Food services provided by: | Operator | Visitor parking (cost) | Yes (no fee) | | | | |
| Food prepared and cooked on site | No | Personal spending account (comfort fund) | Yes | | | | |

| Funding | |
|--|------|
| Funded nursing care hours per resident per day | 3.10 |
| Funded Allied Health hours per resident per day | 0.40 |
| Total 2015/16 funded direct care hours per resident per day | 3.50 |

Source: Health Authority

| Beds & Rooms | | | | | | | |
|---|----------|----------------------|----------|--|--|--|--|
| Beds* | Quantity | Room Configuration** | Quantity | | | | |
| Private beds (not publicly funded) | 0 | Private rooms | 30 | | | | |
| Publicly funded beds (short- and long-term) | 234 | Semi-private rooms | 78 | | | | |
| Total beds | 234 | Multi-person rooms | 12 | | | | |

Peace Arch ECU-Hogg & Weatherby Pavilions QUICK FACTS continued

| Licensing (as of Dec 7, 2016) | | | | | | | | |
|-----------------------------------|-----------------|-----------------|----------------------|-------------------------------------|-----------------|-----------------|----------------------|--|
| Date of last licensing inspection | | 11 Ma | r 2016 | Reason for licensing inspection | | Rou | tine | |
| Complaints 2 | 015-16 | 15-16 Quantity | | Complaints 2 | plaints 2015-16 | | ntity | |
| Number of licensing complaints | | (|) | Number substantiated licensing com | plaints | (|) | |
| Incidents 2015-16 | Total Number | Per 100 beds | BC Avg / 100 beds | | Total Number | Per 100 beds | BC Avg / 100 beds | |
| Disease outbreak or occurrence | 2 | 0.9 | 0.7 | Medication error with adverse event | 0 | 0.0 | 0.2 | |
| Abuse/neglect | 0 | 0.0 | 1.0 | Missing or wandering person | 1 | 0.4 | 1.6 | |
| Fall with injury/Adverse event | 19 | 8.1 | 11.9 | Other injury | 1 | 0.4 | 1.6 | |
| Food or other poisoning | 0 | 0.0 | 0.1 | Aggression between persons in care | 0 | 0.0 | 1.5 | |

Source: Health Authority

| Care Services & Quality (Oct 1, 2015-Sept 30, 2016) | Facility | BC Avg |
|---|----------|--------|
| % of residents receiving physical therapy | 10.7% | 13.2% |
| % of residents receiving recreation therapy | 71.8% | 27.9% |
| % of residents receiving occupational therapy | 15.3% | 7.6% |
| % of residents diagnosed with depression | 20.7% | 23.9% |
| % of residents receiving depression medication | 49.9% | 47.8% |
| Taken antipsychotics without a diagnosis of psychosis | 13.5% | 26.9% |
| Daily physical restraints | 4.5% | 9.1% |

Source: Canadian Institute for Health Information

| Facility Fees for Extra Services | | | | | | | |
|------------------------------------|----------|-----------------------------------|----------|--|--|--|--|
| Service | Included | Service | Included | | | | |
| Personal cable monthly service | No | Personal internet monthly service | No | | | | |
| Personal telephone monthly service | No | Other fees | | | | | |

Source: Facility

Link to web page

http://www.fraserhealth.ca/find-us/residential-care-facilities/residential-care---surrey,-white-rock/peace-arch-hospital----dr.-al-hogg-and-weatherby-pavilions



See the residential care survey results for this facility – https://surveybcseniors.org/carehomeresults/peace-portal-lodge-fha/



| Funding | |
|--|------|
| Funded nursing care hours per resident per day | 2.33 |
| Funded Allied Health hours per resident per day | 0.26 |
| Total 2015/16 funded direct care hours per resident per day | 2.60 |

Source: Health Authority

| Beds & Rooms | | | | | | |
|---|----------|----------------------|----------|--|--|--|
| Beds* | Quantity | Room Configuration** | Quantity | | | |
| Private beds (not publicly funded) | 56 | Private rooms | 67 | | | |
| Publicly funded beds (short- and long-term) | 62 | Semi-private rooms | 7 | | | |
| Total beds | 118 | Multi-person rooms | 0 | | | |

Peace Portal Lodge QUICK FACTS continued

| Licensing (as of Dec 7, 2016) | | | | | | | |
|-----------------------------------|--------------------------------------|-----------------|----------------------|---|-----------------|-----------------|----------------------|
| Date of last licensing inspection | | 15 Sep 2016 Re | | Reason for licensing inspection | | Routine | |
| Complaints 2 | ts 2015-16 Quantity Complaints 2015- | | 015-16 | 6 Quantity | | | |
| Number of licensing complaints | | 2 | 2 | Number substantiated licensing complaints | | 1 | |
| Incidents 2015-16 | Total Number | Per 100 beds | BC Avg / 100 beds | | Total Number | Per 100 beds | BC Avg / 100 beds |
| Disease outbreak or occurrence | 0 | 0.0 | 0.7 | Medication error with adverse event | 0 | 0.0 | 0.2 |
| Abuse/neglect | 0 | 0.0 | 1.0 | Missing or wandering person | 1 | 0.8 | 1.6 |
| Fall with injury/Adverse event | 6 | 5.1 | 11.9 | Other injury | 3 | 2.5 | 1.6 |
| Food or other poisoning | 0 | 0.0 | 0.1 | Aggression between persons in care | 0 | 0.0 | 1.5 |

Source: Health Authority

| Care Services & Quality (Oct 1, 2015-Sept 30, 2016) | Facility | BC Avg |
|---|----------|--------|
| % of residents receiving physical therapy | 3.7% | 13.2% |
| % of residents receiving recreation therapy | 43.6% | 27.9% |
| % of residents receiving occupational therapy | 3.3% | 7.6% |
| % of residents diagnosed with depression | 21.9% | 23.9% |
| % of residents receiving depression medication | 47.3% | 47.8% |
| Taken antipsychotics without a diagnosis of psychosis | 21.8% | 26.9% |
| Daily physical restraints | 17.6% | 9.1% |

Source: Canadian Institute for Health Information

| Facility Fees for Extra Services | | | | | | | |
|------------------------------------|----------|-----------------------------------|----------|--|--|--|--|
| Service | Included | Service | Included | | | | |
| Personal cable monthly service | No | Personal internet monthly service | No | | | | |
| Personal telephone monthly service | No | Other fees | | | | | |

Source: Facility

Link to web page

http://www.fraserhealth.ca/find-us/residential-care-facilities/residential-care---surrey,-white-rock/peace-portal-lodge

http://www.retirementconcepts.com/



See the residential care survey results for this facility – https://surveybcseniors.org/carehomeresults/peace-villa-nha/

| Facility | Peace Villa | | | | | |
|----------------------------------|--|--|---|--|--|--|
| Health authority | Northern Health | Regulation/ Legislation | Community Care & Assisted Living Act | | | |
| Street address | 8407 112 Avenue | Accredited | | | | |
| City/postal code | Fort St. John, BC V1J 0J5 | (Expiry date) | Yes (Jun 2018) | | | |
| Phone number | (250) 261-7450 | Accreditation status | Accredited | | | |
| Operator (name) | Northern Health | Contact for | Residential Care Manager | | | |
| Opened | 2012 | complaints | | | | |
| Councils | Combined Resident & Family Councils | Phone number of complaint contact | (250) 261-7451 | | | |
| Meetings held | Regular Schedule | Current language(s) spoken by staff | English | | | |
| Food services provided by: | Operator | Visitor parking (cost) | Yes (no fee) | | | |
| Food prepared and cooked on site | Yes | Personal spending account (comfort fund) | Yes | | | |

| Funding | |
|--|-----------------------|
| Funded nursing care hours per resident per day | 3.17 |
| Funded Allied Health hours per resident per day | Info not available |
| Total 2015/16 funded direct care hours per resident per day | 3.26 |

Source: Health Authority

| Beds & Rooms | | | | | | | |
|---|----------|----------------------|----------|--|--|--|--|
| Beds* | Quantity | Room Configuration** | Quantity | | | | |
| Private beds (not publicly funded) | 0 | Private rooms | 124 | | | | |
| Publicly funded beds (short- and long-term) | 123 | Semi-private rooms | 0 | | | | |
| Total beds | 124 | Multi-person rooms | 0 | | | | |

Peace Villa QUICK FACTS continued

| Licensing (as of Dec 7, 2016) | | | | | | | |
|-----------------------------------|-----------------------------|-----------------|----------------------|---|-----------------|-----------------------|----------------------|
| Date of last licensing inspection | | 03 Nov 2016 | | Reason for licensing inspection | | Follow-up | |
| Complaints 2 | 2015-16 Quantity Complaints | | Quantity Complaints | | 015-16 | Qua | ntity |
| Number of licensing complaints | | | not lable | Number substantiated licensing complaints | | Info not available | |
| Incidents 2015-16 | Total Number | Per 100 beds | BC Avg / 100 beds | | Total Number | Per 100 beds | BC Avg / 100 beds |
| Disease outbreak or occurrence | 2 | 1.7 | 0.7 | Medication error with adverse event | 0 | 0.0 | 0.2 |
| Abuse/neglect | 0 | 0.0 | 1.0 | Missing or wandering person | 1 | 0.8 | 1.6 |
| Fall with injury/Adverse event | 7 | 5.8 | 11.9 | Other injury | 0 | 0.0 | 1.6 |
| Food or other poisoning | 0 | 0.0 | 0.1 | Aggression between persons in care | 0 | 0.0 | 1.5 |

Source: Health Authority

| Care Services & Quality (Oct 1, 2015-Sept 30, 2016) | Facility | BC Avg |
|---|----------|--------|
| % of residents receiving physical therapy | 8.8% | 13.2% |
| % of residents receiving recreation therapy | 0.4% | 27.9% |
| % of residents receiving occupational therapy | 0.0%* | 7.6% |
| % of residents diagnosed with depression | 12.1% | 23.9% |
| % of residents receiving depression medication | 51.1% | 47.8% |
| Taken antipsychotics without a diagnosis of psychosis | 34.6% | 26.9% |
| Daily physical restraints | 37.2% | 9.1% |

Source: Canadian Institute for Health Information; * Zero indicates service is either not provided, or facility is not reporting data.

| Facility Fees for Extra Services | | | | | | | | |
|------------------------------------|----------|-----------------------------------|----------|--|--|--|--|--|
| Service | Included | Service | Included | | | | | |
| Personal cable monthly service | Yes | Personal internet monthly service | Yes | | | | | |
| Personal telephone monthly service | No | Other fees | | | | | | |

Source: Facility

Link to web page

https://northernhealth.ca/YourHealth/HomeandCommunityCare/HomeandCommunityCareServices/ResidentialCare/ResidentialCareFacilities.aspx#12880431-fort-st-john-peace-villa



See the residential care survey results for this facility – https://surveybcseniors.org/carehomeresults/piccadilly-care-centre-iha/

| Facility | Picadilly Care Centre | | | | | | |
|----------------------------------|--|--|--|--|--|--|--|
| Health authority | Interior Health | Regulation/ Legislation | Community Care & Assisted Living Act | | | | |
| Street address | 821 10th Avenue SW | Accredited | | | | | |
| City/postal code | Salmon Arm, BC V1E 1T2 | (Expiry date) | Yes (May 2018) | | | | |
| Phone number | (250) 804-1676 | Accreditation status | Accredited | | | | |
| Operator (name) | Park Place Seniors Living Inc. | Contact for complaints | Administrator | | | | |
| Opened | 2007 | Phone number of | (250) 004 1676 ± 102 | | | | |
| Councils | Combined Resident & Family Councils | complaint contact Current language(s) | (250) 804-1676 ext 102 English, German, Dutch, | | | | |
| Meetings held | Regular Schedule | spoken by staff | Malayan, Hindi, Tamil, Kannada, Finnish, French | | | | |
| Food services provided by: | Operator | Visitor parking (cost) | Yes (no fee) | | | | |
| Food prepared and cooked on site | Yes | Personal spending account (comfort fund) | Yes | | | | |

| Funding | |
|--|------|
| Funded nursing care hours per resident per day | 2.80 |
| Funded Allied Health hours per resident per day | 0.35 |
| Total 2015/16 funded direct care hours per resident per day | 3.15 |

Source: Health Authority

| Beds & Rooms | | | | | | | |
|---|----------|----------------------|----------|--|--|--|--|
| Beds* | Quantity | Room Configuration** | Quantity | | | | |
| Private beds (not publicly funded) | 8 | Private rooms | 46 | | | | |
| Publicly funded beds (short- and long-term) | 51 | Semi-private rooms | 7 | | | | |
| Total beds | 59 | Multi-person rooms | 0 | | | | |

Picadilly Care Centre QUICK FACTS continued

| Licensing (as of Dec 7, 2016) | | | | | | | |
|-----------------------------------|-----------------|-----------------|------------------------|---|-----------------|-----------------|----------------------|
| Date of last licensing inspection | | 04 Nov 2016 | | Reason for licensing inspection | | Monitoring | |
| Complaints 2 | 015-16 | Qua | Quantity Complaints 20 | | 015-16 | Quantity | |
| Number of licensing complaints | | (|) | Number substantiated licensing complaints | | 0 | |
| Incidents 2015-16 | Total Number | Per 100 beds | BC Avg / 100 beds | | Total Number | Per 100 beds | BC Avg / 100 beds |
| Disease outbreak or occurrence | 1 | 1.7 | 0.7 | Medication error with adverse event | 2 | 3.4 | 0.2 |
| Abuse/neglect | 0 | 0.0 | 1.0 | Missing or wandering person | 0 | 0.0 | 1.6 |
| Fall with injury/Adverse event | 17 | 28.8 | 11.9 | Other injury | 1 | 1.7 | 1.6 |
| Food or other poisoning | 0 | 0.0 | 0.1 | Aggression between persons in care | 4 | 6.8 | 1.5 |

Source: Health Authority

| Care Services & Quality (Oct 1, 2015-Sept 30, 2016) | Facility | BC Avg |
|---|----------|--------|
| % of residents receiving physical therapy | 0.0%* | 13.2% |
| % of residents receiving recreation therapy | 18.5% | 27.9% |
| % of residents receiving occupational therapy | 0.0%* | 7.6% |
| % of residents diagnosed with depression | 15.5% | 23.9% |
| % of residents receiving depression medication | 47.4% | 47.8% |
| Taken antipsychotics without a diagnosis of psychosis | 16.1% | 26.9% |
| Daily physical restraints | 3.1% | 9.1% |

Source: Canadian Institute for Health Information; * Zero indicates service is either not provided, or facility is not reporting data.

| Facility Fees for Extra Services | | | | | | | |
|------------------------------------|----------|-----------------------------------|----------|--|--|--|--|
| Service | Included | Service | Included | | | | |
| Personal cable monthly service | No | Personal internet monthly service | No | | | | |
| Personal telephone monthly service | No | Other fees | | | | | |

Source: Facility

Link to web page

https://www.interiorhealth.ca/FindUs/_layouts/FindUs/service.aspx?svcloc=Piccadilly%20Care%20Centre http://www.parkplaceseniorsliving.com/piccadilly



See the residential care survey results for this facility – https://surveybcseniors.org/carehomeresults/pine-acres-home-iha/

| Facility | Pine Acres Home | | | | | | | |
|----------------------------------|---|--|---|--|--|--|--|--|
| Health authority | Interior Health | Regulation/ Legislation | Community Care & Assisted Living Act | | | | | |
| Street address | 1902 Pheasant Lane | Accredited | J | | | | | |
| City/postal code | West Kelowna, BC V4T 2H4 | (Expiry date) | Yes (2017) | | | | | |
| Phone number | (250) 768-7676 | Accreditation status | Exemplary | | | | | |
| Operator (name) | Westbank First Nation Development Co. Ltd. | Contact for complaints | Director of Care / Administrator | | | | | |
| Opened | 1988 | Phone number of complaint contact | (250) 768-7676 | | | | | |
| Councils | Separate Resident & Family | · | | | | | | |
| Meetings held | Info not available | Current language(s) spoken by staff | English, Tagalog | | | | | |
| Food services provided by: | Operator | Visitor parking (cost) | Yes (no fee) | | | | | |
| Food prepared and cooked on site | Yes | Personal spending account (comfort fund) | Yes | | | | | |

| Funding | |
|--|------|
| Funded nursing care hours per resident per day | 2.80 |
| Funded Allied Health hours per resident per day | 0.35 |
| Total 2015/16 funded direct care hours per resident per day | 3.15 |

Source: Health Authority

| Beds & Rooms | | | | | | |
|---|----------|----------------------|----------|--|--|--|
| Beds* | Quantity | Room Configuration** | Quantity | | | |
| Private beds (not publicly funded) | 20 | Private rooms | 33 | | | |
| Publicly funded beds (short- and long-term) | 43 | Semi-private rooms | 5 | | | |
| Total beds | 63 | Multi-person rooms | 0 | | | |

Pine Acres Home QUICK FACTS continued

| Licensing (as of Dec 7, 2016) | | | | | | | |
|-----------------------------------|-----------------|-----------------|----------------------|---|-----------------|-----------------|----------------------|
| Date of last licensing inspection | | 15 Dec 2015 | | Reason for licensing inspection | | Monitoring | |
| Complaints 2 | 015-16 | Qua | ntity | Complaints 2 | 2015-16 | | ntity |
| Number of licensing complaints | | | 1 | Number substantiated licensing complaints | | 0 | |
| Incidents 2015-16 | Total Number | Per 100 beds | BC Avg / 100 beds | | Total Number | Per 100 beds | BC Avg / 100 beds |
| Disease outbreak or occurrence | 0 | 0.0 | 0.7 | Medication error with adverse event | 0 | 0.0 | 0.2 |
| Abuse/neglect | 2 | 3.2 | 1.0 | Missing or wandering person | 3 | 4.8 | 1.6 |
| Fall with injury/Adverse event | 10 | 15.9 | 11.9 | Other injury | 1 | 1.6 | 1.6 |
| Food or other poisoning | 0 | 0.0 | 0.1 | Aggression between persons in care | 3 | 4.8 | 1.5 |

Source: Health Authority

| Care Services & Quality (Oct 1, 2015-Sept 30, 2016) | Facility | BC Avg |
|---|----------|--------|
| % of residents receiving physical therapy | 6.2% | 13.2% |
| % of residents receiving recreation therapy | 32.4% | 27.9% |
| % of residents receiving occupational therapy | 8.0% | 7.6% |
| % of residents diagnosed with depression | 6.6% | 23.9% |
| % of residents receiving depression medication | 37.5% | 47.8% |
| Taken antipsychotics without a diagnosis of psychosis | 34.0% | 26.9% |
| Daily physical restraints | 4.5% | 9.1% |

Source: Canadian Institute for Health Information

| Facility Fees for Extra Services | | | | | | | |
|------------------------------------|----------|-----------------------------------|----------|--|--|--|--|
| Service | Included | Service | Included | | | | |
| Personal cable monthly service | No | Personal internet monthly service | Yes | | | | |
| Personal telephone monthly service | No | Other fees | | | | | |

Source: Facility

Link to web page

https://www.interiorhealth.ca/FindUs/_layouts/FindUs/service.aspx?svcloc=Pine%20Acres%20Home http://www.wfn.ca/salmon/pineacreshome.htm



See the residential care survey results for this facility – https://surveybcseniors.org/carehomeresults/pine-grove-lodge-iha/

| Facility | Pine Grove Lodge | | | | | | | |
|----------------------------------|------------------------------|--|---|--|--|--|--|--|
| Health authority | Interior Health | Regulation/ Legislation | Community Care & Assisted Living Act | | | | | |
| Street address | 313 Mcgowan Street | Accredited | 5 | | | | | |
| City/postal code | Kamloops, BC V2B 2N8 | (Expiry date) | Yes (May 2018) | | | | | |
| Phone number | (250) 376-5701 | Accreditation status | Accredited | | | | | |
| Operator (name) | 0697790 BC Ltd | Contact for | Administrator | | | | | |
| Opened | 1981 | complaints | | | | | | |
| Councils | Separate & Combined Resident | Phone number of complaint contact | (250) 376-5701 ext 501 | | | | | |
| | & Family Councils | Current language(s) | English, Italian, Tagalog, Urdu, Hindi, | | | | | |
| Meetings held | Regular Schedule | spoken by staff | Punjabi, Cantonese, Mandarin | | | | | |
| Food services provided by: | Operator | Visitor parking (cost) | Yes (no fee) | | | | | |
| Food prepared and cooked on site | Yes | Personal spending account (comfort fund) | Yes | | | | | |

| Funding | |
|--|------|
| Funded nursing care hours per resident per day | 2.80 |
| Funded Allied Health hours per resident per day | 0.35 |
| Total 2015/16 funded direct care hours per resident per day | 3.15 |

Source: Health Authority

| Beds & Rooms | | | | | | |
|---|----------|----------------------|----------|--|--|--|
| Beds* | Quantity | Room Configuration** | Quantity | | | |
| Private beds (not publicly funded) | 0 | Private rooms | 14 | | | |
| Publicly funded beds (short- and long-term) | 75 | Semi-private rooms | 31 | | | |
| Total beds | 75 | Multi-person rooms | 0 | | | |

Pine Grove Lodge QUICK FACTS continued

| Licensing (as of Dec 7, 2016) | | | | | | | |
|-----------------------------------|---|-----------------|----------------------|-------------------------------------|-----------------|-----------------|----------------------|
| Date of last licensing inspection | | 02 May 2016 | | Reason for licensing inspection | | Monit | toring |
| Complaints 2 | 015-16 | 5-16 Quantity | | Complaints 2 | 2015-16 | | ntity |
| Number of licensing complaints | Number substantiated licensing complaints | | (|) | | | |
| Incidents 2015-16 | Total Number | Per 100 beds | BC Avg / 100 beds | | Total Number | Per 100 beds | BC Avg / 100 beds |
| Disease outbreak or occurrence | 1 | 1.3 | 0.7 | Medication error with adverse event | 0 | 0.0 | 0.2 |
| Abuse/neglect | 1 | 1.3 | 1.0 | Missing or wandering person | 0 | 0.0 | 1.6 |
| Fall with injury/Adverse event | 6 | 8.0 | 11.9 | Other injury | 2 | 2.7 | 1.6 |
| Food or other poisoning | 0 | 0.0 | 0.1 | Aggression between persons in care | 0 | 0.0 | 1.5 |

Source: Health Authority

| Care Services & Quality (Oct 1, 2015-Sept 30, 2016) | Facility | BC Avg |
|---|----------|--------|
| % of residents receiving physical therapy | 27.1% | 13.2% |
| % of residents receiving recreation therapy | 1.0% | 27.9% |
| % of residents receiving occupational therapy | 0.0%* | 7.6% |
| % of residents diagnosed with depression | 32.7% | 23.9% |
| % of residents receiving depression medication | 46.7% | 47.8% |
| Taken antipsychotics without a diagnosis of psychosis | 28.2% | 26.9% |
| Daily physical restraints | 9.5% | 9.1% |

Source: Canadian Institute for Health Information; * Zero indicates service is either not provided, or facility is not reporting data.

| Facility Fees for Extra Services | | | | | | | |
|------------------------------------|----------|-----------------------------------|----------|--|--|--|--|
| Service | Included | Service | Included | | | | |
| Personal cable monthly service | No | Personal internet monthly service | No | | | | |
| Personal telephone monthly service | No | Other fees | | | | | |

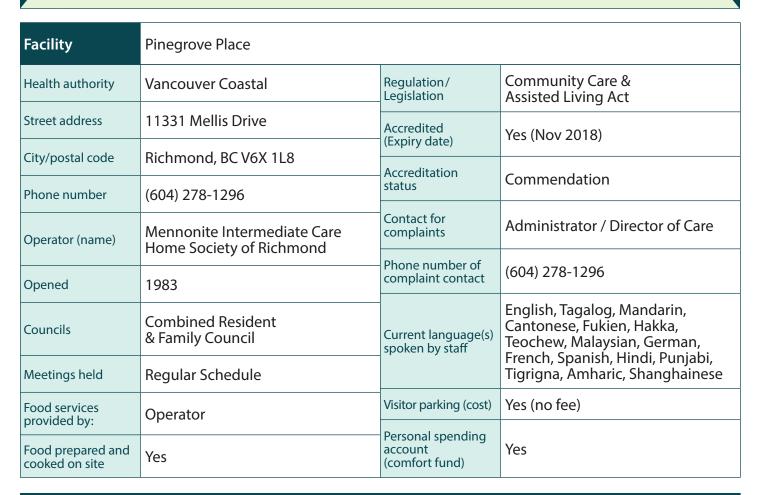
Source: Facility

Link to web page

https://www.interiorhealth.ca/FindUs/_layouts/FindUs/info.aspx?type=Location&loc=Pine%20Grove%20Care%20Centre&svc=Residential%20Care&ploc=N/A



See the residential care survey results for this facility – https://surveybcseniors.org/carehomeresults/pinegrove-place-vcha/



| Funding | |
|--|------|
| Funded nursing care hours per resident per day | 2.54 |
| Funded Allied Health hours per resident per day | 0.28 |
| Total 2015/16 funded direct care hours per resident per day | 2.82 |

Source: Health Authority

| Beds & Rooms | | | | | | |
|---|----------|----------------------|----------|--|--|--|
| Beds* | Quantity | Room Configuration** | Quantity | | | |
| Private beds (not publicly funded) | 0 | Private rooms | 75 | | | |
| Publicly funded beds (short- and long-term) | 75 | Semi-private rooms | 0 | | | |
| Total beds | 75 | Multi-person rooms | 0 | | | |

Pinegrove Place QUICK FACTS continued

| Licensing (as of Dec 7, 2016) | | | | | | | | |
|-----------------------------------|-----------------|-----------------|----------------------|---|-----------------|-----------------|----------------------|--|
| Date of last licensing inspection | | 23 Sep 2016 | | Reason for licensing inspection | | Rou | tine | |
| Complaints 2 | 015-16 | 6 Quantity | | Complaints 2 | 015-16 | Quantity | | |
| Number of licensing complaints | | | 1 | Number substantiated licensing complaints | | 1 | | |
| Incidents 2015-16 | Total Number | Per 100 beds | BC Avg / 100 beds | | Total Number | Per 100 beds | BC Avg / 100 beds | |
| Disease outbreak or occurrence | 0 | 0.0 | 0.7 | Medication error with adverse event | 0 | 0.0 | 0.2 | |
| Abuse/neglect | 0 | 0.0 | 1.0 | Missing or wandering person | 8 | 10.7 | 1.6 | |
| Fall with injury/Adverse event | 12 | 16.0 | 11.9 | Other injury | 0 | 0.0 | 1.6 | |
| Food or other poisoning | 0 | 0.0 | 0.1 | Aggression between persons in care | 1 | 1.3 | 1.5 | |

Source: Health Authority

| Care Services & Quality (Oct 1, 2015-Sept 30, 2016) | Facility | BC Avg |
|---|----------|--------|
| % of residents receiving physical therapy | 0.3% | 13.2% |
| % of residents receiving recreation therapy | 78.2% | 27.9% |
| % of residents receiving occupational therapy | 0.3% | 7.6% |
| % of residents diagnosed with depression | 14.8% | 23.9% |
| % of residents receiving depression medication | 42.5% | 47.8% |
| Taken antipsychotics without a diagnosis of psychosis | 36.8% | 26.9% |
| Daily physical restraints | 5.5% | 9.1% |

Source: Canadian Institute for Health Information

| Facility Fees for Extra Services | | | | | | | |
|------------------------------------|----------|-----------------------------------|------------------------|--|--|--|--|
| Service | Included | Service | Included | | | | |
| Personal cable monthly service | No | Personal internet monthly service | Yes | | | | |
| Personal telephone monthly service | No | Other fees | Clothing labelling fee | | | | |

Source: Facility

Link to web page

http://www.vch.ca/locations-and-services/find-health-services/residential-care/richmond-residential-care/pinegrove-place/



See the residential care survey results for this facility – https://surveybcseniors.org/carehomeresults/pleasant-valley-manor-iha/

| Facility | Pleasant Valley Manor | | | | | |
|----------------------------------|----------------------------|--|----------------------------|--|--|--|
| Health authority | Interior Health | Regulation/ Legislation | Hospital Act | | | |
| Street address | 3800 Patten Dr. | Accredited | Vos (Son 2019) | | | |
| City/postal code | Armstrong, BC V0E 1B2 | (Expiry date) | Yes (Sep 2018) | | | |
| Phone number | (250) 546-4707 | Accreditation status | Accredited | | | |
| Operator (name) | Interior Health | Contact for complaints | Manager / Care Coordinator | | | |
| Opened | 1995 | Phone number of | (250) 546-4707 | | | |
| Councils | Separate Resident & Family | complaint contact | (230) 340-4707 | | | |
| Meetings held | Regular Schedule | Current language(s) spoken by staff | English, French | | | |
| Food services provided by: | Operator | Visitor parking (cost) | Yes (no fee) | | | |
| Food prepared and cooked on site | Yes | Personal spending account (comfort fund) | Yes | | | |

| Funding | |
|--|------|
| Funded nursing care hours per resident per day | 2.90 |
| Funded Allied Health hours per resident per day | 0.31 |
| Total 2015/16 funded direct care hours per resident per day | 3.21 |

Source: Health Authority

| Beds & Rooms | | | | | | |
|---|----------|----------------------|----------|--|--|--|
| Beds* | Quantity | Room Configuration** | Quantity | | | |
| Private beds (not publicly funded) | 0 | Private rooms | 82 | | | |
| Publicly funded beds (short- and long-term) | 82 | Semi-private rooms | 0 | | | |
| Total beds | 82 | Multi-person rooms | 0 | | | |

Pleasant Valley Manor QUICK FACTS continued

| Licensing (as of Dec 7, 2016) | | | | | | | |
|-----------------------------------|-----------------|-----------------|----------------------|-------------------------------------|-----------------|-----------------------|----------------------|
| Date of last licensing inspection | | | not lable | Reason for licensing inspection | | Info not available | |
| Complaints 2015-16 | | Quantity | | Complaints 2015-16 | | Qua | ntity |
| Number of licensing complaints | | (| 0 | Number substantiated licensing comp | olaints | (|) |
| Incidents 2015-16 | Total Number | Per 100 beds | BC Avg / 100 beds | | Total Number | Per 100 beds | BC Avg / 100 beds |
| Disease outbreak or occurrence | 0 | 0.0 | 0.7 | Medication error with adverse event | 0 | 0.0 | 0.2 |
| Abuse/neglect | 0 | 0.0 | 1.0 | Missing or wandering person | 0 | 0.0 | 1.6 |
| Fall with injury/Adverse event | 4 | 4.9 | 11.9 | Other injury | 0 | 0.0 | 1.6 |
| Food or other poisoning | 1 | 1.2 | 0.1 | Aggression between persons in care | 2 | 2.4 | 1.5 |

Source: Health Authority

| Care Services & Quality (Oct 1, 2015-Sept 30, 2016) | Facility | BC Avg |
|---|----------|--------|
| % of residents receiving physical therapy | 17.2% | 13.2% |
| % of residents receiving recreation therapy | 58.6% | 27.9% |
| % of residents receiving occupational therapy | 8.5% | 7.6% |
| % of residents diagnosed with depression | 33.5% | 23.9% |
| % of residents receiving depression medication | 63.8% | 47.8% |
| Taken antipsychotics without a diagnosis of psychosis | 35.3% | 26.9% |
| Daily physical restraints | 9.9% | 9.1% |

Source: Canadian Institute for Health Information

| Facility Fees for Extra Services | | | | | | | |
|------------------------------------|----------|-----------------------------------|----------|--|--|--|--|
| Service | Included | Service | Included | | | | |
| Personal cable monthly service | No | Personal internet monthly service | No | | | | |
| Personal telephone monthly service | No | Other fees | | | | | |

Source: Facility

Link to web page

https://www.interiorhealth.ca/FindUs/_layouts/FindUs/service.aspx?svcloc=Pleasant%20Valley%20Manor

Point Grey Private Hospital QUICK FACTS as of January 2017

See the residential care survey results for this facility – https://surveybcseniors.org/carehomeresults/point-grey-private-hospital-vcha/



| Funding | |
|--|------|
| Funded nursing care hours per resident per day | 2.57 |
| Funded Allied Health hours per resident per day | 0.14 |
| Total 2015/16 funded direct care hours per resident per day | 2.71 |

Source: Health Authority

| Beds & Rooms | | | | | | |
|---|----------|----------------------|----------|--|--|--|
| Beds* | Quantity | Room Configuration** | Quantity | | | |
| Private beds (not publicly funded) | 4 | Private rooms | 31 | | | |
| Publicly funded beds (short- and long-term) | 67 | Semi-private rooms | 20 | | | |
| Total beds | 71 | Multi-person rooms | 0 | | | |

Point Grey Private Hospital QUICK FACTS continued

| Licensing (as of Dec 7, 2016) | | | | | | | |
|-----------------------------------|-----------------|-----------------|----------------------|-------------------------------------|-----------------|-----------------|----------------------|
| Date of last licensing inspection | | | t 2015 | Reason for licensing inspection | | Follow-up | |
| Complaints 2015-16 | | Quantity | | Complaints 2015-16 | | Quantity | |
| Number of licensing complaints | | | not lable | Number substantiated licensing com | olaints | | not lable |
| Incidents 2015-16 | Total Number | Per 100 beds | BC Avg / 100 beds | | Total Number | Per 100 beds | BC Avg / 100 beds |
| Disease outbreak or occurrence | 0 | 0.0 | 0.7 | Medication error with adverse event | 0 | 0.0 | 0.2 |
| Abuse/neglect | 0 | 0.0 | 1.0 | Missing or wandering person | 0 | 0.0 | 1.6 |
| Fall with injury/Adverse event | 1 | 1.4 | 11.9 | Other injury | 1 | 1.4 | 1.6 |
| Food or other poisoning | 0 | 0.0 | 0.1 | Aggression between persons in care | 0 | 0.0 | 1.5 |

Source: Health Authority

| Care Services & Quality (Oct 1, 2015-Sept 30, 2016) | Facility | BC Avg |
|---|----------|--------|
| % of residents receiving physical therapy | 3.5% | 13.2% |
| % of residents receiving recreation therapy | 4.1% | 27.9% |
| % of residents receiving occupational therapy | 0.0%* | 7.6% |
| % of residents diagnosed with depression | 25.7% | 23.9% |
| % of residents receiving depression medication | 44.0% | 47.8% |
| Taken antipsychotics without a diagnosis of psychosis | 19.6% | 26.9% |
| Daily physical restraints | 18.4% | 9.1% |

Source: Canadian Institute for Health Information; * Zero indicates service is either not provided, or facility is not reporting data.

| Facility Fees for Extra Services | | | | | | |
|------------------------------------|----------|-----------------------------------|------------------------|--|--|--|
| Service | Included | Service | Included | | | |
| Personal cable monthly service | No | Personal internet monthly service | No | | | |
| Personal telephone monthly service | No | Other fees | Hairdresser, foot care | | | |

Source: Facility

Link to web page

http://www.vch.ca/locations-and-services/find-health-services/residential-care/vancouver-residential-care/point-grey-private-hospital/



Polson Place (Vernon Jubilee Hospital) QUICK FACTS as of January 2017

See the residential care survey results for this facility – https://surveybcseniors.org/carehomeresults/polson-place-vernon-jubilee-hospital-iha/

| Facility | Polson Place (Vernon Jubilee Hospital) | | | | | |
|----------------------------------|--|--|--|--|--|--|
| Health authority | Interior Health | Regulation/ Legislation | Hospital Act | | | |
| Street address | 2101 32nd Street | Accredited | Vos (Ost 2010) | | | |
| City/postal code | Vernon, BC V1T 5L2 | (Expiry date) | Yes (Oct 2019) | | | |
| Phone number | (250) 558-1200 | Accreditation status | Accredited | | | |
| Operator (name) | Interior Health | Contact for complaints | Manager / Resident Care Coordinator | | | |
| Opened | 1980 | Phone number of | (250) 558-1318 / (250) 558-1346 | | | |
| Councils | Separate Resident & Family | complaint contact | (230) 330-13107 (230) 330-1340 | | | |
| Meetings held | Regular Schedule | Current language(s) spoken by staff | English | | | |
| Food services provided by: | Operator | Visitor parking (cost) | Yes (no fee) | | | |
| Food prepared and cooked on site | No | Personal spending account (comfort fund) | Yes | | | |

| Funding | |
|--|------|
| Funded nursing care hours per resident per day | 2.90 |
| Funded Allied Health hours per resident per day | 0.36 |
| Total 2015/16 funded direct care hours per resident per day | 3.26 |

Source: Health Authority

| Beds & Rooms | | | | | |
|---|----------|----------------------|----------|--|--|
| Beds* | Quantity | Room Configuration** | Quantity | | |
| Private beds (not publicly funded) | 0 | Private rooms | 15 | | |
| Publicly funded beds (short- and long-term) | 97 | Semi-private rooms | 9 | | |
| Total beds | 97 | Multi-person rooms | 16 | | |

Polson Place (Vernon Jubilee Hospital) QUICK FACTS continued

| Licensing (as of Dec 7, 2016) | | | | | | | |
|-----------------------------------|-----------------|-----------------|-------------------------|---|-----------------|-----------------|----------------------|
| Date of last licensing inspection | | 03 Feb 2016 | | Reason for licensing inspection | | Monitoring | |
| Complaints 2015-16 | | Qua | Quantity Complaints 201 | | 015-16 | Quantity | |
| Number of licensing complaints | | (|) | Number substantiated licensing complaints | | 0 | |
| Incidents 2015-16 | Total Number | Per 100 beds | BC Avg / 100 beds | | Total Number | Per 100 beds | BC Avg / 100 beds |
| Disease outbreak or occurrence | 1 | 1.0 | 0.7 | Medication error with adverse event | 0 | 0.0 | 0.2 |
| Abuse/neglect | 0 | 0.0 | 1.0 | Missing or wandering person | 0 | 0.0 | 1.6 |
| Fall with injury/Adverse event | 17 | 17.5 | 11.9 | Other injury | 3 | 3.1 | 1.6 |
| Food or other poisoning | 0 | 0.0 | 0.1 | Aggression between persons in care | 2 | 2.1 | 1.5 |

Source: Health Authority

| Care Services & Quality (Oct 1, 2015-Sept 30, 2016) | Facility | BC Avg |
|---|----------|--------|
| % of residents receiving physical therapy | 12.4% | 13.2% |
| % of residents receiving recreation therapy | 35.9% | 27.9% |
| % of residents receiving occupational therapy | 11.0% | 7.6% |
| % of residents diagnosed with depression | 37.2% | 23.9% |
| % of residents receiving depression medication | 60.6% | 47.8% |
| Taken antipsychotics without a diagnosis of psychosis | 25.6% | 26.9% |
| Daily physical restraints | 13.0% | 9.1% |

Source: Canadian Institute for Health Information

| Facility Fees for Extra Services | | | | | |
|------------------------------------|----------|-----------------------------------|----------|--|--|
| Service | Included | Service | Included | | |
| Personal cable monthly service | No | Personal internet monthly service | No | | |
| Personal telephone monthly service | No | Other fees | | | |

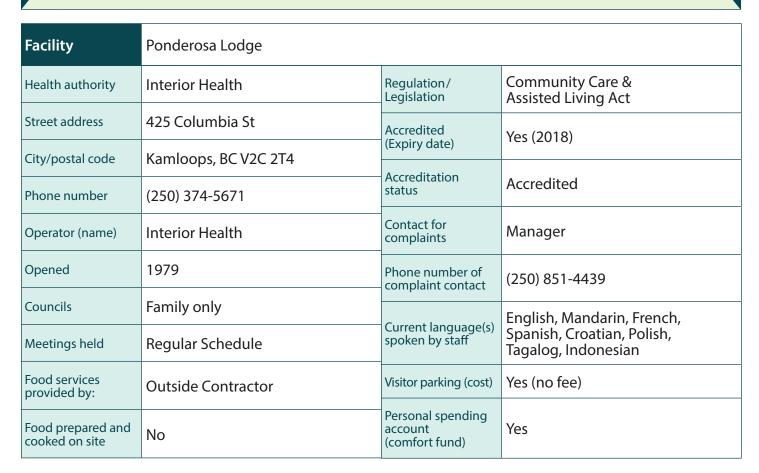
Source: Facility

Link to web page

https://www.interiorhealth.ca/FindUs/_layouts/FindUs/service.aspx?svcloc=Polson%20Residential%20Care



See the residential care survey results for this facility – https://surveybcseniors.org/carehomeresults/ponderosa-lodge-iha/



| Funding | |
|--|------|
| Funded nursing care hours per resident per day | 2.85 |
| Funded Allied Health hours per resident per day | 0.36 |
| Total 2015/16 funded direct care hours per resident per day | 3.21 |

Source: Health Authority

| Beds & Rooms | | | | | |
|---|----------|----------------------|----------|--|--|
| Beds* | Quantity | Room Configuration** | Quantity | | |
| Private beds (not publicly funded) | 0 | Private rooms | 90 | | |
| Publicly funded beds (short- and long-term) | 92 | Semi-private rooms | 1 | | |
| Total beds | 92 | Multi-person rooms | 0 | | |

Ponderosa Lodge QUICK FACTS continued

| Licensing (as of Dec 7, 2016) | | | | | | | |
|-----------------------------------|-----------------|-----------------|----------------------|-------------------------------------|-----------------|-----------------|----------------------|
| Date of last licensing inspection | | 21 Mar 2016 | | Reason for licensing inspection | | Monitoring | |
| Complaints 2015-16 | | Qua | ntity | Complaints 2015 | | Quantity | |
| Number of licensing complaints | | (|) | Number substantiated licensing com | plaints | (|) |
| Incidents 2015-16 | Total Number | Per 100 beds | BC Avg / 100 beds | | Total Number | Per 100 beds | BC Avg / 100 beds |
| Disease outbreak or occurrence | 2 | 2.2 | 0.7 | Medication error with adverse event | 0 | 0.0 | 0.2 |
| Abuse/neglect | 0 | 0.0 | 1.0 | Missing or wandering person | 1 | 1.1 | 1.6 |
| Fall with injury/Adverse event | 10 | 10.9 | 11.9 | Other injury | 1 | 1.1 | 1.6 |
| Food or other poisoning | 0 | 0.0 | 0.1 | Aggression between persons in care | 0 | 0.0 | 1.5 |

Source: Health Authority

| Care Services & Quality (Oct 1, 2015-Sept 30, 2016) | Facility | BC Avg |
|---|----------|--------|
| % of residents receiving physical therapy | 29.8% | 13.2% |
| % of residents receiving recreation therapy | 0.0%* | 27.9% |
| % of residents receiving occupational therapy | 12.6% | 7.6% |
| % of residents diagnosed with depression | 13.5% | 23.9% |
| % of residents receiving depression medication | 47.5% | 47.8% |
| Taken antipsychotics without a diagnosis of psychosis | 25.5% | 26.9% |
| Daily physical restraints | 1.5% | 9.1% |

Source: Canadian Institute for Health Information; * Zero indicates service is either not provided, or facility is not reporting data.

| Facility Fees for Extra Services | | | | |
|------------------------------------|----------|-----------------------------------|----------|--|
| Service | Included | Service | Included | |
| Personal cable monthly service | No | Personal internet monthly service | No | |
| Personal telephone monthly service | No | Other fees | | |

Source: Facility

Link to web page

https://www.interiorhealth.ca/FindUs/_layouts/FindUs/service.aspx?svcloc=Ponderosa%20Lodge

Poplar Ridge Pavilion (Kootenay Boundary Hospital) QUICK FACTS

as of January 2017

See the residential care survey results for this facility – https://surveybcseniors.org/carehomeresults/poplar-ridge-pavilion-kooteney-boundary-hospital-iha/

| Facility Poplar Ridge Pavilion (Kootenay Boundary Hospital) | | | | |
|---|----------------------------|--|---|--|
| Health authority | Interior Health | Regulation/ Legislation | Hospital Act | |
| Street address | 1200 Hospital Bench | Accredited | Vos (Ost 2010) | |
| City/postal code | Trail, BC V1R 4M1 | (Expiry date) | Yes (Oct 2019) | |
| Phone number | (250) 368-3311 | Accreditation status | Accredited | |
| Operator (name) | Interior Health | Contact for complaints | Residential Care Coordinator / Social Worker | |
| Opened | 1972 | Phone number of | 250 260 2211 avt 2226 | |
| Councils | Separate Resident & Family | complaint contact | 250-368-3311 ext 2226 | |
| Meetings held | Regular Schedule | Current language(s) spoken by staff | English, Italian, Filipino, Hindi | |
| Food services provided by: | Operator | Visitor parking (cost) | Yes (no fee) | |
| Food prepared and cooked on site | Primarily | Personal spending account (comfort fund) | Yes | |

| Funding | |
|--|------|
| Funded nursing care hours per resident per day | 2.85 |
| Funded Allied Health hours per resident per day | 0.38 |
| Total 2015/16 funded direct care hours per resident per day | 3.23 |

Source: Health Authority

| Beds & Rooms | | | | | |
|---|----------|----------------------|----------|--|--|
| Beds* | Quantity | Room Configuration** | Quantity | | |
| Private beds (not publicly funded) | 0 | Private rooms | 5 | | |
| Publicly funded beds (short- and long-term) | 49 | Semi-private rooms | 14 | | |
| Total beds | 49 | Multi-person rooms | 4 | | |

Poplar Ridge Pavilion (Kootenay Boundary Hospital) QUICK FACTS continued

| Licensing (as of Dec 7, 2016) | | | | | | | |
|-----------------------------------|-----------------|-----------------|----------------------|---|-----------------|-----------------|----------------------|
| Date of last licensing inspection | | 08 May 2015 | | Reason for licensing inspection | | Monitoring | |
| Complaints 2 | 015-16 | Qua | ntity | Complaints 2 | 015-16 | Qua | ntity |
| Number of licensing complaints | | 0 | | Number substantiated licensing complaints | | 0 | |
| Incidents 2015-16 | Total Number | Per 100 beds | BC Avg / 100 beds | | Total Number | Per 100 beds | BC Avg / 100 beds |
| Disease outbreak or occurrence | 0 | 0.0 | 0.7 | Medication error with adverse event | 0 | 0.0 | 0.2 |
| Abuse/neglect | 0 | 0.0 | 1.0 | Missing or wandering person | 2 | 4.1 | 1.6 |
| Fall with injury/Adverse event | 2 | 4.1 | 11.9 | Other injury | 0 | 0.0 | 1.6 |
| Food or other poisoning | 0 | 0.0 | 0.1 | Aggression between persons in care | 0 | 0.0 | 1.5 |

Source: Health Authority

| Care Services & Quality (Oct 1, 2015-Sept 30, 2016) | Facility | BC Avg |
|---|----------|--------|
| % of residents receiving physical therapy | 8.8% | 13.2% |
| % of residents receiving recreation therapy | 72.3% | 27.9% |
| % of residents receiving occupational therapy | 8.8% | 7.6% |
| % of residents diagnosed with depression | 27.8% | 23.9% |
| % of residents receiving depression medication | 54.6% | 47.8% |
| Taken antipsychotics without a diagnosis of psychosis | 38.6% | 26.9% |
| Daily physical restraints | 0.3% | 9.1% |

Source: Canadian Institute for Health Information

| Facility Fees for Extra Services | | | | | |
|------------------------------------|----------|-----------------------------------|----------|--|--|
| Service | Included | Service | Included | | |
| Personal cable monthly service | No | Personal internet monthly service | No | | |
| Personal telephone monthly service | No | Other fees | | | |

Source: Facility

Link to web page

https://www.interiorhealth.ca/FindUs/_layouts/FindUs/service.aspx?svcloc=Poplar%20Ridge%20Pavilion

Powell River General Hospital – Evergreen ECU QUICK FACTS

as of January 2017

See the residential care survey results for this facility – https://surveybcseniors.org/carehomeresults/powell-river-general-hospital-evergreen-ecu-vcha/



| Funding | |
|--|------|
| Funded nursing care hours per resident per day | 2.75 |
| Funded Allied Health hours per resident per day | 0.23 |
| Total 2015/16 funded direct care hours per resident per day | 2.98 |

Source: Health Authority

| Beds & Rooms | | | | | |
|---|----------|----------------------|----------|--|--|
| Beds* | Quantity | Room Configuration** | Quantity | | |
| Private beds (not publicly funded) | 0 | Private rooms | 6 | | |
| Publicly funded beds (short- and long-term) | 75 | Semi-private rooms | 4 | | |
| Total beds | 75 | Multi-person rooms | 15 | | |

Powell River General Hospital – Evergreen ECU QUICK FACTS continued

| Licensing (as of Dec 7, 2016) | | | | | | | |
|-----------------------------------|--|-----------------|-------------------------|-------------------------------------|-----------------|-----------------|----------------------|
| Date of last licensing inspection | | 03 May 2016 | | Reason for licensing inspection | | Routine | |
| Complaints 2015-16 Q | | Qua | Quantity Complaints 201 | | 015-16 | Quantity | |
| Number of licensing complaints | Info not available Number substantiated licensing complaints | | Info not available | | | | |
| Incidents 2015-16 | Total Number | Per 100 beds | BC Avg / 100 beds | | Total Number | Per 100 beds | BC Avg / 100 beds |
| Disease outbreak or occurrence | 0 | 0.0 | 0.7 | Medication error with adverse event | 0 | 0.0 | 0.2 |
| Abuse/neglect | 0 | 0.0 | 1.0 | Missing or wandering person | 0 | 0.0 | 1.6 |
| Fall with injury/Adverse event | 1 | 1.3 | 11.9 | Other injury | 0 | 0.0 | 1.6 |
| Food or other poisoning | 0 | 0.0 | 0.1 | Aggression between persons in care | 1 | 1.3 | 1.5 |

Source: Health Authority

| Care Services & Quality (Oct 1, 2015-Sept 30, 2016) | Facility | BC Avg |
|---|----------|--------|
| % of residents receiving physical therapy | 2.4% | 13.2% |
| % of residents receiving recreation therapy | 1.3% | 27.9% |
| % of residents receiving occupational therapy | 0.0%* | 7.6% |
| % of residents diagnosed with depression | 14.1% | 23.9% |
| % of residents receiving depression medication | 54.1% | 47.8% |
| Taken antipsychotics without a diagnosis of psychosis | 39.7% | 26.9% |
| Daily physical restraints | 10.4% | 9.1% |

Source: Canadian Institute for Health Information; * Zero indicates service is either not provided, or facility is not reporting data.

| Facility Fees for Extra Services | | | | | |
|------------------------------------|----------|-----------------------------------|--------------------------------------|--|--|
| Service | Included | Service | Included | | |
| Personal cable monthly service | No | Personal internet monthly service | No | | |
| Personal telephone monthly service | No | Other fees | Personal Care fee for personal items | | |

Source: Facility

Link to web page

http://www.vch.ca/locations-and-services/find-health-services/residential-care/sunshine-coast-residential-care/evergreen-extended-care/



See the residential care survey results for this facility – https://surveybcseniors.org/carehomeresults/purdy-pavilion-vcha/



| Funding | |
|--|------|
| Funded nursing care hours per resident per day | 2.86 |
| Funded Allied Health hours per resident per day | 0.30 |
| Total 2015/16 funded direct care hours per resident per day | 3.16 |

Source: Health Authority

| Beds & Rooms | | | | | |
|---|----------|----------------------|----------|--|--|
| Beds* | Quantity | Room Configuration** | Quantity | | |
| Private beds (not publicly funded) | 0 | Private rooms | 23 | | |
| Publicly funded beds (short- and long-term) | 199 | Semi-private rooms | 0 | | |
| Total beds | 199 | Multi-person rooms | 60 | | |

Purdy Pavilion QUICK FACTS continued

| Licensing (as of Dec 7, 2016) | | | | | | | |
|-----------------------------------|-----------------|---|----------------------|-------------------------------------|-----------------|-----------------|----------------------|
| Date of last licensing inspection | | 22 Jun 2016 | | Reason for licensing inspection | | Routine | |
| Complaints 2015-16 Quantity | | ntity | Complaints 2015-16 | | Qua | ntity | |
| Number of licensing complaints | | 1 Number substantiated licensing complaints | | 0 | | | |
| Incidents 2015-16 | Total Number | Per 100 beds | BC Avg / 100 beds | | Total Number | Per 100 beds | BC Avg / 100 beds |
| Disease outbreak or occurrence | 0 | 0.0 | 0.7 | Medication error with adverse event | 0 | 0.0 | 0.2 |
| Abuse/neglect | 0 | 0.0 | 1.0 | Missing or wandering person | 0 | 0.0 | 1.6 |
| Fall with injury/Adverse event | 7 | 3.5 | 11.9 | Other injury | 0 | 0.0 | 1.6 |
| Food or other poisoning | 0 | 0.0 | 0.1 | Aggression between persons in care | 0 | 0.0 | 1.5 |

Source: Health Authority

| Care Services & Quality (Oct 1, 2015-Sept 30, 2016) | Facility | BC Avg |
|---|----------|--------|
| % of residents receiving physical therapy | 34.6% | 13.2% |
| % of residents receiving recreation therapy | 4.8% | 27.9% |
| % of residents receiving occupational therapy | 9.7% | 7.6% |
| % of residents diagnosed with depression | 18.9% | 23.9% |
| % of residents receiving depression medication | 43.8% | 47.8% |
| Taken antipsychotics without a diagnosis of psychosis | 33.1% | 26.9% |
| Daily physical restraints | 5.0% | 9.1% |

Source: Canadian Institute for Health Information

| Facility Fees for Extra Services | | | | | |
|------------------------------------|----------|-----------------------------------|----------|--|--|
| Service | Included | Service | Included | | |
| Personal cable monthly service | No | Personal internet monthly service | No | | |
| Personal telephone monthly service | No | Other fees | | | |

Source: Facility

Link to web page

http://www.vch.ca/locations-and-services/find-health-services/residential-care/vancouver-residential-care/harry-purdy-pavilion/



See the residential care survey results for this facility – https://surveybcseniors.org/carehomeresults/qualicum-manor-island/

| Facility | Qualicum Manor | | | | |
|----------------------------------|---------------------------------------|--|---|--|--|
| Health authority | Vancouver Island | Regulation/ Legislation | Community Care & Assisted Living Act | | |
| Street address | 124 Fourth Ave East | Accredited | | | |
| City/postal code | Qualicum Beach, BC V9K 1N6 | (Expiry date) | Yes (Feb 2019) | | |
| Phone number | (250) 752-1262 | Accreditation status | Primer | | |
| Operator (name) | Qualicum Manor Ltd | Contact for | Director of Care | | |
| Opened | 2005 | complaints | | | |
| Councils | Combined Resident & Family Council | Phone number of complaint contact | (250) 752-1262 ext 4 | | |
| Meetings held | Regular Schedule | Current language(s) spoken by staff | English, Tagalog, French | | |
| Food services provided by: | Operator | Visitor parking (cost) | Yes (no fee) | | |
| Food prepared and cooked on site | Yes | Personal spending account (comfort fund) | Yes | | |

| Funding | |
|--|-----------------------|
| Funded nursing care hours per resident per day | Info not available |
| Funded Allied Health hours per resident per day | Info not available |
| Total 2015/16 funded direct care hours per resident per day | 3.12 |

Source: Health Authority

| Beds & Rooms | | | | | |
|---|----------|----------------------|----------|--|--|
| Beds* | Quantity | Room Configuration** | Quantity | | |
| Private beds (not publicly funded) | 25 | Private rooms | 34 | | |
| Publicly funded beds (short- and long-term) | 35 | Semi-private rooms | 13 | | |
| Total beds | 60 | Multi-person rooms | 0 | | |

Qualicum Manor QUICK FACTS continued

| Licensing (as of Dec 7, 2016) | | | | | | | |
|-----------------------------------|-----------------|-----------------|----------------------|---|-----------------|-----------------|----------------------|
| Date of last licensing inspection | | 09 Jur | า 2016 | Reason for licensing inspection | | Follo | w-up |
| Complaints 2 | 015-16 | Qua | ntity | Complaints 2 | 015-16 | Qua | ntity |
| Number of licensing complaints | | | 1 | Number substantiated licensing complaints | | 1 | |
| Incidents 2015-16 | Total Number | Per 100 beds | BC Avg / 100 beds | | Total Number | Per 100 beds | BC Avg / 100 beds |
| Disease outbreak or occurrence | 0 | 0.0 | 0.7 | Medication error with adverse event | 0 | 0.0 | 0.2 |
| Abuse/neglect | 0 | 0.0 | 1.0 | Missing or wandering person | 0 | 0.0 | 1.6 |
| Fall with injury/Adverse event | 3 | 5.0 | 11.9 | Other injury | 0 | 0.0 | 1.6 |
| Food or other poisoning | 0 | 0.0 | 0.1 | Aggression between persons in care | 0 | 0.0 | 1.5 |

Source: Health Authority

| Care Services & Quality (Oct 1, 2015-Sept 30, 2016) | Facility | BC Avg |
|---|----------|--------|
| % of residents receiving physical therapy | 0.7% | 13.2% |
| % of residents receiving recreation therapy | 0.0%* | 27.9% |
| % of residents receiving occupational therapy | 0.7% | 7.6% |
| % of residents diagnosed with depression | 20.7% | 23.9% |
| % of residents receiving depression medication | 58.5% | 47.8% |
| Taken antipsychotics without a diagnosis of psychosis | 39.1% | 26.9% |
| Daily physical restraints | 23.1% | 9.1% |

Source: Canadian Institute for Health Information; * Zero indicates service is either not provided, or facility is not reporting data.

| Facility Fees for Extra Services | | | | | | |
|------------------------------------|----------|-----------------------------------|----------|--|--|--|
| Service | Included | Service | Included | | | |
| Personal cable monthly service | No | Personal internet monthly service | Yes | | | |
| Personal telephone monthly service | No | Other fees | | | | |

Source: Facility

Link to web page

http://www.viha.ca/hcc/residential/locations/qualicum_manor.htm



Queen Charlotte Islands General Hospital QUICK FACTS as of January 2017

Resident survey feedback on this facility – (Facility-level results for facilities with fewer than 10 respondents are not accessible)



| Facility | Queen Charlotte Islands General Hospital | | | | | |
|----------------------------------|--|--|--------------------|--|--|--|
| Health authority | Northern Health | Regulation/ Legislation | Hospital Act | | | |
| Street address | 3209 Oceanview Drive | Accredited | Voc | | | |
| City/postal code | Queen Charlotte, BC V0T 1S0 | (Expiry date) | Yes | | | |
| Phone number | (250) 559-4300 | Accreditation status | Info not available | | | |
| Operator (name) | Northern Health | Contact for complaints | Info not available | | | |
| Opened | 1950 | Phone number of | Info not available | | | |
| Councils | No Councils | complaint contact | THIO HOL available | | | |
| Meetings held | No Meetings | Current language(s) spoken by staff | Info not available | | | |
| Food services provided by: | Operator | Visitor parking (cost) | Info not available | | | |
| Food prepared and cooked on site | Yes | Personal spending account (comfort fund) | Info not available | | | |

| Funding | |
|--|-----------------------|
| Funded nursing care hours per resident per day | Info not available |
| Funded Allied Health hours per resident per day | Info not available |
| Total 2015/16 funded direct care hours per resident per day | Info not available |

Source: Health Authority

| Beds & Rooms | | | | | |
|---|----------|----------------------|----------|--|--|
| Beds* | Quantity | Room Configuration** | Quantity | | |
| Private beds (not publicly funded) | 0 | Private rooms | 0 | | |
| Publicly funded beds (short- and long-term) | 8 | Semi-private rooms | 2 | | |
| Total beds | 8 | Multi-person rooms | 2 | | |

Queen Charlotte Islands General Hospital QUICK FACTS continued

| Licensing (as of Dec 7, 2016) | | | | | | | |
|-----------------------------------|-----------------|-----------------|----------------------|---|-----------------|-----------------------|----------------------|
| Date of last licensing inspection | | 10 Ap | r 2012 | Reason for licensing inspection | | Rou | tine |
| Complaints 2 | 015-16 | Quantity | | Complaints 2 | 015-16 | Qua | ntity |
| Number of licensing complaints | | | not lable | Number substantiated licensing complaints | | Info not available | |
| Incidents 2015-16 | Total Number | Per 100 beds | BC Avg / 100 beds | | Total Number | Per 100 beds | BC Avg / 100 beds |
| Disease outbreak or occurrence | 0 | 0.0 | 0.7 | Medication error with adverse event | 0 | 0.0 | 0.2 |
| Abuse/neglect | 0 | 0.0 | 1.0 | Missing or wandering person | 0 | 0.0 | 1.6 |
| Fall with injury/Adverse event | 0 | 0.0 | 11.9 | Other injury | 0 | 0.0 | 1.6 |
| Food or other poisoning | 0 | 0.0 | 0.1 | Aggression between persons in care | 0 | 0.0 | 1.5 |

Source: Health Authority

| Care Services & Quality (Oct 1, 2015-Sept 30, 2016) | Facility | BC Avg |
|---|----------|--------|
| % of residents receiving physical therapy | 55.6% | 13.2% |
| % of residents receiving recreation therapy | 44.4% | 27.9% |
| % of residents receiving occupational therapy | 0.0%* | 7.6% |
| % of residents diagnosed with depression | 33.3% | 23.9% |
| % of residents receiving depression medication | 88.9% | 47.8% |
| Taken antipsychotics without a diagnosis of psychosis | 44.9% | 26.9% |
| Daily physical restraints | 9.9% | 9.1% |

Source: Canadian Institute for Health Information; * Zero indicates service is either not provided, or facility is not reporting data.

| Facility Fees for Extra Services | | | | | | |
|------------------------------------|----------|-----------------------------------|----------|--|--|--|
| Service | Included | Service | Included | | | |
| Personal cable monthly service | Yes | Personal internet monthly service | No | | | |
| Personal telephone monthly service | No | Other fees | | | | |

Source: Facility

Link to web page

https://northernhealth.ca/YourHealth/HomeandCommunityCare/HomeandCommunityCareServices/ResidentialCare/ResidentialCareFacilities.aspx#12880444-queen-charlotte-city-queen-charlotte-islandsgeneral-hospital



See the residential care survey results for this facility – https://surveybcseniors.org/carehomeresults/queens-park-fha/



| Funding | |
|--|------|
| Funded nursing care hours per resident per day | 3.26 |
| Funded Allied Health hours per resident per day | 0.40 |
| Total 2015/16 funded direct care hours per resident per day | 3.66 |

Source: Health Authority

| Beds & Rooms | | | | | | |
|---|----------|----------------------|----------|--|--|--|
| Beds* | Quantity | Room Configuration** | Quantity | | | |
| Private beds (not publicly funded) | 0 | Private rooms | 14 | | | |
| Publicly funded beds (short- and long-term) | 158 | Semi-private rooms | 2 | | | |
| Total beds | 158 | Multi-person rooms | 32 | | | |

Queen's Park QUICK FACTS continued

| Licensing (as of Dec 7, 2016) | | | | | | | | |
|-----------------------------------|-----------------|-----------------|----------------------|---|-----------------|-----------------|----------------------|--|
| Date of last licensing inspection | | 12 Jar | า 2016 | Reason for licensing inspection | | Follow-up | | |
| Complaints 2 | 015-16 | Qua | ntity | Complaints 2 | 015-16 | Qua | ntity | |
| Number of licensing complaints | | (|) | Number substantiated licensing complaints | | 0 | | |
| Incidents 2015-16 | Total Number | Per 100 beds | BC Avg / 100 beds | | Total Number | Per 100 beds | BC Avg / 100 beds | |
| Disease outbreak or occurrence | 1 | 0.6 | 0.7 | Medication error with adverse event | 0 | 0.0 | 0.2 | |
| Abuse/neglect | 2 | 1.3 | 1.0 | Missing or wandering person | 8 | 5.1 | 1.6 | |
| Fall with injury/Adverse event | 9 | 5.7 | 11.9 | Other injury | 2 | 1.3 | 1.6 | |
| Food or other poisoning | 0 | 0.0 | 0.1 | Aggression between persons in care | 2 | 1.3 | 1.5 | |

Source: Health Authority

| Care Services & Quality (Oct 1, 2015-Sept 30, 2016) | Facility | BC Avg |
|---|----------|--------|
| % of residents receiving physical therapy | 10.8% | 13.2% |
| % of residents receiving recreation therapy | 17.8% | 27.9% |
| % of residents receiving occupational therapy | 3.9% | 7.6% |
| % of residents diagnosed with depression | 13.7% | 23.9% |
| % of residents receiving depression medication | 37.4% | 47.8% |
| Taken antipsychotics without a diagnosis of psychosis | 26.2% | 26.9% |
| Daily physical restraints | 15.2% | 9.1% |

Source: Canadian Institute for Health Information

| Facility Fees for Extra Services | | | | | | | |
|------------------------------------|----------|-----------------------------------|----------|--|--|--|--|
| Service | Included | Service | Included | | | | |
| Personal cable monthly service | No | Personal internet monthly service | No | | | | |
| Personal telephone monthly service | No | Other fees | | | | | |

Source: Facility

Link to web page

http://www.fraserhealth.ca/find-us/residential-care-facilities/residential-care---new-wesminster/queen-spark-care-centre

R.W. Large Memorial Hospital QUICK FACTS as of January 2017

Resident survey feedback on this facility – (Facility-level results for facilities with fewer than 10 respondents are not accessible)



| Facility | R.W. Large Memorial Hospital | | | | | |
|----------------------------------|------------------------------|--|----------------------------|--|--|--|
| Health authority | Vancouver Coastal | Regulation/ Legislation | Hospital Act | | | |
| Street address | 88 Waglisla Street | Accredited | Yes (Sep 2016) | | | |
| City/postal code | Bella Bella, BC V0T 1Z0 | (Expiry date) | 1es (3ep 2010) | | | |
| Phone number | (250) 957-2314 | Accreditation status | Accredited | | | |
| Operator (name) | Vancouver Coastal Health | Contact for complaints | Manager, Clinical Services | | | |
| Opened | 1980 | Phone number of | (250) 957-2314 ext 231 | | | |
| Councils | No Councils | complaint contact | (230) 337-2314 EXT 231 | | | |
| Meetings held | N/A | Current language(s) spoken by staff | English | | | |
| Food services provided by: | Operator | Visitor parking (cost) | Yes (no fee) | | | |
| Food prepared and cooked on site | Yes | Personal spending account (comfort fund) | Yes | | | |

| Funding | |
|--|-----------------------|
| Funded nursing care hours per resident per day | Info not available |
| Funded Allied Health hours per resident per day | Info not available |
| Total 2015/16 funded direct care hours per resident per day | Info not available |

Source: Health Authority

| Beds & Rooms | | | |
|---|----------|----------------------|----------|
| Beds* | Quantity | Room Configuration** | Quantity |
| Private beds (not publicly funded) | 0 | Private rooms | 7 |
| Publicly funded beds (short- and long-term) | 6 | Semi-private rooms | 0 |
| Total beds | 6 | Multi-person rooms | 0 |

R.W. Large Memorial Hospital QUICK FACTS continued

| Licensing (as of Dec 7, 2016) | | | | | | | | |
|-----------------------------------|---------------------------------------|-----------------|----------------------|-------------------------------------|-----------------|-----------------|----------------------|--|
| Date of last licensing inspection | | 03 Jur | า 2016 | Reason for licensing inspection | | Rou | tine | |
| Complaints 2 | 015-16 | Qua | ntity | Complaints 2 | 015-16 | Qua | ntity | |
| Number of licensing complaints | mber of licensing complaints Suppress | | ressed | Number substantiated licensing com | plaints | Suppr | ressed | |
| Incidents 2015-16 | Total Number | Per 100 beds | BC Avg / 100 beds | | Total Number | Per 100 beds | BC Avg / 100 beds | |
| Disease outbreak or occurrence | Suppr | ressed | 0.7 | Medication error with adverse event | Suppi | essed | 0.2 | |
| Abuse/neglect | Suppr | ressed | 1.0 | Missing or wandering person | Suppi | essed | 1.6 | |
| Fall with injury/Adverse event | Suppr | ressed | 11.9 | Other injury | Suppi | essed | 1.6 | |
| Food or other poisoning | Suppr | ressed | 0.1 | Aggression between persons in care | Suppi | essed | 1.5 | |

Source: Health Authority

| Care Services & Quality (Oct 1, 2015-Sept 30, 2016) | Facility | BC Avg |
|---|------------|--------|
| % of residents receiving physical therapy | Suppressed | 13.2% |
| % of residents receiving recreation therapy | Suppressed | 27.9% |
| % of residents receiving occupational therapy | Suppressed | 7.6% |
| % of residents diagnosed with depression | Suppressed | 23.9% |
| % of residents receiving depression medication | Suppressed | 47.8% |
| Taken antipsychotics without a diagnosis of psychosis | Suppressed | 26.9% |
| Daily physical restraints | Suppressed | 9.1% |

Source: Canadian Institute for Health Information

| Facility Fees for Extra Services | | | | | | | |
|------------------------------------|----------|-----------------------------------|----------|--|--|--|--|
| Service | Included | Service | Included | | | | |
| Personal cable monthly service | Yes | Personal internet monthly service | Yes | | | | |
| Personal telephone monthly service | No | Other fees | | | | | |

Source: Facility

Link to web page

http://www.vch.ca/locations-and-services/find-health-services/residential-care/central-coast-residential-care/r.w.-large-memorial-hospital/



See the residential care survey results for this facility – https://surveybcseniors.org/carehomeresults/rainbow-care-nha/



| Funding | |
|--|------|
| Funded nursing care hours per resident per day | 2.88 |
| Funded Allied Health hours per resident per day | 0.09 |
| Total 2015/16 funded direct care hours per resident per day | 2.97 |

Source: Health Authority

| Beds & Rooms | | | |
|---|----------|----------------------|----------|
| Beds* | Quantity | Room Configuration** | Quantity |
| Private beds (not publicly funded) | 0 | Private rooms | 19 |
| Publicly funded beds (short- and long-term) | 19 | Semi-private rooms | 0 |
| Total beds | 19 | Multi-person rooms | 0 |

Rainbow Care QUICK FACTS continued

| Licensing (as of Dec 7, 2016) | | | | | | | | |
|-----------------------------------|-----------------|-----------------|---|-------------------------------------|-----------------------|-----------------|----------------------|--|
| Date of last licensing inspection | | 16 Jan 2014 | | Reason for licensing inspection | | Routine | | |
| Complaints 2 | 015-16 | Quantity | | Complaints 2 | 015-16 | Quantity | | |
| Number of licensing complaints | | | Number substantiated licensing complaints | | Info not available | | | |
| Incidents 2015-16 | Total Number | Per 100 beds | BC Avg / 100 beds | | Total Number | Per 100 beds | BC Avg / 100 beds | |
| Disease outbreak or occurrence | 0 | 0.0 | 0.7 | Medication error with adverse event | 1 | 5.3 | 0.2 | |
| Abuse/neglect | 0 | 0.0 | 1.0 | Missing or wandering person | 0 | 0.0 | 1.6 | |
| Fall with injury/Adverse event | 1 | 5.3 | 11.9 | Other injury | 0 | 0.0 | 1.6 | |
| Food or other poisoning | 0 | 0.0 | 0.1 | Aggression between persons in care | 1 | 5.3 | 1.5 | |

Source: Health Authority

| Care Services & Quality (Oct 1, 2015-Sept 30, 2016) | Facility | BC Avg |
|---|----------|--------|
| % of residents receiving physical therapy | 0.0%* | 13.2% |
| % of residents receiving recreation therapy | 100.0% | 27.9% |
| % of residents receiving occupational therapy | 2.8% | 7.6% |
| % of residents diagnosed with depression | 24.2% | 23.9% |
| % of residents receiving depression medication | 43.5% | 47.8% |
| Taken antipsychotics without a diagnosis of psychosis | 10.7% | 26.9% |
| Daily physical restraints | 29.1% | 9.1% |

Source: Canadian Institute for Health Information; * Zero indicates service is either not provided, or facility is not reporting data.

| Facility Fees for Extra Services | | | | | | | | |
|---------------------------------------|----------|-----------------------------------|-----------------------------|--|--|--|--|--|
| Service | Included | Service | Included | | | | | |
| Personal cable monthly service | No | Personal internet monthly service | No | | | | | |
| Personal telephone monthly service | No | Other fees | Drugs not covered elsewhere | | | | | |

Source: Facility

Link to web page

https://northernhealth.ca/YourHealth/HomeandCommunityCare/HomeandCommunityCareServices/ResidentialCare/ResidentialCareFacilities.aspx#12880441-prince-george-rainbow-lodge



See the residential care survey results for this facility – https://surveybcseniors.org/carehomeresults/renfrew-care-centre-vcha/



| Funding | |
|--|------|
| Funded nursing care hours per resident per day | 2.47 |
| Funded Allied Health hours per resident per day | 0.12 |
| Total 2015/16 funded direct care hours per resident per day | 2.59 |

Source: Health Authority

| Beds & Rooms | | | | | | |
|---|----------|----------------------|----------|--|--|--|
| Beds* | Quantity | Room Configuration** | Quantity | | | |
| Private beds (not publicly funded) | 0 | Private rooms | 86 | | | |
| Publicly funded beds (short- and long-term) | 106 | Semi-private rooms | 10 | | | |
| Total beds | 106 | Multi-person rooms | 0 | | | |

Renfrew Care Centre QUICK FACTS continued

| Licensing (as of Dec 7, 2016) | | | | | | | |
|-----------------------------------|-----------------|-----------------|---|---|-----------------|-----------------------|----------------------|
| Date of last licensing inspection | | 26 Ju | 26 Jul 2016 Reason for licensing inspection | | | Routine | |
| Complaints 2 | 015-16 | Qua | ntity | Complaints 2015-16 | | 6 Quantity | |
| Number of licensing complaints | | | not lable | Number substantiated licensing complaints | | Info not available | |
| Incidents 2015-16 | Total Number | Per 100 beds | BC Avg / 100 beds | | Total Number | Per 100 beds | BC Avg / 100 beds |
| Disease outbreak or occurrence | 0 | 0.0 | 0.7 | Medication error with adverse event | 0 | 0.0 | 0.2 |
| Abuse/neglect | 0 | 0.0 | 1.0 | Missing or wandering person | 2 | 1.9 | 1.6 |
| Fall with injury/Adverse event | 12 | 11.3 | 11.9 | Other injury | 0 | 0.0 | 1.6 |
| Food or other poisoning | 0 | 0.0 | 0.1 | Aggression between persons in care | 0 | 0.0 | 1.5 |

Source: Health Authority

| Care Services & Quality (Oct 1, 2015-Sept 30, 2016) | Facility | BC Avg |
|---|----------|--------|
| % of residents receiving physical therapy | 0.9% | 13.2% |
| % of residents receiving recreation therapy | 0.9% | 27.9% |
| % of residents receiving occupational therapy | 0.2% | 7.6% |
| % of residents diagnosed with depression | 20.6% | 23.9% |
| % of residents receiving depression medication | 28.7% | 47.8% |
| Taken antipsychotics without a diagnosis of psychosis | 20.6% | 26.9% |
| Daily physical restraints | 3.2% | 9.1% |

Source: Canadian Institute for Health Information

| Facility Fees for Extra Services | | | | | | | |
|------------------------------------|----------|-----------------------------------|----------|--|--|--|--|
| Service | Included | Service | Included | | | | |
| Personal cable monthly service | No | Personal internet monthly service | No | | | | |
| Personal telephone monthly service | No | Other fees | | | | | |

Source: Facility

Link to web page

http://www.vch.ca/locations-and-services/find-health-services/residential-care/vancouver-residential-care/renfrew-care-centre/

http://www.retirementconcepts.com/locations/renfrew-care-centre/



See the residential care survey results for this facility – https://surveybcseniors.org/carehomeresults/rest-haven-lodge-island/

| Facility | Rest Haven Lodge | | |
|----------------------------------|---------------------------------------|--|---|
| Health authority | Vancouver Island | Regulation/ Legislation | Community Care & Assisted Living Act |
| Street address | 2281 Mills Road | Accredited | _ |
| City/postal code | Sidney, BC V8L 2C3 | (Expiry date) | No |
| Phone number | (250) 656-0717 | Accreditation status | N/A |
| Operator (name) | Adventist Health Care Home Society | Contact for complaints | Director of Care |
| Opened | 1982 | Phone number of complaint contact | (250) 656-0717 |
| Councils | Separate Resident & Family | · | |
| Meetings held | Regular Schedule | Current language(s) spoken by staff | French, English |
| Food services provided by: | Operator | Visitor parking (cost) | Yes (no fee) |
| Food prepared and cooked on site | Yes | Personal spending account (comfort fund) | Yes |

| Funding | |
|--|-----------------------|
| Funded nursing care hours per resident per day | Info not available |
| Funded Allied Health hours per resident per day | Info not available |
| Total 2015/16 funded direct care hours per resident per day | 3.12 |

Source: Health Authority

| Beds & Rooms | | | | | | |
|---|----------|----------------------|----------|--|--|--|
| Beds* | Quantity | Room Configuration** | Quantity | | | |
| Private beds (not publicly funded) | 0 | Private rooms | 73 | | | |
| Publicly funded beds (short- and long-term) | 73 | Semi-private rooms | 0 | | | |
| Total beds | 73 | Multi-person rooms | 0 | | | |

Rest Haven Lodge QUICK FACTS continued

| Licensing (as of Dec 7, 2016) | | | | | | | |
|-----------------------------------|-----------------|-----------------|-----------------------------|---|-----------------|-----------------|----------------------|
| Date of last licensing inspection | | 19 Aug 2015 | | Reason for licensing inspection | | Follow-up | |
| Complaints 2 | 015-16 | Qua | Quantity Complaints 2015-16 | | 015-16 | Qua | ntity |
| Number of licensing complaints | | 1 | 1 | Number substantiated licensing complaints | | 5 | |
| Incidents 2015-16 | Total Number | Per 100 beds | BC Avg / 100 beds | | Total Number | Per 100 beds | BC Avg / 100 beds |
| Disease outbreak or occurrence | 1 | 1.4 | 0.7 | Medication error with adverse event | 1 | 1.4 | 0.2 |
| Abuse/neglect | 0 | 0.0 | 1.0 | Missing or wandering person | 4 | 5.5 | 1.6 |
| Fall with injury/Adverse event | 14 | 19.2 | 11.9 | Other injury | 0 | 0.0 | 1.6 |
| Food or other poisoning | 0 | 0.0 | 0.1 | Aggression between persons in care | 4 | 5.5 | 1.5 |

Source: Health Authority

| Care Services & Quality (Oct 1, 2015-Sept 30, 2016) | Facility | BC Avg |
|---|----------|--------|
| % of residents receiving physical therapy | 16.7% | 13.2% |
| % of residents receiving recreation therapy | 61.0% | 27.9% |
| % of residents receiving occupational therapy | 0.0%* | 7.6% |
| % of residents diagnosed with depression | 46.9% | 23.9% |
| % of residents receiving depression medication | 63.3% | 47.8% |
| Taken antipsychotics without a diagnosis of psychosis | 17.2% | 26.9% |
| Daily physical restraints | 20.7% | 9.1% |

Source: Canadian Institute for Health Information; * Zero indicates service is either not provided, or facility is not reporting data.

| Facility Fees for Extra Services | | | | | | |
|------------------------------------|----------|-----------------------------------|----------|--|--|--|
| Service | Included | Service | Included | | | |
| Personal cable monthly service | No | Personal internet monthly service | No | | | |
| Personal telephone monthly service | No | Other fees | | | | |

Source: Facility

Link to web page

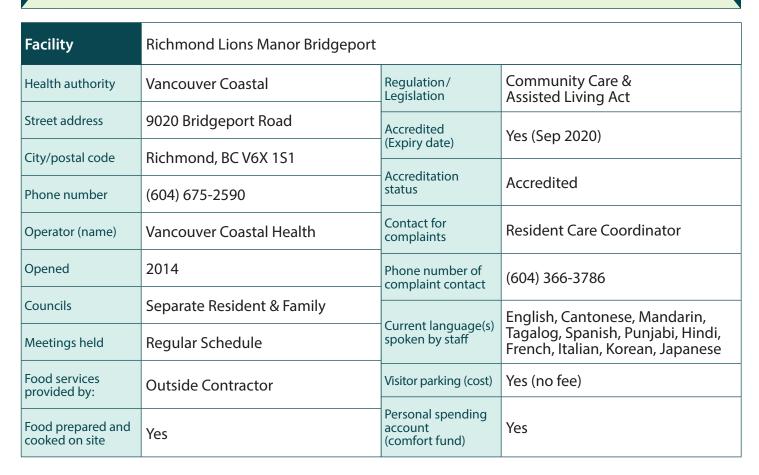
http://www.viha.ca/hcc/residential/locations/rest_haven_lodge.htm

http://www.resthavenlodge.ca/



Richmond Lions Manor Bridgeport QUICK FACTS as of January 2017

See the residential care survey results for this facility – https://surveybcseniors.org/carehomeresults/richmond-lions-manor-bridgeport-vcha/



| Funding | |
|--|------|
| Funded nursing care hours per resident per day | 2.53 |
| Funded Allied Health hours per resident per day | 0.29 |
| Total 2015/16 funded direct care hours per resident per day | 2.82 |

Source: Health Authority

| Beds & Rooms | | | | | |
|---|----------|----------------------|----------|--|--|
| Beds* | Quantity | Room Configuration** | Quantity | | |
| Private beds (not publicly funded) | 0 | Private rooms | 49 | | |
| Publicly funded beds (short- and long-term) | 93 | Semi-private rooms | 22 | | |
| Total beds | 93 | Multi-person rooms | 0 | | |

Richmond Lions Manor Bridgeport QUICK FACTS continued

| Licensing (as of Dec 7, 2016) | | | | | | | |
|-----------------------------------|-----------------|-----------------|----------------------|---|-----------------|-----------------------|----------------------|
| Date of last licensing inspection | | 25 Nov 2016 | | Reason for licensing inspection | | Routine | |
| Complaints 2 | 015-16 | Quantity | | Complaints 2015-16 | | Quantity | |
| Number of licensing complaints | | | not lable | INTIMOER SUBSTANTIATED IICENSING COMBIAINTS | | Info not available | |
| Incidents 2015-16 | Total Number | Per 100 beds | BC Avg / 100 beds | | Total Number | Per 100 beds | BC Avg / 100 beds |
| Disease outbreak or occurrence | 1 | 1.1 | 0.7 | Medication error with adverse event | 0 | 0.0 | 0.2 |
| Abuse/neglect | 0 | 0.0 | 1.0 | Missing or wandering person | 0 | 0.0 | 1.6 |
| Fall with injury/Adverse event | 6 | 6.5 | 11.9 | Other injury | 0 | 0.0 | 1.6 |
| Food or other poisoning | 0 | 0.0 | 0.1 | Aggression between persons in care | 2 | 2.2 | 1.5 |

Source: Health Authority

| Care Services & Quality (Oct 1, 2015-Sept 30, 2016) | Facility | BC Avg |
|---|----------|--------|
| % of residents receiving physical therapy | 41.6% | 13.2% |
| % of residents receiving recreation therapy | 3.2% | 27.9% |
| % of residents receiving occupational therapy | 38.6% | 7.6% |
| % of residents diagnosed with depression | 17.6% | 23.9% |
| % of residents receiving depression medication | 41.2% | 47.8% |
| Taken antipsychotics without a diagnosis of psychosis | 35.2% | 26.9% |
| Daily physical restraints | 0.0%* | 9.1% |

Source: Canadian Institute for Health Information; * Zero indicates service is either not provided, or facility is not reporting data.

| Facility Fees for Extra Services | | | | | | |
|------------------------------------|----------|-----------------------------------|----------|--|--|--|
| Service | Included | Service | Included | | | |
| Personal cable monthly service | No | Personal internet monthly service | No | | | |
| Personal telephone monthly service | No | Other fees | | | | |

Source: Facility

Link to web page

http://www.vch.ca/locations-and-services/find-health-services/residential-care/richmond-residential-care/richmond-lions-manor/



See the residential care survey results for this facility – https://surveybcseniors.org/carehomeresults/ridgeview-lodge-iha/



| Funding | |
|--|------|
| Funded nursing care hours per resident per day | 2.80 |
| Funded Allied Health hours per resident per day | 0.35 |
| Total 2015/16 funded direct care hours per resident per day | 3.15 |

Source: Health Authority

| Beds & Rooms | | | | | | |
|---|----------|----------------------|----------|--|--|--|
| Beds* | Quantity | Room Configuration** | Quantity | | | |
| Private beds (not publicly funded) | 23 | Private rooms | 129 | | | |
| Publicly funded beds (short- and long-term) | 106 | Semi-private rooms | 0 | | | |
| Total beds | 129 | Multi-person rooms | 0 | | | |

Ridgeview Lodge QUICK FACTS continued

| Licensing (as of Dec 7, 2016) | | | | | | | |
|-----------------------------------|--------------------------|-----------------|----------------------|---|-----------------|-----------------|----------------------|
| Date of last licensing inspection | | 25 No | v 2016 | Reason for licensing inspection | | Monit | toring |
| Complaints 2 | 015-16 | Qua | ntity | Complaints 2 | 015-16 | Qua | ntity |
| Number of licensing complaints | f licensing complaints 4 | | 4 | Number substantiated licensing complaints | | 1 | |
| Incidents 2015-16 | Total Number | Per 100 beds | BC Avg / 100 beds | | Total Number | Per 100 beds | BC Avg / 100 beds |
| Disease outbreak or occurrence | 0 | 0.0 | 0.7 | Medication error with adverse event | 0 | 0.0 | 0.2 |
| Abuse/neglect | 0 | 0.0 | 1.0 | Missing or wandering person | 0 | 0.0 | 1.6 |
| Fall with injury/Adverse event | 12 | 9.3 | 11.9 | Other injury | 6 | 4.7 | 1.6 |
| Food or other poisoning | 0 | 0.0 | 0.1 | Aggression between persons in care | 0 | 0.0 | 1.5 |

Source: Health Authority

| Care Services & Quality (Oct 1, 2015-Sept 30, 2016) | Facility | BC Avg |
|---|----------|--------|
| % of residents receiving physical therapy | 0.0%* | 13.2% |
| % of residents receiving recreation therapy | 0.0%* | 27.9% |
| % of residents receiving occupational therapy | 0.4% | 7.6% |
| % of residents diagnosed with depression | 16.2% | 23.9% |
| % of residents receiving depression medication | 43.9% | 47.8% |
| Taken antipsychotics without a diagnosis of psychosis | 32.7% | 26.9% |
| Daily physical restraints | 4.1% | 9.1% |

Source: Canadian Institute for Health Information; * Zero indicates service is either not provided, or facility is not reporting data.

| Facility Fees for Extra Services | | | | | | |
|------------------------------------|----------|-----------------------------------|----------|--|--|--|
| Service | Included | Service | Included | | | |
| Personal cable monthly service | N/A | Personal internet monthly service | N/A | | | |
| Personal telephone monthly service | N/A | Other fees | | | | |

Source: Facility

Link to web page

https://www.interiorhealth.ca/FindUs/_layouts/FindUs/service.aspx?svcloc=Ridgeview%20Lodge



Ridgewood Lodge (Princeton General Hospital) QUICK FACTS as of January 2017

Resident survey feedback on this facility – (Facility-level results for facilities with fewer than 10 respondents are not accessible)

| Facility | Ridgewood Lodge (Princeton General Hospital) | | | | | |
|----------------------------------|--|--|---|--|--|--|
| Health authority | Interior Health | Regulation/ Legislation | Community Care & Assisted Living Act | | | |
| Street address | 98 Ridgewood Drive | Accredited | 3 | | | |
| City/postal code | Princeton, BC V0X 1W0 | (Expiry date) | Yes (Oct 2019) | | | |
| Phone number | (250) 295-3211 | Accreditation status | Accredited | | | |
| Operator (name) | Interior Health | Contact for | Assistant Manager / Administrator | | | |
| Opened | 1980 | complaints | | | | |
| Councils | Separate & Combined Resident & Family Councils | Phone number of complaint contact | (250) 295-4416 / (250) 490-5405 | | | |
| | & Fairing Councils | - Current language(s) | English | | | |
| Meetings held | Regular Schedule | spoken by staff | Liigiisii | | | |
| Food services provided by: | Operator | Visitor parking (cost) | Yes (no fee) | | | |
| Food prepared and cooked on site | Yes | Personal spending account (comfort fund) | Yes | | | |

| Funding | |
|--|------|
| Funded nursing care hours per resident per day | 2.84 |
| Funded Allied Health hours per resident per day | 0.34 |
| Total 2015/16 funded direct care hours per resident per day | 3.18 |

Source: Health Authority

| Beds & Rooms | | | | |
|---|----------|----------------------|----------|--|
| Beds* | Quantity | Room Configuration** | Quantity | |
| Private beds (not publicly funded) | 0 | Private rooms | 33 | |
| Publicly funded beds (short- and long-term) | 37 | Semi-private rooms | 2 | |
| Total beds | 37 | Multi-person rooms | 0 | |

Ridgewood Lodge (Princeton General Hospital) QUICK FACTS continued

| Licensing (as of Dec 7, 2016) | | | | | | | |
|-----------------------------------|-----------------|-----------------|----------------------|---|-----------------|-----------------|----------------------|
| Date of last licensing inspection | | 25 Feb 2016 | | Reason for licensing inspection | | Monitoring | |
| Complaints 2 | 015-16 | Qua | ntity | Complaints 2015-16 | | 6 Quantity | |
| Number of licensing complaints | | (|) | Number substantiated licensing complaints | | 0 | |
| Incidents 2015-16 | Total Number | Per 100 beds | BC Avg / 100 beds | | Total Number | Per 100 beds | BC Avg / 100 beds |
| Disease outbreak or occurrence | 0 | 0.0 | 0.7 | Medication error with adverse event | 0 | 0.0 | 0.2 |
| Abuse/neglect | 6 | 16.2 | 1.0 | Missing or wandering person | 0 | 0.0 | 1.6 |
| Fall with injury/Adverse event | 0 | 0.0 | 11.9 | Other injury | 0 | 0.0 | 1.6 |
| Food or other poisoning | 1 | 2.7 | 0.1 | Aggression between persons in care | 0 | 0.0 | 1.5 |

Source: Health Authority

| Care Services & Quality (Oct 1, 2015-Sept 30, 2016) | Facility | BC Avg |
|---|----------|--------|
| % of residents receiving physical therapy | 25.4% | 13.2% |
| % of residents receiving recreation therapy | 25.1% | 27.9% |
| % of residents receiving occupational therapy | 7.8% | 7.6% |
| % of residents diagnosed with depression | 27.0% | 23.9% |
| % of residents receiving depression medication | 40.5% | 47.8% |
| Taken antipsychotics without a diagnosis of psychosis | 22.8% | 26.9% |
| Daily physical restraints | 1.7% | 9.1% |

Source: Canadian Institute for Health Information

| Facility Fees for Extra Services | | | | | |
|------------------------------------|----------|-----------------------------------|----------|--|--|
| Service | Included | Service | Included | | |
| Personal cable monthly service | No | Personal internet monthly service | No | | |
| Personal telephone monthly service | No | Other fees | | | |

Source: Facility

Link to web page

https://www.interiorhealth.ca/FindUs/_layouts/FindUs/service.aspx?svcloc=Ridgewood%20Lodge



See the residential care survey results for this facility – https://surveybcseniors.org/carehomeresults/rocky-mountain-village-iha/



| Funding | |
|--|------|
| Funded nursing care hours per resident per day | 2.80 |
| Funded Allied Health hours per resident per day | 0.35 |
| Total 2015/16 funded direct care hours per resident per day | 3.15 |

Source: Health Authority

| Beds & Rooms | | | | | |
|---|----------|----------------------|----------|--|--|
| Beds* | Quantity | Room Configuration** | Quantity | | |
| Private beds (not publicly funded) | 1 | Private rooms | 62 | | |
| Publicly funded beds (short- and long-term) | 61 | Semi-private rooms | 0 | | |
| Total beds | 62 | Multi-person rooms | 0 | | |

Rocky Mountain Village QUICK FACTS continued

| Licensing (as of Dec 7, 2016) | | | | | | | |
|-----------------------------------|-------------------------------------|-----------------|----------------------|---|-----------------|-----------------|----------------------|
| Date of last licensing inspection | | 29 Jun 2016 | | Reason for licensing inspection | | Monitoring | |
| Complaints 2 | 2015-16 Quantity Complaints 2015-16 | | 015-16 | 16 Quantity | | | |
| Number of licensing complaints | | 2 | 2 | Number substantiated licensing complaints | | 0 | |
| Incidents 2015-16 | Total Number | Per 100 beds | BC Avg / 100 beds | | Total Number | Per 100 beds | BC Avg / 100 beds |
| Disease outbreak or occurrence | 0 | 0.0 | 0.7 | Medication error with adverse event | 0 | 0.0 | 0.2 |
| Abuse/neglect | 2 | 3.2 | 1.0 | Missing or wandering person | 2 | 3.2 | 1.6 |
| Fall with injury/Adverse event | 17 | 27.4 | 11.9 | Other injury | 4 | 6.5 | 1.6 |
| Food or other poisoning | 0 | 0.0 | 0.1 | Aggression between persons in care | 1 | 1.6 | 1.5 |

Source: Health Authority

| Care Services & Quality (Oct 1, 2015-Sept 30, 2016) | Facility | BC Avg |
|---|----------|--------|
| % of residents receiving physical therapy | 29.4% | 13.2% |
| % of residents receiving recreation therapy | 76.1% | 27.9% |
| % of residents receiving occupational therapy | 36.7% | 7.6% |
| % of residents diagnosed with depression | 26.8% | 23.9% |
| % of residents receiving depression medication | 52.0% | 47.8% |
| Taken antipsychotics without a diagnosis of psychosis | 40.0% | 26.9% |
| Daily physical restraints | 17.9% | 9.1% |

Source: Canadian Institute for Health Information

| Facility Fees for Extra Services | | | | | |
|---------------------------------------|----------|-----------------------------------|----------|--|--|
| Service | Included | Service | Included | | |
| Personal cable monthly service | No | Personal internet monthly service | No | | |
| Personal telephone monthly service | No | Other fees | | | |

Source: Facility

Link to web page

 $https://www.interiorhealth.ca/FindUs/_layouts/FindUs/service.aspx?svcloc=Rocky\%20Mountain\%20Village \\ http://goldenlifemanagement.ca/index.php/villages/rocky-mountain-village/overview-8$



See the residential care survey results for this facility – https://surveybcseniors.org/carehomeresults/rose-wood-village-iha/

| Facility | Rose Wood Village | | | | |
|----------------------------------|-----------------------------|--|---|--|--|
| Health authority | Interior Health | Regulation/ Legislation | Community Care & Assisted Living Act | | |
| Street address | 8125 Devito Drive | Accredited | Vos (Ost 2019) | | |
| City/postal code | Trail, BC V1R 4X9 | (Expiry date) | Yes (Oct 2018) | | |
| Phone number | (250) 364-3150 | Accreditation status | Accredited | | |
| Operator (name) | Golden Life Management Corp | Contact for complaints | Community Manager | | |
| Opened | 2004 | Phone number of | (250) 364-3150 | | |
| Councils | Separate Resident & Family | complaint contact | (230) 304-3130 | | |
| Meetings held | Scheduled as needed | Current language(s) spoken by staff | English | | |
| Food services provided by: | Operator | Visitor parking (cost) | Yes (no fee) | | |
| Food prepared and cooked on site | Yes | Personal spending account (comfort fund) | Yes | | |

| Funding | |
|--|------|
| Funded nursing care hours per resident per day | 2.80 |
| Funded Allied Health hours per resident per day | 0.35 |
| Total 2015/16 funded direct care hours per resident per day | 3.15 |

Source: Health Authority

| Beds & Rooms | | | | | |
|---|----------|----------------------|----------|--|--|
| Beds* | Quantity | Room Configuration** | Quantity | | |
| Private beds (not publicly funded) | 1 | Private rooms | 45 | | |
| Publicly funded beds (short- and long-term) | 45 | Semi-private rooms | 0 | | |
| Total beds | 46 | Multi-person rooms | 0 | | |

Rose Wood Village QUICK FACTS continued

| Licensing (as of Dec 7, 2016) | | | | | | | |
|-----------------------------------|-----------------|-----------------|----------------------|---|-----------------|-----------------|----------------------|
| Date of last licensing inspection | | 02 Ap | r 2015 | Reason for licensing inspection | | Monit | toring |
| Complaints 2 | 015-16 | 6 Quantity | | Complaints 2015-16 | | Quantity | |
| Number of licensing complaints | | 4 | 4 | Number substantiated licensing complaints | | 2 | |
| Incidents 2015-16 | Total Number | Per 100 beds | BC Avg / 100 beds | | Total Number | Per 100 beds | BC Avg / 100 beds |
| Disease outbreak or occurrence | 0 | 0.0 | 0.7 | Medication error with adverse event | 0 | 0.0 | 0.2 |
| Abuse/neglect | 1 | 2.2 | 1.0 | Missing or wandering person | 2 | 4.3 | 1.6 |
| Fall with injury/Adverse event | 6 | 13.0 | 11.9 | Other injury | 2 | 4.3 | 1.6 |
| Food or other poisoning | 0 | 0.0 | 0.1 | Aggression between persons in care | 0 | 0.0 | 1.5 |

Source: Health Authority

| Care Services & Quality (Oct 1, 2015-Sept 30, 2016) | Facility | BC Avg |
|---|----------|--------|
| % of residents receiving physical therapy | 0.0%* | 13.2% |
| % of residents receiving recreation therapy | 0.0%* | 27.9% |
| % of residents receiving occupational therapy | 0.0%* | 7.6% |
| % of residents diagnosed with depression | 33.2% | 23.9% |
| % of residents receiving depression medication | 61.6% | 47.8% |
| Taken antipsychotics without a diagnosis of psychosis | 26.8% | 26.9% |
| Daily physical restraints | 3.4% | 9.1% |

Source: Canadian Institute for Health Information; * Zero indicates service is either not provided, or facility is not reporting data.

| Facility Fees for Extra Services | | | | | |
|------------------------------------|----------|-----------------------------------|----------|--|--|
| Service | Included | Service | Included | | |
| Personal cable monthly service | No | Personal internet monthly service | No | | |
| Personal telephone monthly service | No | Other fees | | | |

Source: Facility

Link to web page

https://www.interiorhealth.ca/FindUs/_layouts/FindUs/service.aspx?svcloc=Rose%20Wood%20Village http://goldenlifemanagement.ca/index.php/villages/rose-wood-village/overview-9



Rosemary Heights Seniors Village QUICK FACTS as of January 2017

See the residential care survey results for this facility – https://surveybcseniors.org/carehomeresults/rosemary-heights-seniors-village-fha/



| Facility | Rosemary Heights Seniors Village | | | | | |
|----------------------------------|----------------------------------|--|--|--|--|--|
| Health authority | Fraser Health | Regulation/ Legislation | Community Care & Assisted Living Act | | | |
| Street address | 15240-34th Avenue | Accredited | Vos (Ech 2019) | | | |
| City/postal code | Surrey, BC V3S 0L3 | (Expiry date) | Yes (Feb 2018) | | | |
| Phone number | (778) 545-5000 | Accreditation status | Accredited | | | |
| Operator (name) | Retirement Concepts | Contact for complaints | General Manager | | | |
| Opened | 2008 | Phone number of | (778) 545-5001 | | | |
| Councils | Resident only | complaint contact | (778) 343-3001 | | | |
| Meetings held | Regular Schedule | Current language(s) spoken by staff | English, Punjabi, Tagalog, Spanish, Russian | | | |
| Food services provided by: | Operator | Visitor parking (cost) | Yes (no fee) | | | |
| Food prepared and cooked on site | Yes | Personal spending account (comfort fund) | Yes | | | |

| Funding | |
|--|------|
| Funded nursing care hours per resident per day | 2.56 |
| Funded Allied Health hours per resident per day | 0.24 |
| Total 2015/16 funded direct care hours per resident per day | 2.80 |

Source: Health Authority

| Beds & Rooms | | | | | | |
|---|----------|----------------------|----------|--|--|--|
| Beds* | Quantity | Room Configuration** | Quantity | | | |
| Private beds (not publicly funded) | 5 | Private rooms | 85 | | | |
| Publicly funded beds (short- and long-term) | 85 | Semi-private rooms | 2 | | | |
| Total beds | 90 | Multi-person rooms | 0 | | | |

Rosemary Heights Seniors Village QUICK FACTS continued

| Licensing (as of Dec 7, 2016) | | | | | | | | |
|-----------------------------------|-----------------|-----------------|----------------------|---|------------------|-----------------|----------------------|--|
| Date of last licensing inspection | | 20 Ju | l 2016 | Reason for licensing inspection | | Rou | tine | |
| Complaints 2 | 015-16 | 6 Quantity | | Complaints 2 | mplaints 2015-16 | | Quantity | |
| Number of licensing complaints | | (|) | Number substantiated licensing complaints | | 0 | | |
| Incidents 2015-16 | Total Number | Per 100 beds | BC Avg / 100 beds | | Total Number | Per 100 beds | BC Avg / 100 beds | |
| Disease outbreak or occurrence | 1 | 1.1 | 0.7 | Medication error with adverse event | 0 | 0.0 | 0.2 | |
| Abuse/neglect | 1 | 1.1 | 1.0 | Missing or wandering person | 0 | 0.0 | 1.6 | |
| Fall with injury/Adverse event | 9 | 10.0 | 11.9 | Other injury | 2 | 2.2 | 1.6 | |
| Food or other poisoning | 1 | 1.1 | 0.1 | Aggression between persons in care | 0 | 0.0 | 1.5 | |

Source: Health Authority

| Care Services & Quality (Oct 1, 2015-Sept 30, 2016) | Facility | BC Avg |
|---|----------|--------|
| % of residents receiving physical therapy | 0.0%* | 13.2% |
| % of residents receiving recreation therapy | 91.5% | 27.9% |
| % of residents receiving occupational therapy | 0.0% | 7.6% |
| % of residents diagnosed with depression | 11.6% | 23.9% |
| % of residents receiving depression medication | 30.4% | 47.8% |
| Taken antipsychotics without a diagnosis of psychosis | 13.7% | 26.9% |
| Daily physical restraints | 4.2% | 9.1% |

Source: Canadian Institute for Health Information; * Zero indicates service is either not provided, or facility is not reporting data.

| Facility Fees for Extra Services | | | | | | |
|------------------------------------|----------|-----------------------------------|----------|--|--|--|
| Service | Included | Service | Included | | | |
| Personal cable monthly service | No | Personal internet monthly service | Yes | | | |
| Personal telephone monthly service | No | Other fees | | | | |

Source: Facility

Link to web page

http://www.fraserhealth.ca/find-us/assisted-living-residences/delta,-surrey-and-langley/rosemary-heights-seniors-village



See the residential care survey results for this facility – https://surveybcseniors.org/carehomeresults/rosewood-manor-vcha/

| Facility | Rosewood Manor | | | | | |
|----------------------------------|---------------------------------------|--|--|--|--|--|
| Health authority | Vancouver Coastal | Regulation/ Legislation | Community Care & Assisted Living Act | | | |
| Street address | 6260 Blundell Rd | Accredited | No | | | |
| City/postal code | Richmond, BC V7C 5C4 | (Expiry date) | | | | |
| Phone number | (604) 271-3590 | Accreditation status | N/A | | | |
| Operator (name) | Richmond Intermediate Care Society | Contact for complaints | Administrator | | | |
| Opened | 1982 | Phone number of complaint contact | (604) 271-3590 ext 123 | | | |
| Councils | Separate Resident & Family | Current language(s) | English, Arabic, Ukranian, Spanish, Shanghainese, Russian, Punjabi, Mandarin, Korean, Hindi, Gujerati, Filipino, Catonese | | | |
| Meetings held | Regular Schedule | spoken by staff | | | | |
| Food services provided by: | Outside Contractor | Visitor parking (cost) | Yes (no fee) | | | |
| Food prepared and cooked on site | Yes | Personal spending account (comfort fund) | Yes | | | |

| Funding | |
|--|------|
| Funded nursing care hours per resident per day | 2.97 |
| Funded Allied Health hours per resident per day | 0.23 |
| Total 2015/16 funded direct care hours per resident per day | 3.20 |

Source: Health Authority

| Beds & Rooms | | | | | | |
|---|----------|----------------------|----------|--|--|--|
| Beds* | Quantity | Room Configuration** | Quantity | | | |
| Private beds (not publicly funded) | 5 | Private rooms | 151 | | | |
| Publicly funded beds (short- and long-term) | 151 | Semi-private rooms | 0 | | | |
| Total beds | 156 | Multi-person rooms | 0 | | | |

Rosewood Manor QUICK FACTS continued

| Licensing (as of Dec 7, 2016) | | | | | | | |
|-----------------------------------|---|-----------------|-------------------------------------|-------------------------------------|-----------------|-----------------|----------------------|
| Date of last licensing inspection | | 16 No | v 2016 | Reason for licensing inspection | | Rou | tine |
| Complaints 2 | 015-16 | Quantity | | Complaints 2 | 015-16 | Quantity | |
| Number of licensing complaints | censing complaints Info not available Number substantiated licent | | Number substantiated licensing comp | olaints | | not lable | |
| Incidents 2015-16 | Total Number | Per 100 beds | BC Avg / 100 beds | | Total Number | Per 100 beds | BC Avg / 100 beds |
| Disease outbreak or occurrence | 0 | 0.0 | 0.7 | Medication error with adverse event | 0 | 0.0 | 0.2 |
| Abuse/neglect | 0 | 0.0 | 1.0 | Missing or wandering person | 7 | 4.5 | 1.6 |
| Fall with injury/Adverse event | 28 | 17.9 | 11.9 | Other injury | 2 | 1.3 | 1.6 |
| Food or other poisoning | 0 | 0.0 | 0.1 | Aggression between persons in care | 3 | 1.9 | 1.5 |

Source: Health Authority

| Care Services & Quality (Oct 1, 2015-Sept 30, 2016) | Facility | BC Avg |
|---|----------|--------|
| % of residents receiving physical therapy | 0.0%* | 13.2% |
| % of residents receiving recreation therapy | 15.0% | 27.9% |
| % of residents receiving occupational therapy | 0.2% | 7.6% |
| % of residents diagnosed with depression | 23.2% | 23.9% |
| % of residents receiving depression medication | 37.3% | 47.8% |
| Taken antipsychotics without a diagnosis of psychosis | 27.8% | 26.9% |
| Daily physical restraints | 0.4% | 9.1% |

Source: Canadian Institute for Health Information; * Zero indicates service is either not provided, or facility is not reporting data.

| Facility Fees for Extra Services | | | | | | |
|------------------------------------|----------|-----------------------------------|---|--|--|--|
| Service | Included | Service | Included | | | |
| Personal cable monthly service | No | Personal internet monthly service | No | | | |
| Personal telephone monthly service | No | Other fees | Clothing labeling, drugs & specialty services not otherwise covered | | | |

Source: Facility

Link to web page

http://www.vch.ca/locations-and-services/find-health-services/residential-care/richmond-residential-care/rosewood-manor/



See the residential care survey results for this facility – https://surveybcseniors.org/carehomeresults/rotary-manor-nha/



| Funding | |
|--|-----------------------|
| Funded nursing care hours per resident per day | 3.04 |
| Funded Allied Health hours per resident per day | Info not available |
| Total 2015/16 funded direct care hours per resident per day | 3.11 |

Source: Health Authority

| Beds & Rooms | | | | | | |
|---|----------|----------------------|----------|--|--|--|
| Beds* | Quantity | Room Configuration** | Quantity | | | |
| Private beds (not publicly funded) | 0 | Private rooms | 115 | | | |
| Publicly funded beds (short- and long-term) | 115 | Semi-private rooms | 0 | | | |
| Total beds | 115 | Multi-person rooms | 0 | | | |

Rotary Manor QUICK FACTS continued

| Licensing (as of Dec 7, 2016) | | | | | | | |
|-----------------------------------|-----------------|-----------------|----------------------|---|-----------------|-----------------------|----------------------|
| Date of last licensing inspection | | 04 Ma | y 2016 | Reason for licensing inspection | | Rou | tine |
| Complaints 2 | 015-16 | 16 Quantity | | Complaints 2 | 015-16 | Qua | ntity |
| Number of licensing complaints | | | not lable | Number substantiated licensing complaints | | Info not available | |
| Incidents 2015-16 | Total Number | Per 100 beds | BC Avg / 100 beds | | Total Number | Per 100 beds | BC Avg / 100 beds |
| Disease outbreak or occurrence | 0 | 0.0 | 0.7 | Medication error with adverse event | 0 | 0.0 | 0.2 |
| Abuse/neglect | 0 | 0.0 | 1.0 | Missing or wandering person | 2 | 1.7 | 1.6 |
| Fall with injury/Adverse event | 17 | 14.8 | 11.9 | Other injury | 0 | 0.0 | 1.6 |
| Food or other poisoning | 0 | 0.0 | 0.1 | Aggression between persons in care | 2 | 1.7 | 1.5 |

Source: Health Authority

| Care Services & Quality (Oct 1, 2015-Sept 30, 2016) | Facility | BC Avg |
|---|----------|--------|
| % of residents receiving physical therapy | 4.1% | 13.2% |
| % of residents receiving recreation therapy | 0.0%* | 27.9% |
| % of residents receiving occupational therapy | 0.0%* | 7.6% |
| % of residents diagnosed with depression | 27.3% | 23.9% |
| % of residents receiving depression medication | 44.5% | 47.8% |
| Taken antipsychotics without a diagnosis of psychosis | 31.2% | 26.9% |
| Daily physical restraints | 17.6% | 9.1% |

Source: Canadian Institute for Health Information; * Zero indicates service is either not provided, or facility is not reporting data.

| Facility Fees for Extra Services | | | | | | |
|------------------------------------|----------|-----------------------------------|------------------|--|--|--|
| Service | Included | Service | Included | | | |
| Personal cable monthly service | No | Personal internet monthly service | No | | | |
| Personal telephone monthly service | No | Other fees | Dental Hygienist | | | |

Source: Facility

Link to web page

https://northernhealth.ca/Your Health/Home and Community Care/Home and Community Care/Fervices/Residential Care/Residential Care/Facilities. as px #12880428-daws on-creek-rotary-manor

Royal Arch Masonic Homes Society QUICK FACTS as of January 2017

See the residential care survey results for this facility – https://surveybcseniors.org/carehomeresults/royal-arch-masonic-homes-society-vcha/

| Facility | Royal Arch Masonic Homes Society | | | | | |
|----------------------------------|----------------------------------|--|---|--|--|--|
| Health authority | Vancouver Coastal | Regulation/ Legislation | Community Care & Assisted Living Act | | | |
| Street address | 7850 Champlain Cresc | Accredited | No | | | |
| City/postal code | Vancouver, BC V5S 4C7 | (Expiry date) | No | | | |
| Phone number | (604) 437-7343 | Accreditation status | N/A | | | |
| Operator (name) | Royal Arch Masonic Homes Society | Contact for complaints | Director of Care | | | |
| Opened | 1982 | Phone number of | (604) 412-2451 | | | |
| Councils | Separate Resident & Family | complaint contact | (004) 412-2431 | | | |
| Meetings held | Regular Schedule | Current language(s) spoken by staff | English, Hindi, Punjabi, Tagalog, Cantonese, Spanish, Mandarin | | | |
| Food services provided by: | Operator | Visitor parking (cost) | Yes (no fee) | | | |
| Food prepared and cooked on site | Yes | Personal spending account (comfort fund) | Yes | | | |

| Funding | |
|--|------|
| Funded nursing care hours per resident per day | 2.95 |
| Funded Allied Health hours per resident per day | 0.37 |
| Total 2015/16 funded direct care hours per resident per day | 3.32 |

Source: Health Authority

| Beds & Rooms | | | | | | |
|---|----------|----------------------|----------|--|--|--|
| Beds* | Quantity | Room Configuration** | Quantity | | | |
| Private beds (not publicly funded) | 0 | Private rooms | 151 | | | |
| Publicly funded beds (short- and long-term) | 151 | Semi-private rooms | 0 | | | |
| Total beds | 151 | Multi-person rooms | 0 | | | |

Royal Arch Masonic Homes Society QUICK FACTS continued

| Licensing (as of Dec 7, 2016) | | | | | | | | | |
|-----------------------------------|-----------------|-----------------------|----------------------|---|-----------------|-----------------------|----------------------|--|--|
| Date of last licensing inspection | | 25 Aug 2016 | | Reason for licensing inspection | | Routine | | | |
| Complaints 2 | 015-16 | Qua | ntity | Complaints 2 | 015-16 | Qua | ntity | | |
| Number of licensing complaints | | Info not available | | Number substantiated licensing complaints | | Info not available | | | |
| Incidents 2015-16 | Total Number | Per 100 beds | BC Avg / 100 beds | | Total Number | Per 100 beds | BC Avg / 100 beds | | |
| Disease outbreak or occurrence | 1 | 0.7 | 0.7 | Medication error with adverse event | 0 | 0.0 | 0.2 | | |
| Abuse/neglect | 0 | 0.0 | 1.0 | Missing or wandering person | 0 | 0.0 | 1.6 | | |
| Fall with injury/Adverse event | 59 | 39.1 | 11.9 | Other injury | 11 | 7.3 | 1.6 | | |
| Food or other poisoning | 0 | 0.0 | 0.1 | Aggression between persons in care | 7 | 4.6 | 1.5 | | |

Source: Health Authority

| Care Services & Quality (Oct 1, 2015-Sept 30, 2016) | Facility | BC Avg |
|---|----------|--------|
| % of residents receiving physical therapy | 13.6% | 13.2% |
| % of residents receiving recreation therapy | 57.5% | 27.9% |
| % of residents receiving occupational therapy | 4.4% | 7.6% |
| % of residents diagnosed with depression | 23.4% | 23.9% |
| % of residents receiving depression medication | 38.0% | 47.8% |
| Taken antipsychotics without a diagnosis of psychosis | 39.1% | 26.9% |
| Daily physical restraints | 19.7% | 9.1% |

Source: Canadian Institute for Health Information

| Facility Fees for Extra Services | | | | | | | |
|------------------------------------|----------|-----------------------------------|----------|--|--|--|--|
| Service | Included | Service | Included | | | | |
| Personal cable monthly service | No | Personal internet monthly service | No | | | | |
| Personal telephone monthly service | No | Other fees | | | | | |

Source: Facility

Link to web page

http://www.vch.ca/locations-and-services/find-health-services/residential-care/vancouver-residential-care/royal-arch-masonic-home/



See the residential care survey results for this facility – https://surveybcseniors.org/carehomeresults/royal-ascot-care-centre-vcha/

| Facility | Royal Ascot Care Centre | | | | | |
|----------------------------------|------------------------------|--|---|--|--|--|
| Health authority | Vancouver Coastal | Regulation/ Legislation | Hospital Act | | | |
| Street address | 2455 East Broadway | Accredited | No | | | |
| City/postal code | Vancouver, BC V5M 1Y1 | (Expiry date) | No | | | |
| Phone number | (604) 254-5559 | Accreditation status | N/A | | | |
| Operator (name) | Royal Ascot Care Centre Ltd. | Contact for complaints | Administrator | | | |
| Opened | 1995 | Phone number of | (604) 254-5559 ext 228 | | | |
| Councils | Separate Resident & Family | complaint contact | | | | |
| Meetings held | Regular Schedule | Current language(s) spoken by staff | English, Punjabi, Tagalog, Cantonese, Korean | | | |
| Food services provided by: | Operator | Visitor parking (cost) | Yes (no fee) | | | |
| Food prepared and cooked on site | Yes | Personal spending account (comfort fund) | Yes | | | |

| Funding | | | | |
|--|------|--|--|--|
| Funded nursing care hours per resident per day | 2.72 | | | |
| Funded Allied Health hours per resident per day | 0.23 | | | |
| Total 2015/16 funded direct care hours per resident per day | 2.95 | | | |

Source: Health Authority

| Beds & Rooms | | | | | |
|---|----------|----------------------|----------|--|--|
| Beds* | Quantity | Room Configuration** | Quantity | | |
| Private beds (not publicly funded) | 2 | Private rooms | 64 | | |
| Publicly funded beds (short- and long-term) | 80 | Semi-private rooms | 9 | | |
| Total beds | 82 | Multi-person rooms | 0 | | |

Royal Ascot Care Centre QUICK FACTS continued

| Licensing (as of Dec 7, 2016) | | | | | | | |
|-----------------------------------|-----------------|-----------------|---------------------------------|---|-----------------|-----------------|----------------------|
| Date of last licensing inspection | 06 Apr 2016 | | Reason for licensing inspection | | Routine | | |
| Complaints 2015-16 | | Quantity | | Complaints 2015-16 | | Quantity | |
| Number of licensing complaints | | 1 | | Number substantiated licensing complaints | | 0 | |
| Incidents 2015-16 | Total Number | Per 100 beds | BC Avg / 100 beds | | Total Number | Per 100 beds | BC Avg / 100 beds |
| Disease outbreak or occurrence | 0 | 0.0 | 0.7 | Medication error with adverse event | 0 | 0.0 | 0.2 |
| Abuse/neglect | 0 | 0.0 | 1.0 | Missing or wandering person | 0 | 0.0 | 1.6 |
| Fall with injury/Adverse event | 9 | 11.0 | 11.9 | Other injury | 1 | 1.2 | 1.6 |
| Food or other poisoning | 0 | 0.0 | 0.1 | Aggression between persons in care | 0 | 0.0 | 1.5 |

Source: Health Authority

| Care Services & Quality (Oct 1, 2015-Sept 30, 2016) | Facility | BC Avg |
|---|----------|--------|
| % of residents receiving physical therapy | 0.6% | 13.2% |
| % of residents receiving recreation therapy | 1.8% | 27.9% |
| % of residents receiving occupational therapy | 0.0%* | 7.6% |
| % of residents diagnosed with depression | 26.5% | 23.9% |
| % of residents receiving depression medication | 43.1% | 47.8% |
| Taken antipsychotics without a diagnosis of psychosis | 7.5% | 26.9% |
| Daily physical restraints | 0.3% | 9.1% |

Source: Canadian Institute for Health Information; * Zero indicates service is either not provided, or facility is not reporting data.

| Facility Fees for Extra Services | | | | | | | |
|------------------------------------|----------|-----------------------------------|----------|--|--|--|--|
| Service | Included | Service | Included | | | | |
| Personal cable monthly service | No | Personal internet monthly service | No | | | | |
| Personal telephone monthly service | No | Other fees | | | | | |

Source: Facility

Link to web page

http://www.vch.ca/locations-and-services/find-health-services/residential-care/vancouver-residential-care/royal-ascot-care-centre/



See the residential care survey results for this facility – https://surveybcseniors.org/carehomeresults/royal-city-manor-fha/



| Funding | | | | |
|--|------|--|--|--|
| Funded nursing care hours per resident per day | 2.48 | | | |
| Funded Allied Health hours per resident per day | 0.31 | | | |
| Total 2015/16 funded direct care hours per resident per day | 2.79 | | | |

Source: Health Authority

| Beds & Rooms | | | | | | |
|---|----------|----------------------|----------|--|--|--|
| Beds* | Quantity | Room Configuration** | Quantity | | | |
| Private beds (not publicly funded) | 115 | Private rooms | 50 | | | |
| Publicly funded beds (short- and long-term) | 50 | Semi-private rooms | 115 | | | |
| Total beds | 165 | Multi-person rooms | 0 | | | |

Royal City Manor QUICK FACTS continued

| Licensing (as of Dec 7, 2016) | | | | | | | |
|-----------------------------------|-----------------|-----------------|----------------------|---|-----------------|-----------------|----------------------|
| Date of last licensing inspection | | | า 2016 | Reason for licensing inspection | | Routine | |
| Complaints 2015-16 | | Quantity | | Complaints 2015-16 | | Quantity | |
| Number of licensing complaints | | 2 | | Number substantiated licensing complaints | | 1 | |
| Incidents 2015-16 | Total Number | Per 100 beds | BC Avg / 100 beds | | Total Number | Per 100 beds | BC Avg / 100 beds |
| Disease outbreak or occurrence | 0 | 0.0 | 0.7 | Medication error with adverse event | 0 | 0.0 | 0.2 |
| Abuse/neglect | 0 | 0.0 | 1.0 | Missing or wandering person | 0 | 0.0 | 1.6 |
| Fall with injury/Adverse event | 11 | 6.7 | 11.9 | Other injury | 0 | 0.0 | 1.6 |
| Food or other poisoning | 0 | 0.0 | 0.1 | Aggression between persons in care | 0 | 0.0 | 1.5 |

Source: Health Authority

| Care Services & Quality (Oct 1, 2015-Sept 30, 2016) | Facility | BC Avg |
|---|----------|--------|
| % of residents receiving physical therapy | 9.3% | 13.2% |
| % of residents receiving recreation therapy | 13.0% | 27.9% |
| % of residents receiving occupational therapy | 2.6% | 7.6% |
| % of residents diagnosed with depression | 28.5% | 23.9% |
| % of residents receiving depression medication | 39.4% | 47.8% |
| Taken antipsychotics without a diagnosis of psychosis | 9.2% | 26.9% |
| Daily physical restraints | 0.0% | 9.1% |

Source: Canadian Institute for Health Information

| Facility Fees for Extra Services | | | | | | | |
|------------------------------------|----------|-----------------------------------|----------|--|--|--|--|
| Service | Included | Service | Included | | | | |
| Personal cable monthly service | No | Personal internet monthly service | Yes | | | | |
| Personal telephone monthly service | No | Other fees | | | | | |

Source: Facility

Link to web page

http://www.fraserhealth.ca/find-us/residential-care-facilities/residential-care---new-wesminster/royal-city-manor

http://www.reveraliving.com/royalcity



See the residential care survey results for this facility – https://surveybcseniors.org/carehomeresults/s-u-c-c-e-s-s-simon-k-y-lee-seniors-care-home-vcha/

| Facility | S.U.C.C.E.S.S. Simon K.Y. Lee Seniors Care Home | | | | | |
|----------------------------------|---|--|---|--|--|--|
| Health authority | Vancouver Coastal | Regulation/ Legislation | Community Care & Assisted Living Act | | | |
| Street address | 555 Carrall Street | Accredited | | | | |
| City/postal code | Vancouver, BC V6B 2J8 | (Expiry date) | Yes (Mar 2019) | | | |
| Phone number | (604) 608-8800 | Accreditation status | Exemplary | | | |
| Operator (name) | S.U.C.C.E.S.S. Multi-Level Care Society | Contact for complaints | Manager | | | |
| Opened | 2001 | Phone number of complaint contact | (604) 608-8810 | | | |
| Councils | Separate Resident & Family | · | | | | |
| Meetings held | Regular Schedule | Current language(s) spoken by staff | English, Cantonese, Mandarin | | | |
| Food services provided by: | Operator | Visitor parking (cost) | Yes (fee charged) | | | |
| Food prepared and cooked on site | Yes | Personal spending account (comfort fund) | Yes | | | |

| Funding | |
|--|------|
| Funded nursing care hours per resident per day | 2.53 |
| Funded Allied Health hours per resident per day | 0.22 |
| Total 2015/16 funded direct care hours per resident per day | 2.75 |

Source: Health Authority

| Beds & Rooms | | | | | | |
|---|----------|----------------------|----------|--|--|--|
| Beds* | Quantity | Room Configuration** | Quantity | | | |
| Private beds (not publicly funded) | 3 | Private rooms | 104 | | | |
| Publicly funded beds (short- and long-term) | 110 | Semi-private rooms | 5 | | | |
| Total beds | 113 | Multi-person rooms | 0 | | | |

S.U.C.C.E.S.S. Simon K.Y. Lee Seniors Care Home QUICK FACTS continued

| Licensing (as of Dec 7, 2016) | | | | | | | |
|-----------------------------------|--|-----------------|----------------------|-------------------------------------|-----------------|-----------------|----------------------|
| Date of last licensing inspection | | 09 Sep | 2016 | Reason for licensing inspection | | Rou | tine |
| Complaints 2 | 015-16 | Qua | ntity | Complaints 2 | 015-16 | Qua | ntity |
| Number of licensing complaints | ensing complaints Info not available Number substantiated licensing complain | | olaints | | not lable | | |
| Incidents 2015-16 | Total Number | Per 100 beds | BC Avg / 100 beds | | Total Number | Per 100 beds | BC Avg / 100 beds |
| Disease outbreak or occurrence | 0 | 0.0 | 0.7 | Medication error with adverse event | 1 | 0.9 | 0.2 |
| Abuse/neglect | 0 | 0.0 | 1.0 | Missing or wandering person | 0 | 0.0 | 1.6 |
| Fall with injury/Adverse event | 17 | 15.0 | 11.9 | Other injury | 1 | 0.9 | 1.6 |
| Food or other poisoning | 0 | 0.0 | 0.1 | Aggression between persons in care | 0 | 0.0 | 1.5 |

Source: Health Authority

| Care Services & Quality (Oct 1, 2015-Sept 30, 2016) | Facility | BC Avg |
|---|----------|--------|
| % of residents receiving physical therapy | 23.5% | 13.2% |
| % of residents receiving recreation therapy | 14.9% | 27.9% |
| % of residents receiving occupational therapy | 0.2% | 7.6% |
| % of residents diagnosed with depression | 14.2% | 23.9% |
| % of residents receiving depression medication | 28.0% | 47.8% |
| Taken antipsychotics without a diagnosis of psychosis | 22.4% | 26.9% |
| Daily physical restraints | 12.0% | 9.1% |

Source: Canadian Institute for Health Information

| Facility Fees for Extra Services | | | | | |
|------------------------------------|----------|-----------------------------------|----------|--|--|
| Service | Included | Service | Included | | |
| Personal cable monthly service | No | Personal internet monthly service | Yes | | |
| Personal telephone monthly service | No | Other fees | | | |

Source: Facility

Link to web page

http://www.vch.ca/locations-and-services/find-health-services/residential-care/vancouver-residential-care/simon-k.y.-lee-seniors-care-home/

Saanich Peninsula Hospital QUICK FACTS as of January 2017

See the residential care survey results for this facility – https://surveybcseniors.org/carehomeresults/saanich-peninsula-hospital-island/



| Funding | |
|--|------|
| Funded nursing care hours per resident per day | 2.94 |
| Funded Allied Health hours per resident per day | 0.28 |
| Total 2015/16 funded direct care hours per resident per day | 3.22 |

Source: Health Authority

| Beds & Rooms | | | | |
|---|-----|--------------------|-----|--|
| Beds* Quantity Room Configuration** | | | | |
| Private beds (not publicly funded) | 0 | Private rooms | 17 | |
| Publicly funded beds (short- and long-term) | 143 | Semi-private rooms | 10 | |
| Total beds | 143 | Multi-person rooms | 116 | |

Saanich Peninsula Hospital QUICK FACTS continued

| Licensing (as of Dec 7, 2016) | | | | | | |
|-------------------------------|-----------------------|---------------------------------|-----------------------|--|--|--|
| Date of last inspection | 18 Aug 2016 | Reason for inspection | Follow-up | | | |
| Incidents 2015-16 | Quantity | | | | | |
| Serious adverse events | 2 | | | | | |
| Complaints 2015-16 | Quantity | Complaints 2015-16 | Quantity | | | |
| Number of complaints | Info not available | Number substantiated complaints | Info not available | | | |

Source: Health Authority

| Care Services & Quality (Oct 1, 2015-Sept 30, 2016) | Facility | BC Avg |
|---|----------|--------|
| % of residents receiving physical therapy | 15.7% | 13.2% |
| % of residents receiving recreation therapy | 71.2% | 27.9% |
| % of residents receiving occupational therapy | 16.8% | 7.6% |
| % of residents diagnosed with depression | 32.4% | 23.9% |
| % of residents receiving depression medication | 49.7% | 47.8% |
| Taken antipsychotics without a diagnosis of psychosis | 29.3% | 26.9% |
| Daily physical restraints | 3.8% | 9.1% |

Source: Canadian Institute for Health Information

| Facility Fees for Extra Services | | | | |
|------------------------------------|----------|-----------------------------------|----------|--|
| Service | Included | Service | Included | |
| Personal cable monthly service | No | Personal internet monthly service | No | |
| Personal telephone monthly service | No | Other fees | | |

Source: Facility

Link to web page

http://www.viha.ca/hcc/residential/locations/saanich_peninsula_hospital.htm



See the residential care survey results for this facility – https://surveybcseniors.org/carehomeresults/selkirk-place-island/



| Funding | |
|--|-----------------------|
| Funded nursing care hours per resident per day | Info not available |
| Funded Allied Health hours per resident per day | Info not available |
| Total 2015/16 funded direct care hours per resident per day | 3.15 |

Source: Health Authority

| Beds & Rooms | | | | |
|---|----------|----------------------|----------|--|
| Beds* | Quantity | Room Configuration** | Quantity | |
| Private beds (not publicly funded) | 16 | Private rooms | 195 | |
| Publicly funded beds (short- and long-term) | 201 | Semi-private rooms | 11 | |
| Total beds | 217 | Multi-person rooms | 0 | |

Selkirk Place QUICK FACTS continued

| Licensing (as of Dec 7, 2016) | | | | | | | | | |
|-----------------------------------|-----------------|-----------------|----------------------|---|-----------------|---|----------------------|---|---|
| Date of last licensing inspection | | 25 Au | g 2016 | Reason for licensing inspection | | Complaint | | | |
| Complaints 2 | 015-16 | Quantity Com | | Complaints 2 | 015-16 | 15-16 Quantity | | | |
| Number of licensing complaints | | 7 | | Number substantiated licensing complaints | | 7 Number substantiated licensing complaints | | Ĩ | 5 |
| Incidents 2015-16 | Total Number | Per 100 beds | BC Avg / 100 beds | | Total Number | Per 100 beds | BC Avg / 100 beds | | |
| Disease outbreak or occurrence | 0 | 0.0 | 0.7 | Medication error with adverse event | 0 | 0.0 | 0.2 | | |
| Abuse/neglect | 0 | 0.0 | 1.0 | Missing or wandering person | 0 | 0.0 | 1.6 | | |
| Fall with injury/Adverse event | 37 | 17.1 | 11.9 | Other injury | 0 | 0.0 | 1.6 | | |
| Food or other poisoning | 0 | 0.0 | 0.1 | Aggression between persons in care | 2 | 0.9 | 1.5 | | |

Source: Health Authority

| Care Services & Quality (Oct 1, 2015-Sept 30, 2016) | Facility | BC Avg |
|---|----------|--------|
| % of residents receiving physical therapy | 0.6% | 13.2% |
| % of residents receiving recreation therapy | 0.1% | 27.9% |
| % of residents receiving occupational therapy | 0.1% | 7.6% |
| % of residents diagnosed with depression | 18.3% | 23.9% |
| % of residents receiving depression medication | 53.7% | 47.8% |
| Taken antipsychotics without a diagnosis of psychosis | 32.4% | 26.9% |
| Daily physical restraints | 15.5% | 9.1% |

Source: Canadian Institute for Health Information

| Facility Fees for Extra Services | | | | | | | | |
|------------------------------------|----------|-----------------------------------|----------|--|--|--|--|--|
| Service | Included | Service | Included | | | | | |
| Personal cable monthly service | No | Personal internet monthly service | No | | | | | |
| Personal telephone monthly service | No | Other fees | | | | | | |

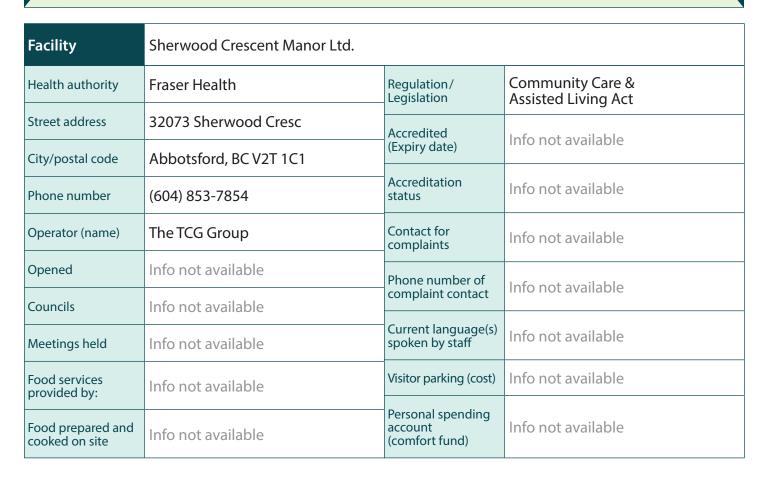
Source: Facility

Link to web page

http://www.viha.ca/hcc/residential/locations/selkirk_place.htm

Sherwood Crescent Manor Ltd. QUICK FACTS as of January 2017

Resident survey feedback on this facility – (This facility has closed and was therefore not included in our survey.)



| Funding | |
|--|-----------------------|
| Funded nursing care hours per resident per day | Info not available |
| Funded Allied Health hours per resident per day | Info not available |
| Total 2015/16 funded direct care hours per resident per day | Info not available |

Source: Health Authority

| Beds & Rooms | | | |
|---|----------|----------------------|-----------------------|
| Beds* | Quantity | Room Configuration** | Quantity |
| Private beds (not publicly funded) | 0 | Private rooms | Info not available |
| Publicly funded beds (short- and long-term) | 54 | Semi-private rooms | Info not available |
| Total beds | 54 | Multi-person rooms | Info not available |

Sherwood Crescent Manor Ltd. QUICK FACTS continued

| Licensing (as of Dec 7, 2016) | | | | | | | |
|-----------------------------------|-----------------|-----------------------------|----------------------|---|-----------------|-----------------|----------------------|
| Date of last licensing inspection | | 16 Aug 2016 | | Reason for licensing inspection | | Follo | w-up |
| Complaints 2 | 015-16 | Quantity Complaints 2015-16 | | Qua | ntity | | |
| Number of licensing complaints | | | not lable | Number substantiated licensing complaints | | | not lable |
| Incidents 2015-16 | Total Number | Per 100 beds | BC Avg / 100 beds | | Total Number | Per 100 beds | BC Avg / 100 beds |
| Disease outbreak or occurrence | 1 | 1.9 | 0.7 | Medication error with adverse event | 0 | 0.0 | 0.2 |
| Abuse/neglect | 0 | 0.0 | 1.0 | Missing or wandering person | 0 | 0.0 | 1.6 |
| Fall with injury/Adverse event | 1 | 1.9 | 11.9 | Other injury | 0 | 0.0 | 1.6 |
| Food or other poisoning | 0 | 0.0 | 0.1 | Aggression between persons in care | 1 | 1.9 | 1.5 |

Source: Health Authority

| Care Services & Quality (Oct 1, 2015-Sept 30, 2016) | Facility | BC Avg |
|---|----------|--------|
| % of residents receiving physical therapy | 0.0%* | 13.2% |
| % of residents receiving recreation therapy | 0.4% | 27.9% |
| % of residents receiving occupational therapy | 0.0%* | 7.6% |
| % of residents diagnosed with depression | 23.4% | 23.9% |
| % of residents receiving depression medication | 49.5% | 47.8% |
| Taken antipsychotics without a diagnosis of psychosis | 45.9% | 26.9% |
| Daily physical restraints | 8.4% | 9.1% |

Source: Canadian Institute for Health Information; * Zero indicates service is either not provided, or facility is not reporting data.

| Facility Fees for Extra Services | | | | | | | | |
|------------------------------------|----------|-----------------------------------|----------|--|--|--|--|--|
| Service | Included | Service | Included | | | | | |
| Personal cable monthly service | N/A | Personal internet monthly service | N/A | | | | | |
| Personal telephone monthly service | N/A | Other fees | | | | | | |

Source: Facility

Link to web page

http://tcgcare.com/the-mayfair-senior-living-care-abbotsford2-1/



See the residential care survey results for this facility – https://surveybcseniors.org/carehomeresults/shorncliffe-vcha/



| Funding | |
|--|------|
| Funded nursing care hours per resident per day | 3.04 |
| Funded Allied Health hours per resident per day | 0.25 |
| Total 2015/16 funded direct care hours per resident per day | 3.29 |

Source: Health Authority

| Beds & Rooms | | | | | | | |
|---|----------|----------------------|----------|--|--|--|--|
| Beds* | Quantity | Room Configuration** | Quantity | | | | |
| Private beds (not publicly funded) | 0 | Private rooms | 59 | | | | |
| Publicly funded beds (short- and long-term) | 59 | Semi-private rooms | 0 | | | | |
| Total beds | 59 | Multi-person rooms | 0 | | | | |

Shorncliffe QUICK FACTS continued

| Licensing (as of Dec 7, 2016) | | | | | | | |
|-----------------------------------|-----------------|-----------------|-----------------------------|---|-----------------|-----------------|----------------------|
| Date of last licensing inspection | | 31 May 2016 | | Reason for licensing inspection | | Routine | |
| Complaints 2 | 015-16 | Qua | Quantity Complaints 2015-16 | | Qua | ntity | |
| Number of licensing complaints | | | not lable | Number substantiated licensing complaints | | | not lable |
| Incidents 2015-16 | Total Number | Per 100 beds | BC Avg / 100 beds | | Total Number | Per 100 beds | BC Avg / 100 beds |
| Disease outbreak or occurrence | 0 | 0.0 | 0.7 | Medication error with adverse event | 0 | 0.0 | 0.2 |
| Abuse/neglect | 0 | 0.0 | 1.0 | Missing or wandering person | 0 | 0.0 | 1.6 |
| Fall with injury/Adverse event | 1 | 1.7 | 11.9 | Other injury | 1 | 1.7 | 1.6 |
| Food or other poisoning | 0 | 0.0 | 0.1 | Aggression between persons in care | 0 | 0.0 | 1.5 |

Source: Health Authority

| Care Services & Quality (Oct 1, 2015-Sept 30, 2016) | Facility | BC Avg |
|---|----------|--------|
| % of residents receiving physical therapy | 4.4% | 13.2% |
| % of residents receiving recreation therapy | 1.0% | 27.9% |
| % of residents receiving occupational therapy | 1.4% | 7.6% |
| % of residents diagnosed with depression | 17.4% | 23.9% |
| % of residents receiving depression medication | 50.5% | 47.8% |
| Taken antipsychotics without a diagnosis of psychosis | 31.6% | 26.9% |
| Daily physical restraints | 29.4% | 9.1% |

Source: Canadian Institute for Health Information

| Facility Fees for Extra Services | | | | | | | |
|---------------------------------------|----------|-----------------------------------|--------------------------------------|--|--|--|--|
| Service | Included | Service | Included | | | | |
| Personal cable monthly service | No | Personal internet monthly service | Yes | | | | |
| Personal telephone monthly service | No | Other fees | Personal Care fee for personal items | | | | |

Source: Facility

Link to web page

http://www.vch.ca/locations- and -services/find-health-services/residential-care/sunshine-coast-residential-care/shorncliffe-intermediate-care-facility/



See the residential care survey results for this facility – https://surveybcseniors.org/carehomeresults/sidney-care-home-island/

| Facility | Sidney Care Home | | | | | | |
|----------------------------------|--------------------|--|---|--|--|--|--|
| Health authority | Vancouver Island | Regulation/ Legislation | Community Care & Assisted Living Act | | | | |
| Street address | 9888 Fifth St. | Accredited | Vos (Oct 2019) | | | | |
| City/postal code | Sidney, BC V8L 2X3 | (Expiry date) | Yes (Oct 2018) | | | | |
| Phone number | (250) 656-0121 | Accreditation status | Info not available | | | | |
| Operator (name) | tcgcare | Contact for complaints | Director Care | | | | |
| Opened | 1960 | Phone number of | (250) 656-0121 ext 1 | | | | |
| Councils | Family | complaint contact | | | | | |
| Meetings held | Regular Schedule | Current language(s) spoken by staff | English, French, Spanish, Tagalog, German, Italian | | | | |
| Food services provided by: | Operator | Visitor parking (cost) | Yes (no fee) | | | | |
| Food prepared and cooked on site | Yes | Personal spending account (comfort fund) | Yes | | | | |

| Funding | |
|--|-----------------------|
| Funded nursing care hours per resident per day | Info not available |
| Funded Allied Health hours per resident per day | Info not available |
| Total 2015/16 funded direct care hours per resident per day | 3.12 |

Source: Health Authority

| Beds & Rooms | | | | | | |
|---|----------|----------------------|----------|--|--|--|
| Beds* | Quantity | Room Configuration** | Quantity | | | |
| Private beds (not publicly funded) | 0 | Private rooms | 44 | | | |
| Publicly funded beds (short- and long-term) | 54 | Semi-private rooms | 5 | | | |
| Total beds | 54 | Multi-person rooms | 0 | | | |

Sidney Care Home QUICK FACTS *continued*

| Licensing (as of Dec 7, 2016) | | | | | | | | |
|-----------------------------------|---|-----------------|----------------------|-------------------------------------|-----------------|-----------------|----------------------|--|
| Date of last licensing inspection | | 21 Oct 2016 | | Reason for licensing inspection | | Rou | tine | |
| Complaints 2 | 015-16 | 6 Quantity | | Complaints 2 | 2015-16 | | Quantity | |
| Number of licensing complaints | 1 Number substantiated licensing complaints | | 0 | | | | | |
| Incidents 2015-16 | Total Number | Per 100 beds | BC Avg / 100 beds | | Total Number | Per 100 beds | BC Avg / 100 beds | |
| Disease outbreak or occurrence | 1 | 1.9 | 0.7 | Medication error with adverse event | 0 | 0.0 | 0.2 | |
| Abuse/neglect | 0 | 0.0 | 1.0 | Missing or wandering person | 0 | 0.0 | 1.6 | |
| Fall with injury/Adverse event | 6 | 11.1 | 11.9 | Other injury | 0 | 0.0 | 1.6 | |
| Food or other poisoning | 0 | 0.0 | 0.1 | Aggression between persons in care | 0 | 0.0 | 1.5 | |

Source: Health Authority

| Care Services & Quality (Oct 1, 2015-Sept 30, 2016) | Facility | BC Avg |
|---|----------|--------|
| % of residents receiving physical therapy | 0.0%* | 13.2% |
| % of residents receiving recreation therapy | 3.6% | 27.9% |
| % of residents receiving occupational therapy | 0.0%* | 7.6% |
| % of residents diagnosed with depression | 37.4% | 23.9% |
| % of residents receiving depression medication | 55.4% | 47.8% |
| Taken antipsychotics without a diagnosis of psychosis | 23.4% | 26.9% |
| Daily physical restraints | 16.3% | 9.1% |

Source: Canadian Institute for Health Information; * Zero indicates service is either not provided, or facility is not reporting data.

| Facility Fees for Extra Services | | | | | | | |
|---------------------------------------|----------|-----------------------------------|-------------------------------------|--|--|--|--|
| Service | Included | Service | Included | | | | |
| Personal cable monthly service | No | Personal internet monthly service | No | | | | |
| Personal telephone monthly service | No | Other fees | Hairdressing, podiatry, pharmacy | | | | |

Source: Facility

Link to web page

http://www.viha.ca/hcc/residential/locations/sidney_care_home.htm



See the residential care survey results for this facility – https://surveybcseniors.org/carehomeresults/silver-kettle-village-iha/



| Funding | |
|--|------|
| Funded nursing care hours per resident per day | 2.80 |
| Funded Allied Health hours per resident per day | 0.35 |
| Total 2015/16 funded direct care hours per resident per day | 3.15 |

Source: Health Authority

| Beds & Rooms | | | | | | | |
|---|----------|----------------------|----------|--|--|--|--|
| Beds* | Quantity | Room Configuration** | Quantity | | | | |
| Private beds (not publicly funded) | 2 | Private rooms | 42 | | | | |
| Publicly funded beds (short- and long-term) | 40 | Semi-private rooms | 0 | | | | |
| Total beds | 42 | Multi-person rooms | 0 | | | | |

Silver Kettle Village QUICK FACTS continued

| Licensing (as of Dec 7, 2016) | | | | | | | |
|-----------------------------------|--------------------------------|-----------------|----------------------|-------------------------------------|-----------------|-----------------|----------------------|
| Date of last licensing inspection | | 17 Sep | o 2015 | Reason for licensing inspection | | Monit | toring |
| Complaints 2015-16 | | Qua | ntity | Complaints 2015-16 | | Quantity | |
| Number of licensing complaints | Number of licensing complaints | | 3 | Number substantiated licensing com | plaints | (|) |
| Incidents 2015-16 | Total Number | Per 100 beds | BC Avg / 100 beds | | Total Number | Per 100 beds | BC Avg / 100 beds |
| Disease outbreak or occurrence | 0 | 0.0 | 0.7 | Medication error with adverse event | 0 | 0.0 | 0.2 |
| Abuse/neglect | 0 | 0.0 | 1.0 | Missing or wandering person | 1 | 2.4 | 1.6 |
| Fall with injury/Adverse event | 8 | 19.0 | 11.9 | Other injury | 0 | 0.0 | 1.6 |
| Food or other poisoning | 0 | 0.0 | 0.1 | Aggression between persons in care | 0 | 0.0 | 1.5 |

Source: Health Authority

| Care Services & Quality (Oct 1, 2015-Sept 30, 2016) | Facility | BC Avg |
|---|----------|--------|
| % of residents receiving physical therapy | 15.2% | 13.2% |
| % of residents receiving recreation therapy | 57.3% | 27.9% |
| % of residents receiving occupational therapy | 2.3% | 7.6% |
| % of residents diagnosed with depression | 25.8% | 23.9% |
| % of residents receiving depression medication | 51.5% | 47.8% |
| Taken antipsychotics without a diagnosis of psychosis | 49.7% | 26.9% |
| Daily physical restraints | 2.2% | 9.1% |

Source: Canadian Institute for Health Information

| Facility Fees for Extra Services | | | | | | | |
|------------------------------------|----------|-----------------------------------|----------|--|--|--|--|
| Service | Included | Service | Included | | | | |
| Personal cable monthly service | No | Personal internet monthly service | No | | | | |
| Personal telephone monthly service | No | Other fees | | | | | |

Source: Facility

Link to web page

http://goldenlifemanagement.ca/index.php/villages/silver-kettle-village/overview-11



See the residential care survey results for this facility – https://surveybcseniors.org/carehomeresults/simon-fraser-lodge-nha/



| Funding | |
|--|------|
| Funded nursing care hours per resident per day | 2.80 |
| Funded Allied Health hours per resident per day | 0.32 |
| Total 2015/16 funded direct care hours per resident per day | 3.12 |

Source: Health Authority

| Beds & Rooms | | | | | |
|---|----------|----------------------|----------|--|--|
| Beds* | Quantity | Room Configuration** | Quantity | | |
| Private beds (not publicly funded) | 0 | Private rooms | 130 | | |
| Publicly funded beds (short- and long-term) | 130 | Semi-private rooms | 0 | | |
| Total beds | 130 | Multi-person rooms | 0 | | |

Simon Fraser Lodge QUICK FACTS continued

| Licensing (as of Dec 7, 2016) | | | | | | | |
|-----------------------------------|-----------------|-----------------|---|---|-----------------|---------------------|----------------------|
| Date of last licensing inspection | | 25 Au | 25 Aug 2016 Reason for licensing inspection | | | Routine | |
| Complaints 2015-16 | | Qua | ntity | Complaints 2015-16 | | Qua | ntity |
| Number of licensing complaints | | | 1 | Number substantiated licensing complaints | | ensing complaints 0 | |
| Incidents 2015-16 | Total Number | Per 100 beds | BC Avg / 100 beds | | Total Number | Per 100 beds | BC Avg / 100 beds |
| Disease outbreak or occurrence | 1 | 0.8 | 0.7 | Medication error with adverse event | 0 | 0.0 | 0.2 |
| Abuse/neglect | 0 | 0.0 | 1.0 | Missing or wandering person | 2 | 1.5 | 1.6 |
| Fall with injury/Adverse event | 17 | 13.1 | 11.9 | Other injury | 14 | 10.8 | 1.6 |
| Food or other poisoning | 0 | 0.0 | 0.1 | Aggression between persons in care | 6 | 4.6 | 1.5 |

Source: Health Authority

| Care Services & Quality (Oct 1, 2015-Sept 30, 2016) | Facility | BC Avg |
|---|----------|--------|
| % of residents receiving physical therapy | 1.3% | 13.2% |
| % of residents receiving recreation therapy | 0.4% | 27.9% |
| % of residents receiving occupational therapy | 0.7% | 7.6% |
| % of residents diagnosed with depression | 20.2% | 23.9% |
| % of residents receiving depression medication | 47.8% | 47.8% |
| Taken antipsychotics without a diagnosis of psychosis | 23.1% | 26.9% |
| Daily physical restraints | 31.6% | 9.1% |

Source: Canadian Institute for Health Information

| Facility Fees for Extra Services | | | | | | |
|------------------------------------|----------|-----------------------------------|----------|--|--|--|
| Service | Included | Service | Included | | | |
| Personal cable monthly service | No | Personal internet monthly service | No | | | |
| Personal telephone monthly service | No | Other fees | | | | |

Source: Facility

Link to web page

https://northernhealth.ca/YourHealth/HomeandCommunityCare/HomeandCommunityCareServices/ResidentialCare/ResidentialCareFacilities.aspx#12880442-prince-george-simon-fraser-lodge



Slocan Community Health Centre QUICK FACTS as of January 2017

See the residential care survey results for this facility – https://surveybcseniors.org/carehomeresults/slocan-community-health-centre-iha/



| Facility | Slocan Community Health Centre | | | | |
|----------------------------------|---|--|---|--|--|
| Health authority | Interior Health | Regulation/ Legislation | Community Care & Assisted Living Act | | |
| Street address | 401 Galena Ave | Accredited | | | |
| City/postal code | New Denver, BC V0G 1S0 | (Expiry date) | Yes (Sep 2015) | | |
| Phone number | (250) 358-7911 | Accreditation status | Commendation | | |
| Operator (name) | Interior Health | Contact for complaints | Residential Care Coordinator / Manager | | |
| Opened | 1979 | | | | |
| Councils | Separate & Combined Resident & Family Councils | Phone number of complaint contact | (250) 358-7911 | | |
| Meetings held | Regular Schedule | Current language(s) spoken by staff | English | | |
| Food services provided by: | Operator | Visitor parking (cost) | Yes (no fee) | | |
| Food prepared and cooked on site | Yes | Personal spending account (comfort fund) | Yes | | |

| Funding | |
|--|------|
| Funded nursing care hours per resident per day | 2.90 |
| Funded Allied Health hours per resident per day | 0.30 |
| Total 2015/16 funded direct care hours per resident per day | 3.20 |

Source: Health Authority

| Beds & Rooms | | | | | |
|---|----------|----------------------|----------|--|--|
| Beds* | Quantity | Room Configuration** | Quantity | | |
| Private beds (not publicly funded) | 0 | Private rooms | 6 | | |
| Publicly funded beds (short- and long-term) | 28 | Semi-private rooms | 20 | | |
| Total beds | 28 | Multi-person rooms | 0 | | |

Slocan Community Health Centre QUICK FACTS continued

| Licensing (as of Dec 7, 2016) | | | | | | | |
|-----------------------------------|-----------------|-----------------|---|---|-----------------|-----------------|----------------------|
| Date of last licensing inspection | | 16 Ma | 16 May 2016 Reason for licensing inspection | | | Monitoring | |
| Complaints 2 | 015-16 | 5-16 Quantity | | Complaints 2 | 2015-16 | | ntity |
| Number of licensing complaints | | (|) | Number substantiated licensing complaints | | 0 | |
| Incidents 2015-16 | Total Number | Per 100 beds | BC Avg / 100 beds | | Total Number | Per 100 beds | BC Avg / 100 beds |
| Disease outbreak or occurrence | 0 | 0.0 | 0.7 | Medication error with adverse event | 0 | 0.0 | 0.2 |
| Abuse/neglect | 0 | 0.0 | 1.0 | Missing or wandering person | 0 | 0.0 | 1.6 |
| Fall with injury/Adverse event | 2 | 7.1 | 11.9 | Other injury | 0 | 0.0 | 1.6 |
| Food or other poisoning | 0 | 0.0 | 0.1 | Aggression between persons in care | 0 | 0.0 | 1.5 |

Source: Health Authority

| Care Services & Quality (Oct 1, 2015-Sept 30, 2016) | Facility | BC Avg |
|---|----------|--------|
| % of residents receiving physical therapy | 20.2% | 13.2% |
| % of residents receiving recreation therapy | 0.0%* | 27.9% |
| % of residents receiving occupational therapy | 8.6% | 7.6% |
| % of residents diagnosed with depression | 15.9% | 23.9% |
| % of residents receiving depression medication | 53.2% | 47.8% |
| Taken antipsychotics without a diagnosis of psychosis | 48.1% | 26.9% |
| Daily physical restraints | 0.0%* | 9.1% |

Source: Canadian Institute for Health Information; * Zero indicates service is either not provided, or facility is not reporting data.

| Facility Fees for Extra Services | | | | | |
|---------------------------------------|----------|-----------------------------------|------------------------------------|--|--|
| Service | Included | Service | Included | | |
| Personal cable monthly service | No | Personal internet monthly service | Yes | | |
| Personal telephone monthly service | No | Other fees | Transportation, specialty services | | |

Source: Facility

Link to web page

 $https://www.interiorhealth.ca/FindUs/_layouts/FindUs/service.aspx?svcloc=Slocan\%20Community\%20\\ Health\%20Centre\%20(The\%20Pavilion)$



See the residential care survey results for this facility – https://surveybcseniors.org/carehomeresults/sluggett-house-island/



| Funding | |
|--|-----------------------|
| Funded nursing care hours per resident per day | Info not available |
| Funded Allied Health hours per resident per day | Info not available |
| Total 2015/16 funded direct care hours per resident per day | 2.75 |

Source: Health Authority

| Beds & Rooms | | | | | |
|---|----------|----------------------|----------|--|--|
| Beds* | Quantity | Room Configuration** | Quantity | | |
| Private beds (not publicly funded) | 0 | Private rooms | 16 | | |
| Publicly funded beds (short- and long-term) | 16 | Semi-private rooms | 0 | | |
| Total beds | 16 | Multi-person rooms | 0 | | |

Sluggett House QUICK FACTS continued

| Licensing (as of Dec 7, 2016) | | | | | | | |
|-----------------------------------|-----------------|-----------------|----------------------|---|-----------------|-----------------------|----------------------|
| Date of last licensing inspection | | 09 Aug 2016 | | Reason for licensing inspection | | Follow-up | |
| Complaints 2015-16 | | Quantity | | Complaints 2015-16 | | Qua | ntity |
| Number of licensing complaints | | | not lable | Number substantiated licensing complaints | | Info not available | |
| Incidents 2015-16 | Total Number | Per 100 beds | BC Avg / 100 beds | | Total Number | Per 100 beds | BC Avg / 100 beds |
| Disease outbreak or occurrence | 0 | 0.0 | 0.7 | Medication error with adverse event | 0 | 0.0 | 0.2 |
| Abuse/neglect | 0 | 0.0 | 1.0 | Missing or wandering person | 0 | 0.0 | 1.6 |
| Fall with injury/Adverse event | 8 | 50.0 | 11.9 | Other injury | 0 | 0.0 | 1.6 |
| Food or other poisoning | 0 | 0.0 | 0.1 | Aggression between persons in care | 0 | 0.0 | 1.5 |

Source: Health Authority

| Care Services & Quality (Oct 1, 2015-Sept 30, 2016) | Facility | BC Avg |
|---|----------|--------|
| % of residents receiving physical therapy | 1.6% | 13.2% |
| % of residents receiving recreation therapy | 0.0%* | 27.9% |
| % of residents receiving occupational therapy | 0.0%* | 7.6% |
| % of residents diagnosed with depression | 21.9% | 23.9% |
| % of residents receiving depression medication | 81.3% | 47.8% |
| Taken antipsychotics without a diagnosis of psychosis | 22.3% | 26.9% |
| Daily physical restraints | 0.0%* | 9.1% |

Source: Canadian Institute for Health Information; * Zero indicates service is either not provided, or facility is not reporting data.

| Facility Fees for Extra Services | | | | | |
|------------------------------------|----------|-----------------------------------|----------|--|--|
| Service | Included | Service | Included | | |
| Personal cable monthly service | Yes | Personal internet monthly service | No | | |
| Personal telephone monthly service | No | Other fees | | | |

Source: Facility

Link to web page

http://www.viha.ca/hcc/residential/locations/sluggett_house.htm

https://beaconcs.ca/services-programs/respite-care/dementia-care-homes/

Spring Valley Care Centre Ltd. QUICK FACTS as of January 2017

See the residential care survey results for this facility https://surveybcseniors.org/carehomeresults/spring-valley-care-centre-ltd-iha/



| Funding | |
|--|------|
| Funded nursing care hours per resident per day | 2.80 |
| Funded Allied Health hours per resident per day | 0.35 |
| Total 2015/16 funded direct care hours per resident per day | 3.15 |

Personal spending

(comfort fund)

Yes

account

Source: Health Authority

provided by:

cooked on site

Food prepared and

Yes

| Beds & Rooms | | | | | |
|---|----------|----------------------|----------|--|--|
| Beds* | Quantity | Room Configuration** | Quantity | | |
| Private beds (not publicly funded) | 1 | Private rooms | 114 | | |
| Publicly funded beds (short- and long-term) | 150 | Semi-private rooms | 8 | | |
| Total beds | 151 | Multi-person rooms | 0 | | |

Spring Valley Care Centre Ltd. QUICK FACTS continued

| Licensing (as of Dec 7, 2016) | | | | | | | |
|-----------------------------------|--|-----------------|----------------------|-------------------------------------|-----------------|-----------------|----------------------|
| Date of last licensing inspection | | 24 Oct 2016 | | Reason for licensing inspection | | Monitoring | |
| Complaints 2015-16 | | Quantity | | Complaints 2015-16 | | Qua | ntity |
| Number of licensing complaints | licensing complaints 17 Number substantiated licensing complaints | | 1 | | | | |
| Incidents 2015-16 | Total Number | Per 100 beds | BC Avg / 100 beds | | Total Number | Per 100 beds | BC Avg / 100 beds |
| Disease outbreak or occurrence | 0 | 0.0 | 0.7 | Medication error with adverse event | 0 | 0.0 | 0.2 |
| Abuse/neglect | 0 | 0.0 | 1.0 | Missing or wandering person | 0 | 0.0 | 1.6 |
| Fall with injury/Adverse event | 17 | 11.3 | 11.9 | Other injury | 9 | 6.0 | 1.6 |
| Food or other poisoning | 0 | 0.0 | 0.1 | Aggression between persons in care | 1 | 0.7 | 1.5 |

Source: Health Authority

| Care Services & Quality (Oct 1, 2015-Sept 30, 2016) | Facility | BC Avg |
|---|----------|--------|
| % of residents receiving physical therapy | 1.5% | 13.2% |
| % of residents receiving recreation therapy | 72.1% | 27.9% |
| % of residents receiving occupational therapy | 27.7% | 7.6% |
| % of residents diagnosed with depression | 35.7% | 23.9% |
| % of residents receiving depression medication | 43.5% | 47.8% |
| Taken antipsychotics without a diagnosis of psychosis | 15.4% | 26.9% |
| Daily physical restraints | 0.8% | 9.1% |

Source: Canadian Institute for Health Information

| Facility Fees for Extra Services | | | | | |
|------------------------------------|----------|-----------------------------------|------------------------|--|--|
| Service | Included | Service | Included | | |
| Personal cable monthly service | Yes | Personal internet monthly service | Yes | | |
| Personal telephone monthly service | Yes | Other fees | Clothing labelling fee | | |

Source: Facility

Link to web page

https://www.interiorhealth.ca/FindUs/_layouts/FindUs/info.aspx?type=Location&loc=Spring%20Valley%20Care%20Centre&svc=Residential%20Care&ploc=N/A

St. Judes Anglican Home QUICK FACTS as of January 2017

http

| See the residential care survey results for this facility – eps://surveybcseniors.org/carehomeresults/st-judes-anglican-home-vcha/ | • |
|--|---|
| | |
| Judes Anglican Home | |

| Facility | St. Judes Anglican Home | | | | |
|----------------------------------|------------------------------|--|--|--|--|
| Health authority | Vancouver Coastal | Regulation/ Legislation | Community Care & Assisted Living Act | | |
| Street address | 810 West 27th Avenue | Accredited | No | | |
| City/postal code | Vancouver, BC V5Z 2G7 | (Expiry date) | INO | | |
| Phone number | (604) 874-3200 | Accreditation status | N/A | | |
| Operator (name) | St. Jude's Anglican Home | Contact for complaints | Executive Director / Director of Care | | |
| Opened | 1979 | Phone number of | (604) 874-3200 ext 242 / | | |
| Councils | Separate & Combined Resident | complaint contact | (604) 874-3200 ext 227 | | |
| Couriens | & Family Councils | Current language(s) | English, Spanish, Tagalog, French Russian, Hungarian, Cantonese, Mandarin, Ukrainian | | |
| Meetings held | Regular Schedule | spoken by staff | | | |
| Food services provided by: | Operator | Visitor parking (cost) | No (street parking available) | | |
| Food prepared and cooked on site | Yes | Personal spending account (comfort fund) | Yes | | |

| Funding | |
|--|------|
| Funded nursing care hours per resident per day | 2.32 |
| Funded Allied Health hours per resident per day | 0.38 |
| Total 2015/16 funded direct care hours per resident per day | 2.70 |

Source: Health Authority

| Beds & Rooms | | | | | |
|---|----------|----------------------|----------|--|--|
| Beds* | Quantity | Room Configuration** | Quantity | | |
| Private beds (not publicly funded) | 2 | Private rooms | 45 | | |
| Publicly funded beds (short- and long-term) | 53 | Semi-private rooms | 5 | | |
| Total beds | 55 | Multi-person rooms | 0 | | |

St. Judes Anglican Home QUICK FACTS continued

| Licensing (as of Dec 7, 2016) | | | | | | | | |
|-----------------------------------|-----------------|-----------------|----------------------|-------------------------------------|-----------------|-----------------|----------------------|--|
| Date of last licensing inspection | | 15 Apr 2016 | | Reason for licensing inspection | | Routine | | |
| Complaints 2 | 015-16 | 6 Quantity | | Complaints 2 | aints 2015-16 | | Quantity | |
| Number of licensing complaints | | | not lable | Number substantiated licensing comp | olaints | | not lable | |
| Incidents 2015-16 | Total Number | Per 100 beds | BC Avg / 100 beds | | Total Number | Per 100 beds | BC Avg / 100 beds | |
| Disease outbreak or occurrence | 0 | 0.0 | 0.7 | Medication error with adverse event | 0 | 0.0 | 0.2 | |
| Abuse/neglect | 0 | 0.0 | 1.0 | Missing or wandering person | 0 | 0.0 | 1.6 | |
| Fall with injury/Adverse event | 1 | 1.8 | 11.9 | Other injury | 0 | 0.0 | 1.6 | |
| Food or other poisoning | 0 | 0.0 | 0.1 | Aggression between persons in care | 0 | 0.0 | 1.5 | |

Source: Health Authority

| Care Services & Quality (Oct 1, 2015-Sept 30, 2016) | Facility | BC Avg |
|---|----------|--------|
| % of residents receiving physical therapy | 9.3% | 13.2% |
| % of residents receiving recreation therapy | 1.9% | 27.9% |
| % of residents receiving occupational therapy | 1.9% | 7.6% |
| % of residents diagnosed with depression | 44.1% | 23.9% |
| % of residents receiving depression medication | 62.4% | 47.8% |
| Taken antipsychotics without a diagnosis of psychosis | 43.2% | 26.9% |
| Daily physical restraints | 16.3% | 9.1% |

Source: Canadian Institute for Health Information

| Facility Fees for Extra Services | | | | | | |
|------------------------------------|----------|-----------------------------------|----------|--|--|--|
| Service | Included | Service | Included | | | |
| Personal cable monthly service | No | Personal internet monthly service | Yes | | | |
| Personal telephone monthly service | No | Other fees | | | | |

Source: Facility

Link to web page

http://www.vch.ca/locations-and-services/find-health-services/residential-care/vancouver-residential-care/st.-jude-s-anglican-home/

http://www.stjudes.bc.ca/



St. Mary's Hospital – Totem Lodge ECU QUICK FACTS as of January 2017

See the residential care survey results for this facility – https://surveybcseniors.org/carehomeresults/st-marys-hosp-totem-lodge-ecu-vcha/



| Facility | St. Mary's Hospital – Totem Lodge ECU | | | | | | |
|----------------------------------|---|--|--|--|--|--|--|
| Health authority | Vancouver Coastal | Regulation/ Legislation | Hospital Act | | | | |
| Street address | 5544 Sunshine Coast Highway | Accredited | | | | | |
| City/postal code | Sechelt, BC V0N 3A0 | (Expiry date) | Yes (2015) | | | | |
| Phone number | (604) 885-8602 | Accreditation status | Accredited | | | | |
| Operator (name) | Vancouver Coastal Health | Contact for complaints | Resident Care Coordinator / Manager | | | | |
| Opened | 1980 | | | | | | |
| Councils | Separate & Combined Resident & Family Councils | Phone number of complaint contact | (604) 885-8602 | | | | |
| | a ranning Councils | - Current language(s) | French, Tagalog | | | | |
| Meetings held | Scheduled as needed | spoken by staff | Trenen, ragaiog | | | | |
| Food services provided by: | Outside Contractor | Visitor parking (cost) | Yes (no fee) | | | | |
| Food prepared and cooked on site | Yes | Personal spending account (comfort fund) | No | | | | |

| Funding | |
|--|------|
| Funded nursing care hours per resident per day | 2.92 |
| Funded Allied Health hours per resident per day | 0.22 |
| Total 2015/16 funded direct care hours per resident per day | 3.14 |

Source: Health Authority

| Beds & Rooms | | | | | |
|---|----------|----------------------|----------|--|--|
| Beds* | Quantity | Room Configuration** | Quantity | | |
| Private beds (not publicly funded) | 0 | Private rooms | 3 | | |
| Publicly funded beds (short- and long-term) | 49 | Semi-private rooms | 3 | | |
| Total beds | 49 | Multi-person rooms | 10 | | |

St. Mary's Hospital – Totem Lodge ECU QUICK FACTS continued

| Licensing (as of Dec 7, 2016) | | | | | | | |
|-----------------------------------|-----------------|-----------------------|----------------------|---|-----------------|-----------------------|----------------------|
| Date of last licensing inspection | | 17 May 2016 | | Reason for licensing inspection | | Routine | |
| Complaints 2015-16 Quantity | | ntity | Complaints 2015-16 | | Quantity | | |
| Number of licensing complaints | | Info not available | | Number substantiated licensing complaints | | Info not available | |
| Incidents 2015-16 | Total Number | Per 100 beds | BC Avg / 100 beds | | Total Number | Per 100 beds | BC Avg / 100 beds |
| Disease outbreak or occurrence | 1 | 2.0 | 0.7 | Medication error with adverse event | 0 | 0.0 | 0.2 |
| Abuse/neglect | 0 | 0.0 | 1.0 | Missing or wandering person | 0 | 0.0 | 1.6 |
| Fall with injury/Adverse event | 2 | 4.1 | 11.9 | Other injury | 0 | 0.0 | 1.6 |
| Food or other poisoning | 0 | 0.0 | 0.1 | Aggression between persons in care | 1 | 2.0 | 1.5 |

Source: Health Authority

| Care Services & Quality (Oct 1, 2015-Sept 30, 2016) | Facility | BC Avg |
|---|----------|--------|
| % of residents receiving physical therapy | 6.8% | 13.2% |
| % of residents receiving recreation therapy | 0.0%* | 27.9% |
| % of residents receiving occupational therapy | 2.2% | 7.6% |
| % of residents diagnosed with depression | 26.0% | 23.9% |
| % of residents receiving depression medication | 48.3% | 47.8% |
| Taken antipsychotics without a diagnosis of psychosis | 31.5% | 26.9% |
| Daily physical restraints | 17.6% | 9.1% |

Source: Canadian Institute for Health Information; * Zero indicates service is either not provided, or facility is not reporting data.

| Facility Fees for Extra Services | | | | | |
|---------------------------------------|----------|-----------------------------------|---|--|--|
| Service | Included | Service | Included | | |
| Personal cable monthly service | No | Personal internet monthly service | Yes | | |
| Personal telephone monthly service | Yes | Other fees | Personal Care fee for personal items | | |

Source: Facility

Link to web page

http://www.vch.ca/locations-and-services/find-health-services/residential-care/sunshine-coast-residential-care/totem-lodge/



Resident survey feedback on this facility – (This facility's results are being tabulated and will be available in January 2018.)

| Facility | St. Michael's Centre | | | | | |
|----------------------------------|--|--|----------------------------|--|--|--|
| Health authority | Fraser Health | Regulation/ Legislation | Hospital Act | | | |
| Street address | 7451 Sussex Avenue | Accredited | N | | | |
| City/postal code | Burnaby, BC V5J 5C2 | (Expiry date) | No | | | |
| Phone number | (604) 434-1323 | Accreditation status | N/A | | | |
| Operator (name) | St. Michael's Centre Hospital Society | Contact for complaints | Director of Care | | | |
| Opened | 1981 | Phone number of complaint contact | (604) 412-2185 | | | |
| Councils | Combined Resident & Family Councils | Current language(s) - spoken by staff | Senuni, Manuarin, Spanish, | | | |
| Meetings held | Regular Schedule | | Cantonese, Polish, English | | | |
| Food services | Operator | Visitor parking (cost) | Yes (no fee) | | | |
| provided by: | Operator | Personal spending | | | | |
| Food prepared and cooked on site | Yes | account (comfort fund) | Yes | | | |

| Funding | |
|--|------|
| Funded nursing care hours per resident per day | 2.96 |
| Funded Allied Health hours per resident per day | 0.38 |
| Total 2015/16 funded direct care hours per resident per day | 3.34 |

Source: Health Authority

| Beds & Rooms | | | | | |
|---|----------|----------------------|----------|--|--|
| Beds* | Quantity | Room Configuration** | Quantity | | |
| Private beds (not publicly funded) | 0 | Private rooms | 20 | | |
| Publicly funded beds (short- and long-term) | 144 | Semi-private rooms | 36 | | |
| Total beds | 144 | Multi-person rooms | 9 | | |

St. Michael's Centre QUICK FACTS continued

| Licensing (as of Dec 7, 2016) | | | | | | | |
|-----------------------------------|--|--------------------|----------------------|-------------------------------------|-----------------|-----------------|----------------------|
| Date of last licensing inspection | | 05 Jul 2016 | | Reason for licensing inspection | | Follow-up | |
| Complaints 2015-16 Quantity | | Complaints 2015-16 | | Qua | ntity | | |
| Number of licensing complaints | complaints 5 Number substantiated licensing complaints | | ensing complaints 3 | | 3 | | |
| Incidents 2015-16 | Total Number | Per 100 beds | BC Avg / 100 beds | | Total Number | Per 100 beds | BC Avg / 100 beds |
| Disease outbreak or occurrence | 0 | 0.0 | 0.7 | Medication error with adverse event | 0 | 0.0 | 0.2 |
| Abuse/neglect | 3 | 2.1 | 1.0 | Missing or wandering person | 4 | 2.8 | 1.6 |
| Fall with injury/Adverse event | 19 | 13.2 | 11.9 | Other injury | 13 | 9.0 | 1.6 |
| Food or other poisoning | 1 | 0.7 | 0.1 | Aggression between persons in care | 1 | 0.7 | 1.5 |

Source: Health Authority

| Care Services & Quality (Oct 1, 2015-Sept 30, 2016) | Facility | BC Avg |
|---|----------|--------|
| % of residents receiving physical therapy | 1.5% | 13.2% |
| % of residents receiving recreation therapy | 41.8% | 27.9% |
| % of residents receiving occupational therapy | 20.3% | 7.6% |
| % of residents diagnosed with depression | 21.9% | 23.9% |
| % of residents receiving depression medication | 42.2% | 47.8% |
| Taken antipsychotics without a diagnosis of psychosis | 22.2% | 26.9% |
| Daily physical restraints | 11.9% | 9.1% |

Source: Canadian Institute for Health Information

| Facility Fees for Extra Services | | | | | |
|------------------------------------|----------|-----------------------------------|----------|--|--|
| Service | Included | Service | Included | | |
| Personal cable monthly service | No | Personal internet monthly service | Yes | | |
| Personal telephone monthly service | No | Other fees | | | |

Source: Facility

Link to web page

http://www.fraserhealth.ca/find-us/residential-care-facilities/residential-care---burnaby/saint-michael-s-care-centre

http://www.stmichaels.bc.ca/



St. Vincent's Hospital-Brock Fahrni Pavilion QUICK FACTS as of January 2017

See the residential care survey results for this facility – https://surveybcseniors.org/carehomeresults/st-vincents-hospital-brock-fahrni-pavilion-vcha/

| Facility | St. Vincent's Hospital-Brock Fahrni Pavilion | | | | | | |
|----------------------------------|--|--|---|--|--|--|--|
| Health authority | Vancouver Coastal | Regulation/ Legislation | Hospital Act | | | | |
| Street address | 4650 Oak St. | Accredited | Vos (Nov. 2017) | | | | |
| City/postal code | Vancouver, BC V6H4J4 | (Expiry date) | Yes (Nov 2017) | | | | |
| Phone number | (604) 806-9710 | Accreditation status | Exemplary | | | | |
| Operator (name) | Providence Health Care | Contact for complaints | Site-Operations Leader | | | | |
| Opened | 1980 | Phone number of | (604) 806-9705 | | | | |
| Councils | Resident only | complaint contact | (004) 800-9703 | | | | |
| Meetings held | Regular Schedule | Current language(s) spoken by staff | English, Cantonese, Mandarin, Punjabi, Tagalog | | | | |
| Food services provided by: | Outside Contractor | Visitor parking (cost) | Yes (fee charged) | | | | |
| Food prepared and cooked on site | No | Personal spending account (comfort fund) | Yes | | | | |

| Funding | |
|--|------|
| Funded nursing care hours per resident per day | 2.92 |
| Funded Allied Health hours per resident per day | 0.29 |
| Total 2015/16 funded direct care hours per resident per day | 3.21 |

Source: Health Authority

| Beds & Rooms | | | | | |
|---|----------|----------------------|----------|--|--|
| Beds* | Quantity | Room Configuration** | Quantity | | |
| Private beds (not publicly funded) | 0 | Private rooms | 8 | | |
| Publicly funded beds (short- and long-term) | 148 | Semi-private rooms | 8 | | |
| Total beds | 148 | Multi-person rooms | 30 | | |

St. Vincent's Hospital-Brock Fahrni Pavilion QUICK FACTS continued

| Licensing (as of Dec 7, 2016) | | | | | | | | |
|-----------------------------------|-----------------|-----------------|----------------------|-------------------------------------|-----------------|-----------------|----------------------|--|
| Date of last licensing inspection | | 29 Jan 2016 | | Reason for licensing inspection | | 29 Jan 2016 | | |
| Complaints 2 | 015-16 | Quantity | | Complaints 2 | s 2015-16 | | Quantity | |
| Number of licensing complaints | | | not lable | Number substantiated licensing com | olaints | | not lable | |
| Incidents 2015-16 | Total Number | Per 100 beds | BC Avg / 100 beds | | Total Number | Per 100 beds | BC Avg / 100 beds | |
| Disease outbreak or occurrence | 1 | 0.7 | 0.7 | Medication error with adverse event | 0 | 0.0 | 0.2 | |
| Abuse/neglect | 0 | 0.0 | 1.0 | Missing or wandering person | 0 | 0.0 | 1.6 | |
| Fall with injury/Adverse event | 1 | 0.7 | 11.9 | Other injury | 0 | 0.0 | 1.6 | |
| Food or other poisoning | 0 | 0.0 | 0.1 | Aggression between persons in care | 1 | 0.7 | 1.5 | |

Source: Health Authority

| Care Services & Quality (Oct 1, 2015-Sept 30, 2016) | Facility | BC Avg |
|---|----------|--------|
| % of residents receiving physical therapy | 5.6% | 13.2% |
| % of residents receiving recreation therapy | 3.2% | 27.9% |
| % of residents receiving occupational therapy | 2.5% | 7.6% |
| % of residents diagnosed with depression | 27.6% | 23.9% |
| % of residents receiving depression medication | 34.9% | 47.8% |
| Taken antipsychotics without a diagnosis of psychosis | 22.2% | 26.9% |
| Daily physical restraints | 0.8% | 9.1% |

Source: Canadian Institute for Health Information

| Facility Fees for Extra Services | | | | | |
|---------------------------------------|----------|-----------------------------------|--|--|--|
| Service | Included | Service | Included | | |
| Personal cable monthly service | No | Personal internet monthly service | No | | |
| Personal telephone monthly service | No | Other fees | Haircuts, podiatry, lunch and coffee outings | | |

Source: Facility

Link to web page

http://www.vch.ca/locations-and-services/find-health-services/residential-care/vancouver-residential-care/brock-fahrni-pavilion/

http://www.providencehealthcare.org/



See the residential care survey results for this facility – https://surveybcseniors.org/carehomeresults/st-vincents-langara-vcha/

| Facility | St. Vincent's Langara | | | | | |
|----------------------------------|----------------------------|--|---|--|--|--|
| Health authority | Vancouver Coastal | Regulation/ Legislation | Hospital Act | | | |
| Street address | 255 W 62nd Ave | Accredited (Expiry date) | Yes (Nov 2017) | | | |
| City/postal code | Vancouver, BC V5X 4V4 | Accreditation | Exemplary | | | |
| Phone number | (604) 325-4116 | status | Exemplary | | | |
| Operator (name) | Providence Health Care | Contact for complaints | Resident Care Manager | | | |
| Opened | 1991 | Phone number of complaint contact | (604) 806-9755 | | | |
| Councils | Separate Resident & Family | - Current language(s) spoken by staff | English, Hindi, Croatian, French, Punjabi, Italian, Mandarin, Spanish Portuguese, Cantonese, Tagalog, Vietnamese | | | |
| Meetings held | Regular Schedule | | | | | |
| Food services provided by: | Outside Contractor | Visitor parking (cost) | Yes (no fee) | | | |
| Food prepared and cooked on site | Yes | Personal spending account (comfort fund) | Yes | | | |

| Funding | |
|--|------|
| Funded nursing care hours per resident per day | 2.87 |
| Funded Allied Health hours per resident per day | 0.29 |
| Total 2015/16 funded direct care hours per resident per day | 3.16 |

Source: Health Authority

| Beds & Rooms | | | | | |
|---|----------|----------------------|----------|--|--|
| Beds* | Quantity | Room Configuration** | Quantity | | |
| Private beds (not publicly funded) | 0 | Private rooms | 16 | | |
| Publicly funded beds (short- and long-term) | 196 | Semi-private rooms | 8 | | |
| Total beds | 196 | Multi-person rooms | 41 | | |

St. Vincent's Langara QUICK FACTS continued

| Licensing (as of Dec 7, 2016) | | | | | | | |
|-----------------------------------|-----------------|---|----------------------|-------------------------------------|-----------------|-----------------|----------------------|
| Date of last licensing inspection | | 03 N | ov 16 | Reason for licensing inspection | | Rou | tine |
| Complaints 2 | 015-16 | Qua | ntity | Complaints 2 | 015-16 | Qua | ntity |
| Number of licensing complaints | | 1 Number substantiated licensing complaints | | 1 | | | |
| Incidents 2015-16 | Total Number | Per 100 beds | BC Avg / 100 beds | | Total Number | Per 100 beds | BC Avg / 100 beds |
| Disease outbreak or occurrence | 0 | 0.0 | 0.7 | Medication error with adverse event | 0 | 0.0 | 0.2 |
| Abuse/neglect | 0 | 0.0 | 1.0 | Missing or wandering person | 1 | 0.5 | 1.6 |
| Fall with injury/Adverse event | 7 | 3.6 | 11.9 | Other injury | 1 | 0.5 | 1.6 |
| Food or other poisoning | 0 | 0.0 | 0.1 | Aggression between persons in care | 0 | 0.0 | 1.5 |

Source: Health Authority

| Care Services & Quality (Oct 1, 2015-Sept 30, 2016) | Facility | BC Avg |
|---|----------|--------|
| % of residents receiving physical therapy | 26.0% | 13.2% |
| % of residents receiving recreation therapy | 4.2% | 27.9% |
| % of residents receiving occupational therapy | 16.1% | 7.6% |
| % of residents diagnosed with depression | 19.8% | 23.9% |
| % of residents receiving depression medication | 33.6% | 47.8% |
| Taken antipsychotics without a diagnosis of psychosis | 20.2% | 26.9% |
| Daily physical restraints | 7.5% | 9.1% |

Source: Canadian Institute for Health Information

| Facility Fees for Extra Services | | | | | |
|------------------------------------|----------|-----------------------------------|----------|--|--|
| Service | Included | Service | Included | | |
| Personal cable monthly service | No | Personal internet monthly service | No | | |
| Personal telephone monthly service | No | Other fees | | | |

Source: Facility

Link to web page

http://www.vch.ca/locations-and-services/find-health-services/residential-care/vancouver-residential-care/st.-vincent-s-langara-residential-care/

http://www.providencehealthcare.org/



See the residential care survey results for this facility – https://surveybcseniors.org/carehomeresults/stanford-place-island/



| Funding | |
|--|-----------------------|
| Funded nursing care hours per resident per day | Info not available |
| Funded Allied Health hours per resident per day | Info not available |
| Total 2015/16 funded direct care hours per resident per day | 3.15 |

Source: Health Authority

| Beds & Rooms | | | | | |
|---|----------|----------------------|----------|--|--|
| Beds* | Quantity | Room Configuration** | Quantity | | |
| Private beds (not publicly funded) | 11 | Private rooms | 172 | | |
| Publicly funded beds (short- and long-term) | 171 | Semi-private rooms | 5 | | |
| Total beds | 182 | Multi-person rooms | 0 | | |

Stanford Place QUICK FACTS continued

| Licensing (as of Dec 7, 2016) | | | | | | | |
|-----------------------------------|-----------------|-----------------|----------------------|---|-----------------|-----------------|----------------------|
| Date of last licensing inspection | | 09 Aug 2016 | | Reason for licensing inspection | | Complaint | |
| Complaints 2 | 015-16 | 5-16 Quantity | | Complaints 2 | ints 2015-16 | | ntity |
| Number of licensing complaints | | 7 | 7 | Number substantiated licensing complaints | | 4 | |
| Incidents 2015-16 | Total Number | Per 100 beds | BC Avg / 100 beds | | Total Number | Per 100 beds | BC Avg / 100 beds |
| Disease outbreak or occurrence | 0 | 0.0 | 0.7 | Medication error with adverse event | 0 | 0.0 | 0.2 |
| Abuse/neglect | 0 | 0.0 | 1.0 | Missing or wandering person | 3 | 1.6 | 1.6 |
| Fall with injury/Adverse event | 13 | 7.1 | 11.9 | Other injury | 0 | 0.0 | 1.6 |
| Food or other poisoning | 0 | 0.0 | 0.1 | Aggression between persons in care | 0 | 0.0 | 1.5 |

Source: Health Authority

| Care Services & Quality (Oct 1, 2015-Sept 30, 2016) | Facility | BC Avg |
|---|----------|--------|
| % of residents receiving physical therapy | 19.9% | 13.2% |
| % of residents receiving recreation therapy | 12.9% | 27.9% |
| % of residents receiving occupational therapy | 1.0% | 7.6% |
| % of residents diagnosed with depression | 27.6% | 23.9% |
| % of residents receiving depression medication | 52.4% | 47.8% |
| Taken antipsychotics without a diagnosis of psychosis | 38.2% | 26.9% |
| Daily physical restraints | 12.8% | 9.1% |

Source: Canadian Institute for Health Information

| Facility Fees for Extra Services | | | | | |
|---------------------------------------|----------|-----------------------------------|------------------------|--|--|
| Service | Included | Service | Included | | |
| Personal cable monthly service | No | Personal internet monthly service | No | | |
| Personal telephone monthly service | No | Other fees | Clothing labelling fee | | |

Source: Facility

Link to web page

http://www.viha.ca/hcc/residential/locations/stanford_place.htm



Resident survey feedback on this facility – (Facility-level results for facilities with fewer than 10 respondents are not accessible)



| Funding | |
|--|-----------------------|
| Funded nursing care hours per resident per day | Info not available |
| Funded Allied Health hours per resident per day | Info not available |
| Total 2015/16 funded direct care hours per resident per day | Info not available |

Source: Health Authority

| Beds & Rooms | | | |
|---|----------|----------------------|----------|
| Beds* | Quantity | Room Configuration** | Quantity |
| Private beds (not publicly funded) | 0 | Private rooms | 6 |
| Publicly funded beds (short- and long-term) | 6 | Semi-private rooms | 0 |
| Total beds | 6 | Multi-person rooms | 0 |

Stuart Lake Hospital QUICK FACTS continued

| Licensing (as of Dec 7, 2016) | | | | | | | |
|-----------------------------------|---|-----------------|-----------------------------------|-------------------------------------|-----------------|-----------------|----------------------|
| Date of last licensing inspection | | 05 Apr 2012 | | Reason for licensing inspection | | Routine | |
| Complaints 2 | 015-16 | 6 Quantity | | Complaints 2 | 2015-16 | | ntity |
| Number of licensing complaints | nplaints Info not available Number substantiated licensing complaints | | ensing complaints Info no availab | | | | |
| Incidents 2015-16 | Total Number | Per 100 beds | BC Avg / 100 beds | | Total Number | Per 100 beds | BC Avg / 100 beds |
| Disease outbreak or occurrence | 0 | 0.0 | 0.7 | Medication error with adverse event | 0 | 0.0 | 0.2 |
| Abuse/neglect | 0 | 0.0 | 1.0 | Missing or wandering person | 0 | 0.0 | 1.6 |
| Fall with injury/Adverse event | 0 | 0.0 | 11.9 | Other injury | 0 | 0.0 | 1.6 |
| Food or other poisoning | 0 | 0.0 | 0.1 | Aggression between persons in care | 0 | 0.0 | 1.5 |

Source: Health Authority

| Care Services & Quality (Oct 1, 2015-Sept 30, 2016) | Facility | BC Avg |
|---|-----------------------|--------|
| % of residents receiving physical therapy | 0.0%* | 13.2% |
| % of residents receiving recreation therapy | 0.0%* | 27.9% |
| % of residents receiving occupational therapy | 0.0%* | 7.6% |
| % of residents diagnosed with depression | 10.0% | 23.9% |
| % of residents receiving depression medication | 0.0%* | 47.8% |
| Taken antipsychotics without a diagnosis of psychosis | Info not available | 26.9% |
| Daily physical restraints | Info not available | 9.1% |

Source: Canadian Institute for Health Information; * Zero indicates service is either not provided, or facility is not reporting data.

| Facility Fees for Extra Services | | | | | |
|------------------------------------|----------|-----------------------------------|----------|--|--|
| Service | Included | Service | Included | | |
| Personal cable monthly service | Yes | Personal internet monthly service | Yes | | |
| Personal telephone monthly service | No | Other fees | | | |

Source: Facility

Link to web page

https://northernhealth.ca/Your Health/Home and Community Care/Home and Community Care/Fervices/Residential Care/Residential Care/Facilities. as px #12880430-fort-st-james-stuart-lake-hospital



See the residential care survey results for this facility – https://surveybcseniors.org/carehomeresults/stuart-nechako-manor-nha/

| Facility | Stuart Nechako Manor | | | | |
|----------------------------------|---------------------------------------|--|---|--|--|
| Health authority | Northern Health | Regulation/ Legislation | Community Care & Assisted Living Act | | |
| Street address | 3277 Hospital Road | Accredited | | | |
| City/postal code | Vanderhoof, BC V0J 3A2 | (Expiry date) | Yes (Jun 2018) | | |
| Phone number | (250) 567-6282 | Accreditation status | Accredited | | |
| Operator (name) | Northern Health | Contact for | Manager | | |
| Opened | 2005 | complaints | | | |
| Councils | Combined Resident & Family Council | Phone number of complaint contact | (250) 567-6282 | | |
| Meetings held | Regular Schedule | Current language(s) spoken by staff | English | | |
| Food services provided by: | Operator | Visitor parking (cost) | Yes (no fee) | | |
| Food prepared and cooked on site | Yes | Personal spending account (comfort fund) | Yes | | |

| Funding | |
|--|-----------------------|
| Funded nursing care hours per resident per day | 2.95 |
| Funded Allied Health hours per resident per day | Info not available |
| Total 2015/16 funded direct care hours per resident per day | 3.24 |

Source: Health Authority

| Beds & Rooms | | | | | |
|---|----------|----------------------|----------|--|--|
| Beds* | Quantity | Room Configuration** | Quantity | | |
| Private beds (not publicly funded) | 0 | Private rooms | 45 | | |
| Publicly funded beds (short- and long-term) | 53 | Semi-private rooms | 4 | | |
| Total beds | 53 | Multi-person rooms | 0 | | |

Stuart Nechako Manor QUICK FACTS continued

| Licensing (as of Dec 7, 2016) | | | | | | | |
|-----------------------------------|-----------------|-----------------|----------------------|---|-----------------|-----------------|----------------------|
| Date of last licensing inspection | | 22 Jar | າ 2015 | Reason for licensing inspection | | Rou | tine |
| Complaints 2 | 015-16 | Qua | ntity | Complaints 2015-16 | | Quantity | |
| Number of licensing complaints | | | 1 | Number substantiated licensing complaints | | Unknown | |
| Incidents 2015-16 | Total Number | Per 100 beds | BC Avg / 100 beds | | Total Number | Per 100 beds | BC Avg / 100 beds |
| Disease outbreak or occurrence | 2 | 3.8 | 0.7 | Medication error with adverse event | 0 | 0.0 | 0.2 |
| Abuse/neglect | 6 | 11.3 | 1.0 | Missing or wandering person | 0 | 0.0 | 1.6 |
| Fall with injury/Adverse event | 22 | 41.5 | 11.9 | Other injury | 14 | 26.4 | 1.6 |
| Food or other poisoning | 0 | 0.0 | 0.1 | Aggression between persons in care | 12 | 22.6 | 1.5 |

Source: Health Authority

| Care Services & Quality (Oct 1, 2015-Sept 30, 2016) | Facility | BC Avg |
|---|----------|--------|
| % of residents receiving physical therapy | 16.9% | 13.2% |
| % of residents receiving recreation therapy | 12.9% | 27.9% |
| % of residents receiving occupational therapy | 16.8% | 7.6% |
| % of residents diagnosed with depression | 32.7% | 23.9% |
| % of residents receiving depression medication | 59.9% | 47.8% |
| Taken antipsychotics without a diagnosis of psychosis | 47.6% | 26.9% |
| Daily physical restraints | 7.4% | 9.1% |

Source: Canadian Institute for Health Information

| Facility Fees for Extra Services | | | | | |
|------------------------------------|----------|-----------------------------------|----------|--|--|
| Service | Included | Service | Included | | |
| Personal cable monthly service | No | Personal internet monthly service | Yes | | |
| Personal telephone monthly service | No | Other fees | | | |

Source: Facility

Link to web page

https://northernhealth.ca/YourHealth/HomeandCommunityCare/HomeandCommunityCareServices/ResidentialCare/ResidentialCareFacilities.aspx#12880447-vanderhoof-stuart-nechako-manor

Summerland Seniors Village QUICK FACTS as of January 2017

See the residential care survey results for this facility – https://surveybcseniors.org/carehomeresults/summerland-seniors-village-iha/



| Facility | Summerland Seniors Village | | | | | |
|----------------------------------|--|--|---|--|--|--|
| Health authority | Interior Health | Regulation/ Legislation | Community Care & Assisted Living Act | | | |
| Street address | 12803 Atkinson Road | Accredited | | | | |
| City/postal code | Summerland, BC V0H 1Z4 | (Expiry date) | Yes (2018) | | | |
| Phone number | (250) 404-0118 | Accreditation status | Info not available | | | |
| Operator (name) | Retirement Concepts Seniors Services Ltd. | Contact for complaints | General Manager | | | |
| Opened | 2006 | Phone number of complaint contact | (250) 404-4400 | | | |
| Councils | Separate Resident & Family | · | | | | |
| Meetings held | Regular Schedule | Current language(s) spoken by staff | English, French, Punjabi | | | |
| Food services provided by: | Operator | Visitor parking (cost) | Yes (no fee) | | | |
| Food prepared and cooked on site | Yes | Personal spending account (comfort fund) | Yes | | | |

| Funding | |
|--|------|
| Funded nursing care hours per resident per day | 2.80 |
| Funded Allied Health hours per resident per day | 0.35 |
| Total 2015/16 funded direct care hours per resident per day | 3.15 |

Source: Health Authority

| Beds & Rooms | | | | | |
|---|----------|----------------------|----------|--|--|
| Beds* | Quantity | Room Configuration** | Quantity | | |
| Private beds (not publicly funded) | 37 | Private rooms | 105 | | |
| Publicly funded beds (short- and long-term) | 75 | Semi-private rooms | 0 | | |
| Total beds | 112 | Multi-person rooms | 0 | | |

Summerland Seniors Village QUICK FACTS continued

| Licensing (as of Dec 7, 2016) | | | | | | | |
|-----------------------------------|-----------------|-----------------|----------------------|---|-----------------|-----------------|----------------------|
| Date of last licensing inspection | | 31 Ma | r 2016 | Reason for licensing inspection | | Monit | toring |
| Complaints 2 | 015-16 | Qua | ntity | Complaints 2015-10 | | Quantity | |
| Number of licensing complaints | | 4 | 4 | Number substantiated licensing complaints | | 1 | |
| Incidents 2015-16 | Total Number | Per 100 beds | BC Avg / 100 beds | | Total Number | Per 100 beds | BC Avg / 100 beds |
| Disease outbreak or occurrence | 0 | 0.0 | 0.7 | Medication error with adverse event | 0 | 0.0 | 0.2 |
| Abuse/neglect | 3 | 2.7 | 1.0 | Missing or wandering person | 0 | 0.0 | 1.6 |
| Fall with injury/Adverse event | 10 | 8.9 | 11.9 | Other injury | 2 | 1.8 | 1.6 |
| Food or other poisoning | 0 | 0.0 | 0.1 | Aggression between persons in care | 1 | 0.9 | 1.5 |

Source: Health Authority

| Care Services & Quality (Oct 1, 2015-Sept 30, 2016) | Facility | BC Avg |
|---|----------|--------|
| % of residents receiving physical therapy | 1.5% | 13.2% |
| % of residents receiving recreation therapy | 50.8% | 27.9% |
| % of residents receiving occupational therapy | 12.2% | 7.6% |
| % of residents diagnosed with depression | 19.5% | 23.9% |
| % of residents receiving depression medication | 48.3% | 47.8% |
| Taken antipsychotics without a diagnosis of psychosis | 37.3% | 26.9% |
| Daily physical restraints | 6.3% | 9.1% |

Source: Canadian Institute for Health Information

| Facility Fees for Extra Services | | | | | | |
|------------------------------------|----------|-----------------------------------|----------|--|--|--|
| Service | Included | Service | Included | | | |
| Personal cable monthly service | No | Personal internet monthly service | Yes | | | |
| Personal telephone monthly service | Yes | Other fees | | | | |

Source: Facility

Link to web page

 $https://www.interiorhealth.ca/FindUs/_layouts/FindUs/service.aspx?svcloc=Summerland\%20Seniors\%20\ Village$



See the residential care survey results for this facility – https://surveybcseniors.org/carehomeresults/sun-pointe-village-iha/

| Facility | Sun Pointe Village | | | | |
|----------------------------------|--|--|---|--|--|
| Health authority | Interior Health | Regulation/ Legislation | Community Care & Assisted Living Act | | |
| Street address | 700 Rutland Road N | Accredited | Yes (May 2019) | | |
| City/postal code | Kelowna, BC V1X 7W8 | (Expiry date) | 100 (1114) 2015) | | |
| Phone number | (250) 491-1400 | Accreditation status | Exemplary | | |
| Operator (name) | Baptist Housing Enhanced Living Communities | Contact for complaints | Administrator | | |
| Opened | 2000 | Phone number of complaint contact | (250) 491-1400 ext 7 / (250) 878-3970 | | |
| Councils | Separate Resident & Family | Current language(s) | English, German, Italian, Portuguese, Hungarian, | | |
| Meetings held | Regular Schedule | spoken by staff | Serbian, Bosnian, Croatian, Dutch, African languages | | |
| Food services provided by: | Outside Contractor | Visitor parking (cost) | Yes (no fee) | | |
| Food prepared and cooked on site | Yes | Personal spending account (comfort fund) | Yes | | |

| Funding | |
|--|------|
| Funded nursing care hours per resident per day | 2.80 |
| Funded Allied Health hours per resident per day | 0.35 |
| Total 2015/16 funded direct care hours per resident per day | 3.15 |

Source: Health Authority

| Beds & Rooms | | | | | | |
|---|----------|----------------------|----------|--|--|--|
| Beds* | Quantity | Room Configuration** | Quantity | | | |
| Private beds (not publicly funded) | 0 | Private rooms | 100 | | | |
| Publicly funded beds (short- and long-term) | 100 | Semi-private rooms | 0 | | | |
| Total beds | 100 | Multi-person rooms | 0 | | | |

Sun Pointe Village QUICK FACTS continued

| Licensing (as of Dec 7, 2016) | | | | | | | |
|-----------------------------------|-----------------|-----------------|----------------------|---|-----------------|-----------------|----------------------|
| Date of last licensing inspection | | 31 Ju | 2015 | Reason for licensing inspection | | Monit | toring |
| Complaints 2 | 015-16 | Qua | ntity | Complaints 2 | 015-16 | Qua | ntity |
| Number of licensing complaints | | 2 | 2 | Number substantiated licensing complaints | | 0 | |
| Incidents 2015-16 | Total Number | Per 100 beds | BC Avg / 100 beds | | Total Number | Per 100 beds | BC Avg / 100 beds |
| Disease outbreak or occurrence | 0 | 0.0 | 0.7 | Medication error with adverse event | 0 | 0.0 | 0.2 |
| Abuse/neglect | 0 | 0.0 | 1.0 | Missing or wandering person | 6 | 6.0 | 1.6 |
| Fall with injury/Adverse event | 12 | 12.0 | 11.9 | Other injury | 2 | 2.0 | 1.6 |
| Food or other poisoning | 0 | 0.0 | 0.1 | Aggression between persons in care | 8 | 8.0 | 1.5 |

Source: Health Authority

| Care Services & Quality (Oct 1, 2015-Sept 30, 2016) | Facility | BC Avg |
|---|----------|--------|
| % of residents receiving physical therapy | 2.2% | 13.2% |
| % of residents receiving recreation therapy | 2.0% | 27.9% |
| % of residents receiving occupational therapy | 6.6% | 7.6% |
| % of residents diagnosed with depression | 39.4% | 23.9% |
| % of residents receiving depression medication | 59.1% | 47.8% |
| Taken antipsychotics without a diagnosis of psychosis | 21.2% | 26.9% |
| Daily physical restraints | 7.0% | 9.1% |

Source: Canadian Institute for Health Information

| Facility Fees for Extra Services | | | | | | |
|------------------------------------|----------|-----------------------------------|----------|--|--|--|
| Service | Included | Service | Included | | | |
| Personal cable monthly service | No | Personal internet monthly service | No | | | |
| Personal telephone monthly service | No | Other fees | Hydro | | | |

Source: Facility

Link to web page

https://www.interiorhealth.ca/FindUs/_layouts/FindUs/service.aspx?svcloc=Sun%20Pointe%20Village http://www.baptisthousing.org/



See the residential care survey results for this facility – https://surveybcseniors.org/carehomeresults/suncreek-village-fha/

| Facility | Suncreek Village | | | | | |
|----------------------------------|---------------------------------------|--|---|--|--|--|
| Health authority | Fraser Health | Regulation/ Legislation | Community Care & Assisted Living Act | | | |
| Street address | 13687 62nd Avenue | Accredited | | | | |
| City/postal code | Surrey, BC V3X 0B5 | (Expiry date) | Yes (Apr 2018) | | | |
| Phone number | (604) 591-5177 | Accreditation status | Exemplary | | | |
| Operator (name) | Daljit Gill | Contact for | Director of Care Services | | | |
| Opened | 2009 | complaints | | | | |
| Councils | Separate Resident and Family Councils | Phone number of complaint contact | (504) 591-5177 ext 103 | | | |
| Meetings held | Regular Schedule | Current language(s) spoken by staff | English | | | |
| Food services provided by: | Operator | Visitor parking (cost) | Yes (no fee) | | | |
| Food prepared and cooked on site | Yes | Personal spending account (comfort fund) | Info not available | | | |

| Funding | |
|--|------|
| Funded nursing care hours per resident per day | 2.67 |
| Funded Allied Health hours per resident per day | 0.35 |
| Total 2015/16 funded direct care hours per resident per day | 3.03 |

Source: Health Authority

| Beds & Rooms | | | | | |
|---|----------|----------------------|----------|--|--|
| Beds* | Quantity | Room Configuration** | Quantity | | |
| Private beds (not publicly funded) | 14 | Private rooms | 120 | | |
| Publicly funded beds (short- and long-term) | 106 | Semi-private rooms | 0 | | |
| Total beds | 120 | Multi-person rooms | 0 | | |

Suncreek Village QUICK FACTS continued

| Licensing (as of Dec 7, 2016) | | | | | | | |
|-----------------------------------|-----------------|-----------------|----------------------|---|-----------------|-----------------|----------------------|
| Date of last licensing inspection | | 03 Oc | t 2016 | Reason for licensing inspection | | Follo | w-up |
| Complaints 2 | 015-16 | Qua | ntity | Complaints 2 | 015-16 | Qua | ntity |
| Number of licensing complaints | | 2 | 2 | Number substantiated licensing complaints | | 0 | |
| Incidents 2015-16 | Total Number | Per 100 beds | BC Avg / 100 beds | | Total Number | Per 100 beds | BC Avg / 100 beds |
| Disease outbreak or occurrence | 1 | 0.8 | 0.7 | Medication error with adverse event | 0 | 0.0 | 0.2 |
| Abuse/neglect | 0 | 0.0 | 1.0 | Missing or wandering person | 2 | 1.7 | 1.6 |
| Fall with injury/Adverse event | 13 | 10.8 | 11.9 | Other injury | 5 | 4.2 | 1.6 |
| Food or other poisoning | 0 | 0.0 | 0.1 | Aggression between persons in care | 1 | 0.8 | 1.5 |

Source: Health Authority

| Care Services & Quality (Oct 1, 2015-Sept 30, 2016) | Facility | BC Avg |
|---|----------|--------|
| % of residents receiving physical therapy | 55.2% | 13.2% |
| % of residents receiving recreation therapy | 60.6% | 27.9% |
| % of residents receiving occupational therapy | 13.4% | 7.6% |
| % of residents diagnosed with depression | 17.2% | 23.9% |
| % of residents receiving depression medication | 49.1% | 47.8% |
| Taken antipsychotics without a diagnosis of psychosis | 26.6% | 26.9% |
| Daily physical restraints | 5.5% | 9.1% |

Source: Canadian Institute for Health Information

| Facility Fees for Extra Services | | | | | | |
|---------------------------------------|----------|-----------------------------------|----------|--|--|--|
| Service | Included | Service | Included | | | |
| Personal cable monthly service | No | Personal internet monthly service | No | | | |
| Personal telephone monthly service | No | Other fees | | | | |

Source: Facility

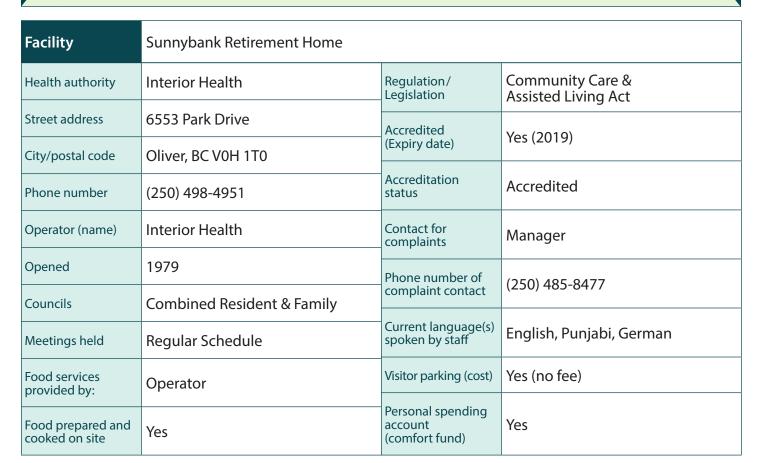
Link to web page

http://www.fraserhealth.ca/find-us/residential-care-facilities/residential-care---surrey,-white-rock/suncreek-village

http://www.suncreekvillage.ca/

Sunnybank Retirement Home QUICK FACTS as of January 2017

See the residential care survey results for this facility – https://surveybcseniors.org/carehomeresults/sunnybank-retirement-home-iha/



| Funding | |
|--|------|
| Funded nursing care hours per resident per day | 2.84 |
| Funded Allied Health hours per resident per day | 0.33 |
| Total 2015/16 funded direct care hours per resident per day | 3.17 |

Source: Health Authority

| Beds & Rooms | | | | | |
|---|----------|----------------------|----------|--|--|
| Beds* | Quantity | Room Configuration** | Quantity | | |
| Private beds (not publicly funded) | 0 | Private rooms | 51 | | |
| Publicly funded beds (short- and long-term) | 51 | Semi-private rooms | 0 | | |
| Total beds | 51 | Multi-person rooms | 0 | | |

Sunnybank Retirement Home QUICK FACTS continued

| Licensing (as of Dec 7, 2016) | | | | | | | |
|-----------------------------------|-----------------|-----------------|----------------------|---|-----------------|-----------------|----------------------|
| Date of last licensing inspection | | 15 Sep 2016 | | Reason for licensing inspection | | Monitoring | |
| Complaints 2 | 015-16 | Quantity | | Complaints 2 | 015-16 | Quantity | |
| Number of licensing complaints | | (|) | Number substantiated licensing complaints | | (|) |
| Incidents 2015-16 | Total Number | Per 100 beds | BC Avg / 100 beds | | Total Number | Per 100 beds | BC Avg / 100 beds |
| Disease outbreak or occurrence | 0 | 0.0 | 0.7 | Medication error with adverse event | 0 | 0.0 | 0.2 |
| Abuse/neglect | 0 | 0.0 | 1.0 | Missing or wandering person | 5 | 9.8 | 1.6 |
| Fall with injury/Adverse event | 11 | 21.6 | 11.9 | Other injury | 1 | 2.0 | 1.6 |
| Food or other poisoning | 0 | 0.0 | 0.1 | Aggression between persons in care | 0 | 0.0 | 1.5 |

Source: Health Authority

| Care Services & Quality (Oct 1, 2015-Sept 30, 2016) | Facility | BC Avg |
|---|----------|--------|
| % of residents receiving physical therapy | 28.0% | 13.2% |
| % of residents receiving recreation therapy | 4.1% | 27.9% |
| % of residents receiving occupational therapy | 12.6% | 7.6% |
| % of residents diagnosed with depression | 25.0% | 23.9% |
| % of residents receiving depression medication | 31.0% | 47.8% |
| Taken antipsychotics without a diagnosis of psychosis | 23.3% | 26.9% |
| Daily physical restraints | 9.2% | 9.1% |

Source: Canadian Institute for Health Information

| Facility Fees for Extra Services | | | | | | | | |
|------------------------------------|----------|-----------------------------------|----------|--|--|--|--|--|
| Service | Included | Service | Included | | | | | |
| Personal cable monthly service | No | Personal internet monthly service | No | | | | | |
| Personal telephone monthly service | No | Other fees | | | | | | |

Source: Facility

Link to web page

 $https://www.interiorhealth.ca/FindUs/_layouts/FindUs/service.aspx?svcloc=Sunnybank\%20Centre$

Separate Resident & Family

Regular Schedule

Operator

Yes

Sunridge Place – The Arbours QUICK FACTS as of January 2017

Info not available

Info not available

Info not available

See the residential care survey results for this facility – https://surveybcseniors.org/carehomeresults/sunridge-place-the-arbours-island/



Current language(s)

Visitor parking (cost)

Personal spending

(comfort fund)

account

spoken by staff

| Funding | |
|--|-----------------------|
| Funded nursing care hours per resident per day | Info not available |
| Funded Allied Health hours per resident per day | Info not available |
| Total 2015/16 funded direct care hours per resident per day | 3.15 |

Source: Health Authority

Councils

Meetings held

Food services

provided by:

cooked on site

Food prepared and

| Beds & Rooms | | | | | | | |
|---|----------|----------------------|----------|--|--|--|--|
| Beds* | Quantity | Room Configuration** | Quantity | | | | |
| Private beds (not publicly funded) | 0 | Private rooms | 160 | | | | |
| Publicly funded beds (short- and long-term) | 160 | Semi-private rooms | 0 | | | | |
| Total beds | 160 | Multi-person rooms | 0 | | | | |

Sunridge Place – The Arbours QUICK FACTS *continued*

| Licensing (as of Dec 7, 2016) | | | | | | | |
|-----------------------------------|--|-----------------|----------------------|---|-----------------|-----------------|----------------------|
| Date of last licensing inspection | | 29 Nov 2016 | | Reason for licensing inspection | | Follow-up | |
| Complaints 2 | aplaints 2015-16 Quantity Complaints 2015-16 | | 015-16 | Quantity | | | |
| Number of licensing complaints | | 2 | 3 | Number substantiated licensing complaints | | 1 | 5 |
| Incidents 2015-16 | Total Number | Per 100 beds | BC Avg / 100 beds | | Total Number | Per 100 beds | BC Avg / 100 beds |
| Disease outbreak or occurrence | 0 | 0.0 | 0.7 | Medication error with adverse event | 0 | 0.0 | 0.2 |
| Abuse/neglect | 0 | 0.0 | 1.0 | Missing or wandering person | 0 | 0.0 | 1.6 |
| Fall with injury/Adverse event | 0 | 0.0 | 11.9 | Other injury | 0 | 0.0 | 1.6 |
| Food or other poisoning | 0 | 0.0 | 0.1 | Aggression between persons in care | 0 | 0.0 | 1.5 |

Source: Health Authority

| Care Services & Quality (Oct 1, 2015-Sept 30, 2016) | Facility | BC Avg |
|---|----------|--------|
| % of residents receiving physical therapy | 1.1% | 13.2% |
| % of residents receiving recreation therapy | 8.3% | 27.9% |
| % of residents receiving occupational therapy | 5.3% | 7.6% |
| % of residents diagnosed with depression | 20.4% | 23.9% |
| % of residents receiving depression medication | 63.8% | 47.8% |
| Taken antipsychotics without a diagnosis of psychosis | 37.0% | 26.9% |
| Daily physical restraints | 13.0% | 9.1% |

Source: Canadian Institute for Health Information

| Facility Fees for Extra Services | | | | | | | | |
|---------------------------------------|----------|-----------------------------------|---------------------------------------|--|--|--|--|--|
| Service | Included | Service | Included | | | | | |
| Personal cable monthly service | No | Personal internet monthly service | No | | | | | |
| Personal telephone monthly service | No | Other fees | Clothing labeling, specialty services | | | | | |

Source: Facility

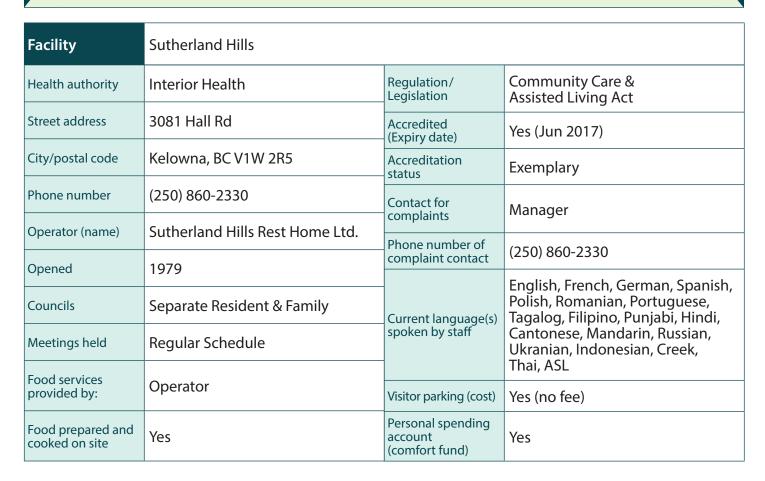
Link to web page

http://www.viha.ca/hcc/residential/locations/sunridge_place.htm

http://www.sunridgeplace.ca/



See the residential care survey results for this facility – https://surveybcseniors.org/carehomeresults/sutherland-hills-iha/



| Funding | |
|--|------|
| Funded nursing care hours per resident per day | 2.80 |
| Funded Allied Health hours per resident per day | 0.35 |
| Total 2015/16 funded direct care hours per resident per day | 3.15 |

Source: Health Authority

| Beds & Rooms | | | | | | | |
|---|----------|----------------------|----------|--|--|--|--|
| Beds* | Quantity | Room Configuration** | Quantity | | | | |
| Private beds (not publicly funded) | 4 | Private rooms | 94 | | | | |
| Publicly funded beds (short- and long-term) | 100 | Semi-private rooms | 5 | | | | |
| Total beds | 104 | Multi-person rooms | 0 | | | | |

Sutherland Hills QUICK FACTS continued

| Licensing (as of Dec 7, 2016) | | | | | | | |
|-----------------------------------|-------------------------------------|-----------------|----------------------|---|-----------------|-----------------|----------------------|
| Date of last licensing inspection | | 25 Sep 2015 | | Reason for licensing inspection | | Monitoring | |
| Complaints 2 | 2015-16 Quantity Complaints 2015-16 | | Qua | ntity | | | |
| Number of licensing complaints | | 4 | 4 | Number substantiated licensing complaints | | 3 | 3 |
| Incidents 2015-16 | Total Number | Per 100 beds | BC Avg / 100 beds | | Total Number | Per 100 beds | BC Avg / 100 beds |
| Disease outbreak or occurrence | 0 | 0.0 | 0.7 | Medication error with adverse event | 0 | 0.0 | 0.2 |
| Abuse/neglect | 2 | 1.9 | 1.0 | Missing or wandering person | 1 | 1.0 | 1.6 |
| Fall with injury/Adverse event | 13 | 12.5 | 11.9 | Other injury | 1 | 1.0 | 1.6 |
| Food or other poisoning | 0 | 0.0 | 0.1 | Aggression between persons in care | 0 | 0.0 | 1.5 |

Source: Health Authority

| Care Services & Quality (Oct 1, 2015-Sept 30, 2016) | Facility | BC Avg |
|---|----------|--------|
| % of residents receiving physical therapy | 0.9% | 13.2% |
| % of residents receiving recreation therapy | 0.0%* | 27.9% |
| % of residents receiving occupational therapy | 20.2% | 7.6% |
| % of residents diagnosed with depression | 28.6% | 23.9% |
| % of residents receiving depression medication | 47.9% | 47.8% |
| Taken antipsychotics without a diagnosis of psychosis | 25.9% | 26.9% |
| Daily physical restraints | 4.1% | 9.1% |

Source: Canadian Institute for Health Information; * Zero indicates service is either not provided, or facility is not reporting data.

| Facility Fees for Extra Services | | | | | | | |
|------------------------------------|----------|-----------------------------------|----------|--|--|--|--|
| Service | Included | Service | Included | | | | |
| Personal cable monthly service | No | Personal internet monthly service | No | | | | |
| Personal telephone monthly service | No | Other fees | | | | | |

Source: Facility

Link to web page

https://www.interiorhealth.ca/FindUs/_layouts/FindUs/service.aspx?svcloc=Sutherland%20Hills%20 Rest%20Home



See the residential care survey results for this facility – https://surveybcseniors.org/carehomeresults/swan-valley-lodge-iha/

| Facility | Swan Valley Lodge | | | | | | | |
|----------------------------------|------------------------------|--|--|--|--|--|--|--|
| Health authority | Interior Health | Regulation/ Legislation | Hospital Act & Community Care & Assisted Living Act | | | | | |
| Street address | 818 Vancouver St | Accredited | | | | | | |
| City/postal code | Creston, BC V0B 1G4 | (Expiry date) | Yes (Oct 2018) | | | | | |
| Phone number | (250) 428-2283 | Accreditation status | Commendation | | | | | |
| Operator (name) | Interior Health | Contact for | Manager / Resident Care Coordinator | | | | | |
| Opened | 1995 | complaints | | | | | | |
| Councils | Separate & Combined Resident | Phone number of complaint contact | (250) 428-3623 / (250) 428-3647 | | | | | |
| | & Family Councils | Current language(s) | English, German, Polish, | | | | | |
| Meetings held | Regular Schedule | spoken by staff | Ukrainian, Russian, French | | | | | |
| Food services provided by: | Operator | Visitor parking (cost) | Yes | | | | | |
| Food prepared and cooked on site | Yes | Personal spending account (comfort fund) | Yes | | | | | |

| Funding | |
|--|------|
| Funded nursing care hours per resident per day | 2.95 |
| Funded Allied Health hours per resident per day | 0.35 |
| Total 2015/16 funded direct care hours per resident per day | 3.30 |

Source: Health Authority

| Beds & Rooms | | | | | | | |
|---|----------|----------------------|----------|--|--|--|--|
| Beds* | Quantity | Room Configuration** | Quantity | | | | |
| Private beds (not publicly funded) | 0 | Private rooms | 90 | | | | |
| Publicly funded beds (short- and long-term) | 90 | Semi-private rooms | 0 | | | | |
| Total beds | 90 | Multi-person rooms | 0 | | | | |

Swan Valley Lodge QUICK FACTS continued

| Licensing (as of Dec 7, 2016) | | | | | | | | |
|-----------------------------------|-----------------|-----------------|----------------------|---|-----------------|-----------------|----------------------|--|
| Date of last licensing inspection | | 16 Nov 2016 | | Reason for licensing inspection | | Monit | toring | |
| Complaints 2 | 015-16 | 6 Quantity | | Complaints 2 | 2015-16 | | Quantity | |
| Number of licensing complaints | | (|) | Number substantiated licensing complaints | | 0 | | |
| Incidents 2015-16 | Total Number | Per 100 beds | BC Avg / 100 beds | | Total Number | Per 100 beds | BC Avg / 100 beds | |
| Disease outbreak or occurrence | 1 | 1.1 | 0.7 | Medication error with adverse event | 0 | 0.0 | 0.2 | |
| Abuse/neglect | 0 | 0.0 | 1.0 | Missing or wandering person | 6 | 6.7 | 1.6 | |
| Fall with injury/Adverse event | 15 | 16.7 | 11.9 | Other injury | 6 | 6.7 | 1.6 | |
| Food or other poisoning | 0 | 0.0 | 0.1 | Aggression between persons in care | 2 | 2.2 | 1.5 | |

Source: Health Authority

| Care Services & Quality (Oct 1, 2015-Sept 30, 2016) | Facility | BC Avg |
|---|----------|--------|
| % of residents receiving physical therapy | 12.5% | 13.2% |
| % of residents receiving recreation therapy | 8.3% | 27.9% |
| % of residents receiving occupational therapy | 0.0%* | 7.6% |
| % of residents diagnosed with depression | 16.1% | 23.9% |
| % of residents receiving depression medication | 38.2% | 47.8% |
| Taken antipsychotics without a diagnosis of psychosis | 26.5% | 26.9% |
| Daily physical restraints | 12.9% | 9.1% |

Source: Canadian Institute for Health Information; * Zero indicates service is either not provided, or facility is not reporting data.

| Facility Fees for Extra Services | | | | | | | |
|------------------------------------|----------|-----------------------------------|----------|--|--|--|--|
| Service | Included | Service | Included | | | | |
| Personal cable monthly service | No | Personal internet monthly service | No | | | | |
| Personal telephone monthly service | No | Other fees | | | | | |

Source: Facility

Link to web page

 $https://www.interiorhealth.ca/FindUs/_layouts/FindUs/service.aspx?svcloc=Swan\%20Valley\%20Lodge$



See the residential care survey results for this facility – https://surveybcseniors.org/carehomeresults/tabor-home-fha/



| Funding | |
|--|------|
| Funded nursing care hours per resident per day | 2.48 |
| Funded Allied Health hours per resident per day | 0.31 |
| Total 2015/16 funded direct care hours per resident per day | 2.79 |

Source: Health Authority

| Beds & Rooms | | | | | | |
|---|----------|----------------------|----------|--|--|--|
| Beds* | Quantity | Room Configuration** | Quantity | | | |
| Private beds (not publicly funded) | 0 | Private rooms | 106 | | | |
| Publicly funded beds (short- and long-term) | 118 | Semi-private rooms | 6 | | | |
| Total beds | 118 | Multi-person rooms | 0 | | | |

Tabor Home QUICK FACTS continued

| Licensing (as of Dec 7, 2016) | | | | | | | | |
|-----------------------------------|-----------------|-----------------|----------------------|---|-----------------|-----------------|----------------------|--|
| Date of last licensing inspection | | 22 Aug | g 2016 | Reason for licensing inspection | | Rou | tine | |
| Complaints 2015-16 | | Qua | ntity | Complaints 2015-16 | | Quantity | | |
| Number of licensing complaints | | 3 | 3 | Number substantiated licensing complaints | | 1 | | |
| Incidents 2015-16 | Total Number | Per 100 beds | BC Avg / 100 beds | | Total Number | Per 100 beds | BC Avg / 100 beds | |
| Disease outbreak or occurrence | 2 | 1.7 | 0.7 | Medication error with adverse event | 0 | 0.0 | 0.2 | |
| Abuse/neglect | 0 | 0.0 | 1.0 | Missing or wandering person | 1 | 0.8 | 1.6 | |
| Fall with injury/Adverse event | 8 | 6.8 | 11.9 | Other injury | 0 | 0.0 | 1.6 | |
| Food or other poisoning | 0 | 0.0 | 0.1 | Aggression between persons in care | 1 | 0.8 | 1.5 | |

Source: Health Authority

| Care Services & Quality (Oct 1, 2015-Sept 30, 2016) | Facility | BC Avg |
|---|----------|--------|
| % of residents receiving physical therapy | 21.3% | 13.2% |
| % of residents receiving recreation therapy | 19.5% | 27.9% |
| % of residents receiving occupational therapy | 0.0%* | 7.6% |
| % of residents diagnosed with depression | 13.0% | 23.9% |
| % of residents receiving depression medication | 50.0% | 47.8% |
| Taken antipsychotics without a diagnosis of psychosis | 30.2% | 26.9% |
| Daily physical restraints | 4.3% | 9.1% |

Source: Canadian Institute for Health Information; * Zero indicates service is either not provided, or facility is not reporting data.

| Facility Fees for Extra Services | | | | | | | |
|------------------------------------|----------|-----------------------------------|------------------------|--|--|--|--|
| Service | Included | Service | Included | | | | |
| Personal cable monthly service | No | Personal internet monthly service | No | | | | |
| Personal telephone monthly service | No | Other fees | Clothing labelling fee | | | | |

Source: Facility

Link to web page

http://www.fraserhealth.ca/find-us/residential-care-facilities/residential-care---abbotsford-and-mission/tabor-home

http://www.taborhome.org/



Talarico Place – Castlegar District Community Health Centre QUICK FACTS as of January 2017

See the residential care survey results for this facility – https://surveybcseniors.org/carehomeresults/talarico-place-castlegar-dist-community-health-centre-iha/

| Facility | Talarico Place – Castlegar District Community Health Centre | | | | | |
|----------------------------------|---|--|---|--|--|--|
| Health authority | Interior Health | Regulation/ Legislation | Community Care & Assisted Living Act | | | |
| Street address | 709 10th Street | Accredited | J | | | |
| City/postal code | Castlegar, BC V1N 2H7 | (Expiry date) | Yes (Oct 2019) | | | |
| Phone number | (250) 365-7221 | Accreditation status | Accredited | | | |
| Operator (name) | Interior Health | | Resident Care Coordinator / Manager | | | |
| Opened | 1991 | | | | | |
| Councils | Separate & Combined Resident | Phone number of complaint contact | (250) 304-1278 / (250) 304-1218 | | | |
| | & Family Councils | - Current language(s) | English, French, Russian, | | | |
| Meetings held | Regular Schedule | spoken by staff | Portuguese, German, Spanish | | | |
| Food services provided by: | Operator | Visitor parking (cost) | Yes (no fee) | | | |
| Food prepared and cooked on site | Yes | Personal spending account (comfort fund) | Yes | | | |

| Funding | |
|--|------|
| Funded nursing care hours per resident per day | 2.77 |
| Funded Allied Health hours per resident per day | 0.39 |
| Total 2015/16 funded direct care hours per resident per day | 3.16 |

Source: Health Authority

| Beds & Rooms | | | | | | |
|---|----------|----------------------|----------|--|--|--|
| Beds* | Quantity | Room Configuration** | Quantity | | | |
| Private beds (not publicly funded) | 0 | Private rooms | 38 | | | |
| Publicly funded beds (short- and long-term) | 60 | Semi-private rooms | 11 | | | |
| Total beds | 60 | Multi-person rooms | 0 | | | |

Talarico Place – Castlegar District Community Health Centre QUICK FACTS continued

| Licensing (as of Dec 7, 2016) | | | | | | | | |
|-----------------------------------|-----------------|-----------------|------------------------|-------------------------------------|-----------------|-----------------|----------------------|--|
| Date of last licensing inspection | | | g 2016 | Reason for licensing inspection | | Monit | toring | |
| Complaints 2015-16 | | Qua | Quantity Complaints 20 | | 015-16 | Quantity | | |
| Number of licensing complaints | | (|) | Number substantiated licensing com | plaints | (|) | |
| Incidents 2015-16 | Total Number | Per 100 beds | BC Avg / 100 beds | | Total Number | Per 100 beds | BC Avg / 100 beds | |
| Disease outbreak or occurrence | 1 | 1.7 | 0.7 | Medication error with adverse event | 0 | 0.0 | 0.2 | |
| Abuse/neglect | 1 | 1.7 | 1.0 | Missing or wandering person | 2 | 3.3 | 1.6 | |
| Fall with injury/Adverse event | 8 | 13.3 | 11.9 | Other injury | 1 | 1.7 | 1.6 | |
| Food or other poisoning | 0 | 0.0 | 0.1 | Aggression between persons in care | 1 | 1.7 | 1.5 | |

Source: Health Authority

| Care Services & Quality (Oct 1, 2015-Sept 30, 2016) | Facility | BC Avg |
|---|----------|--------|
| % of residents receiving physical therapy | 51.5% | 13.2% |
| % of residents receiving recreation therapy | 0.0%* | 27.9% |
| % of residents receiving occupational therapy | 8.7% | 7.6% |
| % of residents diagnosed with depression | 22.8% | 23.9% |
| % of residents receiving depression medication | 40.4% | 47.8% |
| Taken antipsychotics without a diagnosis of psychosis | 20.0% | 26.9% |
| Daily physical restraints | 2.0% | 9.1% |

Source: Canadian Institute for Health Information; * Zero indicates service is either not provided, or facility is not reporting data.

| Facility Fees for Extra Services | | | | | | |
|------------------------------------|----------|-----------------------------------|----------|--|--|--|
| Service | Included | Service | Included | | | |
| Personal cable monthly service | No | Personal internet monthly service | No | | | |
| Personal telephone monthly service | No | Other fees | | | | |

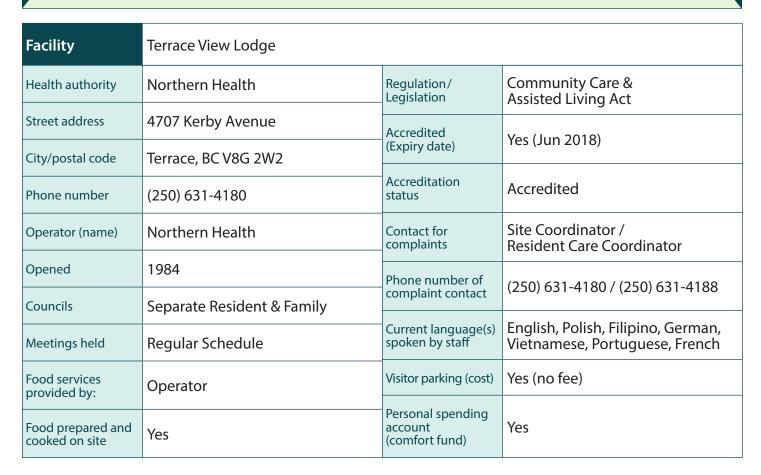
Source: Facility

Link to web page

https://www.interiorhealth.ca/FindUs/_layouts/FindUs/service.aspx?svcloc=Talarico%20Place



See the residential care survey results for this facility – https://surveybcseniors.org/carehomeresults/terrace-view-lodge-nha/



| Funding | |
|--|-----------------------|
| Funded nursing care hours per resident per day | 3.27 |
| Funded Allied Health hours per resident per day | Info not available |
| Total 2015/16 funded direct care hours per resident per day | 3.42 |

Source: Health Authority

| Beds & Rooms | | | | | | |
|---|----------|----------------------|----------|--|--|--|
| Beds* | Quantity | Room Configuration** | Quantity | | | |
| Private beds (not publicly funded) | 0 | Private rooms | 95 | | | |
| Publicly funded beds (short- and long-term) | 95 | Semi-private rooms | 0 | | | |
| Total beds | 95 | Multi-person rooms | 0 | | | |

Terrace View Lodge QUICK FACTS continued

| Licensing (as of Dec 7, 2016) | | | | | | | | |
|-----------------------------------|-----------------|-----------------|---|-------------------------------------|-----------------|-----------------|----------------------|--|
| Date of last licensing inspection | | | 20 Oct 2016 Reason for licensing inspection | | Routine | | | |
| Complaints 2015-16 | | Qua | Quantity Complaints | | 015-16 | Qua | ntity | |
| Number of licensing complaints | | | not lable | Number substantiated licensing comp | plaints | | not lable | |
| Incidents 2015-16 | Total Number | Per 100 beds | BC Avg / 100 beds | | Total Number | Per 100 beds | BC Avg / 100 beds | |
| Disease outbreak or occurrence | 1 | 1.1 | 0.7 | Medication error with adverse event | 0 | 0.0 | 0.2 | |
| Abuse/neglect | 0 | 0.0 | 1.0 | Missing or wandering person | 0 | 0.0 | 1.6 | |
| Fall with injury/Adverse event | 8 | 8.4 | 11.9 | Other injury | 3 | 3.2 | 1.6 | |
| Food or other poisoning | 0 | 0.0 | 0.1 | Aggression between persons in care | 2 | 2.1 | 1.5 | |

Source: Health Authority

| Care Services & Quality (Oct 1, 2015-Sept 30, 2016) | Facility | BC Avg |
|---|----------|--------|
| % of residents receiving physical therapy | 8.8% | 13.2% |
| % of residents receiving recreation therapy | 8.4% | 27.9% |
| % of residents receiving occupational therapy | 2.8% | 7.6% |
| % of residents diagnosed with depression | 25.5% | 23.9% |
| % of residents receiving depression medication | 51.7% | 47.8% |
| Taken antipsychotics without a diagnosis of psychosis | 16.8% | 26.9% |
| Daily physical restraints | 16.4% | 9.1% |

Source: Canadian Institute for Health Information

| Facility Fees for Extra Services | | | | | | |
|------------------------------------|----------|-----------------------------------|----------|--|--|--|
| Service | Included | Service | Included | | | |
| Personal cable monthly service | No | Personal internet monthly service | No | | | |
| Personal telephone monthly service | No | Other fees | | | | |

Source: Facility

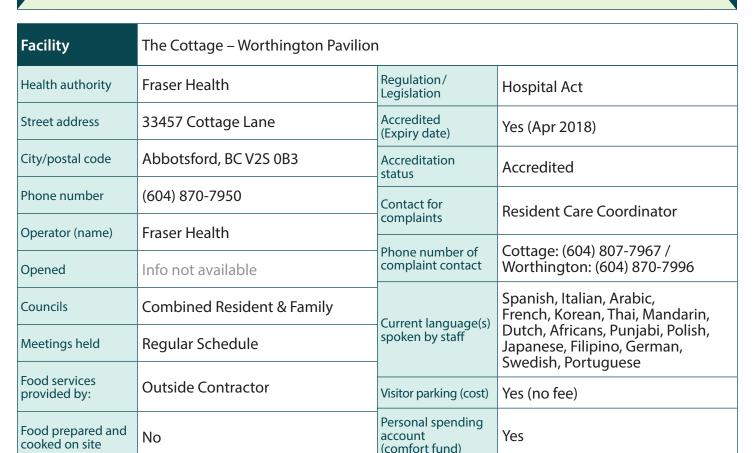
Link to web page

https://northernhealth.ca/Your Health/Home and Community Care/Home and Community Care/Fervices/Residential Care/Residential Care/Facilities. as px #12880446-terrace-terrace view-lodge



The Cottage — Worthington Pavilion QUICK FACTS as of January 2017

See the residential care survey results for this facility – https://surveybcseniors.org/carehomeresults/the-cottage-worthington-pavilion-fha/



| Funding | |
|--|------|
| Funded nursing care hours per resident per day | 3.14 |
| Funded Allied Health hours per resident per day | 0.31 |
| Total 2015/16 funded direct care hours per resident per day | 3.44 |

Source: Health Authority

| Beds & Rooms | | | | | | |
|---|----------|----------------------|----------|--|--|--|
| Beds* | Quantity | Room Configuration** | Quantity | | | |
| Private beds (not publicly funded) | 0 | Private rooms | 11 | | | |
| Publicly funded beds (short- and long-term) | 119 | Semi-private rooms | 6 | | | |
| Total beds | 119 | Multi-person rooms | 24 | | | |

The Cottage – Worthington Pavilion QUICK FACTS continued

| Licensing (as of Dec 7, 2016) | | | | | | | |
|-----------------------------------|-----------------|-----------------|----------------------|---|-----------------|-----------------|----------------------|
| Date of last licensing inspection | | 23 No | v 2015 | Reason for licensing inspection | | Rou | tine |
| Complaints 2 | 015-16 | Qua | ntity | Complaints 2 | 2015-16 | | ntity |
| Number of licensing complaints | | (|) | Number substantiated licensing complaints | | 0 | |
| Incidents 2015-16 | Total Number | Per 100 beds | BC Avg / 100 beds | | Total Number | Per 100 beds | BC Avg / 100 beds |
| Disease outbreak or occurrence | 0 | 0.0 | 0.7 | Medication error with adverse event | 0 | 0.0 | 0.2 |
| Abuse/neglect | 2 | 1.7 | 1.0 | Missing or wandering person | 0 | 0.0 | 1.6 |
| Fall with injury/Adverse event | 2 | 1.7 | 11.9 | Other injury | 0 | 0.0 | 1.6 |
| Food or other poisoning | 0 | 0.0 | 0.1 | Aggression between persons in care | 0 | 0.0 | 1.5 |

Source: Health Authority

| Care Services & Quality (Oct 1, 2015-Sept 30, 2016) | Facility | BC Avg |
|---|----------|--------|
| % of residents receiving physical therapy | 37.7% | 13.2% |
| % of residents receiving recreation therapy | 64.0% | 27.9% |
| % of residents receiving occupational therapy | 12.8% | 7.6% |
| % of residents diagnosed with depression | 16.1% | 23.9% |
| % of residents receiving depression medication | 60.6% | 47.8% |
| Taken antipsychotics without a diagnosis of psychosis | 26.4% | 26.9% |
| Daily physical restraints | 4.9% | 9.1% |

Source: Canadian Institute for Health Information

| Facility Fees for Extra Services | | | | | | |
|---------------------------------------|----------|-----------------------------------|----------|--|--|--|
| Service | Included | Service | Included | | | |
| Personal cable monthly service | No | Personal internet monthly service | No | | | |
| Personal telephone monthly service | No | Other fees | | | | |

Source: Facility

Link to web page

http://www.fraserhealth.ca/find-us/residential-care-facilities/residential-care---abbotsford-and-mission/cottage-and-worthington-pavilions



The Fair Haven United Church Home (Burnaby) QUICK FACTS as of January 2017

See the residential care survey results for this facility – https://surveybcseniors.org/carehomeresults/the-fair-haven-united-church-home-burnaby-fha/

| Facility | The Fair Haven United Church Home (Burnaby) | | | | | |
|----------------------------------|---|--|---|--|--|--|
| Health authority | Fraser Health | Regulation/ Legislation | Community Care & Assisted Living Act | | | |
| Street address | 7557 Sussex Ave. | Accredited | 5 | | | |
| City/postal code | Burnaby, BC V5J 3V6 | (Expiry date) | Yes (Nov 2018) | | | |
| Phone number | (604) 435-0525 | Accreditation status | Commendation | | | |
| Operator (name) | Fair Haven United Church Homes Society | Contact for complaints | Nurse Manager | | | |
| Opened | 1994 | Phone number of complaint contact | (604) 435-0525 ext 304 or ext 320 | | | |
| Councils | Separate Resident & Family | · | | | | |
| Meetings held | Regular Schedule | Current language(s) spoken by staff | Various | | | |
| Food services provided by: | Operator | Visitor parking (cost) | Yes (fee charged) | | | |
| Food prepared and cooked on site | Yes | Personal spending account (comfort fund) | Yes | | | |

| Funding | |
|--|------|
| Funded nursing care hours per resident per day | 2.67 |
| Funded Allied Health hours per resident per day | 0.33 |
| Total 2015/16 funded direct care hours per resident per day | 3.00 |

Source: Health Authority

| Beds & Rooms | | | | | |
|---|----------|----------------------|----------|--|--|
| Beds* | Quantity | Room Configuration** | Quantity | | |
| Private beds (not publicly funded) | 0 | Private rooms | 100 | | |
| Publicly funded beds (short- and long-term) | 100 | Semi-private rooms | 0 | | |
| Total beds | 100 | Multi-person rooms | 0 | | |

The Fair Haven United Church Home (Burnaby) QUICK FACTS continued

| Licensing (as of Dec 7, 2016) | | | | | | | |
|-----------------------------------|-----------------|-----------------|----------------------|---|-----------------|-----------------|----------------------|
| Date of last licensing inspection | | 30 De | c 2015 | Reason for licensing inspection | | Rou | tine |
| Complaints 2 | 015-16 | Qua | ntity | Complaints 2 | 015-16 | 015-16 Quanti | |
| Number of licensing complaints | | (|) | Number substantiated licensing complaints | | 0 | |
| Incidents 2015-16 | Total Number | Per 100 beds | BC Avg / 100 beds | | Total Number | Per 100 beds | BC Avg / 100 beds |
| Disease outbreak or occurrence | 0 | 0.0 | 0.7 | Medication error with adverse event | 0 | 0.0 | 0.2 |
| Abuse/neglect | 0 | 0.0 | 1.0 | Missing or wandering person | 0 | 0.0 | 1.6 |
| Fall with injury/Adverse event | 16 | 16.0 | 11.9 | Other injury | 1 | 1.0 | 1.6 |
| Food or other poisoning | 0 | 0.0 | 0.1 | Aggression between persons in care | 0 | 0.0 | 1.5 |

Source: Health Authority

| Care Services & Quality (Oct 1, 2015-Sept 30, 2016) | Facility | BC Avg |
|---|----------|--------|
| % of residents receiving physical therapy | 5.4% | 13.2% |
| % of residents receiving recreation therapy | 83.2% | 27.9% |
| % of residents receiving occupational therapy | 0.3% | 7.6% |
| % of residents diagnosed with depression | 21.3% | 23.9% |
| % of residents receiving depression medication | 39.2% | 47.8% |
| Taken antipsychotics without a diagnosis of psychosis | 13.4% | 26.9% |
| Daily physical restraints | 7.0% | 9.1% |

Source: Canadian Institute for Health Information

| Facility Fees for Extra Services | | | | | | |
|------------------------------------|----------|-----------------------------------|---|--|--|--|
| Service | Included | Service | Included | | | |
| Personal cable monthly service | No | Personal internet monthly service | No | | | |
| Personal telephone monthly service | No | Other fees | Clothing labelling fee, specialized wheelchairs, hairdressing | | | |

Source: Facility

Link to web page

http://www.fraserhealth.ca/find-us/residential-care-facilities/residential-care---burnaby/fair-haven-united-church-homes

http://www.fairhaven.bc.ca/

The Fair Haven United Church Home (Vancouver) QUICK FACTS as of January 2017

See the residential care survey results for this facility – https://surveybcseniors.org/carehomeresults/the-fair-haven-united-church-home-vancouver-vcha/

| Facility | The Fair Haven United Church Home (Vancouver) | | | | | |
|----------------------------------|---|--|---|--|--|--|
| Health authority | Vancouver Coastal | Regulation/ Legislation | Community Care & Assisted Living Act | | | |
| Street address | 2720 East 48th Ave. | Accredited | | | | |
| City/postal code | Vancouver, BC V5S 1G7 | (Expiry date) | Yes (Nov 2018) | | | |
| Phone number | (604) 433-2939 | Accreditation status | Commendation | | | |
| Operator (name) | Fair Haven United Church Homes Society | Contact for complaints | Clinical Nurse Manager | | | |
| Opened | 1979 | Phone number of complaint contact | (604) 433-2939 ext 2232 or ext 2222 | | | |
| Councils | Separate Resident & Family | Current language(s) | Various | | | |
| Meetings held | Regular Schedule | spoken by staff | various | | | |
| Food services | Operator | Visitor parking (cost) | Yes (no fee) | | | |
| Food prepared and cooked on site | Yes | Personal spending account (comfort fund) | Yes | | | |

| Funding | |
|--|------|
| Funded nursing care hours per resident per day | 2.85 |
| Funded Allied Health hours per resident per day | 0.24 |
| Total 2015/16 funded direct care hours per resident per day | 3.09 |

Source: Health Authority

| Beds & Rooms | | | | | |
|---|----------|--------------------|----------|--|--|
| Beds | Quantity | Room Configuration | Quantity | | |
| Private beds (not publicly funded) | 0 | Private rooms | 89 | | |
| Publicly funded beds (short- and long-term) | 82 | Semi-private rooms | 6 | | |
| Special Care Plus Unit beds | 19 | Multi-person rooms | 0 | | |
| Total beds | 101 | | | | |

The Fair Haven United Church Home (Vancouver) QUICK FACTS continued

| Licensing (as of Dec 7, 2016) | | | | | | | |
|-----------------------------------|-----------------|-----------------|---|-------------------------------------|-----------------|-----------------|----------------------|
| Date of last licensing inspection | | 28 Oc | t 2016 | Reason for licensing inspection | | Routine | |
| Complaints 2015-16 Quantity | | ntity | Complaints 2015-16 | | Qua | ntity | |
| Number of licensing complaints | | 2 | Number substantiated licensing complaints | | 0 | | |
| Incidents 2015-16 | Total Number | Per 100 beds | BC Avg / 100 beds | | Total Number | Per 100 beds | BC Avg / 100 beds |
| Disease outbreak or occurrence | 1 | 1.2 | 0.7 | Medication error with adverse event | 0 | 0.0 | 0.2 |
| Abuse/neglect | 0 | 0.0 | 1.0 | Missing or wandering person | 0 | 0.0 | 1.6 |
| Fall with injury/Adverse event | 7 | 8.5 | 11.9 | Other injury | 2 | 2.4 | 1.6 |
| Food or other poisoning | 0 | 0.0 | 0.1 | Aggression between persons in care | 0 | 0.0 | 1.5 |

Source: Health Authority

| Care Services & Quality (Oct 1, 2015-Sept 30, 2016) | Facility (not including special care unit) | Special Care Plus Unit | BC Avg |
|---|--|---------------------------|--------|
| % of residents receiving physical therapy | 6.6% | 0.0%* | 13.2% |
| % of residents receiving recreation therapy | 90.8% | 71.7% | 27.9% |
| % of residents receiving occupational therapy | 0.0%* | 4.2% | 7.6% |
| % of residents diagnosed with depression | 23.3% | 13.1% | 23.9% |
| % of residents receiving depression medication | 47.1% | 74.2% | 47.8% |
| Taken antipsychotics without a diagnosis of psychosis | 18.0% | 62.3% | 26.9% |
| Daily physical restraints | 12.8% | 2.6% | 9.1% |

Source: Canadian Institute for Health Information; * Zero indicates service is either not provided, or facility is not reporting data.

| Facility Fees for Extra Services | | | | | | |
|------------------------------------|----------|-----------------------------------|---|--|--|--|
| Service | Included | Service | Included | | | |
| Personal cable monthly service | No | Personal internet monthly service | No | | | |
| Personal telephone monthly service | No | Other fees | Clothing labelling fee, specialized wheelchairs, hairdressing | | | |

Source: Facility

Link to web page

http://www.vch.ca/locations-and-services/find-health-services/residential-care/vancouver-residential-care/fair-haven/

http://www.fairhaven.bc.ca/

The Gardens at Qualicum Beach QUICK FACTS as of January 2017

See the residential care survey results for this facility – https://surveybcseniors.org/carehomeresults/the-gardens-at-qualicum-beach-island/



| Facility | The Gardens at Qualicum Beach | | |
|----------------------------------|-------------------------------|--|---|
| Health authority | Vancouver Island | Regulation/ Legislation | Community Care & Assisted Living Act |
| Street address | 650 Berwick Road North | Accredited | 5 |
| City/postal code | Qualicum Beach, BC V9K 2T8 | (Expiry date) | Yes (Feb 2018) |
| Phone number | (250) 752-2818 | Accreditation status | Accredited |
| Operator (name) | Retirement Concepts | Contact for complaints | General Manager |
| Opened | 2006 | Phone number of | (250) 738-2250 |
| Councils | Separate Resident & Family | complaint contact | (230) 730-2230 |
| Meetings held | Regular Schedule | Current language(s) spoken by staff | English, French, German |
| Food services provided by: | Operator | Visitor parking (cost) | Yes (no fee) |
| Food prepared and cooked on site | Yes | Personal spending account (comfort fund) | Yes |

| Funding | |
|--|-----------------------|
| Funded nursing care hours per resident per day | Info not available |
| Funded Allied Health hours per resident per day | Info not available |
| Total 2015/16 funded direct care hours per resident per day | 3.11 |

Source: Health Authority

| Beds & Rooms | | | |
|---|----------|----------------------|----------|
| Beds* | Quantity | Room Configuration** | Quantity |
| Private beds (not publicly funded) | 11 | Private rooms | 86 |
| Publicly funded beds (short- and long-term) | 85 | Semi-private rooms | 5 |
| Total beds | 96 | Multi-person rooms | 0 |

The Gardens at Qualicum Beach QUICK FACTS continued

| Licensing (as of Dec 7, 2016) | | | | | | | |
|-----------------------------------|-----------------|-----------------|----------------------|-------------------------------------|-----------------|-----------------|----------------------|
| Date of last licensing inspection | | 23 No | v 2016 | Reason for licensing inspection | | Follow-up | |
| Complaints 2015-16 Quant | | ntity | Complaints 2015-16 | | Quantity | | |
| Number of licensing complaints | | (| 5 | Number substantiated licensing com | plaints | Ĩ | 5 |
| Incidents 2015-16 | Total Number | Per 100 beds | BC Avg / 100 beds | | Total Number | Per 100 beds | BC Avg / 100 beds |
| Disease outbreak or occurrence | 2 | 2.1 | 0.7 | Medication error with adverse event | 0 | 0.0 | 0.2 |
| Abuse/neglect | 1 | 1.0 | 1.0 | Missing or wandering person | 0 | 0.0 | 1.6 |
| Fall with injury/Adverse event | 8 | 8.3 | 11.9 | Other injury | 0 | 0.0 | 1.6 |
| Food or other poisoning | 0 | 0.0 | 0.1 | Aggression between persons in care | 4 | 4.2 | 1.5 |

Source: Health Authority

| Care Services & Quality (Oct 1, 2015-Sept 30, 2016) | Facility | BC Avg |
|---|----------|--------|
| % of residents receiving physical therapy | 6.6% | 13.2% |
| % of residents receiving recreation therapy | 0.6% | 27.9% |
| % of residents receiving occupational therapy | 0.0%* | 7.6% |
| % of residents diagnosed with depression | 22.3% | 23.9% |
| % of residents receiving depression medication | 47.8% | 47.8% |
| Taken antipsychotics without a diagnosis of psychosis | 28.6% | 26.9% |
| Daily physical restraints | 12.9% | 9.1% |

Source: Canadian Institute for Health Information; * Zero indicates service is either not provided, or facility is not reporting data.

| Facility Fees for Extra Services | | | | | | |
|------------------------------------|----------|-----------------------------------|------------------------|--|--|--|
| Service | Included | Service | Included | | | |
| Personal cable monthly service | No | Personal internet monthly service | No | | | |
| Personal telephone monthly service | No | Other fees | Clothing labelling fee | | | |

Source: Facility

Link to web page

http://www.viha.ca/hcc/residential/locations/the_gardens_at_qualicum_beach.htm



See the residential care survey results for this facility – https://surveybcseniors.org/carehomeresults/the-gateby-iha/

| Facility | The Gateby | | | |
|----------------------------------|---------------------------------------|--|---|--|
| Health authority | Interior Health | Regulation/ Legislation | Community Care & Assisted Living Act | |
| Street address | 3000 Gateby Place | Accredited | J | |
| City/postal code | Vernon, BC V1T 8V8 | (Expiry date) | Yes (2018) | |
| Phone number | (250) 545-4456 | Accreditation status | Commendation | |
| Operator (name) | Interior Health | Contact for | Residential Care Coordinator | |
| Opened | 1983 | complaints | | |
| Councils | Combined Resident & Family Council | Phone number of complaint contact | (250) 545-4456 | |
| | & Fairing Courien | Current language(s) | English | |
| Meetings held | Regular Schedule | spoken by staff | English | |
| Food services provided by: | Operator | Visitor parking (cost) | Yes (no fee) | |
| Food prepared and cooked on site | Primarily | Personal spending account (comfort fund) | Yes | |

| Funding | |
|--|------|
| Funded nursing care hours per resident per day | 2.89 |
| Funded Allied Health hours per resident per day | 0.35 |
| Total 2015/16 funded direct care hours per resident per day | 3.24 |

Source: Health Authority

| Beds & Rooms | | | | | |
|---|----------|----------------------|----------|--|--|
| Beds* | Quantity | Room Configuration** | Quantity | | |
| Private beds (not publicly funded) | 0 | Private rooms | 75 | | |
| Publicly funded beds (short- and long-term) | 75 | Semi-private rooms | 0 | | |
| Total beds | 75 | Multi-person rooms | 0 | | |

The Gateby QUICK FACTS continued

| Licensing (as of Dec 7, 2016) | | | | | | | |
|-----------------------------------|-----------------|-----------------|---|-------------------------------------|-----------------|-----------------|----------------------|
| Date of last licensing inspection | | 31 Oc | t 2016 | Reason for licensing inspection | | Monit | toring |
| Complaints 2 | 015-16 | Qua | ntity | Complaints 2 | 015-16 | Qua | ntity |
| Number of licensing complaints | | 1 | Number substantiated licensing complaints | | 7 | | |
| Incidents 2015-16 | Total Number | Per 100 beds | BC Avg / 100 beds | | Total Number | Per 100 beds | BC Avg / 100 beds |
| Disease outbreak or occurrence | 5 | 6.7 | 0.7 | Medication error with adverse event | 0 | 0.0 | 0.2 |
| Abuse/neglect | 1 | 1.3 | 1.0 | Missing or wandering person | 0 | 0.0 | 1.6 |
| Fall with injury/Adverse event | 17 | 22.7 | 11.9 | Other injury | 3 | 4.0 | 1.6 |
| Food or other poisoning | 0 | 0.0 | 0.1 | Aggression between persons in care | 1 | 1.3 | 1.5 |

Source: Health Authority

| Care Services & Quality (Oct 1, 2015-Sept 30, 2016) | Facility | BC Avg |
|---|----------|--------|
| % of residents receiving physical therapy | 20.4% | 13.2% |
| % of residents receiving recreation therapy | 81.6% | 27.9% |
| % of residents receiving occupational therapy | 8.7% | 7.6% |
| % of residents diagnosed with depression | 49.6% | 23.9% |
| % of residents receiving depression medication | 70.4% | 47.8% |
| Taken antipsychotics without a diagnosis of psychosis | 43.6% | 26.9% |
| Daily physical restraints | 14.0% | 9.1% |

Source: Canadian Institute for Health Information

| Facility Fees for Extra Services | | | | | |
|------------------------------------|----------|-----------------------------------|----------|--|--|
| Service | Included | Service | Included | | |
| Personal cable monthly service | No | Personal internet monthly service | No | | |
| Personal telephone monthly service | No | Other fees | | | |

Source: Facility

Link to web page

https://www.interiorhealth.ca/FindUs/_layouts/FindUs/service.aspx?svcloc=The%20Gateby

The Hamlets at Penticton QUICK FACTS as of January 2017

https://surveybcseniors.org/carehomeresults/the-hamlets-at-penticton-iha/



| Facility | The Hamlets at Penticton | | | | | |
|----------------------------------|------------------------------|--|--|--|--|--|
| Health authority | Interior Health | Regulation/ Legislation | Community Care & Assisted Living Act | | | |
| Street address | 103 Duncan Ave West | Accredited | | | | |
| City/postal code | Penticton, BC V2A 8J7 | (Expiry date) | Yes (Oct 2016) | | | |
| Phone number | (250) 490-8503 | Accreditation status | Accredited | | | |
| Operator (name) | H&H Total Care Services Inc. | Contact for complaints | Director of Operations / Director of Care | | | |
| Opened | 2008 | Phone number of | 250-490-8503 ext 125 (DOO) | | | |
| Councils | Separate & Combined Resident | complaint contact | or ext 105 (DOC) | | | |
| | & Family Councils | Current language(s) | English, French, Japanese, Filipino, Hindi, Punjabi, Spanish, | | | |
| Meetings held | Regular Schedule | spoken by staff | German, Cantonese, Mandarin | | | |
| Food services provided by: | Operator | Visitor parking (cost) | Yes (no fee) | | | |
| Food prepared and cooked on site | Yes | Personal spending account (comfort fund) | Yes | | | |

| Funding | |
|--|------|
| Funded nursing care hours per resident per day | 2.80 |
| Funded Allied Health hours per resident per day | 0.35 |
| Total 2015/16 funded direct care hours per resident per day | 3.15 |

Source: Health Authority

| Beds & Rooms | | | | | | |
|---|----------|----------------------|----------|--|--|--|
| Beds* | Quantity | Room Configuration** | Quantity | | | |
| Private beds (not publicly funded) | 16 | Private rooms | 94 | | | |
| Publicly funded beds (short- and long-term) | 77 | Semi-private rooms | 2 | | | |
| Total beds | 93 | Multi-person rooms | 0 | | | |

The Hamlets at Penticton QUICK FACTS continued

| Licensing (as of Dec 7, 2016) | | | | | | | |
|-----------------------------------|-----------------|-----------------|---------------------------------|-------------------------------------|-----------------|-----------------|----------------------|
| Date of last licensing inspection | 06 Jan 2016 | | Reason for licensing inspection | | Monitoring | | |
| Complaints 2015-16 | | Quantity | | Complaints 2015-1 | | 6 Quantity | |
| Number of licensing complaints | | 2 | 2 | Number substantiated licensing com | plaints | (|) |
| Incidents 2015-16 | Total Number | Per 100 beds | BC Avg / 100 beds | | Total Number | Per 100 beds | BC Avg / 100 beds |
| Disease outbreak or occurrence | 0 | 0.0 | 0.7 | Medication error with adverse event | 0 | 0.0 | 0.2 |
| Abuse/neglect | 0 | 0.0 | 1.0 | Missing or wandering person | 0 | 0.0 | 1.6 |
| Fall with injury/Adverse event | 0 | 0.0 | 11.9 | Other injury | 0 | 0.0 | 1.6 |
| Food or other poisoning | 0 | 0.0 | 0.1 | Aggression between persons in care | 0 | 0.0 | 1.5 |

Source: Health Authority

| Care Services & Quality (Oct 1, 2015-Sept 30, 2016) | Facility | BC Avg |
|---|----------|--------|
| % of residents receiving physical therapy | 0.0%* | 13.2% |
| % of residents receiving recreation therapy | 36.1% | 27.9% |
| % of residents receiving occupational therapy | 30.3% | 7.6% |
| % of residents diagnosed with depression | 24.2% | 23.9% |
| % of residents receiving depression medication | 49.5% | 47.8% |
| Taken antipsychotics without a diagnosis of psychosis | 35.7% | 26.9% |
| Daily physical restraints | 9.8% | 9.1% |

Source: Canadian Institute for Health Information; * Zero indicates service is either not provided, or facility is not reporting data.

| Facility Fees for Extra Services | | | | | | | |
|------------------------------------|----------|-----------------------------------|----------|--|--|--|--|
| Service | Included | Service | Included | | | | |
| Personal cable monthly service | No | Personal internet monthly service | No | | | | |
| Personal telephone monthly service | No | Other fees | | | | | |

Source: Facility

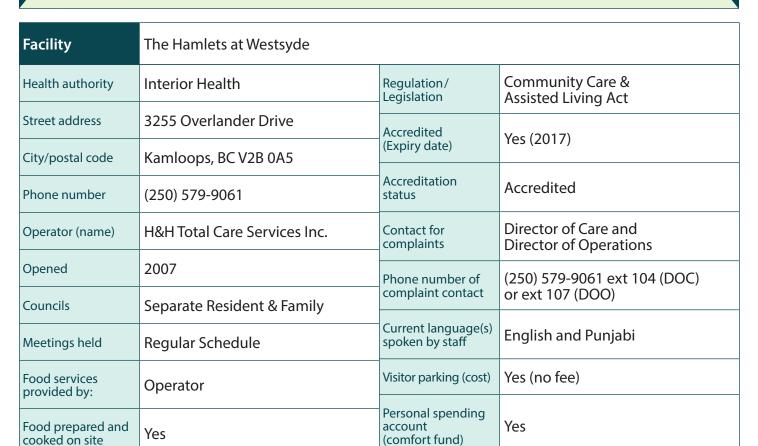
Link to web page

 $https://www.interiorhealth.ca/FindUs/_layouts/FindUs/service.aspx?svcloc=The\%20Hamlets\%20at\%20Penticton\\$

http://www.thehamletsatpenticton.com/

The Hamlets at Westsyde QUICK FACTS as of January 2017

See the residential care survey results for this facility – https://surveybcseniors.org/carehomeresults/the-hamlets-at-westsyde-iha/



| Funding | |
|--|------|
| Funded nursing care hours per resident per day | 2.80 |
| Funded Allied Health hours per resident per day | 0.35 |
| Total 2015/16 funded direct care hours per resident per day | 3.15 |

Source: Health Authority

| Beds & Rooms | | | | | | |
|---|----------|----------------------|----------|--|--|--|
| Beds* | Quantity | Room Configuration** | Quantity | | | |
| Private beds (not publicly funded) | 14 | Private rooms | 112 | | | |
| Publicly funded beds (short- and long-term) | 98 | Semi-private rooms | 0 | | | |
| Total beds | 112 | Multi-person rooms | 0 | | | |

The Hamlets at Westsyde QUICK FACTS continued

| Licensing (as of Dec 7, 2016) | | | | | | | |
|-----------------------------------|-----------------|-----------------|----------------------|-------------------------------------|-----------------|-----------------|----------------------|
| Date of last licensing inspection | | | g 2016 | Reason for licensing inspection | | Monitoring | |
| Complaints 2015-16 | | Quantity | | Complaints 2015-1 | | 6 Quantity | |
| Number of licensing complaints | | (| 5 | Number substantiated licensing com | plaints | 3 | 3 |
| Incidents 2015-16 | Total Number | Per 100 beds | BC Avg / 100 beds | | Total Number | Per 100 beds | BC Avg / 100 beds |
| Disease outbreak or occurrence | 0 | 0.0 | 0.7 | Medication error with adverse event | 0 | 0.0 | 0.2 |
| Abuse/neglect | 0 | 0.0 | 1.0 | Missing or wandering person | 0 | 0.0 | 1.6 |
| Fall with injury/Adverse event | 0 | 0.0 | 11.9 | Other injury | 0 | 0.0 | 1.6 |
| Food or other poisoning | 0 | 0.0 | 0.1 | Aggression between persons in care | 0 | 0.0 | 1.5 |

Source: Health Authority

| Care Services & Quality (Oct 1, 2015-Sept 30, 2016) | Facility | BC Avg |
|---|----------|--------|
| % of residents receiving physical therapy | 17.9% | 13.2% |
| % of residents receiving recreation therapy | 32.5% | 27.9% |
| % of residents receiving occupational therapy | 0.0%* | 7.6% |
| % of residents diagnosed with depression | 32.3% | 23.9% |
| % of residents receiving depression medication | 59.5% | 47.8% |
| Taken antipsychotics without a diagnosis of psychosis | 39.3% | 26.9% |
| Daily physical restraints | 3.6% | 9.1% |

Source: Canadian Institute for Health Information; * Zero indicates service is either not provided, or facility is not reporting data.

| Facility Fees for Extra Services | | | | | | |
|------------------------------------|----------|-----------------------------------|--------------------|--|--|--|
| Service | Included | Service | Included | | | |
| Personal cable monthly service | No | Personal internet monthly service | Info not available | | | |
| Personal telephone monthly service | No | Other fees | | | | |

Source: Facility

Link to web page

 $https://www.interiorhealth.ca/FindUs/_layouts/FindUs/service.aspx?svcloc=The\%20Hamlets\%20at\%20Westsyde$

http://www.thehamletsatwestsyde.com/



The Heights at Mount View QUICK FACTS as of January 2017



| Facility | The Heights at Mount View | | | | |
|----------------------------------|---------------------------------------|--|---|--|--|
| Health authority | Vancouver Island | Regulation/ Legislation | Community Care & Assisted Living Act | | |
| Street address | 3814 Carey Road | Accredited | | | |
| City/postal code | Saanich, BC V8Z 4C4 | (Expiry date) | No | | |
| Phone number | (250) 384-1313 | Accreditation status | N/A | | |
| Operator (name) | Baptist Housing Care Homes Society | Contact for complaints | Residential Care Administrator | | |
| Opened | 2014 | Phone number of complaint contact | (250) 384-1313 ext 108 | | |
| Councils | Family only | | | | |
| Meetings held | Regular Schedule | Current language(s) spoken by staff | Many | | |
| Food services provided by: | Outside Contractor | Visitor parking (cost) | Yes (fee charged) | | |
| Food prepared and cooked on site | Yes | Personal spending account (comfort fund) | Yes | | |

| Funding | |
|--|-----------------------|
| Funded nursing care hours per resident per day | Info not available |
| Funded Allied Health hours per resident per day | Info not available |
| Total 2015/16 funded direct care hours per resident per day | 3.06 |

Source: Health Authority

| Beds & Rooms | | | | |
|---|----------|----------------------|----------|--|
| Beds* | Quantity | Room Configuration** | Quantity | |
| Private beds (not publicly funded) | 0 | Private rooms | 260 | |
| Publicly funded beds (short- and long-term) | 260 | Semi-private rooms | 0 | |
| Total beds | 260 | Multi-person rooms | 0 | |

The Heights at Mount View QUICK FACTS continued

| Licensing (as of Dec 7, 2016) | | | | | | | |
|-----------------------------------|-----------------|-----------------|----------------------|---|-----------------|-----------------|----------------------|
| Date of last licensing inspection | | 01 De | c 2016 | Reason for licensing inspection | | Follow-up | |
| Complaints 2 | 015-16 | Qua | ntity | Complaints 2 | 015-16 | Qua | ntity |
| Number of licensing complaints | | 3 | 8 | Number substantiated licensing complaints | | 14 | |
| Incidents 2015-16 | Total Number | Per 100 beds | BC Avg / 100 beds | | Total Number | Per 100 beds | BC Avg / 100 beds |
| Disease outbreak or occurrence | 1 | 0.4 | 0.7 | Medication error with adverse event | 2 | 0.8 | 0.2 |
| Abuse/neglect | 5 | 1.9 | 1.0 | Missing or wandering person | 17 | 6.5 | 1.6 |
| Fall with injury/Adverse event | 58 | 22.3 | 11.9 | Other injury | 0 | 0.0 | 1.6 |
| Food or other poisoning | 0 | 0.0 | 0.1 | Aggression between persons in care | 18 | 6.9 | 1.5 |

Source: Health Authority

| Care Services & Quality (Oct 1, 2015-Sept 30, 2016) | Facility | BC Avg |
|---|----------|--------|
| % of residents receiving physical therapy | 4.6% | 13.2% |
| % of residents receiving recreation therapy | 18.0% | 27.9% |
| % of residents receiving occupational therapy | 4.2% | 7.6% |
| % of residents diagnosed with depression | 30.6% | 23.9% |
| % of residents receiving depression medication | 53.8% | 47.8% |
| Taken antipsychotics without a diagnosis of psychosis | 18.8% | 26.9% |
| Daily physical restraints | 0.8% | 9.1% |

Source: Canadian Institute for Health Information

| Facility Fees for Extra Services | | | | |
|------------------------------------|----------|-----------------------------------|------------------------|--|
| Service | Included | Service | Included | |
| Personal cable monthly service | No | Personal internet monthly service | Yes | |
| Personal telephone monthly service | No | Other fees | Clothing labelling fee | |

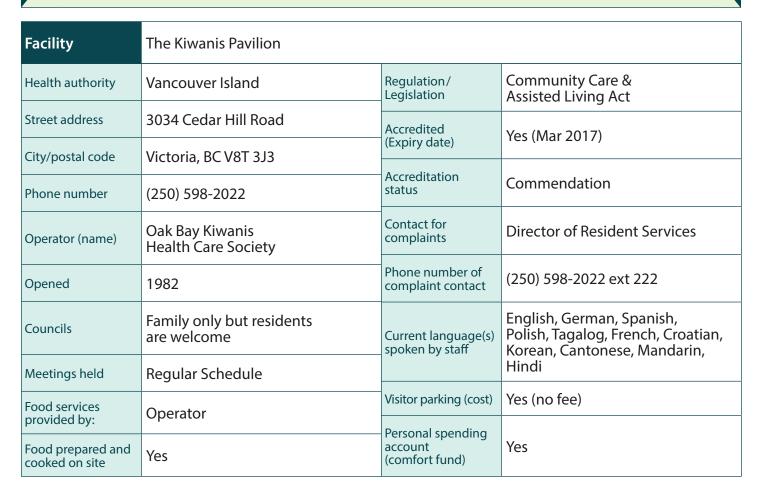
Source: Facility

Link to web page

http://www.viha.ca/hcc/residential/locations/the_heights_at_mount_view.htm http://www.baptisthousing.org/communities/heights-mt-view-victoria



See the residential care survey results for this facility – https://surveybcseniors.org/carehomeresults/the-kiwanis-pavilion-island/



| Funding | |
|--|-----------------------|
| Funded nursing care hours per resident per day | Info not available |
| Funded Allied Health hours per resident per day | Info not available |
| Total 2015/16 funded direct care hours per resident per day | 3.27 |

Source: Health Authority

| Beds & Rooms | | | | |
|---|----------|----------------------|----------|--|
| Beds* | Quantity | Room Configuration** | Quantity | |
| Private beds (not publicly funded) | 6 | Private rooms | 122 | |
| Publicly funded beds (short- and long-term) | 116 | Semi-private rooms | 0 | |
| Total beds | 122 | Multi-person rooms | 0 | |

The Kiwanis Pavilion QUICK FACTS continued

| Licensing (as of Dec 7, 2016) | | | | | | | |
|-----------------------------------|-----------------|-----------------|----------------------|---|-----------------|-----------------|----------------------|
| Date of last licensing inspection | | 19 May 2016 | | Reason for licensing inspection | | Follow-up | |
| Complaints 2 | 015-16 | Qua | ntity | Complaints 2 | 015-16 | Qua | ntity |
| Number of licensing complaints | | 1 | 1 | Number substantiated licensing complaints | | 1 | |
| Incidents 2015-16 | Total Number | Per 100 beds | BC Avg / 100 beds | | Total Number | Per 100 beds | BC Avg / 100 beds |
| Disease outbreak or occurrence | 1 | 0.8 | 0.7 | Medication error with adverse event | 0 | 0.0 | 0.2 |
| Abuse/neglect | 0 | 0.0 | 1.0 | Missing or wandering person | 2 | 1.6 | 1.6 |
| Fall with injury/Adverse event | 23 | 18.9 | 11.9 | Other injury | 0 | 0.0 | 1.6 |
| Food or other poisoning | 0 | 0.0 | 0.1 | Aggression between persons in care | 6 | 4.9 | 1.5 |

Source: Health Authority

| Care Services & Quality (Oct 1, 2015-Sept 30, 2016) | Facility | BC Avg |
|---|----------|--------|
| % of residents receiving physical therapy | 22.5% | 13.2% |
| % of residents receiving recreation therapy | 4.8% | 27.9% |
| % of residents receiving occupational therapy | 0.2% | 7.6% |
| % of residents diagnosed with depression | 32.5% | 23.9% |
| % of residents receiving depression medication | 60.8% | 47.8% |
| Taken antipsychotics without a diagnosis of psychosis | 13.7% | 26.9% |
| Daily physical restraints | 0.0%* | 9.1% |

Source: Canadian Institute for Health Information; * Zero indicates service is either not provided, or facility is not reporting data.

| Facility Fees for Extra Services | | | | |
|---------------------------------------|----------|-----------------------------------|--|--|
| Service | Included | Service | Included | |
| Personal cable monthly service | No | Personal internet monthly service | Yes | |
| Personal telephone monthly service | No | Other fees | Dental hygiene and trust account admin fee | |

Source: Facility

Link to web page

http://www.viha.ca/hcc/residential/locations/kiwanis_pavilion.htm

http://www.kiwanispavilion.ca/



See the residential care survey results for this facility – https://surveybcseniors.org/carehomeresults/the-lodge-on-4th-island/



| Funding | |
|--|-----------------------|
| Funded nursing care hours per resident per day | Info not available |
| Funded Allied Health hours per resident per day | Info not available |
| Total 2015/16 funded direct care hours per resident per day | 3.21 |

Source: Health Authority

| Beds & Rooms | | | | | |
|---|----------|----------------------|----------|--|--|
| Beds* | Quantity | Room Configuration** | Quantity | | |
| Private beds (not publicly funded) | 0 | Private rooms | 87 | | |
| Publicly funded beds (short- and long-term) | 89 | Semi-private rooms | 2 | | |
| Total beds | 89 | Multi-person rooms | 0 | | |

The Lodge on 4th QUICK FACTS continued

| Licensing (as of Dec 7, 2016) | | | | | | | | | |
|-----------------------------------|-----------------|-----------------|----------------------------------|-------------------------------------|-----------------|-----------------|----------------------|--|--|
| Date of last licensing inspection | | 18 Ap | r 2016 | Reason for licensing inspection | | Com | olaint | | |
| Complaints 2015-16 Quantity | | Complaints 2 | 015-16 | Qua | ntity | | | | |
| Number of licensing complaints | | 3 | 3 Number substantiated licensing | | ng complaints | | 3 | | |
| Incidents 2015-16 | Total Number | Per 100 beds | BC Avg / 100 beds | | Total Number | Per 100 beds | BC Avg / 100 beds | | |
| Disease outbreak or occurrence | 0 | 0.0 | 0.7 | Medication error with adverse event | 0 | 0.0 | 0.2 | | |
| Abuse/neglect | 1 | 1.1 | 1.0 | Missing or wandering person | 1 | 1.1 | 1.6 | | |
| Fall with injury/Adverse event | 15 | 16.9 | 11.9 | Other injury | 0 | 0.0 | 1.6 | | |
| Food or other poisoning | 0 | 0.0 | 0.1 | Aggression between persons in care | 0 | 0.0 | 1.5 | | |

Source: Health Authority

| Care Services & Quality (Oct 1, 2015-Sept 30, 2016) | Facility | BC Avg |
|---|----------|--------|
| % of residents receiving physical therapy | 6.0% | 13.2% |
| % of residents receiving recreation therapy | 0.3% | 27.9% |
| % of residents receiving occupational therapy | 1.9% | 7.6% |
| % of residents diagnosed with depression | 26.0% | 23.9% |
| % of residents receiving depression medication | 44.3% | 47.8% |
| Taken antipsychotics without a diagnosis of psychosis | 14.3% | 26.9% |
| Daily physical restraints | 14.6% | 9.1% |

Source: Canadian Institute for Health Information

| Facility Fees for Extra Services | | | | | | | | |
|------------------------------------|----------|-----------------------------------|----------|--|--|--|--|--|
| Service | Included | Service | Included | | | | | |
| Personal cable monthly service | No | Personal internet monthly service | No | | | | | |
| Personal telephone monthly service | No | Other fees | | | | | | |

Source: Facility

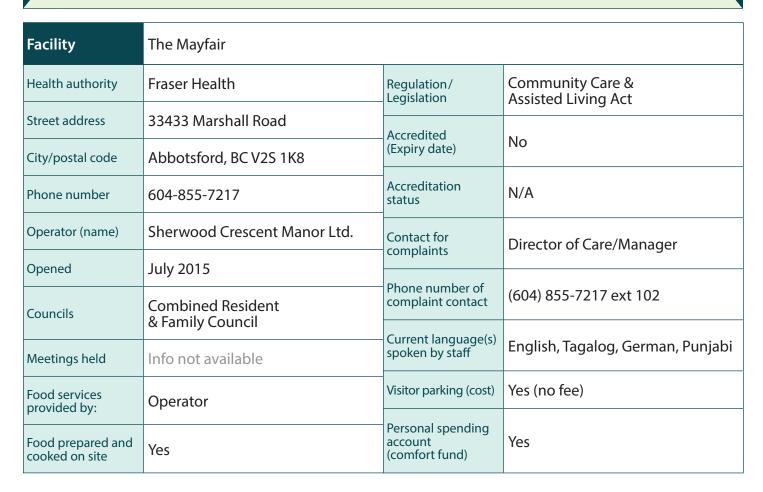
Link to web page

http://www.viha.ca/hcc/residential/locations/lodge_on_4th.htm

http://www.parkplaceseniorsliving.com/lodgeon4thhomepage



See the residential care survey results for this facility – https://surveybcseniors.org/carehomeresults/the-mayfair-fha/



| Funding | |
|--|------|
| Funded nursing care hours per resident per day | 2.49 |
| Funded Allied Health hours per resident per day | 0.30 |
| Total 2015/16 funded direct care hours per resident per day | 2.79 |

Source: Health Authority

| Beds & Rooms | | | | | | | |
|---|----------|----------------------|----------|--|--|--|--|
| Beds* | Quantity | Room Configuration** | Quantity | | | | |
| Private beds (not publicly funded) | 30 | Private rooms | 80 | | | | |
| Publicly funded beds (short- and long-term) | 54 | Semi-private rooms | 2 | | | | |
| Total beds | 84 | Multi-person rooms | 0 | | | | |

The Mayfair QUICK FACTS continued

| Licensing (as of Dec 7, 2016) | | | | | | | | | |
|-----------------------------------|--------------------------------|-----------------|----------------------|-------------------------------------|-----------------|-----------------|----------------------|--|--|
| Date of last licensing inspection | | 16 Au | g 2016 | Reason for licensing inspection | | Follo | w-up | | |
| Complaints 2 | 015-16 | -16 Quantity | | Complaints 2 | 2015-16 | | ntity | | |
| Number of licensing complaints | Number of licensing complaints | | 3 | Number substantiated licensing com | plaints | (|) | | |
| Incidents 2015-16 | Total Number | Per 100 beds | BC Avg / 100 beds | | Total Number | Per 100 beds | BC Avg / 100 beds | | |
| Disease outbreak or occurrence | 0 | 0.0 | 0.7 | Medication error with adverse event | 0 | 0.0 | 0.2 | | |
| Abuse/neglect | 0 | 0.0 | 1.0 | Missing or wandering person | 3 | 3.6 | 1.6 | | |
| Fall with injury/Adverse event | 5 | 6.0 | 11.9 | Other injury | 0 | 0.0 | 1.6 | | |
| Food or other poisoning | 0 | 0.0 | 0.1 | Aggression between persons in care | 0 | 0.0 | 1.5 | | |

Source: Health Authority

| Care Services & Quality (Oct 1, 2015-Sept 30, 2016) | Facility | BC Avg |
|---|-----------------------|--------|
| % of residents receiving physical therapy | Info not available | 13.2% |
| % of residents receiving recreation therapy | Info not available | 27.9% |
| % of residents receiving occupational therapy | Info not available | 7.6% |
| % of residents diagnosed with depression | Info not available | 23.9% |
| % of residents receiving depression medication | Info not available | 47.8% |
| Taken antipsychotics without a diagnosis of psychosis | Info not available | 26.9% |
| Daily physical restraints | Info not available | 9.1% |

Source: Canadian Institute for Health Information

| Facility Fees for Extra Services | | | | | | | | |
|------------------------------------|----------|-----------------------------------|----------|--|--|--|--|--|
| Service | Included | Service | Included | | | | | |
| Personal cable monthly service | N/A | Personal internet monthly service | N/A | | | | | |
| Personal telephone monthly service | N/A | Other fees | | | | | | |

Source: Facility

Link to web page

http://tcgcare.com/the-mayfair-senior-living-care-abbotsford2/



See the residential care survey results for this facility – https://surveybcseniors.org/carehomeresults/the-pines-nha/

| Facility | The Pines | | |
|----------------------------------|----------------------------|--|---|
| Health authority | Northern Health | Regulation/ Legislation | Hospital Act |
| Street address | 800 Centre St. | Accredited | Yes (Jun 2018) |
| City/postal code | Burns Lake, BC V0J 1E0 | (Expiry date) | res (Juli 2016) |
| Phone number | (250) 692-2490 | Accreditation status | Accredited |
| Operator (name) | Northern Health | Contact for complaints | Residential Care Team Lead |
| Opened | 1992 | Phone number of | (250) 692-2494 |
| Councils | Separate Resident & Family | complaint contact | (230) 092-2494 |
| Meetings held | Regular Schedule | Current language(s) spoken by staff | English, French, Carrier, Low German, Mandarin |
| Food services provided by: | Operator | Visitor parking (cost) | Yes (no fee) |
| Food prepared and cooked on site | No | Personal spending account (comfort fund) | Yes |

| Funding | |
|--|-----------------------|
| Funded nursing care hours per resident per day | 2.82 |
| Funded Allied Health hours per resident per day | Info not available |
| Total 2015/16 funded direct care hours per resident per day | 3.01 |

Source: Health Authority

| Beds & Rooms | | | |
|---|----------|----------------------|----------|
| Beds* | Quantity | Room Configuration** | Quantity |
| Private beds (not publicly funded) | 0 | Private rooms | 26 |
| Publicly funded beds (short- and long-term) | 36 | Semi-private rooms | 5 |
| Total beds | 36 | Multi-person rooms | 0 |

The Pines QUICK FACTS continued

| Licensing (as of Dec 7, 2016) | | | | | | | | | |
|-----------------------------------|--------------------------------|-----------------|----------------------|-------------------------------------|-----------------|-----------------|----------------------|--|--|
| Date of last licensing inspection | | 04 Ap | r 2012 | Reason for licensing inspection | | Rou | tine | | |
| Complaints 2 | 015-16 | Quantity | | Complaints 2 | 2015-16 | | ntity | | |
| Number of licensing complaints | Number of licensing complaints | | not lable | Number substantiated licensing com | olaints | | not lable | | |
| Incidents 2015-16 | Total Number | Per 100 beds | BC Avg / 100 beds | | Total Number | Per 100 beds | BC Avg / 100 beds | | |
| Disease outbreak or occurrence | 0 | 0.0 | 0.7 | Medication error with adverse event | 0 | 0.0 | 0.2 | | |
| Abuse/neglect | 0 | 0.0 | 1.0 | Missing or wandering person | 1 | 2.8 | 1.6 | | |
| Fall with injury/Adverse event | 1 | 2.8 | 11.9 | Other injury | 0 | 0.0 | 1.6 | | |
| Food or other poisoning | 0 | 0.0 | 0.1 | Aggression between persons in care | 0 | 0.0 | 1.5 | | |

Source: Health Authority

| Care Services & Quality (Oct 1, 2015-Sept 30, 2016) | Facility | BC Avg |
|---|----------|--------|
| % of residents receiving physical therapy | 0.0%* | 13.2% |
| % of residents receiving recreation therapy | 29.7% | 27.9% |
| % of residents receiving occupational therapy | 0.0%* | 7.6% |
| % of residents diagnosed with depression | 21.5% | 23.9% |
| % of residents receiving depression medication | 43.9% | 47.8% |
| Taken antipsychotics without a diagnosis of psychosis | 24.8% | 26.9% |
| Daily physical restraints | 2.3% | 9.1% |

Source: Canadian Institute for Health Information; * Zero indicates service is either not provided, or facility is not reporting data.

| Facility Fees for Extra Services | | | | |
|------------------------------------|----------|-----------------------------------|----------|--|
| Service | Included | Service | Included | |
| Personal cable monthly service | No | Personal internet monthly service | No | |
| Personal telephone monthly service | No | Other fees | | |

Source: Facility

Link to web page

https://northernhealth.ca/YourHealth/HomeandCommunityCare/HomeandCommunityCareServices/ResidentialCare/ResidentialCareFacilities.aspx#12880426-burns-lake-the-pines

The Priory – Heritage Woods QUICK FACTS as of January 2017

See the residential care survey results for this facility – https://surveybcseniors.org/carehomeresults/the-priory-heritage-woods-island/



| Facility The Priory – Heritage Woods | | | |
|--------------------------------------|---------------------------------------|--|------------------------------|
| Health authority | Vancouver Island | Regulation/ Legislation | Hospital Act |
| Street address | 567 Goldstream Ave. | Accredited | |
| City/postal code | Langford, BC V9B 2W4 | (Expiry date) | Yes (2018) |
| Phone number | (250) 370-5790 | Accreditation status | Accredited |
| Operator (name) | Vancouver Island Health | Contact for | Manager |
| Opened | 1999 | complaints | |
| Councils | Combined Resident & Family Council | Phone number of complaint contact | (250) 370-5790 |
| | a ranning Council | - Current language(s) | English, Mandarin, Punjabi, |
| Meetings held | Regular Schedule | spoken by staff | Portuguese, Filipino, French |
| Food services provided by: | Outside Contractor | Visitor parking (cost) | Yes (fee charged) |
| Food prepared and cooked on site | Yes | Personal spending account (comfort fund) | Yes |

| Funding | |
|--|------|
| Funded nursing care hours per resident per day | 3.04 |
| Funded Allied Health hours per resident per day | 0.22 |
| Total 2015/16 funded direct care hours per resident per day | 3.26 |

Source: Health Authority

| Beds & Rooms | | | |
|---|----------|----------------------|----------|
| Beds* | Quantity | Room Configuration** | Quantity |
| Private beds (not publicly funded) | 0 | Private rooms | 75 |
| Publicly funded beds (short- and long-term) | 75 | Semi-private rooms | 0 |
| Total beds | 75 | Multi-person rooms | 0 |

The Priory — Heritage Woods QUICK FACTS continued

| Licensing (as of Dec 7, 2016) | | | | | |
|-------------------------------|-----------------------|---------------------------------|-----------------------|--|--|
| Date of last inspection | 18 Feb 2016 | Reason for inspection | Routine | | |
| Incidents 2015-16 | Quantity | | | | |
| Serious adverse events | 2 | | | | |
| Complaints 2015-16 | Quantity | Complaints 2015-16 | Quantity | | |
| Number of complaints | Info not available | Number substantiated complaints | Info not available | | |

Source: Health Authority

| Care Services & Quality (Oct 1, 2015-Sept 30, 2016) | Facility | BC Avg |
|---|----------|--------|
| % of residents receiving physical therapy | 0.3% | 13.2% |
| % of residents receiving recreation therapy | 63.7% | 27.9% |
| % of residents receiving occupational therapy | 16.1% | 7.6% |
| % of residents diagnosed with depression | 44.6% | 23.9% |
| % of residents receiving depression medication | 60.7% | 47.8% |
| Taken antipsychotics without a diagnosis of psychosis | 31.0% | 26.9% |
| Daily physical restraints | 0.0%* | 9.1% |

Source: Canadian Institute for Health Information; * Zero indicates service is either not provided, or facility is not reporting data.

| Facility Fees for Extra Services | | | |
|---------------------------------------|----------|-----------------------------------|---|
| Service | Included | Service | Included |
| Personal cable monthly service | No | Personal internet monthly service | No |
| Personal telephone monthly service | No | Other fees | Drugs not otherwise covered, specialty services, some transportation |

Source: Facility

Link to web page

http://www.viha.ca/hcc/residential/locations/priory_hiscock_heritage_woods.htm



See the residential care survey results for this facility – https://surveybcseniors.org/carehomeresults/the-priory-heritage-woods-island/



| Facility The Priory – Hiscock | | | | |
|----------------------------------|---------------------------------------|--|------------------------------|--|
| Health authority | Vancouver Island | Regulation/ Legislation | Hospital Act | |
| Street address | 567 Goldstream Ave. | Accredited | | |
| City/postal code | Langford, BC V9B 2W4 | (Expiry date) | Yes (2018) | |
| Phone number | (250) 370-5790 | Accreditation status | Accredited | |
| Operator (name) | Vancouver Island Health | Contact for | Manager | |
| Opened | 1979 | complaints | | |
| Councils | Combined Resident & Family Council | Phone number of complaint contact | (250) 370-5790 | |
| | A Fairling Council | Current language(s) | English, Mandarin, Punjabi, | |
| Meetings held | Regular Schedule | spoken by staff | Portuguese, Filipino, French | |
| Food services provided by: | Outside Contractor | Visitor parking (cost) | Yes (fee charged) | |
| Food prepared and cooked on site | Yes | Personal spending account (comfort fund) | Yes | |

| Funding | |
|--|------|
| Funded nursing care hours per resident per day | 3.04 |
| Funded Allied Health hours per resident per day | 0.22 |
| Total 2015/16 funded direct care hours per resident per day | 3.26 |

Source: Health Authority

| Beds & Rooms | | | |
|---|----------|----------------------|----------|
| Beds* | Quantity | Room Configuration** | Quantity |
| Private beds (not publicly funded) | 0 | Private rooms | 7 |
| Publicly funded beds (short- and long-term) | 75 | Semi-private rooms | 6 |
| Total beds | 75 | Multi-person rooms | 14 |

The Priory – Hiscock QUICK FACTS continued

| Licensing (as of Dec 7, 2016) | | | | | |
|-------------------------------|-----------------------|---------------------------------|-----------------------|--|--|
| Date of last inspection | 18 Feb 2016 | Reason for inspection | Routine | | |
| Incidents 2015-16 | Quantity | | | | |
| Serious adverse events | 1 | | | | |
| Complaints 2015-16 | Quantity | Complaints 2015-16 | Quantity | | |
| Number of complaints | Info not available | Number substantiated complaints | Info not available | | |

Source: Health Authority

| Care Services & Quality (Oct 1, 2015-Sept 30, 2016) | Facility | BC Avg |
|---|----------|--------|
| % of residents receiving physical therapy | 9.4% | 13.2% |
| % of residents receiving recreation therapy | 75.4% | 27.9% |
| % of residents receiving occupational therapy | 4.1% | 7.6% |
| % of residents diagnosed with depression | 28.0% | 23.9% |
| % of residents receiving depression medication | 49.9% | 47.8% |
| Taken antipsychotics without a diagnosis of psychosis | 20.5% | 26.9% |
| Daily physical restraints | 1.4% | 9.1% |

Source: Canadian Institute for Health Information

| Facility Fees for Extra Services | | | | | | |
|---------------------------------------|----------|-----------------------------------|---|--|--|--|
| Service | Included | Service | Included | | | |
| Personal cable monthly service | No | Personal internet monthly service | No | | | |
| Personal telephone monthly service | No | Other fees | Drugs not otherwise covered, specialty services, some transportation | | | |

Source: Facility

Link to web page

http://www.viha.ca/hcc/residential/locations/priory_hiscock_heritage_woods.htm



The Residence at Clayton Heights QUICK FACTS as of January 2017

See the residential care survey results for this facility – https://surveybcseniors.org/carehomeresults/the-residence-at-clayton-heights-fha/



| Facility | The Residence at Clayton Heights | | | | | |
|----------------------------------|------------------------------------|--|--|--|--|--|
| Health authority | Fraser Health | Regulation/ Legislation | Community Care & Assisted Living Act | | | |
| Street address | 18788 71st Avenue | Accredited | No | | | |
| City/postal code | Surrey, BC V4N 6L9 | (Expiry date) | | | | |
| Phone number | (604) 576-2273 | Accreditation status | N/A | | | |
| Operator (name) | Clayton Heights Care Holdings Ltd. | Contact for complaints | Director of Care | | | |
| Opened | 2012 | Phone number of complaint contact | (604) 576-2273 ext 102 | | | |
| Councils | Resident Only | · | English, German, Fijian, Hindi, | | | |
| Meetings held | Regular Schedule | Current language(s) spoken by staff | Punjabi, Tagalog, Vietnamese, Mandarin, Cantonese | | | |
| Food services provided by: | Outside Contractor | Visitor parking (cost) | Yes (no fee) | | | |
| Food prepared and cooked on site | Yes | Personal spending account (comfort fund) | Yes | | | |

| Funding | |
|--|------|
| Funded nursing care hours per resident per day | 2.96 |
| Funded Allied Health hours per resident per day | 0.23 |
| Total 2015/16 funded direct care hours per resident per day | 3.19 |

Source: Health Authority

| Beds & Rooms | | | |
|---|----------|----------------------|----------|
| Beds* | Quantity | Room Configuration** | Quantity |
| Private beds (not publicly funded) | 3 | Private rooms | 87 |
| Publicly funded beds (short- and long-term) | 84 | Semi-private rooms | 0 |
| Total beds | 87 | Multi-person rooms | 0 |

The Residence at Clayton Heights QUICK FACTS continued

| Licensing (as of Dec 7, 2016) | | | | | | | | |
|-----------------------------------|-----------------|-----------------|----------------------|-------------------------------------|-----------------|-----------------|----------------------|--|
| Date of last licensing inspection | | 08 Ju | l 2016 | Reason for licensing inspection | | Rou | tine | |
| Complaints 2 | 015-16 | 5-16 Quantity | | Complaints 2 | 2015-16 | | ntity | |
| Number of licensing complaints | | (|) | Number substantiated licensing com | plaints | (|) | |
| Incidents 2015-16 | Total Number | Per 100 beds | BC Avg / 100 beds | | Total Number | Per 100 beds | BC Avg / 100 beds | |
| Disease outbreak or occurrence | 0 | 0.0 | 0.7 | Medication error with adverse event | 0 | 0.0 | 0.2 | |
| Abuse/neglect | 0 | 0.0 | 1.0 | Missing or wandering person | 1 | 1.2 | 1.6 | |
| Fall with injury/Adverse event | 18 | 21.2 | 11.9 | Other injury | 0 | 0.0 | 1.6 | |
| Food or other poisoning | 0 | 0.0 | 0.1 | Aggression between persons in care | 1 | 1.2 | 1.5 | |

Source: Health Authority

| Care Services & Quality (Oct 1, 2015-Sept 30, 2016) | Facility | BC Avg |
|---|----------|--------|
| % of residents receiving physical therapy | 2.0% | 13.2% |
| % of residents receiving recreation therapy | 7.4% | 27.9% |
| % of residents receiving occupational therapy | 0.6% | 7.6% |
| % of residents diagnosed with depression | 13.2% | 23.9% |
| % of residents receiving depression medication | 44.2% | 47.8% |
| Taken antipsychotics without a diagnosis of psychosis | 24.4% | 26.9% |
| Daily physical restraints | 1.9% | 9.1% |

Source: Canadian Institute for Health Information

| Facility Fees for Extra Services | | | | | | | |
|---------------------------------------|----------|-----------------------------------|----------|--|--|--|--|
| Service | Included | Service | Included | | | | |
| Personal cable monthly service | No | Personal internet monthly service | No | | | | |
| Personal telephone monthly service | No | Other fees | | | | | |

Source: Facility

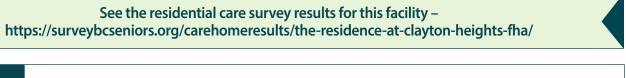
Link to web page

http://www.fraserhealth.ca/find-us/residential-care-facilities/residential-care---surrey,-white-rock/the-residence-at-clayton-heights

http://www.pinnaclecaregroup.com/clayton.html



The Residence at Morgan Heights QUICK FACTS as of January 2017



| Facility | The Residence at Morgan Heights | | | | | |
|----------------------------------|---------------------------------|--|---|--|--|--|
| Health authority | Fraser Health | Regulation/ Legislation | Community Care & Assisted Living Act | | | |
| Street address | 15955 27th Avenue | Accredited | · · | | | |
| City/postal code | Surrey, BC V3S 3S3 | (Expiry date) | No | | | |
| Phone number | (604) 535-1118 | Accreditation status | N/A | | | |
| Operator (name) | Morgan Heights Care | Contact for complaints | Director of Care / Administrator | | | |
| Opened | 2009 | Phone number of | (604) 535-1118 | | | |
| Councils | Family only | complaint contact | (004) 555-1116 | | | |
| Meetings held | Regular Schedule | Current language(s) spoken by staff | English, Punjabi, Italian, Tagalog | | | |
| Food services provided by: | Operator | Visitor parking (cost) | Yes (no fee) | | | |
| Food prepared and cooked on site | Yes | Personal spending account (comfort fund) | No | | | |

| Funding | |
|--|------|
| Funded nursing care hours per resident per day | 2.80 |
| Funded Allied Health hours per resident per day | 0.22 |
| Total 2015/16 funded direct care hours per resident per day | 3.02 |

Source: Health Authority

| Beds & Rooms | | | |
|---|----------|----------------------|----------|
| Beds* | Quantity | Room Configuration** | Quantity |
| Private beds (not publicly funded) | 26 | Private rooms | 108 |
| Publicly funded beds (short- and long-term) | 90 | Semi-private rooms | 4 |
| Total beds | 116 | Multi-person rooms | 0 |

The Residence at Morgan Heights QUICK FACTS continued

| Licensing (as of Dec 7, 2016) | | | | | | | | |
|-----------------------------------|-----------------|-----------------|----------------------|-------------------------------------|-----------------|-----------------|----------------------|--|
| Date of last licensing inspection | | 06 Ap | r 2016 | Reason for licensing inspection | | Rou | tine | |
| Complaints 2 | 015-16 | 15-16 Quantity | | Complaints 2 | 2015-16 | | ntity | |
| Number of licensing complaints | | (|) | Number substantiated licensing com | olaints | (|) | |
| Incidents 2015-16 | Total Number | Per 100 beds | BC Avg / 100 beds | | Total Number | Per 100 beds | BC Avg / 100 beds | |
| Disease outbreak or occurrence | 0 | 0.0 | 0.7 | Medication error with adverse event | 0 | 0.0 | 0.2 | |
| Abuse/neglect | 0 | 0.0 | 1.0 | Missing or wandering person | 0 | 0.0 | 1.6 | |
| Fall with injury/Adverse event | 13 | 11.2 | 11.9 | Other injury | 0 | 0.0 | 1.6 | |
| Food or other poisoning | 0 | 0.0 | 0.1 | Aggression between persons in care | 0 | 0.0 | 1.5 | |

Source: Health Authority

| Care Services & Quality (Oct 1, 2015-Sept 30, 2016) | Facility | BC Avg |
|---|----------|--------|
| % of residents receiving physical therapy | 1.4% | 13.2% |
| % of residents receiving recreation therapy | 8.4% | 27.9% |
| % of residents receiving occupational therapy | 0.5% | 7.6% |
| % of residents diagnosed with depression | 8.4% | 23.9% |
| % of residents receiving depression medication | 36.5% | 47.8% |
| Taken antipsychotics without a diagnosis of psychosis | 35.8% | 26.9% |
| Daily physical restraints | 4.0% | 9.1% |

Source: Canadian Institute for Health Information

| Facility Fees for Extra Services | | | | | |
|---------------------------------------|----------|-----------------------------------|----------|--|--|
| Service | Included | Service | Included | | |
| Personal cable monthly service | No | Personal internet monthly service | No | | |
| Personal telephone monthly service | No | Other fees | | | |

Source: Facility

Link to web page

http://www.fraserhealth.ca/find-us/residential-care-facilities/residential-care---surrey,-white-rock/the-residence-at-morgan-heights

http://www.morganheightscare.ca/



See the residential care survey results for this facility – https://surveybcseniors.org/carehomeresults/the-residence-in-mission-fha/

| Facility | The Residence in Mission | | |
|----------------------------------|----------------------------|--|--|
| Health authority | Fraser Health | Regulation/ Legislation | Community Care & Assisted Living Act |
| Street address | 7324 Hurd Street | Accredited | Vos (2019) |
| City/postal code | Mission, BC V2V 3H5 | (Expiry date) | Yes (2018) |
| Phone number | (604) 814-6707 | Accreditation status | Accredited |
| Operator (name) | Fraser Health | Contact for complaints | Manager |
| Opened | 2014 | Phone number of | (604) 814-6707 |
| Councils | Separate Resident & Family | complaint contact | (004) 814-0707 |
| Meetings held | Regular Schedule | Current language(s) spoken by staff | English, Spanish, Austrian, German, Dutch, Punjabi, Hindi |
| Food services provided by: | Operator | Visitor parking (cost) | Yes (no fee) |
| Food prepared and cooked on site | Yes | Personal spending account (comfort fund) | Yes |

| Funding | |
|--|------|
| Funded nursing care hours per resident per day | 3.15 |
| Funded Allied Health hours per resident per day | 0.33 |
| Total 2015/16 funded direct care hours per resident per day | 3.48 |

Source: Health Authority

| Beds & Rooms | | | | | |
|---|----------|----------------------|----------|--|--|
| Beds* | Quantity | Room Configuration** | Quantity | | |
| Private beds (not publicly funded) | 0 | Private rooms | 190 | | |
| Publicly funded beds (short- and long-term) | 200 | Semi-private rooms | 5 | | |
| Total beds | 200 | Multi-person rooms | 0 | | |

The Residence in Mission QUICK FACTS continued

| Licensing (as of Dec 7, 2016) | | | | | | | |
|-----------------------------------|-----------------|-----------------|---|-------------------------------------|-----------------|-----------------|----------------------|
| Date of last licensing inspection | | 20 Ap | r 2016 | Reason for licensing inspection | | Follo | w-up |
| Complaints 2015-16 | | Quantity | | Complaints 2015-16 | | Qua | ntity |
| Number of licensing complaints | | | Number substantiated licensing complaints | | 0 | | |
| Incidents 2015-16 | Total Number | Per 100 beds | BC Avg / 100 beds | | Total Number | Per 100 beds | BC Avg / 100 beds |
| Disease outbreak or occurrence | 4 | 2.0 | 0.7 | Medication error with adverse event | 2 | 1.0 | 0.2 |
| Abuse/neglect | 7 | 3.5 | 1.0 | Missing or wandering person | 0 | 0.0 | 1.6 |
| Fall with injury/Adverse event | 19 | 9.5 | 11.9 | Other injury | 3 | 1.5 | 1.6 |
| Food or other poisoning | 0 | 0.0 | 0.1 | Aggression between persons in care | 1 | 0.5 | 1.5 |

Source: Health Authority

| Care Services & Quality (Oct 1, 2015-Sept 30, 2016) | Facility | BC Avg |
|---|----------|--------|
| % of residents receiving physical therapy | 17.4% | 13.2% |
| % of residents receiving recreation therapy | 41.3% | 27.9% |
| % of residents receiving occupational therapy | 2.8% | 7.6% |
| % of residents diagnosed with depression | 17.8% | 23.9% |
| % of residents receiving depression medication | 46.1% | 47.8% |
| Taken antipsychotics without a diagnosis of psychosis | 35.2% | 26.9% |
| Daily physical restraints | 1.9% | 9.1% |

Source: Canadian Institute for Health Information

| Facility Fees for Extra Services | | | | | |
|------------------------------------|----------|-----------------------------------|----------|--|--|
| Service | Included | Service | Included | | |
| Personal cable monthly service | No | Personal internet monthly service | No | | |
| Personal telephone monthly service | No | Other fees | | | |

Source: Facility

Link to web page

http://www.fraserhealth.ca/find-us/residential-care-facilities/residential-care---abbotsford-and-mission/the-residence-in-mission

The Views – St. Joseph's General Hospital QUICK FACTS

as of January 2017

See the residential care survey results for this facility – https://surveybcseniors.org/carehomeresults/the-views-st-josephs-general-hospital-island/

| Facility | The Views – St. Joseph's General Hospital | | | | |
|----------------------------------|---|--|-----------------------------------|--|--|
| Health authority | Vancouver Island | Regulation/ Legislation | Hospital Act | | |
| Street address | 2137 Comox Avenue | Accredited | Vos (May 2010) | | |
| City/postal code | Comox, BC V9M 1P2 | (Expiry date) | Yes (May 2018) | | |
| Phone number | (250) 339-1409 | Accreditation status | Exemplary | | |
| Operator (name) | St. Joseph's General Hospital | Contact for complaints | Executive Director | | |
| Opened | 1982 | Phone number of | (250) 339-1516 | | |
| Councils | Separate Resident & Family | complaint contact | (230) 339-1310 | | |
| Meetings held | Regular Schedule | Current language(s) spoken by staff | English, French, Tagalog, Spanish | | |
| Food services provided by: | Operator | Visitor parking (cost) | Yes (fee charged) | | |
| Food prepared and cooked on site | Yes | Personal spending account (comfort fund) | No | | |

| Funding | |
|--|-----------------------|
| Funded nursing care hours per resident per day | Info not available |
| Funded Allied Health hours per resident per day | Info not available |
| Total 2015/16 funded direct care hours per resident per day | 3.11 |

Source: Health Authority

| Beds & Rooms | | | | | |
|---|----------|----------------------|----------|--|--|
| Beds* | Quantity | Room Configuration** | Quantity | | |
| Private beds (not publicly funded) | 0 | Private rooms | 23 | | |
| Publicly funded beds (short- and long-term) | 117 | Semi-private rooms | 21 | | |
| Total beds | 117 | Multi-person rooms | 13 | | |

The Views – St. Joseph's General Hospital QUICK FACTS continued

| Licensing (as of Dec 7, 2016) | | | |
|-------------------------------|-----------------------|---------------------------------|-----------------------|
| Date of last inspection | 18 Aug 2016 | Reason for inspection | Follow-up |
| Incidents 2015-16 | Quantity | | |
| Serious adverse events | 0 | | |
| Complaints 2015-16 | Quantity | Complaints 2015-16 | Quantity |
| Number of complaints | Info not available | Number substantiated complaints | Info not available |

Source: Health Authority

| Care Services & Quality (Oct 1, 2015-Sept 30, 2016) | Facility | BC Avg |
|---|----------|--------|
| % of residents receiving physical therapy | 9.7% | 13.2% |
| % of residents receiving recreation therapy | 0.0%* | 27.9% |
| % of residents receiving occupational therapy | 7.8% | 7.6% |
| % of residents diagnosed with depression | 27.2% | 23.9% |
| % of residents receiving depression medication | 50.6% | 47.8% |
| Taken antipsychotics without a diagnosis of psychosis | 27.2% | 26.9% |
| Daily physical restraints | 10.1% | 9.1% |

Source: Canadian Institute for Health Information; * Zero indicates service is either not provided, or facility is not reporting data.

| Facility Fees for Extra Services | | | | | | | |
|------------------------------------|----------|-----------------------------------|----------|--|--|--|--|
| Service | Included | Service | Included | | | | |
| Personal cable monthly service | No | Personal internet monthly service | No | | | | |
| Personal telephone monthly service | No | Other fees | | | | | |

Source: Facility

Link to web page

http://www.viha.ca/hcc/residential/locations/st_josephs_general_hospital.htm

http://www.sjghcomox.ca/

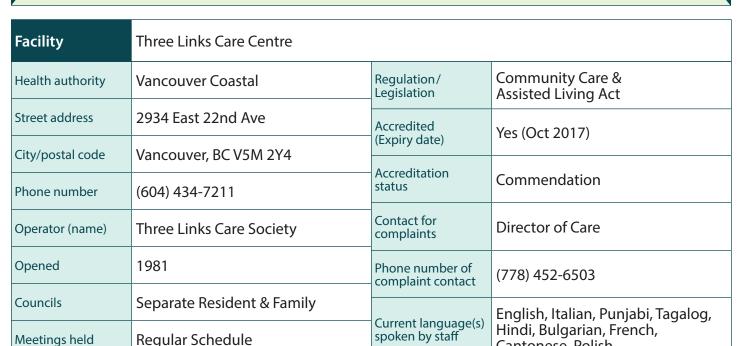
Three Links Care Centre QUICK FACTS as of January 2017

Cantonese, Polish

Yes (no fee)

Yes

See the residential care survey results for this facility https://surveybcseniors.org/carehomeresults/three-links-care-centre-the-vcha/



| Funding | |
|--|------|
| Funded nursing care hours per resident per day | 2.51 |
| Funded Allied Health hours per resident per day | 0.33 |
| Total 2015/16 funded direct care hours per resident per day | 2.84 |

Visitor parking (cost)

Personal spending

(comfort fund)

account

Source: Health Authority

Food services

provided by:

cooked on site

Food prepared and

Operator

Yes

| Beds & Rooms | | | | | | |
|---|----------|----------------------|----------|--|--|--|
| Beds* | Quantity | Room Configuration** | Quantity | | | |
| Private beds (not publicly funded) | 0 | Private rooms | 90 | | | |
| Publicly funded beds (short- and long-term) | 90 | Semi-private rooms | 0 | | | |
| Total beds | 90 | Multi-person rooms | 0 | | | |

Three Links Care Centre QUICK FACTS continued

| Licensing (as of Dec 7, 2016) | | | | | | | |
|-----------------------------------|-----------------|---|-----------------------------|---|-----------------|-----------------------|----------------------|
| Date of last licensing inspection | | 01 Sep 2016 Reason for licensing inspection | | Routine | | | |
| Complaints 2 | 015-16 | Qua | Quantity Complaints 2015-16 | | Qua | ntity | |
| Number of licensing complaints | | | not lable | Number substantiated licensing complaints | | Info not available | |
| Incidents 2015-16 | Total Number | Per 100 beds | BC Avg / 100 beds | | Total Number | Per 100 beds | BC Avg / 100 beds |
| Disease outbreak or occurrence | 1 | 1.1 | 0.7 | Medication error with adverse event | 0 | 0.0 | 0.2 |
| Abuse/neglect | 1 | 1.1 | 1.0 | Missing or wandering person | 2 | 2.2 | 1.6 |
| Fall with injury/Adverse event | 10 | 11.1 | 11.9 | Other injury | 2 | 2.2 | 1.6 |
| Food or other poisoning | 1 | 1.1 | 0.1 | Aggression between persons in care | 1 | 1.1 | 1.5 |

Source: Health Authority

| Care Services & Quality (Oct 1, 2015-Sept 30, 2016) | Facility | BC Avg |
|---|----------|--------|
| % of residents receiving physical therapy | 0.9% | 13.2% |
| % of residents receiving recreation therapy | 0.3% | 27.9% |
| % of residents receiving occupational therapy | 6.9% | 7.6% |
| % of residents diagnosed with depression | 22.3% | 23.9% |
| % of residents receiving depression medication | 44.4% | 47.8% |
| Taken antipsychotics without a diagnosis of psychosis | 33.2% | 26.9% |
| Daily physical restraints | 1.8% | 9.1% |

Source: Canadian Institute for Health Information

| Facility Fees for Extra Services | | | | | | | | |
|------------------------------------|----------|-----------------------------------|------------------------|--|--|--|--|--|
| Service | Included | Service | Included | | | | | |
| Personal cable monthly service | No | Personal internet monthly service | No | | | | | |
| Personal telephone monthly service | No | Other fees | Clothing labelling fee | | | | | |

Source: Facility

Link to web page

http://www.vch.ca/locations-and-services/find-health-services/residential-care/vancouver-residential-care/three-links-care-centre/



See the residential care survey results for this facility – https://surveybcseniors.org/carehomeresults/three-links-care-centre-the-vcha/

| Facility | Three Links Manor | | | | | | | |
|----------------------------------|---|--|---|--|--|--|--|--|
| Health authority | Interior Health | Regulation/ Legislation | Community Care & Assisted Living Act | | | | | |
| Street address | 1449 Kelglen Cres | Accredited | | | | | | |
| City/postal code | Kelowna, BC V1Y 8P4 | (Expiry date) | Yes (2018) | | | | | |
| Phone number | (250) 763-2585 | Accreditation status | Accredited | | | | | |
| Operator (name) | Interior Health | Contact for | Manager | | | | | |
| Opened | 1983 | complaints | | | | | | |
| Councils | Separate & Combined Resident & Family Councils | Phone number of complaint contact | (250) 712-6956 | | | | | |
| | a ranning Councils | Current language(s) | Spanish, German, Filipino, | | | | | |
| Meetings held | Regular Schedule | spoken by staff | Punjabi, Polish, Russian | | | | | |
| Food services provided by: | Operator | Visitor parking (cost) | Yes (no fee) | | | | | |
| Food prepared and cooked on site | Yes | Personal spending account (comfort fund) | Yes | | | | | |

| Funding | |
|--|------|
| Funded nursing care hours per resident per day | 2.80 |
| Funded Allied Health hours per resident per day | 0.36 |
| Total 2015/16 funded direct care hours per resident per day | 3.16 |

Source: Health Authority

| Beds & Rooms | | | | | | |
|---|----------|----------------------|----------|--|--|--|
| Beds* | Quantity | Room Configuration** | Quantity | | | |
| Private beds (not publicly funded) | 0 | Private rooms | 82 | | | |
| Publicly funded beds (short- and long-term) | 82 | Semi-private rooms | 0 | | | |
| Total beds | 82 | Multi-person rooms | 0 | | | |

Three Links Manor QUICK FACTS continued

| Licensing (as of Dec 7, 2016) | | | | | | | |
|-----------------------------------|-----------------|-----------------|----------------------|---|-----------------|-----------------|----------------------|
| Date of last licensing inspection | | 27 Sep 2016 | | Reason for licensing inspection | | Monitoring | |
| Complaints 2 | 015-16 | Qua | ntity | Complaints 2015-1 | | 6 Quantity | |
| Number of licensing complaints | | (|) | Number substantiated licensing complaints | | 0 | |
| Incidents 2015-16 | Total Number | Per 100 beds | BC Avg / 100 beds | | Total Number | Per 100 beds | BC Avg / 100 beds |
| Disease outbreak or occurrence | 0 | 0.0 | 0.7 | Medication error with adverse event | 0 | 0.0 | 0.2 |
| Abuse/neglect | 0 | 0.0 | 1.0 | Missing or wandering person | 3 | 3.7 | 1.6 |
| Fall with injury/Adverse event | 11 | 13.4 | 11.9 | Other injury | 3 | 3.7 | 1.6 |
| Food or other poisoning | 0 | 0.0 | 0.1 | Aggression between persons in care | 0 | 0.0 | 1.5 |

Source: Health Authority

| Care Services & Quality (Oct 1, 2015-Sept 30, 2016) | Facility | BC Avg |
|---|----------|--------|
| % of residents receiving physical therapy | 0.9% | 13.2% |
| % of residents receiving recreation therapy | 29.5% | 27.9% |
| % of residents receiving occupational therapy | 24.9% | 7.6% |
| % of residents diagnosed with depression | 27.6% | 23.9% |
| % of residents receiving depression medication | 54.0% | 47.8% |
| Taken antipsychotics without a diagnosis of psychosis | 42.5% | 26.9% |
| Daily physical restraints | 2.9% | 9.1% |

Source: Canadian Institute for Health Information

| Facility Fees for Extra Services | | | | | | | |
|------------------------------------|----------|-----------------------------------|----------|--|--|--|--|
| Service | Included | Service | Included | | | | |
| Personal cable monthly service | No | Personal internet monthly service | No | | | | |
| Personal telephone monthly service | No | Other fees | | | | | |

Source: Facility

Link to web page

https://www.interiorhealth.ca/FindUs/_layouts/FindUs/info.aspx?type=Location&loc=Three%20Links%20 Manor&svc=Residential%20Care&ploc=N/A

http://www.threelinks.com/



See the residential care survey results for this facility – https://surveybcseniors.org/carehomeresults/trillium-lodge-island/



| Funding | |
|--|------|
| Funded nursing care hours per resident per day | 2.85 |
| Funded Allied Health hours per resident per day | 0.36 |
| Total 2015/16 funded direct care hours per resident per day | 3.21 |

Source: Health Authority

| Beds & Rooms | | | | | | | |
|---|----------|----------------------|----------|--|--|--|--|
| Beds* | Quantity | Room Configuration** | Quantity | | | | |
| Private beds (not publicly funded) | 0 | Private rooms | 58 | | | | |
| Publicly funded beds (short- and long-term) | 90 | Semi-private rooms | 3 | | | | |
| Total beds | 90 | Multi-person rooms | 9 | | | | |

Trillium Lodge QUICK FACTS continued

| Licensing (as of Dec 7, 2016) | | | | | | | |
|-----------------------------------|-----------------|-----------------|----------------------|---|-----------------|-----------------|----------------------|
| Date of last licensing inspection | | 19 Sep 2016 | | Reason for licensing inspection | | Follow-up | |
| Complaints 2 | 015-16 | Qua | ntity | Complaints 2 | 015-16 | Quantity | |
| Number of licensing complaints | | | 1 | Number substantiated licensing complaints | | 0 | |
| Incidents 2015-16 | Total Number | Per 100 beds | BC Avg / 100 beds | | Total Number | Per 100 beds | BC Avg / 100 beds |
| Disease outbreak or occurrence | 0 | 0.0 | 0.7 | Medication error with adverse event | 0 | 0.0 | 0.2 |
| Abuse/neglect | 0 | 0.0 | 1.0 | Missing or wandering person | 0 | 0.0 | 1.6 |
| Fall with injury/Adverse event | 3 | 3.3 | 11.9 | Other injury | 0 | 0.0 | 1.6 |
| Food or other poisoning | 0 | 0.0 | 0.1 | Aggression between persons in care | 0 | 0.0 | 1.5 |

Source: Health Authority

| Care Services & Quality (Oct 1, 2015-Sept 30, 2016) | Facility | BC Avg |
|---|----------|--------|
| % of residents receiving physical therapy | 7.8% | 13.2% |
| % of residents receiving recreation therapy | 16.5% | 27.9% |
| % of residents receiving occupational therapy | 24.0% | 7.6% |
| % of residents diagnosed with depression | 17.7% | 23.9% |
| % of residents receiving depression medication | 57.7% | 47.8% |
| Taken antipsychotics without a diagnosis of psychosis | 29.0% | 26.9% |
| Daily physical restraints | 21.1% | 9.1% |

Source: Canadian Institute for Health Information

| Facility Fees for Extra Services | | | | | | | |
|---------------------------------------|----------|-----------------------------------|------------------------|--|--|--|--|
| Service | Included | Service | Included | | | | |
| Personal cable monthly service | No | Personal internet monthly service | No | | | | |
| Personal telephone monthly service | No | Other fees | Clothing labelling fee | | | | |

Source: Facility

Link to web page

http://www.viha.ca/hcc/residential/locations/trillium_lodge.htm



See the residential care survey results for this facility – https://surveybcseniors.org/carehomeresults/trinity-care-centre-iha/

| Facility | Trinity Care Centre | | | | | | | |
|----------------------------------|-------------------------------|--|---|--|--|--|--|--|
| Health authority | Interior Health | Regulation/ Legislation | Community Care & Assisted Living Act | | | | | |
| Street address | 75 Green Ave. West | Accredited | Vos (Ost 2010) | | | | | |
| City/postal code | Penticton, BC V2A 7N6 | (Expiry date) | Yes (Oct 2019) | | | | | |
| Phone number | (250) 493-6601 | Accreditation status | Commendation | | | | | |
| Operator (name) | Interior Health | Contact for complaints | Manager / Director of Care | | | | | |
| Opened | 1983 | Phone number of | (250) 493-6601 | | | | | |
| Councils | Separate Resident & Family | complaint contact | | | | | | |
| Meetings held | Regular Schedule | Current language(s) spoken by staff | English, French, Punjabi, Spanish | | | | | |
| Food services provided by: | Operator & Outside Contractor | Visitor parking (cost) | Yes (no fee) | | | | | |
| Food prepared and cooked on site | Yes | Personal spending account (comfort fund) | Yes | | | | | |

| Funding | |
|--|------|
| Funded nursing care hours per resident per day | 2.80 |
| Funded Allied Health hours per resident per day | 0.36 |
| Total 2015/16 funded direct care hours per resident per day | 3.16 |

Source: Health Authority

| Beds & Rooms | | | | | | |
|---|----------|----------------------|----------|--|--|--|
| Beds* | Quantity | Room Configuration** | Quantity | | | |
| Private beds (not publicly funded) | 0 | Private rooms | 75 | | | |
| Publicly funded beds (short- and long-term) | 75 | Semi-private rooms | 0 | | | |
| Total beds | 75 | Multi-person rooms | 0 | | | |

Trinity Care Centre QUICK FACTS continued

| Licensing (as of Dec 7, 2016) | | | | | | | |
|-----------------------------------|-----------------|-----------------|----------------------|---|-----------------|-----------------|----------------------|
| Date of last licensing inspection | | 22 Jur | า 2016 | Reason for licensing inspection | | Monit | toring |
| Complaints 2 | 015-16 | Qua | ntity | Complaints 2015-16 | | 6 Quantity | |
| Number of licensing complaints | | | 1 | Number substantiated licensing complaints | | 0 | |
| Incidents 2015-16 | Total Number | Per 100 beds | BC Avg / 100 beds | | Total Number | Per 100 beds | BC Avg / 100 beds |
| Disease outbreak or occurrence | 2 | 2.7 | 0.7 | Medication error with adverse event | 0 | 0.0 | 0.2 |
| Abuse/neglect | 2 | 2.7 | 1.0 | Missing or wandering person | 2 | 2.7 | 1.6 |
| Fall with injury/Adverse event | 6 | 8.0 | 11.9 | Other injury | 1 | 1.3 | 1.6 |
| Food or other poisoning | 0 | 0.0 | 0.1 | Aggression between persons in care | 0 | 0.0 | 1.5 |

Source: Health Authority

| Care Services & Quality (Oct 1, 2015-Sept 30, 2016) | Facility | BC Avg |
|---|----------|--------|
| % of residents receiving physical therapy | 8.6% | 13.2% |
| % of residents receiving recreation therapy | 5.7% | 27.9% |
| % of residents receiving occupational therapy | 0.3% | 7.6% |
| % of residents diagnosed with depression | 12.9% | 23.9% |
| % of residents receiving depression medication | 44.8% | 47.8% |
| Taken antipsychotics without a diagnosis of psychosis | 23.7% | 26.9% |
| Daily physical restraints | 4.5% | 9.1% |

Source: Canadian Institute for Health Information

| Facility Fees for Extra Services | | | | | | | |
|------------------------------------|----------|-----------------------------------|----------|--|--|--|--|
| Service | Included | Service | Included | | | | |
| Personal cable monthly service | No | Personal internet monthly service | Yes | | | | |
| Personal telephone monthly service | No | Other fees | | | | | |

Source: Facility

Link to web page

https://www.interiorhealth.ca/FindUs/_layouts/FindUs/service.aspx?svcloc=Trinity%20Care%20Centre



Tsawaayuus — Rainbow Gardens QUICK FACTS as of January 2017

See the residential care survey results for this facility – https://surveybcseniors.org/carehomeresults/tsawaayuus-rainbow-gardens-island/



| Facility | Tsawaayuus – Rainbow Gardens | | | |
|----------------------------------|--|--|----------------|--|
| Health authority | Vancouver Island | Regulation/ Legislation | Hospital Act | |
| Street address | 6151 Russell Place | Accredited | Yes (Feb 2018) | |
| City/postal code | Port Alberni, BC V9Y 7W3 | (Expiry date) | | |
| Phone number | (250) 724-5655 | Accreditation status | Primer | |
| Operator (name) | West Coast Native Health Care Society | Contact for complaints | Site Manager | |
| Opened | 1982 | Phone number of complaint contact | (250) 724-5655 | |
| Councils | Resident Council | · | | |
| Meetings held | Regular Schedule | Current language(s) spoken by staff | English | |
| Food services provided by: | Operator | Visitor parking (cost) | Yes (no fee) | |
| Food prepared and cooked on site | Yes | Personal spending account (comfort fund) | Yes | |

| Funding | |
|--|-----------------------|
| Funded nursing care hours per resident per day | Info not available |
| Funded Allied Health hours per resident per day | Info not available |
| Total 2015/16 funded direct care hours per resident per day | 3.21 |

Source: Health Authority

| Beds & Rooms | | | |
|---|----------|----------------------|----------|
| Beds* | Quantity | Room Configuration** | Quantity |
| Private beds (not publicly funded) | 1 | Private rooms | 31 |
| Publicly funded beds (short- and long-term) | 30 | Semi-private rooms | 0 |
| Total beds | 31 | Multi-person rooms | 0 |

Tsawaayuus – Rainbow Gardens QUICK FACTS continued

| Licensing (as of Dec 7, 2016) | | | |
|-------------------------------|-----------------------|---------------------------------|-----------------------|
| Date of last inspection | 10 May 2016 | Reason for inspection | Routine |
| Incidents 2015-16 | Quantity | | |
| Serious adverse events | 0 | | |
| Complaints 2015-16 | Quantity | Complaints 2015-16 | Quantity |
| Number of complaints | Info not available | Number substantiated complaints | Info not available |

Source: Health Authority

| Care Services & Quality (Oct 1, 2015-Sept 30, 2016) | Facility | BC Avg |
|---|----------|--------|
| % of residents receiving physical therapy | 0.0%* | 13.2% |
| % of residents receiving recreation therapy | 0.0%* | 27.9% |
| % of residents receiving occupational therapy | 0.0%* | 7.6% |
| % of residents diagnosed with depression | 16.3% | 23.9% |
| % of residents receiving depression medication | 28.6% | 47.8% |
| Taken antipsychotics without a diagnosis of psychosis | 16.3% | 26.9% |
| Daily physical restraints | 1.9% | 9.1% |

Source: Canadian Institute for Health Information; * Zero indicates service is either not provided, or facility is not reporting data.

| Facility Fees for Extra Services | | | |
|------------------------------------|----------|-----------------------------------|----------|
| Service | Included | Service | Included |
| Personal cable monthly service | No | Personal internet monthly service | No |
| Personal telephone monthly service | No | Other fees | |

Source: Facility

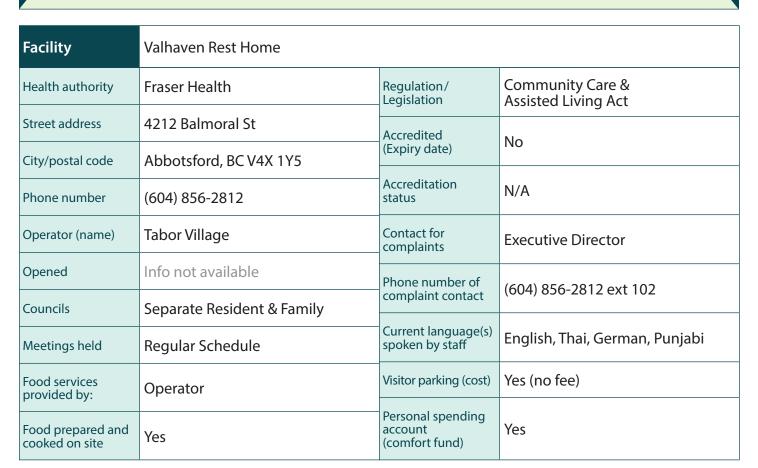
Link to web page

http://www.viha.ca/hcc/residential/locations/tsawaayuus.htm

http://rainbowgardens.bc.ca/



See the residential care survey results for this facility – https://surveybcseniors.org/carehomeresults/valhaven-rest-home-fha/



| Funding | |
|--|------|
| Funded nursing care hours per resident per day | 2.32 |
| Funded Allied Health hours per resident per day | 0.29 |
| Total 2015/16 funded direct care hours per resident per day | 2.61 |

Source: Health Authority

| Beds & Rooms | | | | | | |
|---|----------|----------------------|----------|--|--|--|
| Beds* | Quantity | Room Configuration** | Quantity | | | |
| Private beds (not publicly funded) | 4 | Private rooms | 26 | | | |
| Publicly funded beds (short- and long-term) | 22 | Semi-private rooms | 0 | | | |
| Total beds | 26 | Multi-person rooms | 0 | | | |

Valhaven Rest Home QUICK FACTS continued

| Licensing (as of Dec 7, 2016) | | | | | | | |
|-----------------------------------|-----------------|-----------------|----------------------|---|-----------------|-----------------|----------------------|
| Date of last licensing inspection | | 03 Aug | g 2016 | Reason for licensing inspection | | Routine | |
| Complaints 2 | 015-16 | Quantity | | Complaints 2 | 015-16 | Qua | ntity |
| Number of licensing complaints | | 0 N | | Number substantiated licensing complaints | | (|) |
| Incidents 2015-16 | Total Number | Per 100 beds | BC Avg / 100 beds | | Total Number | Per 100 beds | BC Avg / 100 beds |
| Disease outbreak or occurrence | 0 | 0.0 | 0.7 | Medication error with adverse event | 0 | 0.0 | 0.2 |
| Abuse/neglect | 0 | 0.0 | 1.0 | Missing or wandering person | 0 | 0.0 | 1.6 |
| Fall with injury/Adverse event | 3 | 11.5 | 11.9 | Other injury | 2 | 7.7 | 1.6 |
| Food or other poisoning | 0 | 0.0 | 0.1 | Aggression between persons in care | 0 | 0.0 | 1.5 |

Source: Health Authority

| Care Services & Quality (Oct 1, 2015-Sept 30, 2016) | Facility | BC Avg |
|---|----------|--------|
| % of residents receiving physical therapy | 10.2% | 13.2% |
| % of residents receiving recreation therapy | 76.7% | 27.9% |
| % of residents receiving occupational therapy | 0.0%* | 7.6% |
| % of residents diagnosed with depression | 3.3% | 23.9% |
| % of residents receiving depression medication | 63.5% | 47.8% |
| Taken antipsychotics without a diagnosis of psychosis | 35.5% | 26.9% |
| Daily physical restraints | 33.0% | 9.1% |

Source: Canadian Institute for Health Information; * Zero indicates service is either not provided, or facility is not reporting data.

| Facility Fees for Extra Services | | | | | | | |
|------------------------------------|----------|-----------------------------------|------------------------|--|--|--|--|
| Service | Included | Service | Included | | | | |
| Personal cable monthly service | No | Personal internet monthly service | No | | | | |
| Personal telephone monthly service | Yes | Other fees | Clothing labelling fee | | | | |

Source: Facility

Link to web page

http://www.fraserhealth.ca/find-us/residential-care-facilities/residential-care---abbotsford-and-mission/valhaven-home

https://www.communitascare.com/



See the residential care survey results for this facility – https://surveybcseniors.org/carehomeresults/valleyhaven-fha/

| Facility | Valleyhaven | | | | | |
|----------------------------------|--|--|---|--|--|--|
| Health authority | Fraser Health | | Community Care & Assisted Living Act | | | |
| Street address | 45450 Menholm Rd. | | 715515ted Living /tet | | | |
| City/postal code | Chilliwack, BC V2P 1M2 | Accredited (Expiry date) | Yes (2017) | | | |
| Phone number | (604) 792-0037 | Accreditation status | Commendation | | | |
| Operator (name) | Valleyhaven Retirement Communities Ltd. | Contact for complaints | Director of Care | | | |
| Opened | 2009 | Phone number of | (50.4) = 00.000 + 10.00 | | | |
| Councils | Separate & Combined Resident | complaint contact | (604) 792-0037 ext 102 | | | |
| Councils | & Family Councils | Current language(s) | English, German, Punjabi, Hindi | | | |
| Meetings held | Regular Schedule | spoken by staff | Liigiisii, Geiiiiaii, Fuiijabi, Filiul | | | |
| Food services provided by: | Operator | Visitor parking (cost) | Yes (no fee) | | | |
| Food prepared and cooked on site | Yes | Personal spending account (comfort fund) | Yes | | | |

| Funding | |
|--|------|
| Funded nursing care hours per resident per day | 2.51 |
| Funded Allied Health hours per resident per day | 0.29 |
| Total 2015/16 funded direct care hours per resident per day | 2.81 |

Source: Health Authority

| Beds & Rooms | | | | | | |
|---|----------|----------------------|----------|--|--|--|
| Beds* | Quantity | Room Configuration** | Quantity | | | |
| Private beds (not publicly funded) | 11 | Private rooms | 83 | | | |
| Publicly funded beds (short- and long-term) | 80 | Semi-private rooms | 3 | | | |
| Total beds | 91 | Multi-person rooms | 0 | | | |

Valleyhaven QUICK FACTS continued

| Licensing (as of Dec 7, 2016) | | | | | | | | | | | |
|-----------------------------------|-----------------|-----------------|----------------------|---|-----------------|---|----------------------|---|--|---|---|
| Date of last licensing inspection | | 24 Jur | า 2016 | Reason for licensing inspection | | Routine | | | | | |
| Complaints 2 | 015-16 | Quantity | | Complaints 2 | 015-16 | 6 Quantity | | | | | |
| Number of licensing complaints | | 4 | 4 | Number substantiated licensing complaints | | Number substantiated licensing complaints | | mber substantiated licensing complaints | | , | 1 |
| Incidents 2015-16 | Total Number | Per 100 beds | BC Avg / 100 beds | | Total Number | Per 100 beds | BC Avg / 100 beds | | | | |
| Disease outbreak or occurrence | 1 | 1.1 | 0.7 | Medication error with adverse event | 0 | 0.0 | 0.2 | | | | |
| Abuse/neglect | 0 | 0.0 | 1.0 | Missing or wandering person | 0 | 0.0 | 1.6 | | | | |
| Fall with injury/Adverse event | 22 | 23.7 | 11.9 | Other injury | 1 | 1.1 | 1.6 | | | | |
| Food or other poisoning | 0 | 0.0 | 0.1 | Aggression between persons in care | 1 | 1.1 | 1.5 | | | | |

Source: Health Authority

| Care Services & Quality (Oct 1, 2015-Sept 30, 2016) | Facility | BC Avg |
|---|----------|--------|
| % of residents receiving physical therapy | 9.9% | 13.2% |
| % of residents receiving recreation therapy | 75.2% | 27.9% |
| % of residents receiving occupational therapy | 0.0%* | 7.6% |
| % of residents diagnosed with depression | 23.9% | 23.9% |
| % of residents receiving depression medication | 51.9% | 47.8% |
| Taken antipsychotics without a diagnosis of psychosis | 26.7% | 26.9% |
| Daily physical restraints | 16.0% | 9.1% |

Source: Canadian Institute for Health Information; * Zero indicates service is either not provided, or facility is not reporting data.

| Facility Fees for Extra Services | | | | | | |
|------------------------------------|----------|-----------------------------------|----------|--|--|--|
| Service | Included | Service | Included | | | |
| Personal cable monthly service | No | Personal internet monthly service | No | | | |
| Personal telephone monthly service | No | Other fees | | | | |

Source: Facility

Link to web page

http://www.fraserhealth.ca/find-us/residential-care-facilities/residential-care---chilliwack,-agassiz/valleyhaven http://www.kaigo.ca/



Veterans Memorial Lodge at Broadmead QUICK FACTS *as of January 2017*

See the residential care survey results for this facility – https://surveybcseniors.org/carehomeresults/veterans-memorial-lodge-at-broadmead-island/

| Facility | Veterans Memorial Lodge at Broadmead | | | | | |
|----------------------------------|--------------------------------------|--|---|--|--|--|
| Health authority | Vancouver Island | Regulation/ Legislation | Hospital Act | | | |
| Street address | 4579 Chatterton Way | Accredited (Expiry date) | Yes (Sep 2020) | | | |
| City/postal code | Saanich, BC V8X 4Y7 | Accreditation status | Commendation | | | |
| Phone number | (250) 658-0311 | Contact for | Director of Clinical Drograms | | | |
| Operator (name) | Broadmead Care Society | complaints | Director of Clinical Programs | | | |
| Opened | 1995 | Phone number of complaint contact | (250) 658-3239 | | | |
| Councils | Family only | - Current language(s) | English, Arabic, Cantonese, Mandarin, Croatian, Czech, | | | |
| Meetings held | Regular Schedule | spoken by staff | Punjabi, Hindi, Tagalog, Japanese, Korean, French, Portuguese, Polish, Spanish, Ukrainian, Somali | | | |
| Food services provided by: | Operator | Visitor parking (cost) | Yes (no fee) | | | |
| Food prepared and cooked on site | Yes | Personal spending account (comfort fund) | Yes | | | |

| Funding | |
|--|-----------------------|
| Funded nursing care hours per resident per day | Info not available |
| Funded Allied Health hours per resident per day | Info not available |
| Total 2015/16 funded direct care hours per resident per day | 3.24 |

Source: Health Authority

| Beds & Rooms | | | | |
|---|----------|----------------------|----------|--|
| Beds* | Quantity | Room Configuration** | Quantity | |
| Private beds (not publicly funded) | 0 | Private rooms | 201 | |
| Publicly funded beds (short- and long-term) | 225 | Semi-private rooms | 12 | |
| Total beds | 225 | Multi-person rooms | 0 | |

Veterans Memorial Lodge at Broadmead QUICK FACTS continued

| Licensing (as of Dec 7, 2016) | | | | | | | |
|-------------------------------|-----------------------|---------------------------------|-----------------------|--|--|--|--|
| Date of last inspection | 11 Feb 2016 | Reason for inspection | Follow-up | | | | |
| Incidents 2015-16 | Quantity | | | | | | |
| Serious adverse events | 20 | | | | | | |
| Complaints 2015-16 | Quantity | Complaints 2015-16 | Quantity | | | | |
| Number of complaints | Info not available | Number substantiated complaints | Info not available | | | | |

Source: Health Authority

| Care Services & Quality (Oct 1, 2015-Sept 30, 2016) | | BC Avg |
|---|-------|--------|
| % of residents receiving physical therapy | 3.3% | 13.2% |
| % of residents receiving recreation therapy | 0.0%* | 27.9% |
| % of residents receiving occupational therapy | 0.1% | 7.6% |
| % of residents diagnosed with depression | 26.8% | 23.9% |
| % of residents receiving depression medication | | 47.8% |
| Taken antipsychotics without a diagnosis of psychosis | | 26.9% |
| Daily physical restraints | 1.4% | 9.1% |

Source: Canadian Institute for Health Information; * Zero indicates service is either not provided, or facility is not reporting data.

| Facility Fees for Extra Services | | | | | |
|------------------------------------|----------|-----------------------------------|---|--|--|
| Service | Included | Service | Included | | |
| Personal cable monthly service | No | Personal internet monthly service | No | | |
| Personal telephone monthly service | No | Other fees | Program enhancement and one time labeling fee | | |

Source: Facility

Link to web page

 $http://www.viha.ca/hcc/residential/locations/lodge_at_broadmead.htm$

http://www.broadmeadcare.com/



Victoria Chinatown Care Centre QUICK FACTS as of January 2017

See the residential care survey results for this facility – https://surveybcseniors.org/carehomeresults/victoria-chinatown-care-centre-island/



| Facility | Victoria Chinatown Care Centre | | | | |
|----------------------------------|---------------------------------|--|--|--|--|
| Health authority | Vancouver Island | Regulation/ Legislation | Community Care & Assisted Living Act | | |
| Street address | 555 Herald Street | Accredited | 5 | | |
| City/postal code | Victoria, BC V8W 1S5 | (Expiry date) | Yes (Nov 2018) | | |
| Phone number | (250) 381-4322 | Accreditation status | Info not available | | |
| Operator (name) | Victoria Chinatown Care Society | Contact for | Administrator / Director of Care | | |
| Opened | 1982 | complaints | | | |
| Councils | Combined Resident & Family | Phone number of complaint contact | (250) 381-4322 | | |
| | , | Current language(s) spoken by staff | English, Cantonese, Mandarin, Tagalog | | |
| Meetings held | Regular Schedule | Spokeri by stair | Maridariii, ragalog | | |
| Food services provided by: | Operator | Visitor parking (cost) | No (street parking available) | | |
| Food prepared and cooked on site | Yes | Personal spending account (comfort fund) | Yes | | |

| Funding | |
|--|-----------------------|
| Funded nursing care hours per resident per day | Info not available |
| Funded Allied Health hours per resident per day | Info not available |
| Total 2015/16 funded direct care hours per resident per day | 3.12 |

Source: Health Authority

| Beds & Rooms | | | | | |
|---|----------|----------------------|----------|--|--|
| Beds* | Quantity | Room Configuration** | Quantity | | |
| Private beds (not publicly funded) | 0 | Private rooms | 29 | | |
| Publicly funded beds (short- and long-term) | 31 | Semi-private rooms | 1 | | |
| Total beds | 31 | Multi-person rooms | 0 | | |

Victoria Chinatown Care Centre QUICK FACTS continued

| Licensing (as of Dec 7, 2016) | | | | | | | |
|-----------------------------------|-----------------|-----------------|----------------------|---|-----------------|-----------------|----------------------|
| Date of last licensing inspection | | 25 Ju | l 2016 | Reason for licensing inspection | | Follo | w-up |
| Complaints 2015-16 Quantity C | | Complaints 2 | 015-16 | Qua | ntity | | |
| Number of licensing complaints | | 3 | 3 | Number substantiated licensing complaints | | 1 | |
| Incidents 2015-16 | Total Number | Per 100 beds | BC Avg / 100 beds | | Total Number | Per 100 beds | BC Avg / 100 beds |
| Disease outbreak or occurrence | 0 | 0.0 | 0.7 | Medication error with adverse event | 0 | 0.0 | 0.2 |
| Abuse/neglect | 0 | 0.0 | 1.0 | Missing or wandering person | 2 | 6.5 | 1.6 |
| Fall with injury/Adverse event | 11 | 35.5 | 11.9 | Other injury | 0 | 0.0 | 1.6 |
| Food or other poisoning | 0 | 0.0 | 0.1 | Aggression between persons in care | 0 | 0.0 | 1.5 |

Source: Health Authority

| Care Services & Quality (Oct 1, 2015-Sept 30, 2016) | Facility | BC Avg |
|---|----------|--------|
| % of residents receiving physical therapy | 0.0%* | 13.2% |
| % of residents receiving recreation therapy | 41.5% | 27.9% |
| % of residents receiving occupational therapy | 0.0%* | 7.6% |
| % of residents diagnosed with depression | 31.0% | 23.9% |
| % of residents receiving depression medication | 47.6% | 47.8% |
| Taken antipsychotics without a diagnosis of psychosis | 10.9% | 26.9% |
| Daily physical restraints | 2.2% | 9.1% |

Source: Canadian Institute for Health Information; * Zero indicates service is either not provided, or facility is not reporting data.

| Facility Fees for Extra Services | | | | | |
|------------------------------------|----------|-----------------------------------|----------|--|--|
| Service | Included | Service | Included | | |
| Personal cable monthly service | No | Personal internet monthly service | No | | |
| Personal telephone monthly service | No | Other fees | | | |

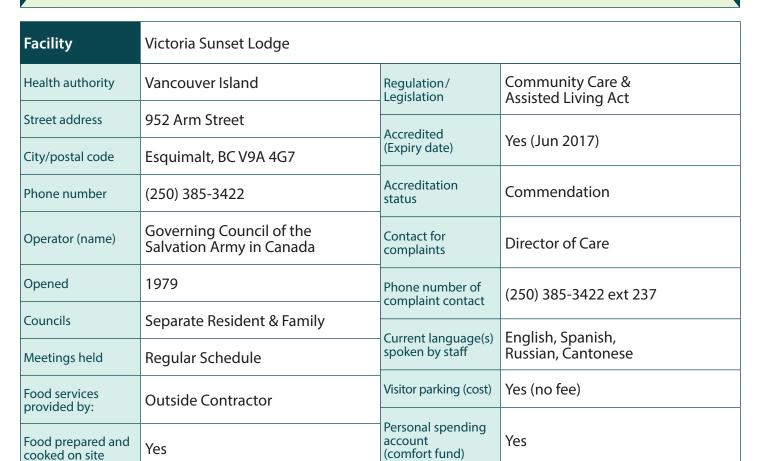
Source: Facility

Link to web page

http://www.viha.ca/hcc/residential/locations/chinatown_care_centre.htm



See the residential care survey results for this facility – https://surveybcseniors.org/carehomeresults/victoria-sunset-lodge-island/



| Funding | |
|--|-----------------------|
| Funded nursing care hours per resident per day | Info not available |
| Funded Allied Health hours per resident per day | Info not available |
| Total 2015/16 funded direct care hours per resident per day | 3.11 |

Source: Health Authority

| Beds & Rooms | | | | | |
|---|----------|----------------------|----------|--|--|
| Beds* | Quantity | Room Configuration** | Quantity | | |
| Private beds (not publicly funded) | 0 | Private rooms | 108 | | |
| Publicly funded beds (short- and long-term) | 108 | Semi-private rooms | 0 | | |
| Total beds | 108 | Multi-person rooms | 0 | | |

Victoria Sunset Lodge QUICK FACTS continued

| Licensing (as of Dec 7, 2016) | | | | | | | |
|-----------------------------------|-----------------|-----------------|----------------------|-------------------------------------|-----------------|-----------------|----------------------|
| Date of last licensing inspection | | 31 Aug 2016 | | Reason for licensing inspection | | Follow-up | |
| Complaints 2015-16 | | Quantity | | Complaints 2015-16 | | Quantity | |
| Number of licensing complaints | | 1 | 9 | Number substantiated licensing com | plaints | 2 | 2 |
| Incidents 2015-16 | Total Number | Per 100 beds | BC Avg / 100 beds | | Total Number | Per 100 beds | BC Avg / 100 beds |
| Disease outbreak or occurrence | 0 | 0.0 | 0.7 | Medication error with adverse event | 2 | 1.9 | 0.2 |
| Abuse/neglect | 1 | 0.9 | 1.0 | Missing or wandering person | 2 | 1.9 | 1.6 |
| Fall with injury/Adverse event | 15 | 13.9 | 11.9 | Other injury | 0 | 0.0 | 1.6 |
| Food or other poisoning | 0 | 0.0 | 0.1 | Aggression between persons in care | 4 | 3.7 | 1.5 |

Source: Health Authority

| Care Services & Quality (Oct 1, 2015-Sept 30, 2016) | Facility | BC Avg |
|---|----------|--------|
| % of residents receiving physical therapy | 0.7% | 13.2% |
| % of residents receiving recreation therapy | 0.0%* | 27.9% |
| % of residents receiving occupational therapy | 0.0%* | 7.6% |
| % of residents diagnosed with depression | 29.7% | 23.9% |
| % of residents receiving depression medication | 65.6% | 47.8% |
| Taken antipsychotics without a diagnosis of psychosis | 43.4% | 26.9% |
| Daily physical restraints | 23.9% | 9.1% |

Source: Canadian Institute for Health Information; * Zero indicates service is either not provided, or facility is not reporting data.

| Facility Fees for Extra Services | | | | | |
|------------------------------------|----------|-----------------------------------|----------|--|--|
| Service | Included | Service | Included | | |
| Personal cable monthly service | No | Personal internet monthly service | No | | |
| Personal telephone monthly service | No | Other fees | | | |

Source: Facility

Link to web page

http://www.viha.ca/hcc/residential/locations/sunset_lodge.htm

http://www.sunsetlodge.ca/



Victorian Community Health Centre of Kaslo QUICK FACTS

as of January 2017

See the residential care survey results for this facility https://surveybcseniors.org/carehomeresults/victorian-community-health-centre-of-kaslo-iha/

| Facility | Victorian Community Health Centre of Kaslo | | | | | |
|----------------------------------|---|--|---|--|--|--|
| Health authority | Interior Health | Regulation/ Legislation | Community Care & Assisted Living Act | | | |
| Street address | 673A Avenue | Accredited | 5 | | | |
| City/postal code | Kaslo, BC V0G 1M0 | (Expiry date) | Yes (Sep 2019) | | | |
| Phone number | (250) 353-2722 | Accreditation status | Accredited | | | |
| Operator (name) | Interior Health | Contact for | Residential Care Coordinator | | | |
| Opened | 1979 | complaints | | | | |
| Councils | Separate & Combined Resident & Family Councils | Phone number of complaint contact | (250) 353-2211 | | | |
| | A Fairling Councils | - Current language(s) | English, French, Romanian | | | |
| Meetings held | Regular Schedule | spoken by staff | Linguisti, Frenchi, Nomanian | | | |
| Food services provided by: | Operator | Visitor parking (cost) | Yes (no fee) | | | |
| Food prepared and cooked on site | Yes | Personal spending account (comfort fund) | Yes | | | |

| Funding | |
|--|------|
| Funded nursing care hours per resident per day | 3.14 |
| Funded Allied Health hours per resident per day | 0.33 |
| Total 2015/16 funded direct care hours per resident per day | 3.47 |

Source: Health Authority

| Beds & Rooms | | | | | |
|---|----------|----------------------|----------|--|--|
| Beds* | Quantity | Room Configuration** | Quantity | | |
| Private beds (not publicly funded) | 0 | Private rooms | 17 | | |
| Publicly funded beds (short- and long-term) | 20 | Semi-private rooms | 3 | | |
| Total beds | 20 | Multi-person rooms | 0 | | |

Victorian Community Health Centre of Kaslo QUICK FACTS continued

| Licensing (as of Dec 7, 2016) | | | | | | | |
|-----------------------------------|-----------------|-----------------|---|-------------------------------------|-----------------|-----------------|----------------------|
| Date of last licensing inspection | | 16 Ma | y 2016 | Reason for licensing inspection | | Monit | toring |
| Complaints 2015-16 | | Quantity | | Complaints 2015-16 | | 6 Quantity | |
| Number of licensing complaints | | (| Number substantiated licensing complaints | | plaints | 0 | |
| Incidents 2015-16 | Total Number | Per 100 beds | BC Avg / 100 beds | | Total Number | Per 100 beds | BC Avg / 100 beds |
| Disease outbreak or occurrence | 0 | 0.0 | 0.7 | Medication error with adverse event | 0 | 0.0 | 0.2 |
| Abuse/neglect | 0 | 0.0 | 1.0 | Missing or wandering person | 0 | 0.0 | 1.6 |
| Fall with injury/Adverse event | 1 | 5.0 | 11.9 | Other injury | 0 | 0.0 | 1.6 |
| Food or other poisoning | 0 | 0.0 | 0.1 | Aggression between persons in care | 0 | 0.0 | 1.5 |

Source: Health Authority

| Care Services & Quality (Oct 1, 2015-Sept 30, 2016) | Facility | BC Avg |
|---|----------|--------|
| % of residents receiving physical therapy | 58.9% | 13.2% |
| % of residents receiving recreation therapy | 5.5% | 27.9% |
| % of residents receiving occupational therapy | 0.0%* | 7.6% |
| % of residents diagnosed with depression | 39.8% | 23.9% |
| % of residents receiving depression medication | 42.6% | 47.8% |
| Taken antipsychotics without a diagnosis of psychosis | 19.7% | 26.9% |
| Daily physical restraints | 0.0%* | 9.1% |

Source: Canadian Institute for Health Information; * Zero indicates service is either not provided, or facility is not reporting data.

| Facility Fees for Extra Services | | | | | |
|------------------------------------|----------|-----------------------------------|----------|--|--|
| Service | Included | Service | Included | | |
| Personal cable monthly service | No | Personal internet monthly service | Yes | | |
| Personal telephone monthly service | Yes | Other fees | | | |

Source: Facility

Link to web page

https://www.interiorhealth.ca/FindUs/_layouts/FindUs/service.aspx?svcloc=Victorian%20Community%20 Health%20Centre%20of%20Kaslo



See the residential care survey results for this facility – https://surveybcseniors.org/carehomeresults/villa-carital-vcha/

| Facility | Villa Carital | | | | | |
|----------------------------------|---------------------------------|--|---|--|--|--|
| Health authority | Vancouver Coastal | Regulation/ Legislation | Community Care & Assisted Living Act | | | |
| Street address | 3050 Penticton St | Accredited | | | | |
| City/postal code | Vancouver, BC V5M 4W2 | (Expiry date) | No | | | |
| Phone number | (604) 434-0995 | Accreditation status | N/A | | | |
| Operator (name) | Carital Continuing Care Society | Contact for complaints | Administrator / Director of Care | | | |
| Opened | 1996 | | | | | |
| Councils | Separate & Combined Resident | Phone number of complaint contact | (604) 412-5104 / (604) 412-5109 | | | |
| | & Family Councils | C | Italian, English, Tagalog, Spanish, | | | |
| Meetings held | Regular Schedule | Current language(s) spoken by staff | Punjabi, German, Mandarin, Cantonese | | | |
| Food services provided by: | Outside Contractor | Visitor parking (cost) | Yes (no fee) | | | |
| Food prepared and cooked on site | Yes | Personal spending account (comfort fund) | No | | | |

| Funding | |
|--|------|
| Funded nursing care hours per resident per day | 3.28 |
| Funded Allied Health hours per resident per day | 0.36 |
| Total 2015/16 funded direct care hours per resident per day | 3.64 |

Source: Health Authority

| Beds & Rooms | | | | | | | |
|---|----------|----------------------|----------|--|--|--|--|
| Beds* | Quantity | Room Configuration** | Quantity | | | | |
| Private beds (not publicly funded) | 4 | Private rooms | 60 | | | | |
| Publicly funded beds (short- and long-term) | 76 | Semi-private rooms | 12 | | | | |
| Total beds | 80 | Multi-person rooms | 0 | | | | |

Villa Carital QUICK FACTS continued

| Licensing (as of Dec 7, 2016) | | | | | | | | |
|-----------------------------------|--------------------------------|-----------------|----------------------|---|-----------------|-----------------|----------------------|--|
| Date of last licensing inspection | | 04 No | v 2016 | Reason for licensing inspection | | Routine | | |
| Complaints 2015-16 Quanti | | ntity | Complaints 2015-16 | | Quantity | | | |
| Number of licensing complaints | lumber of licensing complaints | | 1 | Number substantiated licensing complaints | | 0 | | |
| Incidents 2015-16 | Total Number | Per 100 beds | BC Avg / 100 beds | | Total Number | Per 100 beds | BC Avg / 100 beds | |
| Disease outbreak or occurrence | 0 | 0.0 | 0.7 | Medication error with adverse event | 0 | 0.0 | 0.2 | |
| Abuse/neglect | 0 | 0.0 | 1.0 | Missing or wandering person | 0 | 0.0 | 1.6 | |
| Fall with injury/Adverse event | 10 | 12.5 | 11.9 | Other injury | 1 | 1.3 | 1.6 | |
| Food or other poisoning | 0 | 0.0 | 0.1 | Aggression between persons in care | 2 | 2.5 | 1.5 | |

Source: Health Authority

| Care Services & Quality (Oct 1, 2015-Sept 30, 2016) | Facility | BC Avg |
|---|----------|--------|
| % of residents receiving physical therapy | 11.2% | 13.2% |
| % of residents receiving recreation therapy | 86.3% | 27.9% |
| % of residents receiving occupational therapy | 0.0%* | 7.6% |
| % of residents diagnosed with depression | 63.9% | 23.9% |
| % of residents receiving depression medication | 70.4% | 47.8% |
| Taken antipsychotics without a diagnosis of psychosis | 42.5% | 26.9% |
| Daily physical restraints | 3.4% | 9.1% |

Source: Canadian Institute for Health Information; * Zero indicates service is either not provided, or facility is not reporting data.

| Facility Fees for Extra Services | | | | | | | |
|------------------------------------|----------|-----------------------------------|-----|--|--|--|--|
| Service | Included | | | | | | |
| Personal cable monthly service | No | Personal internet monthly service | Yes | | | | |
| Personal telephone monthly service | No | Other fees | | | | | |

Source: Facility

Link to web page

http://www.vch.ca/locations-and-services/find-health-services/residential-care/vancouver-residential-care/villa-carital/

http://www.villacarital.com/

Separate Resident & Family

Regular Schedule

Operator

Yes

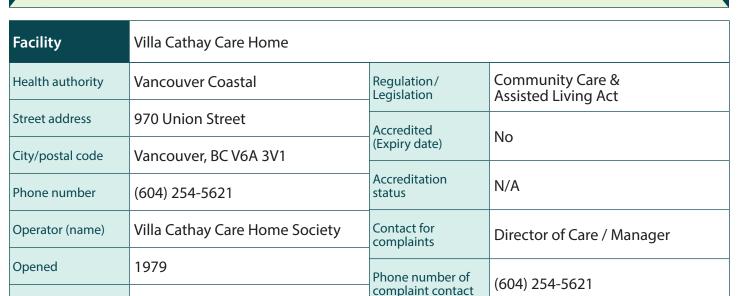
Villa Cathay Care Home QUICK FACTS as of January 2017

English, Cantonese, Mandarin

Yes (no fee)

Yes

See the residential care survey results for this facility – https://surveybcseniors.org/carehomeresults/villa-cathay-care-home-vcha/



Current language(s)

Visitor parking (cost)

Personal spending

(comfort fund)

account

spoken by staff

| Funding | |
|--|------|
| Funded nursing care hours per resident per day | 2.44 |
| Funded Allied Health hours per resident per day | 0.15 |
| Total 2015/16 funded direct care hours per resident per day | 2.59 |

Source: Health Authority

Councils

Meetings held

Food services

provided by:

cooked on site

Food prepared and

| Beds & Rooms | | | | | | |
|---|----------|----------------------|----------|--|--|--|
| Beds* | Quantity | Room Configuration** | Quantity | | | |
| Private beds (not publicly funded) | 4 | Private rooms | 112 | | | |
| Publicly funded beds (short- and long-term) | 150 | Semi-private rooms | 19 | | | |
| Total beds | 154 | Multi-person rooms | 0 | | | |

Villa Cathay QUICK FACTS continued

| Licensing (as of Dec 7, 2016) | | | | | | | | |
|-----------------------------------|------------------|-----------------|----------------------|---|-----------------|-----------------------|----------------------|--|
| Date of last licensing inspection | | 02 Dec 2016 | | Reason for licensing inspection | | Routine | | |
| Complaints 2 | 2015-16 Quantity | | ntity | Complaints 2 | 015-16 | Quantity | | |
| Number of licensing complaints | | | not lable | Number substantiated licensing complaints | | Info not available | | |
| Incidents 2015-16 | Total Number | Per 100 beds | BC Avg / 100 beds | | Total Number | Per 100 beds | BC Avg / 100 beds | |
| Disease outbreak or occurrence | 0 | 0.0 | 0.7 | Medication error with adverse event | 0 | 0.0 | 0.2 | |
| Abuse/neglect | 0 | 0.0 | 1.0 | Missing or wandering person | 0 | 0.0 | 1.6 | |
| Fall with injury/Adverse event | 14 | 9.1 | 11.9 | Other injury | 0 | 0.0 | 1.6 | |
| Food or other poisoning | 0 | 0.0 | 0.1 | Aggression between persons in care | 0 | 0.0 | 1.5 | |

Source: Health Authority

| Care Services & Quality (Oct 1, 2015-Sept 30, 2016) | Facility | BC Avg |
|---|----------|--------|
| % of residents receiving physical therapy | 0.2% | 13.2% |
| % of residents receiving recreation therapy | 1.4% | 27.9% |
| % of residents receiving occupational therapy | 0.0%* | 7.6% |
| % of residents diagnosed with depression | 18.0% | 23.9% |
| % of residents receiving depression medication | 22.5% | 47.8% |
| Taken antipsychotics without a diagnosis of psychosis | 19.8% | 26.9% |
| Daily physical restraints | 12.2% | 9.1% |

Source: Canadian Institute for Health Information; * Zero indicates service is either not provided, or facility is not reporting data.

| Facility Fees for Extra Services | | | | | | | |
|------------------------------------|----|-----------------------------------|----|--|--|--|--|
| Service Included Service Ir | | | | | | | |
| Personal cable monthly service | No | Personal internet monthly service | No | | | | |
| Personal telephone monthly service | No | Other fees | | | | | |

Source: Facility

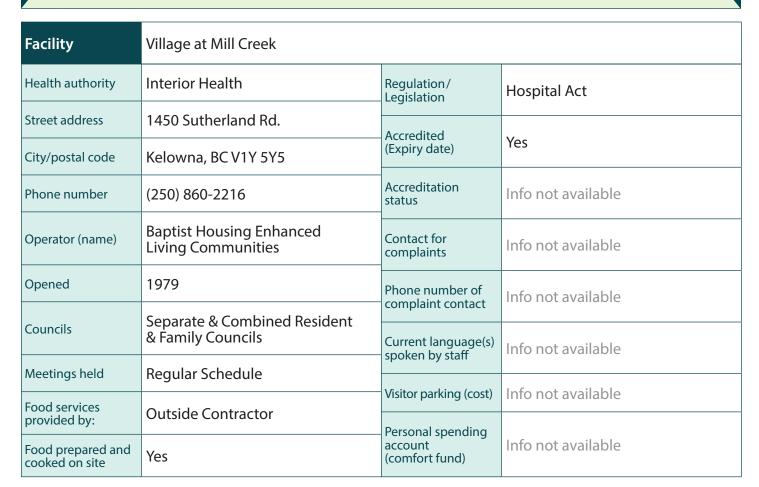
Link to web page

http://www.vch.ca/locations-and-services/find-health-services/residential-care/vancouver-residential

http://www.villacathay.ca/



See the residential care survey results for this facility – https://surveybcseniors.org/carehomeresults/village-at-mill-creek-iha/



| Funding | |
|--|------|
| Funded nursing care hours per resident per day | 2.80 |
| Funded Allied Health hours per resident per day | 0.35 |
| Total 2015/16 funded direct care hours per resident per day | 3.15 |

Source: Health Authority

| Beds & Rooms | | | | | | |
|---|----------|----------------------|----------|--|--|--|
| Beds* | Quantity | Room Configuration** | Quantity | | | |
| Private beds (not publicly funded) | 0 | Private rooms | 96 | | | |
| Publicly funded beds (short- and long-term) | 82 | Semi-private rooms | 0 | | | |
| Total beds | 82 | Multi-person rooms | 0 | | | |

Village at Mill Creek QUICK FACTS continued

| Licensing (as of Dec 7, 2016) | | | | | | | | |
|-----------------------------------|-----------------|-----------------|----------------------|---|-----------------|-----------------|----------------------|--|
| Date of last licensing inspection | | 09 Mar 2015 | | Reason for licensing inspection | | Monitoring | | |
| Complaints 2015-16 | | Quantity | | Complaints 2 | 2015-16 | | ntity | |
| Number of licensing complaints | | 0 | | Number substantiated licensing complaints | | 0 | | |
| Incidents 2015-16 | Total Number | Per 100 beds | BC Avg / 100 beds | | Total Number | Per 100 beds | BC Avg / 100 beds | |
| Disease outbreak or occurrence | 1 | 1.2 | 0.7 | Medication error with adverse event | 0 | 0.0 | 0.2 | |
| Abuse/neglect | 0 | 0.0 | 1.0 | Missing or wandering person | 2 | 2.4 | 1.6 | |
| Fall with injury/Adverse event | 11 | 13.4 | 11.9 | Other injury | 3 | 3.7 | 1.6 | |
| Food or other poisoning | 0 | 0.0 | 0.1 | Aggression between persons in care | 0 | 0.0 | 1.5 | |

Source: Health Authority

| Care Services & Quality (Oct 1, 2015-Sept 30, 2016) | Facility | BC Avg |
|---|----------|--------|
| % of residents receiving physical therapy | 29.9% | 13.2% |
| % of residents receiving recreation therapy | 67.4% | 27.9% |
| % of residents receiving occupational therapy | 0.0%* | 7.6% |
| % of residents diagnosed with depression | 33.3% | 23.9% |
| % of residents receiving depression medication | 32.0% | 47.8% |
| Taken antipsychotics without a diagnosis of psychosis | 46.3% | 26.9% |
| Daily physical restraints | 0.0%* | 9.1% |

Source: Canadian Institute for Health Information; * Zero indicates service is either not provided, or facility is not reporting data.

| Facility Fees for Extra Services | | | | | | |
|------------------------------------|----------|-----------------------------------|----------|--|--|--|
| Service | Included | Service | Included | | | |
| Personal cable monthly service | No | Personal internet monthly service | Yes | | | |
| Personal telephone monthly service | No | Other fees | | | | |

Source: Facility

Link to web page

https://www.interiorhealth.ca/FindUs/_layouts/FindUs/service.aspx?svcloc=Village%20at%20Mill%20Creek http://www.baptisthousing.org/

Village at Smith Creek QUICK FACTS as of January 2017

English, French, Spanish, German

Yes (no fee)

Yes

See the residential care survey results for this facility – https://surveybcseniors.org/carehomeresults/village-at-smith-creek-iha/



Current language(s)

Visitor parking (cost)

Personal spending

(comfort fund)

account

spoken by staff

| Funding | |
|--|------|
| Funded nursing care hours per resident per day | 2.80 |
| Funded Allied Health hours per resident per day | 0.35 |
| Total 2015/16 funded direct care hours per resident per day | 3.15 |

Source: Health Authority

Meetings held

Food services

provided by:

cooked on site

Food prepared and

Regular Schedule

Outside Contractor

Yes

| Beds & Rooms | | | | | | |
|---|----------|----------------------|----------|--|--|--|
| Beds* | Quantity | Room Configuration** | Quantity | | | |
| Private beds (not publicly funded) | 1 | Private rooms | 130 | | | |
| Publicly funded beds (short- and long-term) | 138 | Semi-private rooms | 8 | | | |
| Total beds | 139 | Multi-person rooms | 0 | | | |

Village at Smith Creek QUICK FACTS continued

| Licensing (as of Dec 7, 2016) | | | | | | | |
|-----------------------------------|-----------------|-----------------|----------------------|---|-----------------|-----------------|----------------------|
| Date of last licensing inspection | | 17 Sep 2015 | | Reason for licensing inspection | | Monitoring | |
| Complaints 2 | 015-16 | Qua | ntity | Complaints 2 | 015-16 | Qua | ntity |
| Number of licensing complaints | | (|) | Number substantiated licensing complaints | | 0 | |
| Incidents 2015-16 | Total Number | Per 100 beds | BC Avg / 100 beds | | Total Number | Per 100 beds | BC Avg / 100 beds |
| Disease outbreak or occurrence | 0 | 0.0 | 0.7 | Medication error with adverse event | 0 | 0.0 | 0.2 |
| Abuse/neglect | 0 | 0.0 | 1.0 | Missing or wandering person | 6 | 4.3 | 1.6 |
| Fall with injury/Adverse event | 16 | 11.5 | 11.9 | Other injury | 4 | 2.9 | 1.6 |
| Food or other poisoning | 0 | 0.0 | 0.1 | Aggression between persons in care | 0 | 0.0 | 1.5 |

Source: Health Authority

| Care Services & Quality (Oct 1, 2015-Sept 30, 2016) | Facility | BC Avg |
|---|----------|--------|
| % of residents receiving physical therapy | 19.4% | 13.2% |
| % of residents receiving recreation therapy | 43.1% | 27.9% |
| % of residents receiving occupational therapy | 0.0%* | 7.6% |
| % of residents diagnosed with depression | 25.8% | 23.9% |
| % of residents receiving depression medication | 59.5% | 47.8% |
| Taken antipsychotics without a diagnosis of psychosis | 28.7% | 26.9% |
| Daily physical restraints | 5.0% | 9.1% |

Source: Canadian Institute for Health Information; * Zero indicates service is either not provided, or facility is not reporting data.

| Facility Fees for Extra Services | | | | | | | |
|------------------------------------|----------|-----------------------------------|----------|--|--|--|--|
| Service | Included | Service | Included | | | | |
| Personal cable monthly service | No | Personal internet monthly service | No | | | | |
| Personal telephone monthly service | No | Other fees | | | | | |

Source: Facility

Link to web page

 $https://www.interiorhealth.ca/FindUs/_layouts/FindUs/service.aspx?svcloc=Village\%20at\%20Smith\%20Creek \\ http://www.baptisthousing.org/$



See the residential care survey results for this facility – https://surveybcseniors.org/carehomeresults/village-by-the-station-iha/



| Funding | |
|--|------|
| Funded nursing care hours per resident per day | 2.80 |
| Funded Allied Health hours per resident per day | 0.35 |
| Total 2015/16 funded direct care hours per resident per day | 3.15 |

Source: Health Authority

| Beds & Rooms | | | | | | | |
|---|----------|----------------------|----------|--|--|--|--|
| Beds* | Quantity | Room Configuration** | Quantity | | | | |
| Private beds (not publicly funded) | 0 | Private rooms | 133 | | | | |
| Publicly funded beds (short- and long-term) | 100 | Semi-private rooms | 4 | | | | |
| Total beds | 100 | Multi-person rooms | 0 | | | | |

Village by the Station QUICK FACTS continued

| Licensing (as of Dec 7, 2016) | | | | | | | |
|-----------------------------------|-----------------|-----------------|----------------------|---|-----------------|-----------------|----------------------|
| Date of last licensing inspection | | 21 Oc | t 2016 | Reason for licensing inspection | | Monit | toring |
| Complaints 2 | 015-16 | Qua | ntity | Complaints 2 | 015-16 | Qua | ntity |
| Number of licensing complaints | | 2 | 8 | Number substantiated licensing complaints | | 14 | |
| Incidents 2015-16 | Total Number | Per 100 beds | BC Avg / 100 beds | | Total Number | Per 100 beds | BC Avg / 100 beds |
| Disease outbreak or occurrence | 1 | 1.0 | 0.7 | Medication error with adverse event | 0 | 0.0 | 0.2 |
| Abuse/neglect | 2 | 2.0 | 1.0 | Missing or wandering person | 1 | 1.0 | 1.6 |
| Fall with injury/Adverse event | 13 | 13.0 | 11.9 | Other injury | 5 | 5.0 | 1.6 |
| Food or other poisoning | 0 | 0.0 | 0.1 | Aggression between persons in care | 2 | 2.0 | 1.5 |

Source: Health Authority

| Care Services & Quality (Oct 1, 2015-Sept 30, 2016) | Facility | BC Avg |
|---|----------|--------|
| % of residents receiving physical therapy | 22.2% | 13.2% |
| % of residents receiving recreation therapy | 8.3% | 27.9% |
| % of residents receiving occupational therapy | 17.6% | 7.6% |
| % of residents diagnosed with depression | 28.8% | 23.9% |
| % of residents receiving depression medication | 35.6% | 47.8% |
| Taken antipsychotics without a diagnosis of psychosis | 33.8% | 26.9% |
| Daily physical restraints | 12.5% | 9.1% |

Source: Canadian Institute for Health Information

| Facility Fees for Extra Services | | | | | | |
|------------------------------------|----------|-----------------------------------|----------|--|--|--|
| Service | Included | Service | Included | | | |
| Personal cable monthly service | No | Personal internet monthly service | No | | | |
| Personal telephone monthly service | No | Other fees | | | | |

Source: Facility

Link to web page

 $https://www.interiorhealth.ca/FindUs/_layouts/FindUs/service.aspx?svcloc=Village\%20by\%20the\%20Station \\ https://gss.org/$



Waverly-Grosvenor House Ventures QUICK FACTS as of January 2017

See the residential care survey results for this facility – https://surveybcseniors.org/carehomeresults/waverly-grosvenor-house-ventures-fha/



| Funding | |
|--|------|
| Funded nursing care hours per resident per day | 2.27 |
| Funded Allied Health hours per resident per day | 0.25 |
| Total 2015/16 funded direct care hours per resident per day | 2.52 |

Source: Health Authority

| Beds & Rooms | | | | | |
|---|----------|----------------------|----------|--|--|
| Beds* | Quantity | Room Configuration** | Quantity | | |
| Private beds (not publicly funded) | 38 | Private rooms | 52 | | |
| Publicly funded beds (short- and long-term) | 37 | Semi-private rooms | 1 | | |
| Total beds | 75 | Multi-person rooms | 0 | | |

Waverly-Grosvenor House Ventures QUICK FACTS continued

| Licensing (as of Dec 7, 2016) | | | | | | | |
|-----------------------------------|-----------------|-----------------|----------------------|---|-----------------|-----------------|----------------------|
| Date of last licensing inspection | | 19 Oct 2015 | | Reason for licensing inspection | | Routine | |
| Complaints 2 | 015-16 | Quantity | | Complaints 2 | 015-16 | Quantity | |
| Number of licensing complaints | | (|) | Number substantiated licensing complaints | | 0 | |
| Incidents 2015-16 | Total Number | Per 100 beds | BC Avg / 100 beds | | Total Number | Per 100 beds | BC Avg / 100 beds |
| Disease outbreak or occurrence | 0 | 0.0 | 0.7 | Medication error with adverse event | 0 | 0.0 | 0.2 |
| Abuse/neglect | 0 | 0.0 | 1.0 | Missing or wandering person | 0 | 0.0 | 1.6 |
| Fall with injury/Adverse event | 5 | 6.7 | 11.9 | Other injury | 1 | 1.3 | 1.6 |
| Food or other poisoning | 1 | 1.3 | 0.1 | Aggression between persons in care | 5 | 6.7 | 1.5 |

Source: Health Authority

| Care Services & Quality (Oct 1, 2015-Sept 30, 2016) | Facility | BC Avg |
|---|----------|--------|
| % of residents receiving physical therapy | 6.1% | 13.2% |
| % of residents receiving recreation therapy | 12.9% | 27.9% |
| % of residents receiving occupational therapy | 0.0%* | 7.6% |
| % of residents diagnosed with depression | 20.4% | 23.9% |
| % of residents receiving depression medication | 47.7% | 47.8% |
| Taken antipsychotics without a diagnosis of psychosis | 17.5% | 26.9% |
| Daily physical restraints | 24.8% | 9.1% |

Source: Canadian Institute for Health Information; * Zero indicates service is either not provided, or facility is not reporting data.

| Facility Fees for Extra Services | | | | | |
|------------------------------------|----------|-----------------------------------|----------|--|--|
| Service | Included | Service | Included | | |
| Personal cable monthly service | Yes | Personal internet monthly service | No | | |
| Personal telephone monthly service | No | Other fees | | | |

Source: Facility

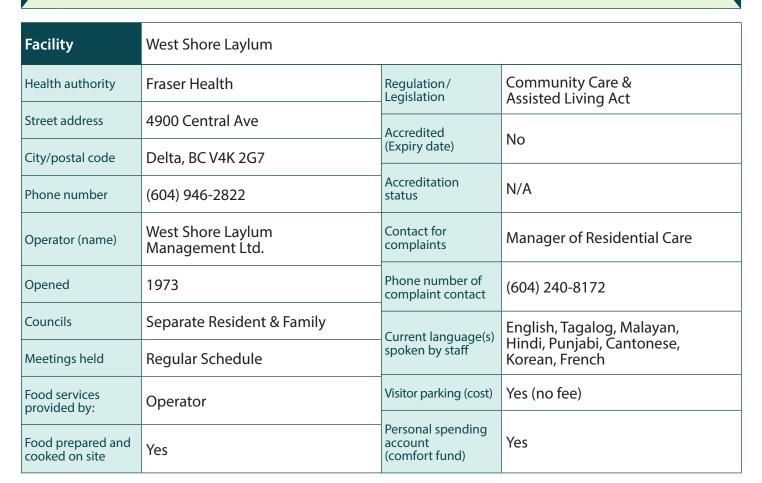
Link to web page

http://www.fraserhealth.ca/find-us/residential-care-facilities/residential-care---chilliwack, -agassiz/waverly-seniors-village

http://www.retirementconcepts.com/



See the residential care survey results for this facility – https://surveybcseniors.org/carehomeresults/west-shore-laylum-fha/



| Funding | |
|--|------|
| Funded nursing care hours per resident per day | 2.34 |
| Funded Allied Health hours per resident per day | 0.29 |
| Total 2015/16 funded direct care hours per resident per day | 2.63 |

Source: Health Authority

| Beds & Rooms | | | | | |
|---|----------|----------------------|----------|--|--|
| Beds* | Quantity | Room Configuration** | Quantity | | |
| Private beds (not publicly funded) | 0 | Private rooms | 45 | | |
| Publicly funded beds (short- and long-term) | 55 | Semi-private rooms | 5 | | |
| Total beds | 55 | Multi-person rooms | 0 | | |

West Shore Laylum QUICK FACTS continued

| Licensing (as of Dec 7, 2016) | | | | | | | |
|-----------------------------------|--|-----------------|---|-------------------------------------|-----------------|-----------------|----------------------|
| Date of last licensing inspection | | 02 Ma | 02 Mar 2016 Reason for licensing inspection | | | Routine | |
| Complaints 2015-16 | | Qua | ntity | Complaints 2015-16 | | Quantity | |
| Number of licensing complaints | umber of licensing complaints 0 Number substantiated licensing | | Number substantiated licensing com | plaints | (|) | |
| Incidents 2015-16 | Total Number | Per 100 beds | BC Avg / 100 beds | | Total Number | Per 100 beds | BC Avg / 100 beds |
| Disease outbreak or occurrence | 1 | 1.8 | 0.7 | Medication error with adverse event | 0 | 0.0 | 0.2 |
| Abuse/neglect | 0 | 0.0 | 1.0 | Missing or wandering person | 1 | 1.8 | 1.6 |
| Fall with injury/Adverse event | 5 | 9.1 | 11.9 | Other injury | 0 | 0.0 | 1.6 |
| Food or other poisoning | 0 | 0.0 | 0.1 | Aggression between persons in care | 4 | 7.3 | 1.5 |

Source: Health Authority

| Care Services & Quality (Oct 1, 2015-Sept 30, 2016) | Facility | BC Avg |
|---|----------|--------|
| % of residents receiving physical therapy | 27.5% | 13.2% |
| % of residents receiving recreation therapy | 54.6% | 27.9% |
| % of residents receiving occupational therapy | 0.0%* | 7.6% |
| % of residents diagnosed with depression | 38.7% | 23.9% |
| % of residents receiving depression medication | 60.2% | 47.8% |
| Taken antipsychotics without a diagnosis of psychosis | 15.6% | 26.9% |
| Daily physical restraints | 9.4% | 9.1% |

Source: Canadian Institute for Health Information; * Zero indicates service is either not provided, or facility is not reporting data.

| Facility Fees for Extra Services | | | | | |
|------------------------------------|----------|-----------------------------------|----------|--|--|
| Service | Included | Service | Included | | |
| Personal cable monthly service | No | Personal internet monthly service | No | | |
| Personal telephone monthly service | No | Other fees | | | |

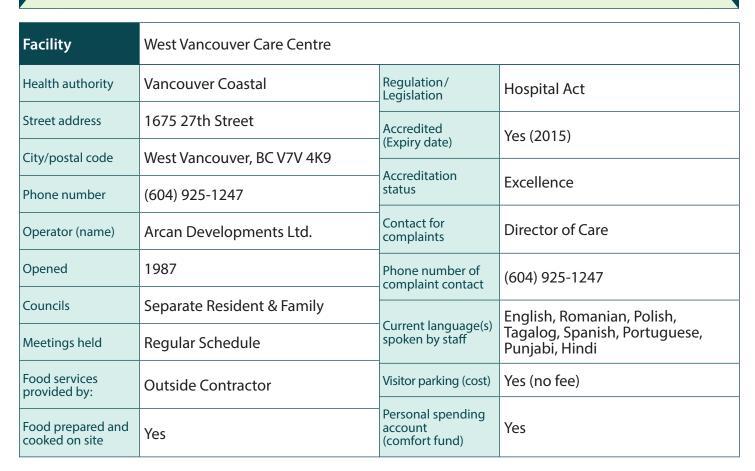
Source: Facility

Link to web page

http://www.fraserhealth.ca/find-us/residential-care-facilities/residential-care---delta/west-shore-laylum

West Vancouver Care Centre QUICK FACTS as of January 2017

See the residential care survey results for this facility – https://surveybcseniors.org/carehomeresults/west-vancouver-care-centre-vcha/



| Funding | |
|--|------|
| Funded nursing care hours per resident per day | 2.18 |
| Funded Allied Health hours per resident per day | 0.13 |
| Total 2015/16 funded direct care hours per resident per day | 2.31 |

Source: Health Authority

| Beds & Rooms | | | | | |
|---|----------|----------------------|----------|--|--|
| Beds* | Quantity | Room Configuration** | Quantity | | |
| Private beds (not publicly funded) | 2 | Private rooms | 23 | | |
| Publicly funded beds (short- and long-term) | 79 | Semi-private rooms | 16 | | |
| Total beds | 81 | Multi-person rooms | 7 | | |

West Vancouver Care Centre QUICK FACTS continued

| Licensing (as of Dec 7, 2016) | | | | | | | | |
|-----------------------------------|-----------------|-----------------------|----------------------|---|-----------------|-----------------------|----------------------|--|
| Date of last licensing inspection | | 20 Jul 2015 | | Reason for licensing inspection | | Routine | | |
| Complaints 2 | 015-16 | Quantity | | Complaints 2 | 015-16 | Qua | ntity | |
| Number of licensing complaints | | Info not available | | Number substantiated licensing complaints | | Info not available | | |
| Incidents 2015-16 | Total Number | Per 100 beds | BC Avg / 100 beds | | Total Number | Per 100 beds | BC Avg / 100 beds | |
| Disease outbreak or occurrence | 0 | 0.0 | 0.7 | Medication error with adverse event | 0 | 0.0 | 0.2 | |
| Abuse/neglect | 0 | 0.0 | 1.0 | Missing or wandering person | 1 | 1.2 | 1.6 | |
| Fall with injury/Adverse event | 3 | 3.7 | 11.9 | Other injury | 0 | 0.0 | 1.6 | |
| Food or other poisoning | 0 | 0.0 | 0.1 | Aggression between persons in care | 0 | 0.0 | 1.5 | |

Source: Health Authority

| Care Services & Quality (Oct 1, 2015-Sept 30, 2016) | Facility | BC Avg |
|---|----------|--------|
| % of residents receiving physical therapy | 32.7% | 13.2% |
| % of residents receiving recreation therapy | 0.0%* | 27.9% |
| % of residents receiving occupational therapy | 0.3% | 7.6% |
| % of residents diagnosed with depression | 24.0% | 23.9% |
| % of residents receiving depression medication | 49.5% | 47.8% |
| Taken antipsychotics without a diagnosis of psychosis | 28.1% | 26.9% |
| Daily physical restraints | 4.6% | 9.1% |

Source: Canadian Institute for Health Information; * Zero indicates service is either not provided, or facility is not reporting data.

| Facility Fees for Extra Services | | | | | | | |
|------------------------------------|----------|-----------------------------------|----------|--|--|--|--|
| Service | Included | Service | Included | | | | |
| Personal cable monthly service | No | Personal internet monthly service | Yes | | | | |
| Personal telephone monthly service | No | Other fees | | | | | |

Source: Facility

Link to web page

http://www.vch.ca/locations-and-services/find-health-services/residential-care/north-and-west-vancouver-residential-care/west-vancouver-care-centre/



See the residential care survey results for this facility – https://surveybcseniors.org/carehomeresults/westhaven-island/



| Funding | |
|--|------|
| Funded nursing care hours per resident per day | 3.04 |
| Funded Allied Health hours per resident per day | 0.29 |
| Total 2015/16 funded direct care hours per resident per day | 3.33 |

Source: Health Authority

| Beds & Rooms | | | | | | |
|---|----------|----------------------|----------|--|--|--|
| Beds* | Quantity | Room Configuration** | Quantity | | | |
| Private beds (not publicly funded) | 0 | Private rooms | 32 | | | |
| Publicly funded beds (short- and long-term) | 32 | Semi-private rooms | 0 | | | |
| Total beds | 32 | Multi-person rooms | 0 | | | |

Westhaven QUICK FACTS continued

| Licensing (as of Dec 7, 2016) | | | | | | | |
|-------------------------------|-----------------------|---------------------------------|-----------------------|--|--|--|--|
| Date of last inspection | 30 May 2016 | Reason for inspection | Follow-up | | | | |
| Incidents 2015-16 | Quantity | | | | | | |
| Serious adverse events | 0 | | | | | | |
| Complaints 2015-16 | Quantity | Complaints 2015-16 | Quantity | | | | |
| Number of complaints | Info not available | Number substantiated complaints | Info not available | | | | |

Source: Health Authority

| Care Services & Quality (Oct 1, 2015-Sept 30, 2016) | Facility | BC Avg |
|---|----------|--------|
| % of residents receiving physical therapy | 9.7% | 13.2% |
| % of residents receiving recreation therapy | 10.5% | 27.9% |
| % of residents receiving occupational therapy | 0.0%* | 7.6% |
| % of residents diagnosed with depression | 13.6% | 23.9% |
| % of residents receiving depression medication | 60.7% | 47.8% |
| Taken antipsychotics without a diagnosis of psychosis | 23.4% | 26.9% |
| Daily physical restraints | 4.4% | 9.1% |

Source: Canadian Institute for Health Information; * Zero indicates service is either not provided, or facility is not reporting data.

| Facility Fees for Extra Services | | | | | | | |
|------------------------------------|----------|-----------------------------------|------------------------|--|--|--|--|
| Service | Included | Service | Included | | | | |
| Personal cable monthly service | No | Personal internet monthly service | No | | | | |
| Personal telephone monthly service | No | Other fees | Clothing labelling fee | | | | |

Source: Facility

Link to web page

http://www.viha.ca/hcc/residential/locations/westhaven.htm



Westview Extended Care – Penticton Regional Hospital QUICK FACTS

as of January 2017

See the residential care survey results for this facility – https://surveybcseniors.org/carehomeresults/westview-extended-care-penticton-regional-hospital-iha/

| Facility | Westview Extended Care – Penticton Regional Hospital | | | | | |
|----------------------------------|--|--|--|--|--|--|
| Health authority | Interior Health | Regulation/ Legislation | Hospital Act | | | |
| Street address | 550 Carmi Ave | Accredited | V (5 2015) | | | |
| City/postal code | Penticton, BC V2A 3G6 | (Expiry date) | Yes (Sep 2015) | | | |
| Phone number | 250-492-4000 | Accreditation status | Commendation | | | |
| Operator (name) | Interior Health | Contact for complaints | Resident Care Coordinator / Manager | | | |
| Opened | 1980 | Phone number of | (250) 492-4000 ext 2206 / | | | |
| Councils | Separate & Combined Resident | complaint contact | (250) 492-4000 ext 2676 | | | |
| Councils | & Family Councils | Current language(s) | Portuguese, Filipino, Punjabi, Hindi, German, Bengali, Russian, French | | | |
| Meetings held | Regular Schedule | spoken by staff | | | | |
| Food services provided by: | Operator | Visitor parking (cost) | Yes (no fee) | | | |
| Food prepared and cooked on site | No | Personal spending account (comfort fund) | Yes | | | |

| Funding | |
|--|------|
| Funded nursing care hours per resident per day | 2.85 |
| Funded Allied Health hours per resident per day | 0.33 |
| Total 2015/16 funded direct care hours per resident per day | 3.18 |

Source: Health Authority

| Beds & Rooms | | | | | | |
|---|----------|----------------------|----------|--|--|--|
| Beds* | Quantity | Room Configuration** | Quantity | | | |
| Private beds (not publicly funded) | 0 | Private rooms | 10 | | | |
| Publicly funded beds (short- and long-term) | 102 | Semi-private rooms | 10 | | | |
| Total beds | 102 | Multi-person rooms | 18 | | | |

Westview Extended Care – Penticton Regional Hospital QUICK FACTS continued

| Licensing (as of Dec 7, 2016) | | | | | | | | |
|-----------------------------------|-----------------|-----------------|----------------------|---|-----------------|-----------------|----------------------|--|
| Date of last licensing inspection | | 10 Feb 2016 | | Reason for licensing inspection | | Monitoring | | |
| Complaints 2015-16 Quantity | | ntity | Complaints 2 | 015-16 | 015-16 Quantity | | | |
| Number of licensing complaints | | 0 | | Number substantiated licensing complaints | | 2 | | |
| Incidents 2015-16 | Total Number | Per 100 beds | BC Avg / 100 beds | | Total Number | Per 100 beds | BC Avg / 100 beds | |
| Disease outbreak or occurrence | 3 | 2.9 | 0.7 | Medication error with adverse event | 1 | 1.0 | 0.2 | |
| Abuse/neglect | 0 | 0.0 | 1.0 | Missing or wandering person | 5 | 4.9 | 1.6 | |
| Fall with injury/Adverse event | 11 | 10.8 | 11.9 | Other injury | 2 | 2.0 | 1.6 | |
| Food or other poisoning | 0 | 0.0 | 0.1 | Aggression between persons in care | 0 | 0.0 | 1.5 | |

Source: Health Authority

| Care Services & Quality (Oct 1, 2015-Sept 30, 2016) | Facility | BC Avg |
|---|----------|--------|
| % of residents receiving physical therapy | 3.7% | 13.2% |
| % of residents receiving recreation therapy | 0.0%* | 27.9% |
| % of residents receiving occupational therapy | 8.6% | 7.6% |
| % of residents diagnosed with depression | 15.8% | 23.9% |
| % of residents receiving depression medication | 42.3% | 47.8% |
| Taken antipsychotics without a diagnosis of psychosis | 47.8% | 26.9% |
| Daily physical restraints | 7.9% | 9.1% |

Source: Canadian Institute for Health Information; * Zero indicates service is either not provided, or facility is not reporting data.

| Facility Fees for Extra Services | | | | | | | |
|------------------------------------|----------|-----------------------------------|----------|--|--|--|--|
| Service | Included | Service | Included | | | | |
| Personal cable monthly service | Yes | Personal internet monthly service | No | | | | |
| Personal telephone monthly service | No | Other fees | | | | | |

Source: Facility

Link to web page

 $https://www.interiorhealth.ca/FindUs/_layouts/FindUs/service.aspx?svcloc=Westview\%20Extended\%20Care$



See the residential care survey results for this facility – https://surveybcseniors.org/carehomeresults/wexford-creek-island/



| Funding | |
|--|-----------------------|
| Funded nursing care hours per resident per day | Info not available |
| Funded Allied Health hours per resident per day | Info not available |
| Total 2015/16 funded direct care hours per resident per day | 3.15 |

Source: Health Authority

| Beds & Rooms | | | | | | |
|---|----------|----------------------|----------|--|--|--|
| Beds* | Quantity | Room Configuration** | Quantity | | | |
| Private beds (not publicly funded) | 0 | Private rooms | 110 | | | |
| Publicly funded beds (short- and long-term) | 110 | Semi-private rooms | 0 | | | |
| Total beds | 110 | Multi-person rooms | 0 | | | |

Wexford Creek QUICK FACTS continued

| Licensing (as of Dec 7, 2016) | | | | | | | |
|-----------------------------------|-----------------|-----------------|----------------------|---|-----------------|-----------------|----------------------|
| Date of last licensing inspection | | 28 Oct 2016 | | Reason for licensing inspection | | Routine | |
| Complaints 2 | 015-16 | Qua | ntity | Complaints 2015-1 | | Quantity | |
| Number of licensing complaints | | 2 | 2 | Number substantiated licensing complaints | | 0 | |
| Incidents 2015-16 | Total Number | Per 100 beds | BC Avg / 100 beds | | Total Number | Per 100 beds | BC Avg / 100 beds |
| Disease outbreak or occurrence | 0 | 0.0 | 0.7 | Medication error with adverse event | 0 | 0.0 | 0.2 |
| Abuse/neglect | 0 | 0.0 | 1.0 | Missing or wandering person | 2 | 1.8 | 1.6 |
| Fall with injury/Adverse event | 18 | 16.4 | 11.9 | Other injury | 0 | 0.0 | 1.6 |
| Food or other poisoning | 0 | 0.0 | 0.1 | Aggression between persons in care | 1 | 0.9 | 1.5 |

Source: Health Authority

| Care Services & Quality (Oct 1, 2015-Sept 30, 2016) | Facility | BC Avg |
|---|----------|--------|
| % of residents receiving physical therapy | 0.4% | 13.2% |
| % of residents receiving recreation therapy | 15.5% | 27.9% |
| % of residents receiving occupational therapy | 3.8% | 7.6% |
| % of residents diagnosed with depression | 24.1% | 23.9% |
| % of residents receiving depression medication | 47.6% | 47.8% |
| Taken antipsychotics without a diagnosis of psychosis | 23.0% | 26.9% |
| Daily physical restraints | 4.8% | 9.1% |

Source: Canadian Institute for Health Information

| Facility Fees for Extra Services | | | | | | | |
|------------------------------------|----------|-----------------------------------|----------|--|--|--|--|
| Service | Included | Service | Included | | | | |
| Personal cable monthly service | No | Personal internet monthly service | No | | | | |
| Personal telephone monthly service | No | Other fees | | | | | |

Source: Facility

Link to web page

http://www.viha.ca/hcc/residential/locations/wexford_creek.htm

White Rock Seniors Village QUICK FACTS as of January 2017

See the residential care survey results for this facility – https://surveybcseniors.org/carehomeresults/white-rock-seniors-village-fha/



| Facility | White Rock Seniors Village | | | | | |
|----------------------------------|----------------------------|--|---|--|--|--|
| Health authority | Fraser Health | Regulation/ Legislation | Community Care & Assisted Living Act | | | |
| Street address | 15628 Buena Vista | Accredited | Yes | | | |
| City/postal code | White Rock, BC V4B 1Z4 | (Expiry date) | Tes | | | |
| Phone number | (604) 531-2273 | Accreditation status | Info not available | | | |
| Operator (name) | Retirement Concepts | Contact for complaints | Info not available | | | |
| Opened | Info not available | Phone number of | Info not available | | | |
| Councils | Separate Resident & Family | complaint contact | IIIIO IIOt avaliable | | | |
| Meetings held | Regular Schedule | Current language(s) spoken by staff | Info not available | | | |
| Food services provided by: | Operator | Visitor parking (cost) | Info not available | | | |
| Food prepared and cooked on site | Yes | Personal spending account (comfort fund) | Info not available | | | |

| Funding | |
|--|------|
| Funded nursing care hours per resident per day | 2.49 |
| Funded Allied Health hours per resident per day | 0.31 |
| Total 2015/16 funded direct care hours per resident per day | 2.80 |

Source: Health Authority

| Beds & Rooms | | | | | | |
|---|----------|----------------------|----------|--|--|--|
| Beds* | Quantity | Room Configuration** | Quantity | | | |
| Private beds (not publicly funded) | 11 | Private rooms | 59 | | | |
| Publicly funded beds (short- and long-term) | 60 | Semi-private rooms | 6 | | | |
| Total beds | 71 | Multi-person rooms | 0 | | | |

White Rock Seniors Village QUICK FACTS continued

| Licensing (as of Dec 7, 2016) | | | | | | | |
|-----------------------------------|-----------------|-----------------|----------------------|---|-----------------|-----------------|----------------------|
| Date of last licensing inspection | | 24 Aug 2016 | | Reason for licensing inspection | | Follow-up | |
| Complaints 2 | 015-16 | Qua | ntity | Complaints 2 | 015-16 | Qua | ntity |
| Number of licensing complaints | | | 1 | Number substantiated licensing complaints | | 1 | |
| Incidents 2015-16 | Total Number | Per 100 beds | BC Avg / 100 beds | | Total Number | Per 100 beds | BC Avg / 100 beds |
| Disease outbreak or occurrence | 2 | 2.8 | 0.7 | Medication error with adverse event | 0 | 0.0 | 0.2 |
| Abuse/neglect | 1 | 1.4 | 1.0 | Missing or wandering person | 0 | 0.0 | 1.6 |
| Fall with injury/Adverse event | 10 | 14.1 | 11.9 | Other injury | 2 | 2.8 | 1.6 |
| Food or other poisoning | 1 | 1.4 | 0.1 | Aggression between persons in care | 0 | 0.0 | 1.5 |

Source: Health Authority

| Care Services & Quality (Oct 1, 2015-Sept 30, 2016) | Facility | BC Avg |
|---|----------|--------|
| % of residents receiving physical therapy | 34.2% | 13.2% |
| % of residents receiving recreation therapy | 96.0% | 27.9% |
| % of residents receiving occupational therapy | 10.3% | 7.6% |
| % of residents diagnosed with depression | 15.2% | 23.9% |
| % of residents receiving depression medication | 38.3% | 47.8% |
| Taken antipsychotics without a diagnosis of psychosis | 18.6% | 26.9% |
| Daily physical restraints | 11.2% | 9.1% |

Source: Canadian Institute for Health Information

| Facility Fees for Extra Services | | | |
|------------------------------------|----------|-----------------------------------|----------|
| Service | Included | Service | Included |
| Personal cable monthly service | No | Personal internet monthly service | No |
| Personal telephone monthly service | No | Other fees | |

Source: Facility

Link to web page

http://www.fraserhealth.ca/find-us/residential-care-facilities/residential-care---surrey,-white-rock/white-rock-seniors-village

http://www.retirementconcepts.com/locations/white-rock-seniors-village/



Resident survey feedback on this facility – (Facility-level results for facilities with fewer than 10 respondents are not accessible)

| Facility | William Rudd | | | | | | |
|----------------------------------|------------------------------|---|---------------------|--|--|--|--|
| Health authority | Fraser Health | Regulation/ Legislation | Hospital Act | | | | |
| Street address | 95 Blackberry Drive | Accredited | | | | | |
| City/postal code | New Westminster, BC V3L 5S7 | (Expiry date) | Yes (2018) | | | | |
| Phone number | (604) 517-8609 | Accreditation status | Accredited | | | | |
| Operator (name) | Fraser Health | Contact for complaints Phone number of complaint contact | Care Manager | | | | |
| Opened | Info not available | | | | | | |
| Councils | Separate & Combined Resident | | (604) 517-8612 | | | | |
| | & Family Councils | Current language(s) spoken by staff | English, Cantonese, | | | | |
| Meetings held | ings held Regular Schedule | | Tagalog, Punjabi | | | | |
| Food services provided by: | Operator | Visitor parking (cost) | Yes (no fee) | | | | |
| Food prepared and cooked on site | Yes | Personal spending account (comfort fund) | Yes | | | | |

| Funding | | | | | |
|--|------|--|--|--|--|
| Funded nursing care hours per resident per day | 3.26 | | | | |
| Funded Allied Health hours per resident per day | 0.40 | | | | |
| Total 2015/16 funded direct care hours per resident per day | 3.66 | | | | |

Source: Health Authority

| Beds & Rooms | | | | | | |
|---|----------|----------------------|----------|--|--|--|
| Beds* | Quantity | Room Configuration** | Quantity | | | |
| Private beds (not publicly funded) | 0 | Private rooms | 12 | | | |
| Publicly funded beds (short- and long-term) | 12 | Semi-private rooms | 0 | | | |
| Total beds | 12 | Multi-person rooms | 0 | | | |

William Rudd QUICK FACTS continued

| Licensing (as of Dec 7, 2016) | | | | | | | | |
|-----------------------------------|-----------------|-----------------|---|---|-----------------|-----------------|----------------------|--|
| Date of last licensing inspection | | | 14 Apr 2016 Reason for licensing inspection | | | Follow-up | | |
| Complaints 2015-16 | | Quantity | | Complaints 2015-16 | | Quantity | | |
| Number of licensing complaints | | 0 | | Number substantiated licensing complaints | | 0 | | |
| Incidents 2015-16 | Total Number | Per 100 beds | BC Avg / 100 beds | | Total Number | Per 100 beds | BC Avg / 100 beds | |
| Disease outbreak or occurrence | 0 | 0.0 | 0.7 | Medication error with adverse event | 0 | 0.0 | 0.2 | |
| Abuse/neglect | 1 | 8.3 | 1.0 | Missing or wandering person | 0 | 0.0 | 1.6 | |
| Fall with injury/Adverse event | 0 | 0.0 | 11.9 | Other injury | 0 | 0.0 | 1.6 | |
| Food or other poisoning | 0 | 0.0 | 0.1 | Aggression between persons in care | 0 | 0.0 | 1.5 | |

Source: Health Authority

| Care Services & Quality (Oct 1, 2015-Sept 30, 2016) | Facility | BC Avg |
|---|----------|--------|
| % of residents receiving physical therapy | 12.3% | 13.2% |
| % of residents receiving recreation therapy | 12.2% | 27.9% |
| % of residents receiving occupational therapy | 2.1% | 7.6% |
| % of residents diagnosed with depression | 18.3% | 23.9% |
| % of residents receiving depression medication | 51.0% | 47.8% |
| Taken antipsychotics without a diagnosis of psychosis | 9.2% | 26.9% |
| Daily physical restraints | 6.5% | 9.1% |

Source: Canadian Institute for Health Information

| Facility Fees for Extra Services | | | | | | | |
|------------------------------------|----------|-----------------------------------|----------|--|--|--|--|
| Service | Included | Service | Included | | | | |
| Personal cable monthly service | No | Personal internet monthly service | No | | | | |
| Personal telephone monthly service | No | Other fees | | | | | |

Source: Facility

Link to web page

http://www.fraserhealth.ca/find-us/residential-care-facilities/residential-care---new-wesminster/william-rudd-house

Williams Lake Seniors Village QUICK FACTS as of January 2017

See the residential care survey results for this facility – https://surveybcseniors.org/carehomeresults/williams-lake-seniors-village-iha/



| Facility | Williams Lake Seniors Village | | | | | | |
|----------------------------------|---|--|---|--|--|--|--|
| Health authority | Interior Health | | Community Care & Assisted Living Act | | | | |
| Street address | 1455 Western Avenue | - Accredited | | | | | |
| City/postal code | Williams Lake, BC V2G 5N1 | (Expiry date) | Yes (Feb 2018) | | | | |
| Phone number | (250) 305-1131 Accreditation status | | Accredited | | | | |
| Operator (name) | Retirement Concepts Seniors Services Ltd. | Contact for complaints | General Manager | | | | |
| Opened | 2004 | Phone number of | (250) 305-3302 | | | | |
| Councils | Resident & Combined Resident & Family Councils | complaint contact Current language(s) | English, Filipino, Punjabi, | | | | |
| Meetings held | Regular Schedule | spoken by staff | Hindi, French, German | | | | |
| Food services | Operator | Visitor parking (cost) | Yes (no fee) | | | | |
| provided by: | provided by: Operator | | | | | | |
| Food prepared and cooked on site | Yes | account (comfort fund) | Yes | | | | |

| Funding | |
|--|------|
| Funded nursing care hours per resident per day | 2.80 |
| Funded Allied Health hours per resident per day | 0.35 |
| Total 2015/16 funded direct care hours per resident per day | 3.15 |

Source: Health Authority

| Beds & Rooms | | | | | | |
|---|----------|----------------------|----------|--|--|--|
| Beds* | Quantity | Room Configuration** | Quantity | | | |
| Private beds (not publicly funded) | 0 | Private rooms | 113 | | | |
| Publicly funded beds (short- and long-term) | 113 | Semi-private rooms | 0 | | | |
| Total beds | 113 | Multi-person rooms | 0 | | | |

Williams Lake Seniors Village QUICK FACTS continued

| Licensing (as of Dec 7, 2016) | | | | | | | | |
|-----------------------------------|-----------------|-----------------|----------------------|---|-----------------|-----------------|----------------------|--|
| Date of last licensing inspection | | | l 2016 | Reason for licensing inspection | | Monitoring | | |
| Complaints 2015-16 | | Quantity | | Complaints 2015-16 | | Quantity | | |
| Number of licensing complaints | | 0 | | Number substantiated licensing complaints | | 0 | | |
| Incidents 2015-16 | Total Number | Per 100 beds | BC Avg / 100 beds | | Total Number | Per 100 beds | BC Avg / 100 beds | |
| Disease outbreak or occurrence | 1 | 0.9 | 0.7 | Medication error with adverse event | 0 | 0.0 | 0.2 | |
| Abuse/neglect | 2 | 1.8 | 1.0 | Missing or wandering person | 0 | 0.0 | 1.6 | |
| Fall with injury/Adverse event | 30 | 26.5 | 11.9 | Other injury | 2 | 1.8 | 1.6 | |
| Food or other poisoning | 0 | 0.0 | 0.1 | Aggression between persons in care | 0 | 0.0 | 1.5 | |

Source: Health Authority

| Care Services & Quality (Oct 1, 2015-Sept 30, 2016) | Facility | BC Avg |
|---|----------|--------|
| % of residents receiving physical therapy | 0.0%* | 13.2% |
| % of residents receiving recreation therapy | 0.7% | 27.9% |
| % of residents receiving occupational therapy | 0.0%* | 7.6% |
| % of residents diagnosed with depression | 13.5% | 23.9% |
| % of residents receiving depression medication | 51.0% | 47.8% |
| Taken antipsychotics without a diagnosis of psychosis | 14.9% | 26.9% |
| Daily physical restraints | 4.7% | 9.1% |

Source: Canadian Institute for Health Information; * Zero indicates service is either not provided, or facility is not reporting data.

| Facility Fees for Extra Services | | | | | | | |
|------------------------------------|----------|-----------------------------------|----------|--|--|--|--|
| Service | Included | Service | Included | | | | |
| Personal cable monthly service | No | Personal internet monthly service | No | | | | |
| Personal telephone monthly service | No | Other fees | | | | | |

Source: Facility

Link to web page

 $https://www.interiorhealth.ca/FindUs/_layouts/FindUs/service.aspx?svcloc=Williams\%20Lake\%20\\ Seniors\%20Village$

http://www.retirementconcepts.com/locations/williams-lake-seniors-village/



See the residential care survey results for this facility – https://surveybcseniors.org/carehomeresults/willingdon-care-centre-fha/

| Facility | Willingdon Care Centre | | | | | | |
|----------------------------------|----------------------------|--|-----------------------------|--|--|--|--|
| Health authority | Fraser Health | Regulation/ Legislation | Hospital Act | | | | |
| Street address | 4435 Grange St | Accredited | Von (Com 2017) | | | | |
| City/postal code | Burnaby, BC V5H 1P4 | (Expiry date) | Yes (Sep 2017) | | | | |
| Phone number | (604) 433-2455 | Accreditation status | Commendation | | | | |
| Operator (name) | Arnold Bennewith | Contact for complaints | Director of Care | | | | |
| Opened | 1964 | Phone number of | (604) 433-2455 | | | | |
| Councils | Separate Resident & Family | complaint contact | | | | | |
| Meetings held | Regular Schedule | Current language(s) spoken by staff | English, Cantonese, Tagalog | | | | |
| Food services provided by: | Outside Contractor | Visitor parking (cost) | Yes (no fee) | | | | |
| Food prepared and cooked on site | Yes | Personal spending account (comfort fund) | Yes | | | | |

| Funding | |
|--|------|
| Funded nursing care hours per resident per day | 2.47 |
| Funded Allied Health hours per resident per day | 0.31 |
| Total 2015/16 funded direct care hours per resident per day | 2.79 |

Source: Health Authority

| Beds & Rooms | | | | | | | |
|---|----------|----------------------|----------|--|--|--|--|
| Beds* | Quantity | Room Configuration** | Quantity | | | | |
| Private beds (not publicly funded) | 0 | Private rooms | 10 | | | | |
| Publicly funded beds (short- and long-term) | 95 | Semi-private rooms | 23 | | | | |
| Total beds | 95 | Multi-person rooms | 10 | | | | |

Willingdon Care Centre QUICK FACTS continued

| Licensing (as of Dec 7, 2016) | | | | | | | | |
|-----------------------------------|-----------------|-----------------|----------------------|-------------------------------------|-----------------|-----------------|----------------------|--|
| Date of last licensing inspection | | 06 Oct 2016 | | Reason for licensing inspection | | Follow-up | | |
| Complaints 2015-16 | | Quantity | | Complaints 2015-16 | | Quantity | | |
| Number of licensing complaints | | (|) | Number substantiated licensing com | plaints | (|) | |
| Incidents 2015-16 | Total Number | Per 100 beds | BC Avg / 100 beds | | Total Number | Per 100 beds | BC Avg / 100 beds | |
| Disease outbreak or occurrence | 2 | 2.1 | 0.7 | Medication error with adverse event | 1 | 1.1 | 0.2 | |
| Abuse/neglect | 1 | 1.1 | 1.0 | Missing or wandering person | 4 | 4.2 | 1.6 | |
| Fall with injury/Adverse event | 17 | 17.9 | 11.9 | Other injury | 1 | 1.1 | 1.6 | |
| Food or other poisoning | 0 | 0.0 | 0.1 | Aggression between persons in care | 4 | 4.2 | 1.5 | |

Source: Health Authority

| Care Services & Quality (Oct 1, 2015-Sept 30, 2016) | Facility | BC Avg |
|---|----------|--------|
| % of residents receiving physical therapy | 0.7% | 13.2% |
| % of residents receiving recreation therapy | 0.0%* | 27.9% |
| % of residents receiving occupational therapy | 2.1% | 7.6% |
| % of residents diagnosed with depression | 22.0% | 23.9% |
| % of residents receiving depression medication | 45.3% | 47.8% |
| Taken antipsychotics without a diagnosis of psychosis | 21.8% | 26.9% |
| Daily physical restraints | 1.5% | 9.1% |

Source: Canadian Institute for Health Information; * Zero indicates service is either not provided, or facility is not reporting data.

| Facility Fees for Extra Services | | | | | | | |
|---------------------------------------|----------|-----------------------------------|----------|--|--|--|--|
| Service | Included | Service | Included | | | | |
| Personal cable monthly service | No | Personal internet monthly service | Yes | | | | |
| Personal telephone monthly service | Yes | Other fees | | | | | |

Source: Facility

Link to web page

http://www.fraserhealth.ca/find-us/residential-care-facilities/residential-care---burnaby/willingdon-care-centre



See the residential care survey results for this facility – https://surveybcseniors.org/carehomeresults/willingdon-creek-village-vcha/

| Facility | Willingdon Creek Village | | | | | | |
|----------------------------------|---|--|---|--|--|--|--|
| Health authority | Vancouver Coastal | Regulation/ Legislation | Community Care & Assisted Living Act | | | | |
| Street address | 4980 Kiwanis Drive | Accredited | | | | | |
| City/postal code | Powell River, BC V8A 5H5 | (Expiry date) | Yes (Dec 2016) | | | | |
| Phone number | (604) 485-9868 | Accreditation status | Accredited | | | | |
| Operator (name) | Vancouver Coastal Health | Contact for | Manager / Residential Care Coordinator | | | | |
| Opened | 2014 | complaints | | | | | |
| Councils | Separate & Combined Resident & Family Councils | Phone number of complaint contact | (604) 485-9868 | | | | |
| | A Fairling Councils | Current language(s) | English, Dutch, Swedish, | | | | |
| Meetings held | Regular Schedule | spoken by staff | Filipino, French, German | | | | |
| Food services provided by: | Outside Contractor | Visitor parking (cost) | Yes (no fee) | | | | |
| Food prepared and cooked on site | Yes | Personal spending account (comfort fund) | Yes | | | | |

| Funding | |
|--|------|
| Funded nursing care hours per resident per day | 2.75 |
| Funded Allied Health hours per resident per day | 0.27 |
| Total 2015/16 funded direct care hours per resident per day | 3.02 |

Source: Health Authority

| Beds & Rooms | | | | | | | |
|---|----------|----------------------|----------|--|--|--|--|
| Beds* | Quantity | Room Configuration** | Quantity | | | | |
| Private beds (not publicly funded) | 0 | Private rooms | 102 | | | | |
| Publicly funded beds (short- and long-term) | 102 | Semi-private rooms | 0 | | | | |
| Total beds | 102 | Multi-person rooms | 0 | | | | |

Willingdon Creek Village QUICK FACTS continued

| Licensing (as of Dec 7, 2016) | | | | | | | | |
|-----------------------------------|-----------------|-----------------------|----------------------|---|-----------------|-----------------------|----------------------|--|
| Date of last licensing inspection | | | r 2016 | Reason for licensing inspection | | Routine | | |
| Complaints 2015-16 | | Quantity | | Complaints 2 | 015-16 | Quantity | | |
| Number of licensing complaints | | Info not available | | Number substantiated licensing complaints | | Info not available | | |
| Incidents 2015-16 | Total Number | Per 100 beds | BC Avg / 100 beds | | Total Number | Per 100 beds | BC Avg / 100 beds | |
| Disease outbreak or occurrence | 0 | 0.0 | 0.7 | Medication error with adverse event | 0 | 0.0 | 0.2 | |
| Abuse/neglect | 0 | 0.0 | 1.0 | Missing or wandering person | 0 | 0.0 | 1.6 | |
| Fall with injury/Adverse event | 1 | 1.0 | 11.9 | Other injury | 0 | 0.0 | 1.6 | |
| Food or other poisoning | 0 | 0.0 | 0.1 | Aggression between persons in care | 0 | 0.0 | 1.5 | |

Source: Health Authority

| Care Services & Quality (Oct 1, 2015-Sept 30, 2016) | Facility | BC Avg |
|---|----------|--------|
| % of residents receiving physical therapy | 1.1% | 13.2% |
| % of residents receiving recreation therapy | 0.8% | 27.9% |
| % of residents receiving occupational therapy | 0.0%* | 7.6% |
| % of residents diagnosed with depression | 18.0% | 23.9% |
| % of residents receiving depression medication | 53.8% | 47.8% |
| Taken antipsychotics without a diagnosis of psychosis | 40.0% | 26.9% |
| Daily physical restraints | 34.6% | 9.1% |

Source: Canadian Institute for Health Information; * Zero indicates service is either not provided, or facility is not reporting data.

| Facility Fees for Extra Services | | | | | | | |
|------------------------------------|----------|-----------------------------------|----------|--|--|--|--|
| Service | Included | Service | Included | | | | |
| Personal cable monthly service | No | Personal internet monthly service | No | | | | |
| Personal telephone monthly service | No | Other fees | | | | | |

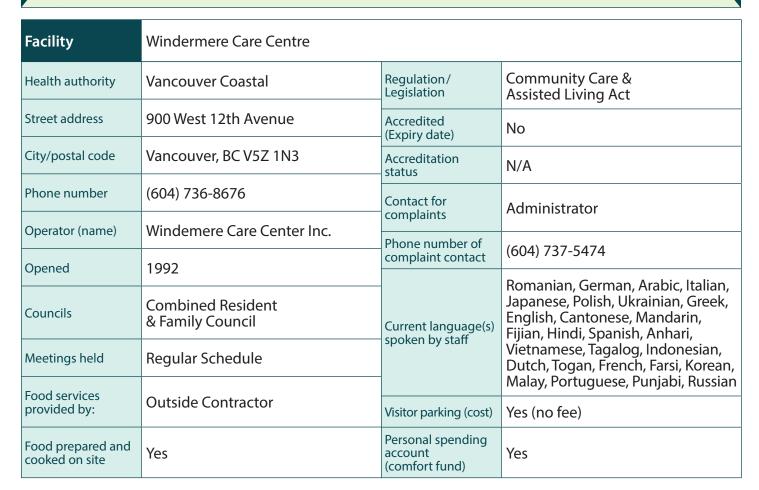
Source: Facility

Link to web page

http://www.vch.ca/locations-and-services/find-health-services/?program_id=14728

Windermere Care Centre QUICK FACTS as of January 2017

See the residential care survey results for this facility – https://surveybcseniors.org/carehomeresults/windermere-care-centre-vcha/



| Funding | |
|--|------|
| Funded nursing care hours per resident per day | 2.65 |
| Funded Allied Health hours per resident per day | 0.20 |
| Total 2015/16 funded direct care hours per resident per day | 2.85 |

Source: Health Authority

| Beds & Rooms | | | | | | | |
|---|----------|----------------------|----------|--|--|--|--|
| Beds* | Quantity | Room Configuration** | Quantity | | | | |
| Private beds (not publicly funded) | 3 | Private rooms | 170 | | | | |
| Publicly funded beds (short- and long-term) | 207 | Semi-private rooms | 22 | | | | |
| Total beds | 210 | Multi-person rooms | 0 | | | | |

Windermere Care Centre QUICK FACTS continued

| Licensing (as of Dec 7, 2016) | | | | | | | |
|-----------------------------------|-----------------|-----------------|----------------------|-------------------------------------|-----------------|-----------------|----------------------|
| Date of last licensing inspection | | 25 Sep 2015 F | | Reason for licensing inspection | | Routine | |
| Complaints 2015-16 | | Quantity | | Complaints 2 | 015-16 | Quantity | |
| Number of licensing complaints | | | not lable | Number substantiated licensing comp | olaints | | not lable |
| Incidents 2015-16 | Total Number | Per 100 beds | BC Avg / 100 beds | | Total Number | Per 100 beds | BC Avg / 100 beds |
| Disease outbreak or occurrence | 0 | 0.0 | 0.7 | Medication error with adverse event | 0 | 0.0 | 0.2 |
| Abuse/neglect | 0 | 0.0 | 1.0 | Missing or wandering person | 3 | 1.4 | 1.6 |
| Fall with injury/Adverse event | 28 | 13.3 | 11.9 | Other injury | 1 | 0.5 | 1.6 |
| Food or other poisoning | 0 | 0.0 | 0.1 | Aggression between persons in care | 1 | 0.5 | 1.5 |

Source: Health Authority

| Care Services & Quality (Oct 1, 2015-Sept 30, 2016) | Facility | BC Avg |
|---|----------|--------|
| % of residents receiving physical therapy | 4.9% | 13.2% |
| % of residents receiving recreation therapy | 13.0% | 27.9% |
| % of residents receiving occupational therapy | 0.1% | 7.6% |
| % of residents diagnosed with depression | 25.5% | 23.9% |
| % of residents receiving depression medication | 45.5% | 47.8% |
| Taken antipsychotics without a diagnosis of psychosis | 21.2% | 26.9% |
| Daily physical restraints | 1.4% | 9.1% |

Source: Canadian Institute for Health Information

| Facility Fees for Extra Services | | | | | | | |
|------------------------------------|----------|-----------------------------------|----------|--|--|--|--|
| Service | Included | Service | Included | | | | |
| Personal cable monthly service | No | Personal internet monthly service | No | | | | |
| Personal telephone monthly service | No | Other fees | | | | | |

Source: Facility

Link to web page

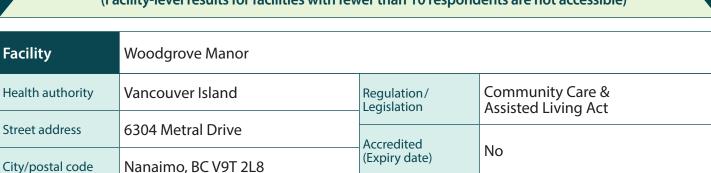
http://www.vch.ca/locations-and-services/find-health-services/residential-care/vancouver-residential-care/windermere-care-centre/

http://www.windermerecare.ca/



(250) 390-1036

Resident survey feedback on this facility – (Facility-level results for facilities with fewer than 10 respondents are not accessible)



Accreditation

complaint contact

status

N/A

(250) 390-1036

| Operator (name) | | | Residential Lifestyle Manager / |
|-----------------|------|-------------------|---------------------------------|
| Opened | 1993 | complaints | Care Services Manager |
| Орепец | | Dhana ni mahay af | |
| | | Phone number of | (250) 200 1026 |

| Councils | 9. Family Carrails | | |
|---------------|--------------------|-------------------------------------|------------------|
| | & Family Councils | Current language(s) | |
| Meetings held | | Current language(s) spoken by staff | English, Punjabi |

Food services Operator Visitor parking (cost) Yes (no fee)

Separate & Combined Resident

| provided by. | ' | Personal spending | |
|----------------------------------|-----|---------------------------|-----|
| Food prepared and cooked on site | Yes | account (comfort fund) | Yes |

| Funding | |
|--|-----------------------|
| Funded nursing care hours per resident per day | Info not available |
| Funded Allied Health hours per resident per day | Info not available |
| Total 2015/16 funded direct care hours per resident per day | 2.59 |

Source: Health Authority

Phone number

| Beds & Rooms | | | | | | | |
|---|----------|----------------------|----------|--|--|--|--|
| Beds* | Quantity | Room Configuration** | Quantity | | | | |
| Private beds (not publicly funded) | 12 | Private rooms | 39 | | | | |
| Publicly funded beds (short- and long-term) | 31 | Semi-private rooms | 0 | | | | |
| Total beds | 43 | Multi-person rooms | 0 | | | | |

Woodgrove Manor QUICK FACTS continued

| Licensing (as of Dec 7, 2016) | | | | | | | |
|-----------------------------------|-----------------|-----------------|------------------------|-------------------------------------|-----------------|-----------------|----------------------|
| Date of last licensing inspection | | 16 Nov 2016 | | Reason for licensing inspection | | Routine | |
| Complaints 2015-16 | | Qua | Quantity Complaints 20 | | 015-16 | 6 Quantity | |
| Number of licensing complaints | | | 1 | Number substantiated licensing com | plaints | , | 1 |
| Incidents 2015-16 | Total Number | Per 100 beds | BC Avg / 100 beds | | Total Number | Per 100 beds | BC Avg / 100 beds |
| Disease outbreak or occurrence | 0 | 0.0 | 0.7 | Medication error with adverse event | 0 | 0.0 | 0.2 |
| Abuse/neglect | 0 | 0.0 | 1.0 | Missing or wandering person | 0 | 0.0 | 1.6 |
| Fall with injury/Adverse event | 8 | 18.6 | 11.9 | Other injury | 0 | 0.0 | 1.6 |
| Food or other poisoning | 0 | 0.0 | 0.1 | Aggression between persons in care | 4 | 9.3 | 1.5 |

Source: Health Authority

| Care Services & Quality (Oct 1, 2015-Sept 30, 2016) | Facility | BC Avg |
|---|--------------|--------|
| % of residents receiving physical therapy | Not reported | 13.2% |
| % of residents receiving recreation therapy | Not reported | 27.9% |
| % of residents receiving occupational therapy | Not reported | 7.6% |
| % of residents diagnosed with depression | Not reported | 23.9% |
| % of residents receiving depression medication | Not reported | 47.8% |
| Taken antipsychotics without a diagnosis of psychosis | Not reported | 26.9% |
| Daily physical restraints | Not reported | 9.1% |

Source: Canadian Institute for Health Information

| Facility Fees for Extra Services | | | | | | | |
|------------------------------------|----------|-----------------------------------|----------|--|--|--|--|
| Service | Included | Service | Included | | | | |
| Personal cable monthly service | No | Personal internet monthly service | No | | | | |
| Personal telephone monthly service | No | Other fees | | | | | |

Source: Facility

Link to web page

http://www.viha.ca/hcc/residential/locations/woodgrove_manor.htm

Wrinch Memorial Hospital QUICK FACTS as of January 2017

Resident survey feedback on this facility – (Facility-level results for facilities with fewer than 10 respondents are not accessible)



| Facility | Wrinch Memorial Hospital | | | | | | |
|----------------------------------|--------------------------|--|-------------------------------|--|--|--|--|
| Health authority | Northern Health | Regulation/ Legislation | Hospital Act | | | | |
| Street address | 2510 West Hwy 62 | Accredited | Yes (Jun 2018) | | | | |
| City/postal code | Hazelton, BC V0J 1Y0 | (Expiry date) | res (Juli 2016) | | | | |
| Phone number | (250) 842-5211 | Accreditation status | Accredited | | | | |
| Operator (name) | Northern Health | Contact for complaints | Health Services Administrator | | | | |
| Opened | 1977 | Phone number of | (250) 842-4641 | | | | |
| Councils | Info not available | complaint contact | | | | | |
| Meetings held | Info not available | Current language(s) spoken by staff | English, Gitsxon | | | | |
| Food services provided by: | Operator | Visitor parking (cost) | Yes (no fee) | | | | |
| Food prepared and cooked on site | Yes | Personal spending account (comfort fund) | No | | | | |

| Funding | |
|--|-----------------------|
| Funded nursing care hours per resident per day | 3.05 |
| Funded Allied Health hours per resident per day | Info not available |
| Total 2015/16 funded direct care hours per resident per day | 3.05 |

Source: Health Authority

| Beds & Rooms | | | | | | | |
|---|----------|----------------------|----------|--|--|--|--|
| Beds* | Quantity | Room Configuration** | Quantity | | | | |
| Private beds (not publicly funded) | 0 | Private rooms | 1 | | | | |
| Publicly funded beds (short- and long-term) | 10 | Semi-private rooms | 5 | | | | |
| Total beds | 10 | Multi-person rooms | 0 | | | | |

Wrinch Memorial Hospital QUICK FACTS continued

| Licensing (as of Dec 7, 2016) | | | | | | | | |
|-----------------------------------|-----------------|-----------------|----------------------|---|-----------------|-----------------------|----------------------|--|
| Date of last licensing inspection | | 20 Apr 2012 | | Reason for licensing inspection | | Routine | | |
| Complaints 2 | 015-16 | Quantity | | Complaints 2 | 015-16 | Qua | ntity | |
| Number of licensing complaints | | | not lable | Number substantiated licensing complaints | | Info not available | | |
| Incidents 2015-16 | Total Number | Per 100 beds | BC Avg / 100 beds | | Total Number | Per 100 beds | BC Avg / 100 beds | |
| Disease outbreak or occurrence | 0 | 0.0 | 0.7 | Medication error with adverse event | 0 | 0.0 | 0.2 | |
| Abuse/neglect | 0 | 0.0 | 1.0 | Missing or wandering person | 0 | 0.0 | 1.6 | |
| Fall with injury/Adverse event | 2 | 20.0 | 11.9 | Other injury | 0 | 0.0 | 1.6 | |
| Food or other poisoning | 0 | 0.0 | 0.1 | Aggression between persons in care | 0 | 0.0 | 1.5 | |

Source: Health Authority

| Care Services & Quality (Oct 1, 2015-Sept 30, 2016) | Facility | BC Avg |
|---|-----------------------|--------|
| % of residents receiving physical therapy | 0.0%* | 13.2% |
| % of residents receiving recreation therapy | 0.0%* | 27.9% |
| % of residents receiving occupational therapy | 5.6% | 7.6% |
| % of residents diagnosed with depression | 11.8% | 23.9% |
| % of residents receiving depression medication | 29.2% | 47.8% |
| Taken antipsychotics without a diagnosis of psychosis | Info not available | 26.9% |
| Daily physical restraints | Info not available | 9.1% |

Source: Canadian Institute for Health Information; * Zero indicates service is either not provided, or facility is not reporting data.

| Facility Fees for Extra Services | | | | | | | |
|------------------------------------|----------|-----------------------------------|----------|--|--|--|--|
| Service | Included | Service | Included | | | | |
| Personal cable monthly service | No | Personal internet monthly service | No | | | | |
| Personal telephone monthly service | No | Other fees | | | | | |

Source: Facility

Link to web page

https://northernhealth.ca/YourHealth/HomeandCommunityCare/HomeandCommunityCareServices/ResidentialCare/ResidentialCareFacilities.aspx#12880432-hazelton-wrinch-memorial-hospital

Yaletown House Society QUICK FACTS as of January 2017

See the residential care survey results for this facility – https://surveybcseniors.org//carehomeresults/yaletown-house-society-vcha/



| Funding | |
|--|------|
| Funded nursing care hours per resident per day | 2.41 |
| Funded Allied Health hours per resident per day | 0.19 |
| Total 2015/16 funded direct care hours per resident per day | 2.60 |

Source: Health Authority

| Beds & Rooms | | | | | | |
|---|----------|----------------------|----------|--|--|--|
| Beds* | Quantity | Room Configuration** | Quantity | | | |
| Private beds (not publicly funded) | 0 | Private rooms | 127 | | | |
| Publicly funded beds (short- and long-term) | 127 | Semi-private rooms | 0 | | | |
| Total beds | 127 | Multi-person rooms | 0 | | | |

Yaletown House Society QUICK FACTS continued

| Licensing (as of Dec 7, 2016) | | | | | | | | |
|-----------------------------------|-----------------|-----------------|----------------------|---|-----------------|-----------------------|----------------------|--|
| Date of last licensing inspection | | 04 Nov 2015 | | Reason for licensing inspection | | Routine | | |
| Complaints 2 | 015-16 | Quantity | | Complaints 2 | 2015-16 | | ntity | |
| Number of licensing complaints | | | not lable | Number substantiated licensing complaints | | Info not available | | |
| Incidents 2015-16 | Total Number | Per 100 beds | BC Avg / 100 beds | | Total Number | Per 100 beds | BC Avg / 100 beds | |
| Disease outbreak or occurrence | 2 | 1.6 | 0.7 | Medication error with adverse event | 0 | 0.0 | 0.2 | |
| Abuse/neglect | 1 | 0.8 | 1.0 | Missing or wandering person | 15 | 11.8 | 1.6 | |
| Fall with injury/Adverse event | 32 | 25.2 | 11.9 | Other injury | 0 | 0.0 | 1.6 | |
| Food or other poisoning | 0 | 0.0 | 0.1 | Aggression between persons in care | 1 | 0.8 | 1.5 | |

Source: Health Authority

| Care Services & Quality (Oct 1, 2015-Sept 30, 2016) | Facility | BC Avg |
|---|----------|--------|
| % of residents receiving physical therapy | 9.1% | 13.2% |
| % of residents receiving recreation therapy | 4.8% | 27.9% |
| % of residents receiving occupational therapy | 0.8% | 7.6% |
| % of residents diagnosed with depression | 27.4% | 23.9% |
| % of residents receiving depression medication | 47.5% | 47.8% |
| Taken antipsychotics without a diagnosis of psychosis | 13.3% | 26.9% |
| Daily physical restraints | 15.8% | 9.1% |

Source: Canadian Institute for Health Information

| Facility Fees for Extra Services | | | | | | | |
|------------------------------------|----------|-----------------------------------|--|--|--|--|--|
| Service | Included | Service | Included | | | | |
| Personal cable monthly service | No | Personal internet monthly service | No | | | | |
| Personal telephone monthly service | No | Other fees | Clothing labeling, specialty supplies & services | | | | |

Source: Facility

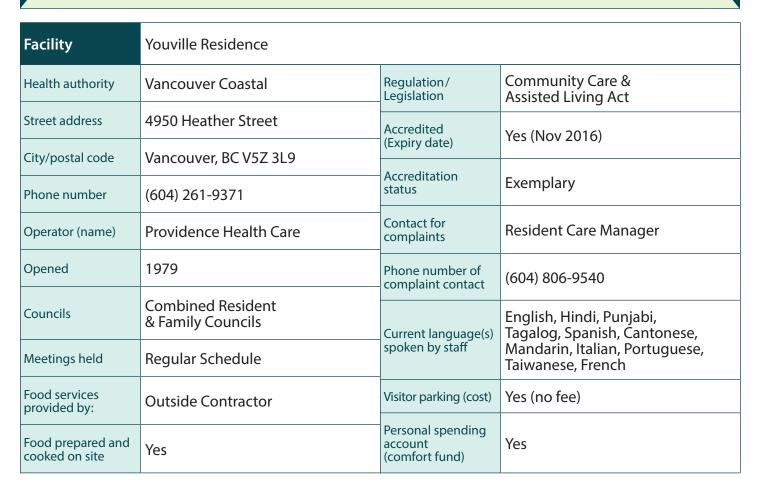
Link to web page

http://www.vch.ca/locations-and-services/find-health-services/residential-care/vancouver-residential-care/yaletown-house/

http://www.yaletown.org/



Resident survey feedback on this facility – (Facility-level results for facilities with fewer than 10 respondents are not accessible)



| Funding | |
|--|------|
| Funded nursing care hours per resident per day | 3.21 |
| Funded Allied Health hours per resident per day | 0.37 |
| Total 2015/16 funded direct care hours per resident per day | 3.58 |

Source: Health Authority

| Beds & Rooms | | | | | |
|---|----------|----------------------|----------|--|--|
| Beds* | Quantity | Room Configuration** | Quantity | | |
| Private beds (not publicly funded) | 0 | Private rooms | 42 | | |
| Publicly funded beds (short- and long-term) | 42 | Semi-private rooms | 0 | | |
| Total beds | 42 | Multi-person rooms | 0 | | |

Youville Residence QUICK FACTS continued

| Licensing (as of Dec 7, 2016) | | | | | | | | | |
|-----------------------------------|---|-----------------|----------------------|-------------------------------------|-----------------------------------|-----------------|----------------------------------|--|--------------|
| Date of last licensing inspection | te of last licensing inspection 08.5 | | o 2016 | Reason for licensing inspection | | Follow-up | | | |
| Complaints 2 | 015-16 | Qua | ntity | Complaints 2 | 015-16 | Qua | ntity | | |
| Number of licensing complaints | Info not available Number substantiated licensing complaints | | | | INIIMPAR CIINCTANTIATAA IICANCINA | | nctantiated licencing complaints | | not lable |
| Incidents 2015-16 | Total Number | Per 100 beds | BC Avg / 100 beds | | Total Number | Per 100 beds | BC Avg / 100 beds | | |
| Disease outbreak or occurrence | 0 | 0.0 | 0.7 | Medication error with adverse event | 1 | 2.4 | 0.2 | | |
| Abuse/neglect | 0 | 0.0 | 1.0 | Missing or wandering person | 0 | 0.0 | 1.6 | | |
| Fall with injury/Adverse event | 7 | 16.7 | 11.9 | Other injury | 0 | 0.0 | 1.6 | | |
| Food or other poisoning | 0 | 0.0 | 0.1 | Aggression between persons in care | 0 | 0.0 | 1.5 | | |

Source: Health Authority

| Care Services & Quality (Oct 1, 2015-Sept 30, 2016) | Facility | BC Avg |
|---|----------|--------|
| % of residents receiving physical therapy | 52.2% | 13.2% |
| % of residents receiving recreation therapy | 1.2% | 27.9% |
| % of residents receiving occupational therapy | 49.1% | 7.6% |
| % of residents diagnosed with depression | 38.3% | 23.9% |
| % of residents receiving depression medication | 62.2% | 47.8% |
| Taken antipsychotics without a diagnosis of psychosis | 62.6% | 26.9% |
| Daily physical restraints | 0.0%* | 9.1% |

Source: Canadian Institute for Health Information; * Zero indicates service is either not provided, or facility is not reporting data.

| Facility Fees for Extra Services | | | | |
|------------------------------------|----------|-----------------------------------|----------|--|
| Service | Included | Service | Included | |
| Personal cable monthly service | No | Personal internet monthly service | No | |
| Personal telephone monthly service | No | Other fees | | |

Source: Facility

Link to web page

http://www.vch.ca/locations-and-services/find-health-services/residential-care/vancouver-residential-care/youville-residence/

http://www.providencehealthcare.org/



See the residential care survey results for this facility – https://surveybcseniors.org/carehomeresults/yucalta-lodge-island/



| Funding | |
|--|------|
| Funded nursing care hours per resident per day | 2.68 |
| Funded Allied Health hours per resident per day | 0.29 |
| Total 2015/16 funded direct care hours per resident per day | 2.98 |

Source: Health Authority

| Beds & Rooms | | | | | |
|---|----------|----------------------|----------|--|--|
| Beds* | Quantity | Room Configuration** | Quantity | | |
| Private beds (not publicly funded) | 0 | Private rooms | 100 | | |
| Publicly funded beds (short- and long-term) | 100 | Semi-private rooms | 0 | | |
| Total beds | 100 | Multi-person rooms | 0 | | |

Yucalta Lodge QUICK FACTS continued

| Licensing (as of Dec 7, 2016) | | | | | | | |
|-----------------------------------|-----------------|-----------------|----------------------|---|-----------------|-----------------|----------------------|
| Date of last licensing inspection | | 14 Nov 2016 | | Reason for licensing inspection | | Follow-up | |
| Complaints 2 | 015-16 | Qua | ntity | Complaints 2 | 015-16 | Qua | ntity |
| Number of licensing complaints | | 2 | 2 | Number substantiated licensing complaints | | 0 | |
| Incidents 2015-16 | Total Number | Per 100 beds | BC Avg / 100 beds | | Total Number | Per 100 beds | BC Avg / 100 beds |
| Disease outbreak or occurrence | 3 | 3.0 | 0.7 | Medication error with adverse event | 0 | 0.0 | 0.2 |
| Abuse/neglect | 0 | 0.0 | 1.0 | Missing or wandering person | 0 | 0.0 | 1.6 |
| Fall with injury/Adverse event | 11 | 11.0 | 11.9 | Other injury | 0 | 0.0 | 1.6 |
| Food or other poisoning | 0 | 0.0 | 0.1 | Aggression between persons in care | 0 | 0.0 | 1.5 |

Source: Health Authority

| Care Services & Quality (Oct 1, 2015-Sept 30, 2016) | Facility | BC Avg |
|---|----------|--------|
| % of residents receiving physical therapy | 11.4% | 13.2% |
| % of residents receiving recreation therapy | 0.0%* | 27.9% |
| % of residents receiving occupational therapy | 4.1% | 7.6% |
| % of residents diagnosed with depression | 44.5% | 23.9% |
| % of residents receiving depression medication | 66.8% | 47.8% |
| Taken antipsychotics without a diagnosis of psychosis | 30.0% | 26.9% |
| Daily physical restraints | 6.3% | 9.1% |

Source: Canadian Institute for Health Information; * Zero indicates service is either not provided, or facility is not reporting data.

| Facility Fees for Extra Services | | | | |
|------------------------------------|----------|-----------------------------------|--|--|
| Service | Included | Service | Included | |
| Personal cable monthly service | No | Personal internet monthly service | No | |
| Personal telephone monthly service | No | Other fees | Drugs not otherwise covered, some transportation costs | |

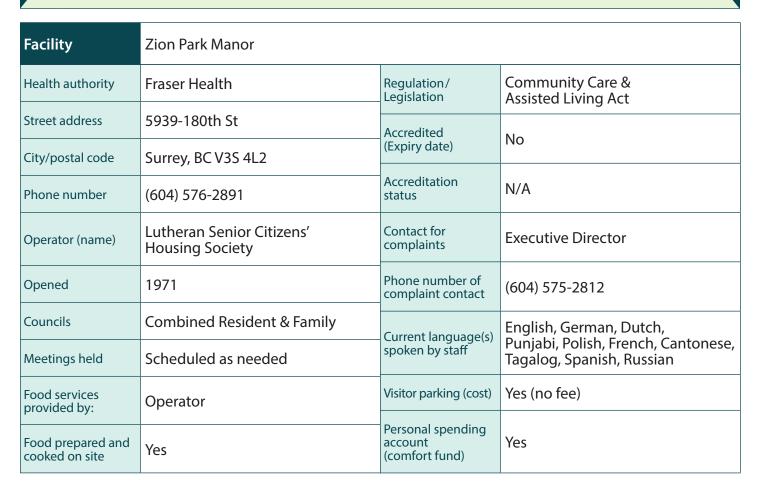
Source: Facility

Link to web page

http://www.viha.ca/hcc/residential/locations/yucalta_lodge.htm



See the residential care survey results for this facility – https://surveybcseniors.org/carehomeresults/zion-park-manor-fha/



| Funding | |
|--|------|
| Funded nursing care hours per resident per day | 2.73 |
| Funded Allied Health hours per resident per day | 0.35 |
| Total 2015/16 funded direct care hours per resident per day | 3.08 |

Source: Health Authority

| Beds & Rooms | | | | | |
|---|----------|----------------------|----------|--|--|
| Beds* | Quantity | Room Configuration** | Quantity | | |
| Private beds (not publicly funded) | 29 | Private rooms | 99 | | |
| Publicly funded beds (short- and long-term) | 70 | Semi-private rooms | 0 | | |
| Total beds | 99 | Multi-person rooms | 0 | | |

Zion Park Manor QUICK FACTS continued

| Licensing (as of Dec 7, 2016) | | | | | | | | | |
|-----------------------------------|-----------------|-----------------|----------------------|---|-----------------|-----------------|----------------------|--|--|
| Date of last licensing inspection | | | o 2016 | Reason for licensing inspection | | Routine | | | |
| Complaints 2 | 015-16 | Qua | ntity | Complaints 2 | 015-16 | Qua | ntity | | |
| Number of licensing complaints | | 0 | | Number substantiated licensing complaints | | 0 | | | |
| Incidents 2015-16 | Total Number | Per 100 beds | BC Avg / 100 beds | | Total Number | Per 100 beds | BC Avg / 100 beds | | |
| Disease outbreak or occurrence | 0 | 0.0 | 0.7 | Medication error with adverse event | 0 | 0.0 | 0.2 | | |
| Abuse/neglect | 0 | 0.0 | 1.0 | Missing or wandering person | 0 | 0.0 | 1.6 | | |
| Fall with injury/Adverse event | 11 | 11.1 | 11.9 | Other injury | 1 | 1.0 | 1.6 | | |
| Food or other poisoning | 0 | 0.0 | 0.1 | Aggression between persons in care | 0 | 0.0 | 1.5 | | |

Source: Health Authority

| Care Services & Quality (Oct 1, 2015-Sept 30, 2016) | Facility | BC Avg |
|---|----------|--------|
| % of residents receiving physical therapy | 0.0%* | 13.2% |
| % of residents receiving recreation therapy | 0.0%* | 27.9% |
| % of residents receiving occupational therapy | 0.2% | 7.6% |
| % of residents diagnosed with depression | 15.3% | 23.9% |
| % of residents receiving depression medication | 48.1% | 47.8% |
| Taken antipsychotics without a diagnosis of psychosis | 9.5% | 26.9% |
| Daily physical restraints | 3.2% | 9.1% |

Source: Canadian Institute for Health Information; * Zero indicates service is either not provided, or facility is not reporting data.

| Facility Fees for Extra Services | | | | | | | |
|------------------------------------|----------|-----------------------------------|--|--|--|--|--|
| Service | Included | Service | Included | | | | |
| Personal cable monthly service | No | Personal internet monthly service | Yes | | | | |
| Personal telephone monthly service | No | Other fees | Drugs not otherwise covered, some transportation costs | | | | |

Source: Facility

Link to web page

http://www.fraserhealth.ca/find-us/residential-care-facilities/residential-care---surrey,-white-rock/zion-park-manor

http://www.zionparkmanor.com/